State transitions in the Morris-Lecar model under stable Lévy noise

Rui Cai^{1,3}, Yancai Liu ^{*2,3}, Jinqiao Duan⁴, and Almaz Tesfay Abebe^{2,3}

¹School of Science, Hubei University of Technology, Wuhan 430068, China ²School of Mathematics and Statistics, Huazhong University of Science and Technology, Wuhan 430074, China

³Center for Mathematical Sciences, Huazhong University of Science and Technology, Wuhan 430074, China

⁴Department of Applied Mathematics, Illinois Institute of Technology, Chicago, IL 60616, USA

Abstract

This paper considers the state transition of the stochastic Morris-Lecar neuronal model driven by symmetric α -stable Lévy noise. The considered system is bistable: a stable fixed point (resting state) and a stable limit cycle (oscillating state), and there is an unstable limit cycle (borderline state) between them. Small disturbances may cause a transition between the two stable states, thus a deterministic quantity, namely the maximal likely trajectory, is used to analyze the transition phenomena in non-Gaussian stochastic environment. According to the numerical experiment, we find that smaller jumps of the Lévy motion and smaller noise intensity can promote such transition from the sustained oscillating state to the resting state. It also can be seen that larger jumps of the Lévy motion and higher noise intensity are conducive for the transition from the borderline state to the sustained oscillating state. As a comparison, Brownian motion is also taken into account. The results show that whether it is the oscillating state or the borderline state, the system disturbed by Brownian motion will be transferred to the resting state under the selected noise intensity.

Keywords: State transition; State selection; Morris-Lecar model; Non-Gaussian Lévy noise; Maximal likely trajectory.

^{*}Corresponding author: yancailiu@hust.edu.cn

1 Introduction

Recent studies have shown that neuroelectrophysiological activities contain complex nonlinear dynamic behaviors [1]. It is impossible to fully explain the various phenomena in neuroscience by simply using traditional linear viewpoints and statistical methods, and the simple description of the experimental results can not meet the requirements of quantitative analysis for neuroscience. Therefore, based on a large amount of experimental data, it is important to apply nonlinear dynamics and mathematical methods to model and analyze neuronal systems, which promotes the development of computational neuroscience. Computational neuroscience is established on the basis of biology and build mathematical model based on biological knowledge, and simulation results are obtained through numerical simulation, so as to study biological physiological characteristics. The advances in computational neuroscience could bring humans closer to preventing or alleviating diseases like Parkinson's and depression [2].

In the study of neuroscience, it is a remarkable fact that neurons live in a noisy environment and are affected by various noises [3]. It is inevitable to consider the interference of noise when studying some behaviors of neurons. The sources of noise include random opening and closing of ion channels, and depolarization and hyperpolariations bursts caused by spontaneous release of neurotransmitters. In medicine, research on the treatment of diseases such as epilepsy and Parkinson by applying external electric field stimulation to the human body is increasing. Therefore, it is necessary to take neuron model as the research object, and accurate mathematical model obtained by adding noise terms is the key to the study of neuronal system problems. There is a lot of research on the neural model under the influence of noise, mostly focusing on Gaussian white noise [4–8]. For the non-Gaussian Lévy noise which is more extensive than Gaussian noise, developments in the related stochastic neuronal system [9–11] are relatively small. It is noteworthy that recent empirical research has shown that the probability distribution of anomalous (high amplitude) neural oscillations has heavier tail than the standard normal distribution [12]. Therefore, Lévy motion is well suited to modelling such kind of noise.

The existing research shows that noise can cause various phenomena in dynamical systems [13], such as stochastic resonance [14–16], chaos [17–19] and state transitions [20–22]. Especially, the phenomena of noise induced state transitions in neuronal systems are widely found [23–25]. So we focus our attention in this paper on the state transition of the stochastic Morris-Lecar neuron model described by a dynamical system driven by the symmetric α -stable Lévy noise. The Morris-Lecar model is a two-dimensional biological neuron model used to reproduce various oscillatory behaviors associated with Ca^{2+} and K^+ conductance in giant barnacle muscle fibers [26]. This model is simple in form, low in order, and comprehensively reflects the various characteristics of neurons. It plays an increasingly important role in the field of neuroscience. So much attention has been payed on deterministic or stochastic Morris-Lecar model [27–29]. In [26], the authors showed that the stochastic Morris-Lecar neuron can be approximated by a two-dimensional Ornstein-Uhlenbeck (OU) modulation of a constant circular motion in a neighborhood of its stable point. In [30], a stochastic interpretation of spontaneous action potential initiation was developed for the Morris-Lecar equations. However, related research on the effects of non-Gaussian Lévy noise on the Morris-Lecar model is relatively rare.

The deterministic Morris-Lecar model is represented by the following second-order system:

$$dv_t = \frac{1}{C} \left[-g_{Ca} m_{\infty}(v_t) (v_t - V_{Ca}) - g_K w_t (v_t - V_K) - g_L (v_t - V_L) + I \right] dt,$$
(1.1)

$$dw_t = \varphi \frac{w_\infty(v_t) - w_t}{\tau_w(v_t)} dt, \qquad (1.2)$$

where

$$m_{\infty}(v) = 0.5[1 + \tanh(\frac{v - V_1}{V_2})],$$
 (1.3)

$$w_{\infty}(v) = 0.5[1 + \tanh(\frac{v - V_3}{V_4})], \qquad (1.4)$$

$$\tau_w(v) = [\cosh(\frac{v - V_3}{2V_4})]^{-1}.$$
(1.5)

Here, the variable v_t represents the membrane potential, w_t is a recovery variable, which represents the evolution of the potassium ion channel open probability. The parameter C is the membrane capacitance, φ represents the change between the fast and slow scales of neurons. The parameters g_{Ca} , g_K , g_L are the maximum conductance of calcium, potassium and leakage current channels, respectively. And V_{Ca} , V_K , V_L are the reversal potential of the above channels, respectively. The parameter I represents the total synaptic input current from the environment, m_{∞} and w_{∞} are the steady-state values of the opening probability of Ca^{2+} channel and K^+ channel, respectively. The parameters V_1, V_2, V_3 , and V_4 are parameters chosen to fit voltage-clamp data.

Figure 1 shows the phase portrait of the deterministic Morris-Lecar model, where the parameters are shown below the figure. It follows from the Figure 1 that the Morris-Lecar model is bistable, there exist both a unique stable fixed point and a stable limit cycle (the big limit cycle in Figure 1). Also, it is worth noting that there also exists an unstable periodic solution (the small limit cycle in Figure 1). This trajectory separates those initial conditions that approach the stable fixed point from those that approach the big stable limit cycle. The stable limit cycle corresponds to the sustained oscillating state of neuronal system described by the Morris-Lecar model, while the unique fixed point corresponds to the resting state of the neuron.

In this paper, our main consideration is whether the Morris-Lecar model will have state transition between oscillating state and resting state, under the influence of non-Gaussian Lévy noise. This phenomenon is considered from two aspects: 1) Whether the solution trajectory starting from the stable limit cycle will enter the attraction basin (ie, the green area) of the stable point under the interference of Lévy noise. In other words, does the Lévy noise cause the Morris-Lecar system to shift from the sustained oscillating state to the resting state?

2) Which attraction basin does the solution trajectory starting from the unstable periodic solution (borderline state) will enter under the interference of Lévy noise? The sustained oscillating state or the resting state? That is to say which state will the borderline state under the influence of non-Gaussian noise become?

Dynamical system theory provides a powerful tool for analyzing deterministic systems of nonlinear differential equations, including related models of neuroscience [31,32]. In these theories, the solution is regarded as a curve in phase space, and the dynamic behavior of the model is studied by exploring various geometric structures of the solution. To investigate the behavior of the trajectories in stochastic environment, an indicator should be introduced: the maximal likely trajectory. Then we will use it to explore the state transition behavior of the Morris-Lecar model under the interference of Lévy noise as well as Brownain noise.

This paper is organized as follows: in Section 2, the stochastic Morris-Lecar model driven by symmetric α -stable Lévy noise is presented. In Section 3, we present the method that calculats the maximal likely trajectory and the probability density function diagram. In Section 4, the effects of Lévy motion index and noise intensity on the maximal likely trajectories have been displayed. Finally, main conclusions are summarized in Section 5.

2 The Stochastic Model

Our purpose in this work is to analyze the state transition of the stochastic Morris-Lecar model. Inspired by [29], the perturbations are represented by a non-Gaussian Lévy noise current added to the membrane voltage. The dynamics of the Morris-Lecar model driven by such a stimulation is described by the following stochastic differential equations:

$$dv_{t} = \frac{1}{C} [-g_{Ca}m_{\infty}(v_{t})(v_{t} - V_{Ca}) - g_{K}w_{t}(v_{t} - V_{K}) - g_{L}(v_{t} - V_{L}) + I]dt + \sigma dL_{t}^{\alpha},$$

$$dw_{t} = \varphi \frac{w_{\infty}(v_{t}) - w_{t}}{\tau_{w}(v_{t})} dt,$$
(2.1)

where L_t^{α} is symmetric α -stable Lévy motions, and σ is nonnegative noise intensity. The Lévy motion, as an appropriate model for non-Gaussian processes with jumps [33,34], has the properties of stationary and independent increments as Brownian motion. It is worth mentioning that the distribution for a stable random variable is denoted as $S_{\alpha}(\delta, \beta, \gamma)$, here α is called the Lévy motion

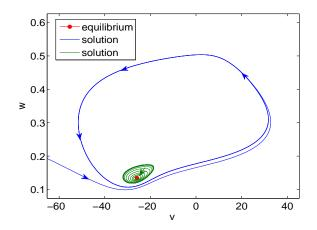


Figure 1: Dynamical landscape of the Morris-Lecar model. One stable state (red point) is a spiral sink which coexists with a limit cycle, the other stable state is the big stable limit cycle (blue). The unstable limit cycle (green curve) separates those initial conditions that approach the stable fixed point from those that approach the big stable limit cycle. The arrow indicates the direction of the limit cycle. The parameter values for the type II excitability of ML model are: $C = 20 \ \mu F/cm^2$, $V_{Ca} = 120 \ mV$, $V_K = -84 \ mV$, $V_L = -60 \ mV$, $g_{Ca} = 4.4 \ \mu S/cm^2$, $g_K = 8 \ \mu S/cm^2$, $g_L = 2 \ \mu S/cm^2$, $V_1 = -1.2 \ mV$, $V_2 = 18 \ mV$, $V_3 = 2 \ mV$, $V_4 = 30 \ mV$ and $\varphi = 0.04$, $I = 92 \ \mu A/cm^2$.

index (non-Gaussianity index), δ is the scale parameter, β is the skewness, and γ is the shift. The following is the definition of a symmetric α -stable Lévy motion.

A α -stable Lévy motion L_t^{α} , with $0 < \alpha < 2$, is a stochastic process with the following properties [35, 36]:

(i) $L_0^{\alpha} = 0$, almost surely (a.s);

(ii) L_t^{α} has independent increments;

(iii) $L_t^{\alpha} - L_s^{\alpha} \sim S_{\alpha}((t-s)^{\frac{1}{\alpha}}, 0, 0);$

(iv) L_t^{α} has stochastically continuous sample paths: for every $s, L_t^{\alpha} \to L_s^{\alpha}$ in probability, as $t \to s$.

When α is close to 0, α -stable Lévy motion has larger jumps with lower jump probabilities, while it has smaller jumps with higher jump frequencies for $1 < \alpha < 2$. Moreover, the jump measure is defined as follows [33,37]:

$$\nu_{\alpha} = \frac{C_{\alpha} dy}{|y|^{1+\alpha}}.$$
(2.2)

For $0 < \alpha < 2$, the following tail estimate holds [37]:

$$\lim_{y \to \infty} y^{\alpha} \mathbb{P}(L_t^{\alpha} > y) = C_{\alpha} \frac{1+\beta}{2} \sigma^{\alpha}, \qquad (2.3)$$

where C_{α} is a positive constant. Unlike Brownian motion's tail estimate which decays exponentially, this estimate indicates that Lévy motion L_t^{α} has a "heavy tail" which decays polynomially.

3 The method

In deterministic dynamical systems, the relevant dynamical behavior of the model can be predicted by studying the geometry of the solution in the phase space. While, for stochastic dynamic systems, the maximal likely trajectory as a connecting tool extends the phase portrait concept of deterministic dynamical systems to stochastic dynamical systems. Therefore, it can help us explore some dynamic behaviors of the Morris-Lecar system under the influence of non-Gaussian Lévy noise.

Using the method of maximal likely trajectory to explore the impact of Lévy noise on the stochastic dynamical system has achieved some results. The stochastic pitchfork bifurcation for a system under multiplicative stable Lévy noise by the maximal likely trajectory is studied in [38]. Similarly, this indicator is also used in gene regulatory systems under stable Lévy noise [39]. The definition of the maximal likely trajectory is as follows:

The maximal likely trajectory [36]: we consider the solution S_t of a stochastic dynamical system starting at the initial points s_0 in the state space \mathbb{R}^n . At a given time instant t, the maximizer $s_m(t)$ for p(s,t) which is the probability density function of the solution S_t indicates the most probable location of this trajectory at time t. The trajectory traced out by $s_m(t)$ is called the maximal likely trajectory starting at s_0 . In our case, the state space \mathbb{R}^n is \mathbb{R}^2 .

In order to describe the state transition in the stochastic Morris-Lecar system by the maximal likely trajectory, the first step is to solve the corresponding nonlocal Fokker-Planck equation. Generally speaking, like (2.1), the two-dimension stochastic differential equation has the following form:

$$dv_t = f_1(v_t, w_t)dt + \sigma dL_t^{\alpha},$$

$$dw_t = f_2(v_t, w_t)dt.$$

The Fokker-Planck equation of this system is:

$$p_t(v, w, t) = -(f_1 p)_v - (f_2 p)_w + \sigma^\alpha \int_{\mathbb{R} \setminus \{0\}} [p(v + v', w, t) - p(v, w, t)] \nu_\alpha(dv').$$
(3.1)

with the initial condition $p(v, w, 0) = \delta(v - v_0, w - w_0)$.

In this paper, we adopt the finite difference method proposed in [40] to discretize the Fokker-Planck equation for a numerical simulation. In the following, we present the numerical algorithms the case of $D = (a; b) \times (c; d)$ with the natural boundary condition. In this case, we can simplify equation (3.1) as:

$$p_t(v,w,t) = -(f_1p)_v - (f_2p)_w + \sigma_1^{\alpha} C_{\alpha} \int_{a-v}^{b-w} \frac{p(v+v',w,t) - p(v,w,t)}{|v'|^{1+\alpha}} \,\mathrm{d}v',$$

for $(v, w) \in D$; and p(v, w, t) = 0 for $(v, w) \notin D$.

Set $x = \frac{2}{b-a}(v-a)-1$, $y = \frac{2}{d-c}(w-c)-1$, $p(\frac{b-a}{2}x-\frac{a-b}{2},\frac{d-c}{2}y-\frac{c-d}{2},t) = P(x,y,t)$, i.e., $v = \frac{b-a}{2}x-\frac{a-b}{2}$, $w = \frac{d-c}{2}y-\frac{c-d}{2}$, then we get

$$P_t(x, y, t) = -\frac{2}{b-a} (f_1 P)_x - \frac{2}{d-c} (f_2 P)_y + C_\alpha (\frac{2\sigma_1}{b-a})^\alpha \int_{-1-x}^{1-x} \frac{P(x+x', s, t) - P(x, y, t)}{|x'|^{1+\alpha}} \, \mathrm{d}x',$$
(3.2)

for $(x,y) \in D' = (-1,1) \times (-1,1); P(x,y,t) = 0, (x,y) \notin D'.$

Then, we use a numerical method to discretize the nonlocal Fokker-Planck equation (3.2). We divide the interval $[-2, 2] \times [-2, 2]$ in space into $(4J)^2$ sub-intervals and define $x_i = ih$, $y_j = jh$ for $-2J \leq i, j \leq 2J$, h = 1/J. Denoting the numerical solution of P at (x_i, y_j, t) by P_i, j , we obtain the semi-discrete equation:

$$\frac{dP_{i,j}}{dt} = C_{hx} \frac{P_{i-1,j} - 2P_{i,j} + P_{i+1,j}}{h^2} - \frac{2}{b-a} [(f_1 P)_{x,i}^+ + (f_1 P)_{x,i}^-] - \frac{2}{d-c} [(f_2 P)_{y,j}^+ + (f_2 P)_{y,j}^-]
+ (\frac{2\sigma_1}{b-a})^{\alpha} C_{\alpha} h \sum_{k_1 = -J-i, k_1 \neq 0}^{J-i} {'' \frac{P_{i+k_1,j} - P_{i,j}}{|x_{k_1}|^{1+\alpha}}}$$
(3.3)

where $0 < \alpha < 2$, $i, j = -J + 1, \dots, -2, -1, 0, 1, 2, \dots, J - 1$, $C_{hx} = -(\frac{2\sigma_1}{b-a})^{\alpha} C_{\alpha} \zeta(\alpha - 1) h^{2-\alpha}$ are constants, ζ is the Riemann zeta function, the superscripts \pm denote the global Lax-Friedrichs flux splitting defined as $(f_k P)_{i,j}^{\pm} = \frac{1}{2} (f_k P_{i,j} \pm \alpha_k P_{i,j})$ with $\alpha_k = \max |f_k(x, y)|, k = 1, 2$. The summation symbol \sum'' means that the quantities corresponding to the two end summation indices are multiplied by 1/2.

When L_t^{α} is replaced by Brownian motion B_t , the equation becomes

$$p_t(v, w, t) = -(f_1 p)_v - (f_2 p)_w + \frac{\sigma^2}{2} p_{vv}.$$
(3.4)

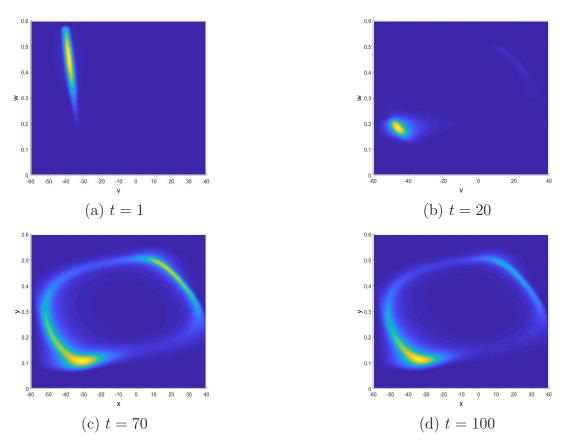


Figure 2: The probability density function of the stochastic Morris-Lecar model driven by Lévy noise in the selected region at different time with Lévy motion index $\alpha = 0.5$ and noise intensity $\sigma = 0.25$. The initial point is (-32.7, 0.4578). (a)-(d) shows the representative probability density function images of t = 1, t = 20, t = 70 and t = 100, respectively.

For the stochastic differential equations driven by Lévy process, the corresponding Fokker-Planck equation includes a non-local term, namely the fractional Laplacian term, which quanifies the effects of non-Gaussian. Since the equation (3.1) satisfies the condition of the theorem in [41], the equation (3.1) under consideration has a weak L^p solution. It is known that the analytic solutions for this kind of Fokker-Planck equations are difficult to obtain, even if the system is very simple. Therefore, for such non-local partial differential equations, we only consider numerical solutions.

In our case, the region $D = (-60, 40) \times (0, 0.6)$ is chosen to compute the probability density function. Figure 2 shows the probability density function graph of the trajectory starting from the point (-32.7, 0.4578) at four fixed time. The initial point is on the big stable limit cycle and the Lévy motion index $\alpha = 0.5$ and noise intensity $\sigma = 0.25$. The dark red region in Figure 2 represents the maximum value of the probability density function at that moment. At time t = 1, the maximum value of the probability density function still gathers near the initial point. Then at t = 20, the maximum value of the probability density function moves along the limit cycle. The maximum value along the trajectory of the limit cycle is more clearly revealed from the figure of t = 70 and t = 100. Obviously, the red area goes along the big stable limit cycle as time goes by. It shows that under this Lévy motion index and noise intensity, the solution trajectory from this initial point does not change its state, and the system continues to maintain sustained oscillation. Only during these four fixed times, we can't judge whether the Lévy noise in this case can cause the system to transfer state by the deadline of t = 100. What we need is to observe the change in the maximum value of the probability density function in continuous time, that is the maximal likely trajectory.

4 Result

Figure 3 presents several maximal likely trajectories starting from four initial points with different Lévy motion index and same noise intensity. Two initial points are on the stable limit cycle and the other two initial points are on the unstable limit cycle. For convenience of comparison, there are two kinds of Lévy motion index with same noise intensity $\sigma = 0.25$, one is $\alpha = 0.5$, the other is $\alpha = 1.5$. The following summarizes the results of the comparison:

1, By comparing Figures 3 (a) with (b), we can see that under the same noise condition, the state of the two solution trajectories starting from the stable limit cycle has not changed, the maximal likely trajectories are still on the stable limit cycle in the time interval [0,100]. At the same time, the stable limit cycle attracts the solution trajectories starting from the boundary. That is to say, under the interference of such noise conditions ($\alpha = 0.5, \sigma = 0.25$), the system continues oscillating without state transition. While the borderline state of the system becomes the sustained oscillating state.

2, By comparing Figures 3 (c) with (d), the opposite conclusion can be obtained to the above. The state of the two solution trajectories starting from the stable limit cycle has changed. And the two maximal likely trajectories enter the attraction basin of the stable fixed point. This indicates that the noise under this condition induces the Morris-Lecar system to occur a state transition. Similarly, the fixed point attracts the two maximal likely trajectories starting from the unstable limit cycle. That is to say, under the interference of such noise conditions ($\alpha = 1.5, \sigma = 0.25$), the system changes from the sustained oscillating state to the resting state, and a state transition occurs. Similarly, the borderline state of the system also changes to the resting state under the disturbance of noise.

3, By comparing Figures 3 (a) with (c), it is clear to find that under the same initial point and noise intensity conditions, different Lévy motion index lead to completely different phenomenon of the two maximal likely trajectories. When $\alpha = 0.5$ (≤ 1) the noise does not change the state behavior of the two maximal likely trajectories (the system remains in sustained oscillating state),

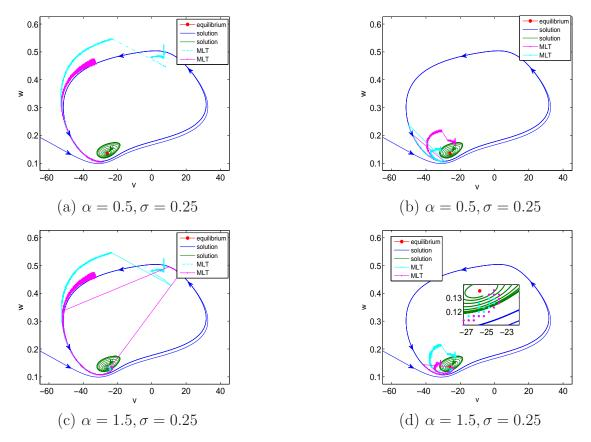


Figure 3: The maximal likely trajectories starting from different initial points in two dimensional plane. (a)The two initial points (-32.7,0.4578) and (7.459,0.5004) are on the stable limit cycle, the stochastic Morris-Lecar model with Lévy motion index $\alpha = 0.5$ and noise intensity $\sigma = 0.25$. (b)The two initial points (-22.73, 0.174) and (-31.27,0.15) are on the unstable limit cycles, the stochastic Morris-Lecar model with Lévy motion index $\alpha = 0.5$ and noise intensity $\sigma = 0.25$. (c)The two initial points (-32.7,0.4578) and (7.459,0.5004) are on the stable limit cycle, the stochastic Morris-Lecar model with Lévy motion index $\alpha = 0.5$ and noise intensity $\sigma = 0.25$. (c)The two initial points (-32.7,0.4578) and (7.459,0.5004) are on the stable limit cycle, the stochastic Morris-Lecar model with Lévy motion index $\alpha = 1.5$ and noise intensity $\sigma = 0.25$. (d) The two initial points (-22.73, 0.174) and (-31.27,0.15) are on the unstable limit cycles, the stochastic Morris-Lecar model with Lévy motion index $\alpha = 1.5$ and noise intensity $\sigma = 0.25$. (d) The two initial points (-22.73, 0.174) and (-31.27,0.15) are on the unstable limit cycles, the stochastic Morris-Lecar model with Lévy motion index $\alpha = 1.5$ and noise intensity $\sigma = 0.25$. The deadline is t = 100.

but when $\alpha = 1.5 \ (\geq 1)$, the two maximal likely trajectories change the oscillating state under the interference of Lévy noise and enter the resting state.

4, By comparing Figures 3 (b) with (d), under the same initial point and noise intensity conditions, the two maximal likely trajectories starting from the small unstable limit cycle are similar to the case 3 and are attracted by the stable limit cycle when $\alpha = 0.5$ (≤ 1). That means the system changes from the borderline state to the oscillating state. While when $\alpha = 1.5$ (≥ 1), the two maximal likely trajectories are attracted by the stable point and the system becomes the resting state.

From what has been discussed above, two issues are worth paying attention to: under what noise conditions, the system will change from the oscillating state to the resting state. Which is more attractive for the most likely trajectory starting from the borderline state, the oscillating state or the resting state? Figure 4 and Figure 5 answer the two questions.

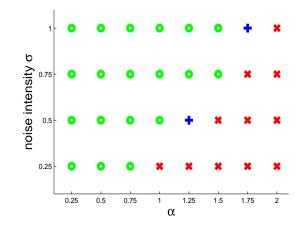


Figure 4: Influence of Lévy motion index α and noise intensity σ on the state transition of two maximal likely trajectories. The initial points are (-32.7,0.4578) and (7.459,0.5004) on the stable limit cycle. If the two maximal likely trajectories do not enter the basin of the stable point (equilibrium) at the corresponding Lévy motion index and noise intensity, we mark the point with a green circle " σ ". If the two maximal likely trajectories enter the basin of the stable point (equilibrium), we mark the point with red "x". If one maximal likely trajectory enters the basin of the stable point (equilibrium), the other does not, we mark the point blue "+". As a comparison with the Lévy situation, the independent Brownian motion B_t is considered (corresponds to $\alpha = 2$). The deadline is t = 100.

Figure 4 and Figure 5 present a summary of the behaviors of the four maximal likely trajectories under different Lévy motion index and noise intensities. The difference between Figure 4 and Figure 5 is that the initial point is different. The starting point of Figure 4 is on the big stable limit cycle, this means that the Morris-Lecar system is in the oscillating state. And the corresponding starting

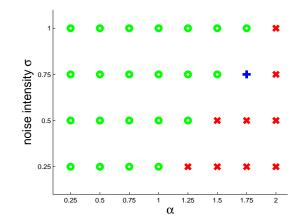


Figure 5: Influence of Lévy motion index α and noise intensity σ on the state transition of two maximal likely trajectories. The initial points are (-22.73,0.174) and (-31.27,0.15) on the small unstable limit cycle. If the two maximal likely trajectories do not enter the basin of the stable point (equilibrium) at the corresponding Lévy motion index and noise intensity (which means the two maximal likely trajectories attracted by the big stable limit cycle), we mark the point with a green circle " σ ". If the two maximal likely trajectories enter the basin of the stable point (equilibrium), we mark the point with red "x". Similarly, if one maximal likely trajectory enters the basin of the stable point (equilibrium), the other does not, we mark the point blue "+". As a comparison with the Lévy situation, the independent Brownian motion B_t is considered (corresponds to $\alpha = 2$). The deadline is t = 100.

point of Figure 5 is on the small unstable limit cycle, this means the Morris-Lecar system is in the borderline state.

From Figure 4, it can be seen that when $\alpha = 1$, the state of the maximal likely trajectories starting from the stable limit cycle begins to change (the critical case is $\alpha = 1$). When the noise intensity $\sigma = 0.25$, the sustained oscillating state is changed by the interference of noise when $\alpha \geq 1$. As the noise intensity increases, the Lévy noise with larger α can change the sustained oscillating state into the resting state. Similar phenomena also occur in the two maximal likely trajectories starting from the unstable limit cycle. From Figure 5, unlike the other two maximal likely trajectories starting on the big stable limit cycle, the two maximal likely trajectories are attracted by the stable point when $\alpha = 1.25$, so the turning point is $\alpha = 1.25$. Similarly, when the noise intensity $\sigma = 0.25$, the state of the two maximal likely trajectories eventually enter the resting state when $\alpha \geq 1.25$. As the noise intensity increases, the larger α is needed to make the borderline state change to the resting state.

It is worth noting that the Brownian case ($\alpha = 2$) presents a phenomenon that is completely different from the non-Gaussian Lévy case. Under the four selected noise intensities conditions,

the four maximal likely trajectories are all attracted by the stable points and this system enter the resting state.

It is known that abnormal discharges in the brain may cause seizures and hypoxia in the brain, resulting in a series of adverse reactions. Sustained oscillation may correspond to abnormal discharge behavior. In this paper, we consider the effect of Lévy noise on the discharge behavior of neuronal system (transition between two states), this is of great significance for us to fully understand some characteristics of isolated neurons.

5 Conclusion

We have analyzed the state transition of the Morris-Lecar neural model perturbed by a symmetric α -stable Lévy noise (non-Gaussian noise). A new perspective has been provided to describe two state transitions: one is from the oscillating state to the resting state and the other one is state selection of trajectories starting from the borderline state, by means of the maximal likely trajectory. The effects of the Lévy motion index α and the noise intensity σ on the state of the the maximal likely trajectories have been presented by numerical simulations. We found that smaller jumps of the Lévy motion and relatively smaller noise intensity are conducive to the state transition of the Morris-Lecar neural model from the oscillating state to the resting state, while higher noise intensity and larger jumps of the Lévy motion promote the system from the borderline state change to the oscillating state.

Moreover, Brownian motion has been considered in comparison. Compared with the Lévy case, the continuous Brownian motion showed a great difference when the noise intensity is fixed: under the four fixed noise intensity we select, the system disturbed by Brownian noise enter into the resting state whether it is in the state of oscillation or in the state of boundary. In fact, the maximal likely trajectory approach allow us to capture the primary statistical features and geometric behaviors of the solution trajectories in the stochastic Morris-Lecar neural model.

6 Acknowledgements

We would like to thank Dr. Xiaoli Chen for helpful discussions. This work was partly supported by the National Science Foundation Grant (NSF) No. 1620449, and the National Natural Science Foundation of China (NSFC) Grant Nos. 11531006 and 11771449.

References

[1] Eugene M Izhikevich. Dynamical Systems in Neuroscience. MIT press, 2007.

- [2] Niranjan Chakravarthy, Kostas Tsakalis, Shivkumar Sabesan, and Leon Iasemidis. Homeostasis of brain dynamics in epilepsy: A feedback control systems perspective of seizures. Annals of Biomedical Engineering, 37(3):565–585, 2009.
- [3] G Bard Ermentrout and David H Terman. *Mathematical Foundations of Neuroscience*, volume 35. Springer Science & Business Media, 2010.
- [4] Igor Franović, Kristina Todorović, Matjaž Perc, Nebojša Vasović, and Nikola Burić. Activation process in excitable systems with multiple noise sources: One and two interacting units. *Physical Review E*, 92(6):062911, 2015.
- [5] Igor Franović, Matjaž Perc, Kristina Todorović, Srdjan Kostić, and Nikola Burić. Activation process in excitable systems with multiple noise sources: Large number of units. *Physical Review E*, 92(6):062912, 2015.
- [6] Ya Wang, Jun Ma, Ying Xu, Fuqiang Wu, and Ping Zhou. The electrical activity of neurons subject to electromagnetic induction and Gaussian white noise. *International Journal of Bifurcation and Chaos*, 27(02):1750030, 2017.
- [7] Andre Longtin. Neuronal noise. *Scholarpedia*, 8(9):1618, 2013.
- [8] Benjamin Lindner, Jordi Garcia-Ojalvo, Alexander Neiman, and Lutz Schimansky-Geier. Effects of noise in excitable systems. *Physics Reports*, 392(6):321–424, 2004.
- [9] Ashok Patel and Bart Kosko. Stochastic resonance in continuous and spiking neuron models with lévy noise. *IEEE Transactions on Neural Networks*, 19(12):1993–2008, 2008.
- [10] Ashok Patel and Bart Kosko. Lévy noise benefits in neural signal detection. In Acoustics, Speech and Signal Processing, 2007. ICASSP 2007. IEEE International Conference on, volume 3, pages III-1413. IEEE, 2007.
- [11] Zhanqing Wang, Yong Xu, and Hui Yang. Lévy noise induced stochastic resonance in an FHN model. Science China Technological Sciences, 59(3):371–375, 2016.
- [12] James A Roberts, Tjeerd W Boonstra, and Michael Breakspear. The heavy tail of the human brain. Current Opinion in Neurobiology, 31:164–172, 2015.
- [13] DG Luchinsky, Robert S Maier, Riccardo Mannella, Peter VE McClintock, and DL Stein. Observation of saddle-point avoidance in noise-induced escape. *Physical Review Letters*, 82(9):1806, 1999.
- [14] Matjaž Perc. Stochastic resonance on excitable small-world networks via a pacemaker. Physical Review E, 76(6):066203, 2007.

- [15] Kazuyoshi Ishimura, Alexandre Schmid, Tetsuya Asai, and Masato Motomura. Stochastic resonance induced by internal noise in a unidirectional network of excitable FitzHugh-Nagumo neurons. Nonlinear Theory and Its Applications, IEICE, 7(2):164–175, 2016.
- [16] Solomon Fekade Duki and Mesfin Asfaw Taye. Stochastic resonance and first arrival time for excitable systems. *Journal of Statistical Physics*, 171(5):878–896, 2018.
- [17] Irina Bashkirtseva, Lev Ryashko, and Pavel Stikhin. Noise-induced chaos and backward stochastic bifurcations in the lorenz model. *International Journal of Bifurcation and Chaos*, 23(05):1350092, 2013.
- [18] Michael Frey and Emil Simiu. Noise-induced chaos and phase space flux. Physica D, 63(3-4):321–340, 1993.
- [19] Irina Bashkirtseva, Sergei Fedotov, Lev Ryashko, and Evdokia Slepukhina. Stochastic bifurcations and noise-induced chaos in 3d neuron model. International Journal of Bifurcation and Chaos, 26(12):1630032, 2016.
- [20] Yong Xu, Jing Feng, JuanJuan Li, and Huiqing Zhang. Lévy noise induced switch in the gene transcriptional regulatory system. *Chaos*, 23(1):013110, 2013.
- [21] Yayun Zheng, Larissa Serdukova, Jinqiao Duan, and Jürgen Kurths. Transitions in a genetic transcriptional regulatory system under Lévy motion. *Scientific Reports*, 6, 2016.
- [22] Fengyan Wu, Xiaoli Chen, Yayun Zheng, Jinqiao Duan, and Xiaofan Li. Lévy noise induced transition and enhanced stability in a gene regulatory network. *Chaos*, 28(7):075510, 2018.
- [23] Sukbin Lim and John Rinzel. Noise-induced transitions in slow wave neuronal dynamics. Journal of Computational Neuroscience, 28(1):1–17, 2010.
- [24] Seiji Tanabe and Khashayar Pakdaman. Noise-induced transition in excitable neuron models. Biological Cybernetics, 85(4):269–280, 2001.
- [25] Jonathan Touboul. Mean-field equations for stochastic firing-rate neural fields with delays: Derivation and noise-induced transitions. *Physica D*, 241(15):1223–1244, 2012.
- [26] Catherine Morris and Harold Lecar. Voltage oscillations in the barnacle giant muscle fiber. Biophysical Journal, 35(1):193–213, 1981.
- [27] D. Terman. The transition from bursting to continuous spiking in excitable membrane models. Journal of Nonlinear Science, 2(2):135–182, 1992.
- [28] Jay M Newby, Paul C Bressloff, and James P Keener. Breakdown of fast-slow analysis in an excitable system with channel noise. *Physical Review Letters*, 111(12):128101, 2013.

- [29] Takashi Tateno and Khashayar Pakdaman. Random dynamics of the Morris-Lecar neural model. Chaos, 14(3):511–530, 2004.
- [30] James P Keener and Jay M Newby. Perturbation analysis of spontaneous action potential initiation by stochastic ion channels. *Physical Review E*, 84(1):011918, 2011.
- [31] Congmin Liu, Xuanliang Liu, and Shenquan Liu. Bifurcation analysis of a morrisclecar neuron model. *Biological Cybernetics*, 108(1):75–84, 2014.
- [32] Kunichika Tsumoto, Hiroyuki Kitajima, Tetsuya Yoshinaga, Kazuyuki Aihara, and Hiroshi Kawakami. Bifurcations in Morrisc-Lecar neuron model. *Neurocomputing*, 69(4-6):293–316, 2006.
- [33] Ken-iti Sato. Lévy Processes and Infinitely Divisible Distributions. Cambridge University Press, 1999.
- [34] Jean Bertoin. Lévy Processes. Cambridge University Press, 1998.
- [35] David Applebaum. Lévy Processes and Stochastic Calculus. Cambridge University Press, 2009.
- [36] Jinqiao Duan. An Introduction to Stochastic Dynamics. Cambridge University Press, 2015.
- [37] Gennady Samorodnitsky, Murad S Taqqu, and RW Linde. Stable non-Gaussian random processes: stochastic models with infinite variance. Bulletin of the London Mathematical Society, 28(134):554–555, 1996.
- [38] Hui Wang, Xiaoli Chen, and Jinqiao Duan. A stochastic pitchfork bifurcation in most probable phase portraits. *International Journal of Bifurcation and Chaos*, 28(01):1850017, 2018.
- [39] Xiaoli Chen, Fengyan Wu, Jinqiao Duan, Jürgen Kurths, and Xiaofan Li. Most probable dynamics of a genetic regulatory network under stable Lévy noise. Applied Mathematics and Computation, 348:425–436, 2019.
- [40] Ting Gao, Jinqiao Duan, and Xiaofan Li. Fokkerc-Planck equations for stochastic dynamical systems with symmetric Lévy motions. Applied Mathematics and Computation, 278:1–20, 2016.
- [41] Jinlong Wei and Rongrong Tian. Well-posedness for the fractional Fokker-Planck equations. Journal of Mathematical Physics, 56(3):031502, 2015.