Equation of states and charmonium suppression in Heavy ion collisions

Indrani Nilima ** and Vineet Kumar Agotiya* ^aDepartment of Physics, Central University of Jharkhand Ranchi, India, 835 205

The present article is the follow-up of our work Bottomonium suppression in quasi-particle model, where we have extended the study for charmonium states using quasi-particle model in terms of quasi-gluons and quasi quarks/antiquarks as a equation of state. By employing medium modification to a heavy quark potential thermodynamic observables viz. pressure, energy density, speed of sound etc. have been calculated which nicely fit with the lattice equation of state for gluon, massless and as well massive flavored plasma. For obtaining the thermodynamic observables we employed the debye mass in the quasi particle picture. We extended the quasi-particle model to calculate charmonium suppression in an expanding, dissipative strongly interacting QGP medium (SIQGP). We obtained the suppression pattern for charmonium states with respect to the number of participants at midrapidity and compared it with the experimental data (CMS JHEP) and (CMS PAS) at LHC energy (Pb+Pb collisions, $\sqrt{s_{NN}}$ = 2.76 TeV).

KEYWORDS: Equation of State, Strongly Coupled Plasma, Heavy Quark Potential, Dissociation Temperature, quasi particle debye mass.

PACS numbers: 25.75.-q; 24.85.+p; 12.38.Mh; 12.38.Gc, 05.70.Ce, 25.75.+r, 52.25.Kn

INTRODUCTION

The primary goal of heavy-ion experiment at the RHIC and the LHC is to search a new state of matter, i.e. the Quark Gluon Plasma. To study the properties of the Quark Gluon Plasma (QGP)heavy quarks are considered to be a suitable tool. Initially, the heavy quarks can be calculated in pQCD, which are produced in primary hard N N collisions [1]. The charmonia is a bound states of charm (c) and anticharm (\overline{c}) , which is an extremely broad and interesting field of investigation [2]. Charmonium states can have smaller sizes than hadrons (down to a few tenths of a fm) and large binding energies (> 500 MeV) [3]. In ultrarelativistic heavy-ion collisions, it has been realized that early ideas associating with charmonium suppression with the deconfinement transition [4] are less direct than originally

At sufficiently large energy densities, lattice QCD calculations predict that hadronic matter undergoes a phase transition of deconfined quarks and gluons, called Quark Gluon Plasma (QGP). In order to reveal the existence and to analyze the properties of this phase transition several research in this direction has been done. In the high-energy heavy-ion collision field, the study of charmonium production and supression is the most interesting investigations, since, the charmonium yield would be suppressed in In heavy-ion collisions, charmonium suppression

the presence of a QGP due to color Debye screen-

study have been carried out first at the the Super Proton Synchrotron (SPS) by the NA38 [9–11], and NA60 [12] then at the Relativistic Heavy Ion Collider (RHIC) by the PHENIX experiment at $\sqrt{s_{NN}}$ = 200 GeV [14]. The suppression is defined by the ratio of the yield measured in heavy-ion collisions and a reference, called the nuclear modification factor R_{AA} [13] and it is considered as a suitable probe to identify the nature of the matter created in heavy ion collisions. At high temperature, Quantum chromodynamics (QCD) is believed to be in quark gluon plasma (QGP) phase, which is not an ideal gas of quarks and gluons, but rather a liquid having very low shear viscosity to entropy density (η/s) ratio [15–18].

This strongly suggest that QGP may lie in the non-perturbative domain of QCD which is very hard to address both analytically and computationally. Similar conclusion about QGP and perfect fludity of QGP have been reached from recent lattice studies and from the AdS/CFT studies [18], spectral functions and transport coefficients in lattice QCD [19] and studies based on classical strongly coupled plasmas [20, 21], which predict that the equation of state (EoS) is interacting even at $T \sim 4T_c$ [22–25].

The bag model, confinement models, quasiparticle models, are the several models for studying the EoS of strongly interacting quark gluon plasma[26, 27] etc. Here in our analysis we are using quasi-particle debye mass [28] where equation of state was derived with temperature dependent parton masses and bag constant[29, 30], with effective degrees of freedom [31], etc. All of them claim to explain lattice results, either by adjusting free parameters in the model or by taking lattice data on one of the thermodynamic quantity as an input and predicting other quantities. However, physical picture of quasi-particle model and the origin of various temperature dependent quantities are not clear yet [32]. In strongly interacting QGP [33–35], one considers

^{*}Electronic address: nilima.ism@gmail.com †Electronic address: agotiya81@gmail.com

all possible hadrons even at $T > T_c$ and try to explain non-ideal behavior of QGP near T_c . Recently, an equation of state for strongly-coupled plasma has been inferred by utilizing the understanding from strongly coupled QED plasma [36] which fits lattice data well. It is implicitly assumed that, once the charmonium dissociates, the heavy quarks hadronize by combining with light quarks only [37]. About 60\% of the observed J/ψ 's are directly produced in a hadronic collisions, the remaining stemming from the decays of χ_c and the ψ' , excited charmonium states . Since each $c\bar{c}$ bound state dissociates at a different temperature, a model of sequential suppression was developed, with the aim of reproducing the charmonium suppression pattern in the heavy ion collision [38-42]. A suppressed yield of quarkonium in the dilepton spectrum, measured in experiments [43, 44] was proposed as a signature of QGP formation. To determine quarkonium spectral functions at finite temperature there are mainly two theoretical lines of studies are potential models [45, 46] and lattice QCD [19, 47].

The central theme of our work is that the potential which we are considering in the deconfined phase could have a nonvanishing confining (string) term, in addition to the Coulomb term [48] unlike Coulomb interaction alone in the aforesaid model [27]. By incorporating this potential we had calculated the thermodynamic variables viz pressure, energy density, speed of sound etc. Our results match nicely with the lattice results of gluon [22], 2-flavor (massless) as well as 3-flavor (massless) QGP [49]. There is also an agreement with (2+1) (two massless and one is massive) and 4 flavoured lattice results too. Motivated by the agreement with lattice results, we employ our equation of state (using quasi-particle Debye mass) to study the Charmonium suppression in an expanding plasma in the presence of viscous forces. Here in this work we are not considering the bulk viscosity. This issue will be taken in consideration in near future. The R_{AA} of prompt and nonprompt J/ψ has been measured separately by CMS in bins of transverse momentum, rapidity and collision centrality [13]. We have compared our results with the experimental data (CMS JHEP) [13] and (CMS PAS) [50] in Pb+Pb collision at LHC energy and found $\langle S^{\rm incl} \rangle$ is closer to the the experimental results.

In our previous work [51], we had calculated the plasma parameter, pressure, energy density and speed of sound for only 3-flavor QGP and finally studied the sequential suppression for bottomonium states at the LHC energy in a longitudinally expanding partonic system for only $\eta/s = 0.08$ because the experimental data is available only for ADS/CFT case. In this present article we have extended our previous work for charmonium states for all 3-flavors by using quasi-particle model in terms of quasi-gluons and quasi quarks/antiquarks as a equation of state. Here, we had considered three

values of the shear viscosity-to-entropy density ratio to see the effects of nonzero values of the shear viscosity on the expansion. The first one is from perturbative QCD calculations where η/s is =0.3 near $T\sim T_c\sim 2T_c$. The second one is from AdS/CFT studies where $(\eta/s)=1/4\pi\sim0.08$. Finally we consider η/s =0 (for the ideal fluid) for the sake of comparison. These three ratios has been used only for the charmonium states for both EoS1 and EoS2.

The paper is organized as follows. In Sec.II., we briefly discuss our recent work on medium modified potential in isotropic medium. In the subsection II (A) we study the Effective fugacity quasi-particle model(EQPM). In section III we studied about binding energy and dissociation temperature of J/ψ , ψ' and χ_c state considering isotropic medium. Using this effective potential and by incorporating quasiparticle debye mass, we have then developed the equation of state for strongly interacting matter and have shown our results on pressure, energy density and speed of sound etc. along with the lattice data in Sec.IV. In Sec.V, we have employed the aforesaid equation of state to study the suppression of charmonium in the presence of viscous forces and estimate the survival probability in a longitudinally expanding QGP. Results and discussion will be presented in Sec.VI and finally, we conclude in Sec.VII.

II. MEDIUM MODIFIED EFFECTIVE POTENTIAL AND FUGACITY QUASI-PARTICLE MODEL

The interaction potential between a heavy quark and antiquark gets modified in the presence of a medium. The static interquark potential plays vital role in understanding the fate of quark-antiquark bound states in the hot QCD/QGP medium. In the present analysis, we preferred to work with the Cornell potential [52, 53], that contains the Coulombic as well as the string part given as,

$$V(r) = -\frac{\alpha}{r} + \sigma r, \tag{1}$$

Here, r is the effective radius of the corresponding quarkonia state, α is the strong coupling constant and σ is the string tension. The in-medium modification can be obtained in the Fourier space by dividing the heavy-quark potential from the medium dielectric permittivity, $\epsilon(k)$ as,

$$\dot{V}(k) = \frac{\bar{V}(k)}{\epsilon(k)}. (2)$$

where $\bar{V}(k)$, is the Fourier transform of V(r), shown in Eq. 1, given as,

$$\bar{\mathbf{V}}(k) = -\sqrt{\frac{2}{\pi}} \left(\frac{\alpha}{k^2} + 2\frac{\sigma}{k^4} \right). \tag{3}$$

and $\epsilon(k)$ is the dielectric permittivity which is obtained from the static limit of the longitudinal part of gluon self-energy[54]

$$\epsilon(k) = \left(1 + \frac{\Pi_L(0, k, T)}{k^2}\right) \equiv \left(1 + \frac{m_D^2}{k^2}\right). \tag{4}$$

Next, substituting Eq.(3) and Eq.(4) into Eq.(1) and evaluating the inverse FT, we obtain r-dependence of the medium modified potential [55]:

$$\mathbf{V}(r,T) = \left(\frac{2\sigma}{m_D^2} - \alpha\right) \frac{\exp(-m_D r)}{r} - \frac{2\sigma}{m_D^2 r} + \frac{2\sigma}{m_D} - \alpha m_D$$
 (5)

In the limiting case $r >> 1/m_D$, the dominant terms in the potential are the long range Coulombic tail and αm_D . The potential will look as,

$$V(r,T) \sim -\frac{2\sigma}{m_D^2 r} - \alpha m_D \tag{6}$$

Now we employ the Debye mass computed from the effective fugacity quasi-particle model (EQPM) [56, 57] to determine the dissociation temperatures for the charmonium states in isotropic medium computed for EoS1 and EoS2 respectively and develop the equation of state for strongly interacting matter. The Debye mass, m_D is defined in terms of the equilibrium (isotropic) distribution function as,

$$m_D^2 \equiv -g^2 \int \frac{\mathrm{d}^3 \bar{p}}{(2\pi)^3} \, \frac{\mathrm{d}f_{eq}(\bar{p})}{\mathrm{d}\bar{p}}.\tag{7}$$

where, f_{eq} is taken to be a combination of ideal Bose-Einstein and Fermi-Dirac distribution functions as [62], and is given by:

$$f_{eq} = 2N_c f_g(\vec{p}) + 2N_f (f_q(\vec{p}) + f_{\bar{q}}(\vec{p})).$$
 (8)

Here, f_g and f_q are the quasi-parton thermal distributions, N_c denotes the number of colors and N_f the number of flavors.

Now, we obtain quasi particle debye mass for full QCD/QGP medium by considering quasi parton distributions and EoS1 is the $O(g^5)$ hot QCD [59, 60] and EoS2 is the $O(g^6 \ln(1/g))$ hot QCD EoS [61] in the quasi-particle description [56, 57] respectively.

III. BINDING ENERGY AND DISSOCIATION TEMPERATURE

Binding energy is defined as the distance between peak position and continuum threshold at finite temperature. The medium modified potential have the similar appearance to the hydrogen atom problem [63]. Therefore to get the binding energies with medium modified potential we need to solve the Shrödinger equation numerically. The solution of the Schrödinger equation gives the eigenvalues for the ground states and the first excited states in charmonium $(J/\psi, \psi')$ etc.) and bottomonium (Υ, Υ') etc.) spectra:

$$E_n = -\frac{1}{n^2} \frac{m_Q \sigma^2}{m_D^4},$$
 (9)

where m_Q is the mass of the heavy quark.

In our analysis, the quark masses m_Q , as $m_{J/\psi}=3.09$ GeV, $m_{\psi'}=3.68$ GeV and $m_{\chi_c}=3.73$ GeV, as calculated in [64] and the string tension (σ) is taken as $0.184 GeV^2$.

We are listed the values of dissociation temperature in Table I and II for the charmonium states J/ψ , ψ' and χ_c for EoS1 and EoS2 respectively, and also seen that ψ' dissociates at lower temperatures as compared to J/ψ and χ_c for both the EoS.

IV. EQUATION OF STATES OF DIFFERENT FLAVORS IN QUASI-PARTICLE PICTURE

An extensive study of strong-coupled plasma in QED with proper modifications to include colour degrees of freedom and the strong running coupling constant gives an expression for the energy density as a function of the plasma parameter can be written

$$\varepsilon = \left(3 + u_{ex}(\Gamma)\right) n T , \qquad (10)$$

Now, the scaled-energy density is written as in terms of ideal contribution

$$e(\Gamma) \equiv \frac{\varepsilon}{\varepsilon_{SR}} = 1 + \frac{1}{3} u_{ex}(\Gamma) \quad ,$$
 (11)

At sufficiently high temperature one must expect hadrons to melt, deconfining quarks and gluons. The exposure of new (color) degrees of freedom would then be manifested by a rapid increase in entropy density, hence in pressure, with increasing temperature, and by a consequent change in the equation of state (EOS) [15]. In this section we will find the pressure, energy density and speed of sound for pure gauge, 2-flavor, 3-flavor, (2+1)-flavor and 4-flavors QGP for EoS1 and EoS2. To begin with first of all, we will calculate the energy density $\varepsilon(T)$ from Eq. (11) and using the thermodynamic relation,

$$\varepsilon = T \frac{dp}{dT} - P \quad , \tag{12}$$

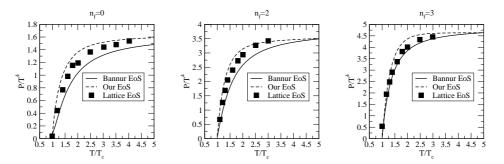


FIG. 1: Plots of P/T^4 as a function of T/T_c for Bannur EoS, Our EoS (using quasi-particle Debye mass), and lattice results [27, 58] for pure gauge (extreme left figure), 2-flavor QGP (middle figure) and 3-flavor QGP (extreme right figure) for EOS1 [59, 60]. In each figure, solid line represents the results obtained from Bannur EoS, dashed line represents the results from Our EoS and diamond symbols represent lattice results.

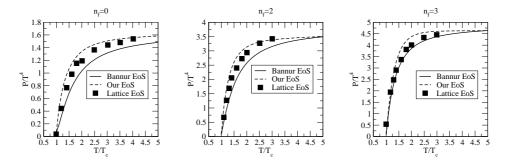


FIG. 2: Plots of P/T^4 as a function of T/T_c for Bannur EoS, Our EoS (using quasi-particle Debye mass) and lattice results [27, 58] for pure gauge (extreme left figure), 2-flavor QGP (middle figure) and 3-flavor QGP (extreme right figure) for EOS2 [61]. The notations are same as Figure 1.

we calculated the pressure as

$$\frac{P}{T^4} = \left(\frac{P_0}{T_0} + 3a_f \int_{T_0}^T d\tau \tau^2 e(\Gamma(\tau))\right) / T^3 , \quad (13)$$

here P_0 is the pressure at some reference temperature T_0 . This temperature has been fixed with the values of pressure at critical temperature 275MeV, 175MeV, 155MeV and 205MeV for a particular system -pure gauge, 2-flavor, 3-flavor and 4-flavor QGP respectively. For the sake of comparison with the results of Bannur EoS we took the same value of

critical temperature as used in Bannur Model. Now, the speed of sound $c_s^2(=\frac{dP}{d\varepsilon})$ can be calculated once we know the pressure P and energy density ε . In Fig. 1 and Fig. 2, we have plotted the variation of pressure (P/T^4) with temperature (T/T_c) using EoS1 and EoS2 for pure gauge, 2-flavor and 3-flavor QGP along with Bannur EoS [27] and compared it with lattice results [27, 58]. For each flavor, g_c and Λ_T are adjusted to get a good fit to lattice results in Bannur Model. However, in our calculation we have fixed P_0 from the lattice data at the critical temperature T_c for each system as mentioned above, and

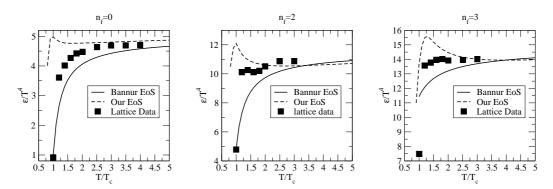


FIG. 3: Plots of ε/T^4 as a function of T/T_c for Our EoS (using quasi-particle Debye mass) and lattice results [27, 58] for pure gauge (extreme left figure), 2-flavor QGP (middle figure) and 3-flavor QGP (extreme right figure) for EoS1 [59, 60]. The notations are same as Figure 1.

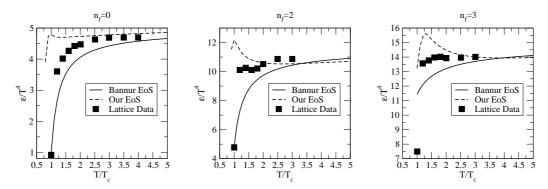


FIG. 4: Plots of ε/T^4 as a function of T/T_c for Our EoS (using quasi-particle Debye mass) and lattice results [27, 58] for pure gauge (extreme left figure), 2-flavor QGP (middle figure) and 3-flavor QGP (extreme right figure) for EoS2 [61]. The notations are the same as in Figure 1.

there is no quantity to be fitted for predicting lattice results as done in Bannur case. Now, energy density ε , speed of sound c_s^2 etc. can be derived since we had obtained the pressure, P(T). In Fig. 3 and Fig. 4, we had plotted the energy density (ε/T^4) with temperature (T/T_c) using EoS1 [59, 60] and EoS2 for pure gauge, 2-flavor and 3-flavor QGP along with Bannur EoS [27] and compared it with lattice result [27, 58]. We observe that reasonably good fit is

obtained without any extra parameters for all three systems. As the flavor increases, the curves shifts to left. In Fig. 5 and Fig. 6, the speed of sound, c_s^2 is plotted for all three systems, using EoS1 and EoS2 for pure gauge, 2-flavor and 3-flavor QGP along with Bannur EoS [27]. Since lattice results are available for only pure gauge, therefore comparison has been checked for the above mentioned flavor only. Our flavored results matches excellent with the lattice

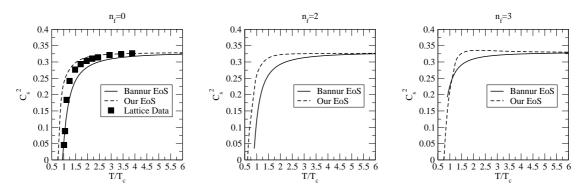


FIG. 5: Plots of c_s^2 as a function of T/T_c for Bannur EoS, Our EoS (using quasi-particle Debye mass) for pure gauge (extreme left figure), 2-flavor QGP (middle figure) and 3-flavor QGP (extreme right figure) for EOS1 [59, 60].

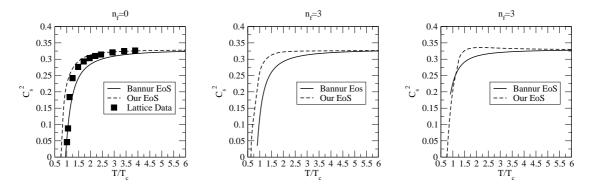


FIG. 6: Plots of c_s^2 as a function of T/T_c for Bannur EoS, Our EoS (using quasi-particle Debye mass) for pure gauge (extreme left figure), 2-flavor QGP (middle figure) and 3-flavor QGP (extreme right figure) for EOS2 [61].

results. We observe that as the flavor increases c_s^2 becomes larger for both EoS1 and EoS2. All three curves shows similar behaviour, i.e, sharp rise near T_c and then flatten to the ideal value (1/3). However, in the vicinity of critical temperature, fits or predictions may not be good, especially for energy density ε and c_s^2 which strongly depends on variations of pressure P with respect to temperature T. However, except for small region at $T = T_c$, our results are very good for all regions of $T > T_c$. It is interesting to note that Peshier and Cassing [67]

also obtained similar results on the dependence of plasma parameter Γ in quasi-particle model and concluded that QGP behaves like a liquid, not weakly-interacting gas. Now for the realistic case u and d quarks have very small masses (5-10 MeV), strange quarks are having masses 150-200 MeV and charm quark with mass 1.5 GeV. Let g_f counts the effective number of degrees of freedom of a massive Fermi gas. For a massless gas we have, of course, $g_f = n_f$. In Fig. 7-10, we have shown our results on (2+1)-flavors and 4-flavors QGP using EoS1 and EoS2 for

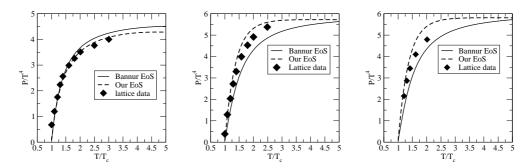


FIG. 7: variation of P/T^4 as a function of T/T_c for Bannur, Our EoS (using quasi-particle Debye mass) and lattice results [27, 58] for two massless and one massive (2+1) extremely left, middle and extremely right figure for 4-flavour QGP for two different masses, m/T=0.4 and 0.2, respectively for EoS1 [59, 60]. The notations are the same as in Fig.1.

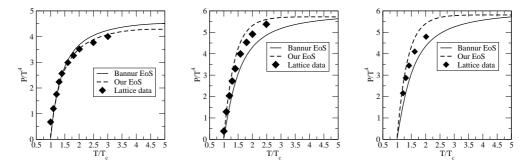


FIG. 8: variation of P/T^4 as a function of T/T_c for Bannur, Our EoS (using quasi-particle Debye mass) and lattice results [27, 58] for two massless and one massive (2+1) extremely left, middle and extremely right for 4-flavour QGP for two different masses, m/T=0.4 and 0.2, respectively for EoS2 [61]. The notations are the same as in Fig.1.

pure gauge, 2-flavor and 3-flavor QGP and compared it with Bannur EoS along with lattice data [68, 69] and replotted the variation of $P(T)/T^4$ and energy density $\varepsilon(T)/T^4$ with temperature T/T_c for all systems. This has been concluded that in the massless limit the deviations of pressure from the ideal gas value is larger in the presence of a heavier quark. This is in qualitative agreement with the observations. We also calculate the thermodynamical quantities viz. pressure, screening energy density (ϵ_s) ,

the speed of sound etc. to study the hydrodynamical expansion of plasma and finally, to estimate the suppression of J/ψ in nuclear collisions.

V. SURVIVAL PROBABILITY OF $c\bar{c}$ STATES

To obtain the charmonium survival probability for an expanding QGP/QCD medium in the presence

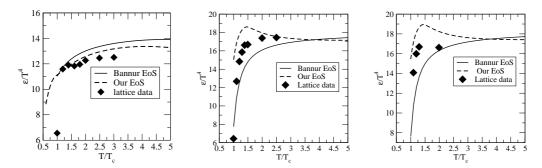


FIG. 9: Variation of ε/T^4 as a function of T/T_c for Bannur, Our EoS (using quasi-particle Debye mass) and lattice results [27, 58] for two massless and one massive (2+1) extremely left, middle and extremely right for 4-flavour QGP for two different masses, m/T=0.4 and 0.2, respectively for the EoS1 [59, 60] where the notations are the same as in Fig.1.

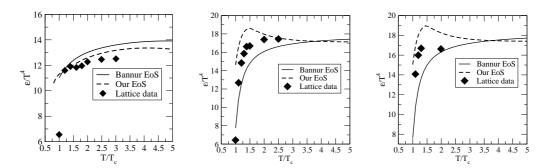


FIG. 10: Variation of ε/T^4 as a function of T/T_c for Bannur, Our EoS (using quasi-particle Debye mass) and lattice results [27, 58] for two massless and one massive (2+1) extremely left, middle and extremely right for 4-flavour QGP for two different masses, m/T=0.4 and 0.2, respectively for the EoS2 [61] where the notations are the same as in Fig.1.

of viscous forces, the solution of equation of motion gives the time τ_s , which is estimated when the energy density drops to the screening energy density

 ϵ_s as

$$\tau_s(r) = \tau_i \left[\frac{\epsilon_i(r) - \frac{4a}{3\tilde{\tau}_i^2}}{\epsilon_s - \frac{4a}{3\tilde{\tau}_s^2}} \right]^{1/1 + c_s^2}$$
(14)

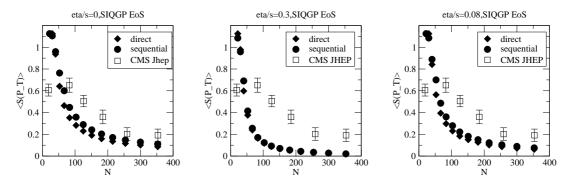


FIG. 11: The variation of p_T integrated survival probability (in the range allowed by invariant p_T spectrum of J/ψ by the CMS experiment) versus number of participants at mid-rapidity for the EoS1 [61]. The experimental data (CMS JHEP) [13] are shown by the squares with error bars whereas circles and diamonds represent with $(\langle S^{\rm incl} \rangle)$ without $(\langle S^{\rm dir} \rangle)$ sequential melting using the values of T_D 's and related parameters from Table I using SIQGP equation of state.

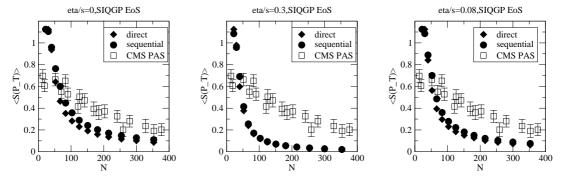


FIG. 12: The variation of p_T integrated survival probability (in the range allowed by invariant p_T spectrum of J/ψ by the CMS experiment) versus number of participants at mid-rapidity for the EoS1 [59, 60]. The experimental data (CMS PAS) [50] are shown by the squares with error bars whereas circles and diamonds represent with $(\langle S^{\rm incl} \rangle)$ without $(\langle S^{\rm dir} \rangle)$ sequential melting using the values of T_D 's and related parameters from Table I using SIQGP equation of state.

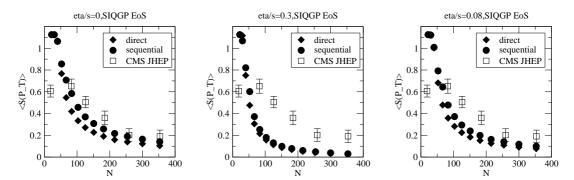


FIG. 13: The variation of p_T integrated survival probability (in the range allowed by invariant p_T spectrum of J/ψ by the CMS experiment) versus number of participants at mid-rapidity for the EoS2 [61]. The experimental data (CMS JHEP) [13] are shown by the squares with error bars whereas circles and diamonds represent with $(\langle S^{\rm incl} \rangle)$ without $(\langle S^{\rm dir} \rangle)$ sequential melting using the values of T_D 's and related parameters from Table II using SIQGP equation of state.

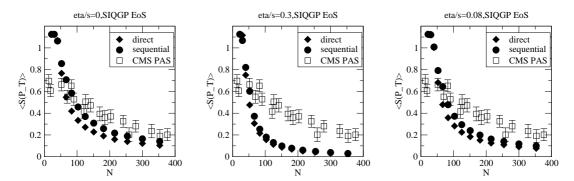


FIG. 14: The variation of p_T integrated survival probability (in the range allowed by invariant p_T spectrum of J/ψ by the CMS experiment) versus number of participants at mid-rapidity for the EoS2[59, 60]. The experimental data (CMS PAS) [50] are shown by the squares with error bars whereas circles and diamonds represent with $(\langle S^{\text{incl}} \rangle)$ without $(\langle S^{\text{dir}} \rangle)$ sequential melting using the values of T_D 's and related parameters from Table II using SIQGP equation of state.

where $\epsilon_i(r) = \epsilon(\tau_i, r)$ and $\tilde{\tau}_s^2$ is $(1 - c_s^2)\tau_s^2$. The critical radius r_s , is seen to mark the boundary of the region where the quarkonium formation is suppressed, can be obtained by equating the duration of screening $\tau_s(r)$ to the formation time $t_F = \gamma \tau_F$ for the quarkonium in the plasma frame and is given by:

$$r_s = R_T (1 - A)^{\frac{1}{2}} \theta (1 - A) ,$$
 (15)

The quark-pair will escape the screening region (and form quarkonium) if its position \mathbf{r} and transverse momentum \mathbf{p}_T are such that

$$|\mathbf{r} + \tau_F \mathbf{p}_T / M| \ge r_s.$$
 (16)

Thus, if ϕ is the angle between the vectors \mathbf{r} and \mathbf{p}_T , then

$$\cos \phi \ge \left[(r_s^2 - r^2) M - \tau_F^2 p_T^2 / M \right] / \left[2 r \tau_F p_T \right], \tag{17}$$

Here we choose $\alpha=0.5$ in our calculation as used in Ref. [70]. Therefore the survival probability for the charmonium in QGP medium can be expressed as [70, 73]:

$$S(p_T, N_{part}) = \frac{2(\alpha + 1)}{\pi R_T^2} \int_0^{R_T} dr r \phi_{max}(r) \left\{ 1 - \frac{r^2}{R_T^2} \right\}^{\alpha}$$
(18)

where ϕ_{max} is the maximum positive angle [74]. In nuclear collisions, the $p_{\scriptscriptstyle T}$ -integrated inclusive survival probability of J/ψ in the QGP/QCD medium becomes [19, 66].

$$\langle S^{\text{incl}} \rangle = 0.6 \langle S^{\text{dir}} \rangle_{J/\psi} + 0.3 \langle S^{\text{dir}} \rangle_{\chi_c} + 0.1 \langle S^{\text{dir}} \rangle_{\psi'}$$
(19)

VI. RESULTS AND DISCUSSION

Now we will discuss the physical understanding of charmonium suppression due to screening in the deconfined medium produced in relativistic nucleusnucleus collisions. This involves a competition of various time-scales involved in an expanding plasma. From the table I and II we observe that the value of ϵ_s is different for different charmonium states and varies from one EoS to other. If $\epsilon_s \gtrsim \epsilon_i$, then there will be no suppression at all i.e., survival probability, $S(p_T)$ is equal to 1. With this physical understanding we analyze our results, $\langle S(p_T) \rangle$ as a function of the number of participants N_{Part} in an expanding QGP. At RHIC energy, J/ψ yields have been resulted from a balance between annihilation of J/ψ 's due to hard, thermal gluons [76, 77] along with colour screening [70, 75] and enhancement due to coalescence of uncorrelated $c\bar{c}$ pairs [78–80] which are produced thermally at deconfined medium. A detailed investigation of the scaling properties of J/ψ

TABLE I: Dissociation temperature T_D (for a 3-flavor QGP), using quasi-particle debye mass for charmonium states, for EoS1.

State	$ au_F$	T_D	$c_s^2(SIQGP)$	$c_s^2(\mathrm{Id})$	$\epsilon_s(\mathrm{SIQGP})$	$\epsilon_s(\mathrm{Id})$
J/ψ	0.89	1.60	0.330	1/3	9.94	9.84
ψ'	1.50	1.29	0.302	1/3	4.10	4.09
χ_c	2.00	1.40	0.320	1/3	5.63	5.61

TABLE II: Dissociation temperature T_D (for a 3-flavor QGP), using quasi-particle debye mass for charmonium states, for EoS2

State	$ au_F$	T_D	$c_s^2(SIQGP)$	$c_s^2(\mathrm{Id})$	$\epsilon_s(\mathrm{SIQGP})$	$\epsilon_s(\mathrm{Id})$
J/ψ	0.89	1.64	0.331	1/3	11.05	10.93
ψ'	1.50	1.36	0.316	1/3	4.99	4.98
χ_c	2.00	1.46	0.322	1/3	6.75	6.72

suppression as a function of several centrality variables would give valuable insights into the origin of the observed effect [12]. However, recent CMS data do not show a fully confirmed indication of J/ψ enhancement except for the fact that $\langle p_T^2 \rangle$ of the data and shape of rapidity-dependent nuclear modification factor $R_{AA}(y)$ [13, 14, 50, 81] show some characteristics of coalescence production.

In our analysis, we have employed the quasiparticle debye mass to determine the dissociation temperatures for the charmonium states $(J/\psi, \ \psi', \chi_c \ \text{etc.})$ in isotropic medium computed in table I and II for EoS1 and EoS2 respectively. On that dissociation temperature we had calculated the screening energy densities, ϵ_s and the speed of sound c_s^2 which are also listed in the table I and II for both EoS1 and EoS2. These values will be used as inputs, to calculate $\langle S(p_T) \rangle$.

We have shown the variation of $p_{\scriptscriptstyle T}$ -integrated survival probability in the range allowed by invariant $p_{\scriptscriptstyle T}$ spectrum of J/ψ in CMS experiment with N_{Part} at mid-rapidity and compared with the experimental data (CMS JHEP) [13] in Fig.11 and Fig.13 and (CMS PAS) [50] in Fig.12 and Fig.14. For this we had used the values of T_D 's and related parameters from Table I and II using SIQGP equation of state for both EoS1 and EoS2 .

We find that the survival probability of sequentially produced J/Ψ is slightly higher compared to the directly produced J/Ψ and is closer to the experimental results. The smaller value of screening energy density ϵ_s causes an increase in the screening time and results in more suppression to match with the CMS results at LHC. We have also plotted the pressure, energy density and speed of sound for pure gauge, 2-flavor, 3-flavor,(2+1)-flavors and 4-flavors QGP for both EoS1 and EoS2 in fig.1-10 where we

have employed QP EoS (QP EoS is the equation of state calculated by using quasi-particle debye mass) along with the Bannur EoS. Here we observe that the results of various equation of states coming by incorporating the quasi-particle Debye mass increases sharply.

VII. CONCLUSION

We studied the equation of state for strongly interacting quark-gluon plasma in the framework of strongly coupled plasma with appropriate modifications to take account of color and flavor degrees of freedom and QCD running coupling constant. In addition, we incorporate the nonperturbative effects in terms of nonzero string tension in the deconfined phase, unlike the Coulomb interactions alone in the deconfined phase beyond the critical temperature. Our results on thermodynamic observables viz. pressure, energy density, speed of sound etc. nicely fit the results of lattice equation of state with gluon, massless and as well massive flavored plasma. In Fig.1-10 we see that the results coming out by using quasi-particle Debye mass increases sharply as the temperature increases. Now by using quasi-particle Debye mass we estimated the centrality dependence of charmonium suppression in an expanding dissipative strongly interacting QGP produced in relativistic heavy-ion collisions as shown in Fig.11-14 for both EoS1 and Eos2. We find that the survival probability of sequentially produced J/Ψ is slightly higher compared to the directly produced J/Ψ and is closer to the experimental results. The smaller value of screening energy density ϵ_s causes an increase in the screening time and results in more suppression to match with the experimental results.

At LHC energies, the inclusive J/ψ yield contains a significant non-prompt contribution from b-hadron decays [82, 83]. For the lower value of η/s we observe that our predictions are closer to the experimental ones.

Acknowledgement

VKA acknowledge the Science and Engineering research Board (SERB) Project No. **EEQ/2018/000181** New Delhi for financial support. We record our sincere gratitude to the people of India for their generous support for the research in basic sciences.

- M.Cacciari, P.Nason and R.Vogt, Phys. Rev. Lett., (2005) 12200195.
- [2] N. Brambilla et al., Eur. Phys. J. C71 (2011) 1534.
- E. Eichten et al., Phys. Rev. D21 (1980) 203.
 T.Matsui, H.Satz, Phys.Lett.B 178 (1986) 416.
- [5] X. Zhao and R. Rapp, Phys. Lett. B664 (2008) 253257.
- [6] R.Rapp, D.Blaschke, P.Crochet, Prog.Part. Nucl. Phys. 65 (2010) 209.
- [7] L.Kulberg, H.Satz, arXiv:0901.3831 [hep-ph].
- [8] P.Barun-Munzinger, J.Stachel, arXiv:0901.2500 [nucl-th].
- [9] NA38 collaboration, C. Baglin et al., Phys. Lett. B 345 (1995) 617.
- [10] NA50 collaboration, B. Alessandro et al., Eur. Phys. J. C 39 (2005) 335 [hep-ex/0412036].
- [11] NA50 collaboration, B. Alessandro et al., Eur. Phys. J. C 49 (2007) 559 [nucl-ex/0612013].
- [12] NA60 collaboration, R. Arnaldi et al., Phys. Rev. Lett. 99 (2007) 132302.
- [13] CMS Collaboration, JHEP 05 (2012) 063.
- [14] PHENIX collaboration, A. Adare et al., Phys. Rev. Lett. 98(2007) 232301 [nucl-ex/0611020].
- [15] STAR Collaboration (John Adams et al.), Nucl.Phys. A757 (2005) 102; PHENIX Collaboration (K. Adcox et al.), Nucl.Phys. A757 (2005) 184; B.B. Back et al., Nucl.Phys. A757 (2005) 28.
- [16] H. J. Drescher, A. Dumitru, C. Gombeaud, J. Y. Ollitrault, Phys. Rev. C 76 (2007) 024905.
- [17] E. Shuryak, Nucl. Phys. A774 (2006) 387
- [18] P.Kovtun, D.T.Son, A.O.Starinets, Phys. Rev. Lett.

- 94 (2005) 111601.
- [19] H. Satz, Nucl. Phys. A783 249 (2007). [arXiv:hep-ph/0609197].
- [20] E. V. Shuryak, arXiv:hep-ph/0608177.
- [21] B. A. Gelman, E. V. Shuryak, I. Zahed, Phys. Rev. C 74 (2006) 044908; Phys. Rev. C 74 (2006) 044909.
- [22] G. Boyd et al., Phys. Rev. Lett. 75 (1995) 4169
 ; Nucl. Phys. B 469, (1996) 419; F. Karsch,
 Lect. Notes Phys. 583 (2002) 209; A. Bazavov et al.,arXiv:0903.4379.
- [23] M. Cheng et al., Phys. Rev. D 77 (2008) 014511 (arXiv:0710.0354.)
- [24] F. Karsch, Lect. Notes Phys. 583 (2002) 209 .
- [25] R. V. Gavai, Pramana 67 (2006) 885 (hep-ph/0607050).
- [26] E. Shuryak, Nucl. Phys. A750 (2005) 64.
- [27] V. M. Bannur, J. Phys. G: Nucl. Part. Phys. 32 (2006) 993.
- [28] A. Peshier, B. Kampfer, O. P. Pavlenko and G. Soff, Phys. Lett. B 337 (1994) 235.
- [29] P.Levai and U. Heinz, Phys. Rev. C 57 (1998) 1879
- [30] A. Peshier, B. Kampfer, O. P. Pavlenko and G. Soff, Phys. Rev. D 54 (1996) 2399 .
- [31] R. A. Schneider and W. Weise, Phys. Rev. C 64 (2001) 055201 .
- [32] D. H. Rischke, Prog. Part. Nucl. Phys. 52 (2004) 197.
- [33] E.V.Shuryak, Prog. Part. Nucl. Phys. 53 (2004) 273 [hep-ph/0312227].
- [34] E.V.Shuryak and I. Zahed, hep-ph/0307267, Phys. Rev. C 70 (2004) 021901.

- [35] E.V.Shuryak and I. Zahed, Phys. Rev. D 69 (2004) 014011 [hep-th/0308073].
- V. M. Bannur, Phys. Lett. B 362 (1995) 7.
- [37] W. M. Alberico, A. Beraudo, A. De Pace, and A. Molinari, Phys. Rev. D 72 (2005) 114011.
- [38] S. Gupta and H. Satz, Phys. Lett. B 283 (1992) 439
- [39] S. Digal, D. Petreczy, and H. Satz, Phys. Lett. B 514 (2001) 57.
- [40] S. Digal, D. Petreczy, and H. Satz, Phys. Rev. D 64 (2001) 094015.
- F. Karsch, hep-lat/0502014.
- [42] D. Kharzeev, C. Lourenco, M. Nardi, and H. Satz, Z. Phys. C 74 (1997) 307.
- [43] G. Borges, NA50 Collaboration, J. Phys. G S32 $(2006)\ \bar{3}81$.
- et al. [PHENIX Collaboration], [44] A. Adare arXiv:0801.0220 [nucl-ex].
- [45] A. Pineda and J. Soto, Nucl. Phys. Proc. Suppl. 64 (1998) 428; N. Brambilla, A. Pineda, J. Soto and A. Vairo, Nucl. Phys. B566 (2000) 275
- [46] C. Y. Wong, Phys. Rev. C 72 (2005) 034906.
 [47] T. Umeda, K. Nomura and H. Matsufuru, Eur. Phys. J. C 39S1 (2005) 9; M. Asakawa and T. Hatsuda, Phys. Rev. Lett. 92 (2004) 012001; G. Aarts et al Phys. Rev. D 76 (2007) 094513.
- [48] V. Agotiya, V. Chandra and B. K. Patra, Phys. Rev. C 80 (2009) 025210.
- [49] F. Karsch, Nucl. Phys. A698 (2002) 199; E. Laermann and O. Philipsen, Ann. Rev. Nucl. Part. Sci. 53 (2003) 163.
- [50] CMS Collaboration, CMS-PAS-HIN-12-014.
- [51] Indrani Nilima and Vineet Kumar Agotiya, Advances in High Energy Physics 2018 8965413 (2018).
- [52] E. Eichten, K. Gottfried, T. Kinoshita, K. D. Lane and T. M. Yan, Phys. Rev. D 17, 3090 (1978).
- [53] E. Eichten, K. Gottfried, T. Kinoshita, K. D. Lane and T. M. Yan, Phys. Rev. D 21, 203 (1980).
- [54] A. Schneider Phys. Rev. D 66, 036003 (2002)
- V. Agotiya, L. Devi, U. Kakade and B. K. Patra, Int. J. Mod. Phys.A 1250009 (2012)
- [56] Vinod Chandra, A. Ranjan, V. Ravishankar, Euro. Phys. J C 40 (2009) 109
- Vinod Chandra, R. Kumar, V. Ravishankar, Phys.Rev.C 76 (2007) 054909.
- [58] G.boyd et al., Phys. Rev. Lett. 75 (1995) 4169; Nucl.Phys.B 469 (1996) 419 ;F. Karsch, Lect. Notes Phys. 583 (2002) 209; A. Bavavov et, arXiv:0903.4379.
- [59] C. Zhai and B. Kastening, Phys. Rev. 52 (1995) 7232
- [60] P. Arnold and C. Zhai, Phys. Rev. D 50 (1994)7603; Phys. Rev.D 51 (1995) 1906.

- [61] K. Kajantie, M. Laine, K. Rummukainen, Y. Schroder Phys. Rev. D 67 (2003) 105008.
- M. E. Carrington, A. Rebhan, Phys. Rev. D 79, 025018 (2009).
- [63] T. Matsui, and H. Satz, Phys. Lett. B 178, 416 (1986).
- V. M. Aulchenko et al. [KEDR Collaboration], Phys. Lett. B 573, 63 (2003).
- V.K.Agotiya, V.Chandra, M.Y. Jamal , I. Nilima, Phys. Rev. D 94 (2016) 094006 .
- [66] D. Pal, B. K. Patra and D. K. Srivastava, Euro. Phys. J. C 17 (2000) 179.
- [67] A. Peshier and W. Cassing, Phys. Rev. Lett. 94 (2005) 172301.
- [68] F. Karsch, E. Laermann and A. Peikert Phys. Lett, B 478 (2000) 447.
- J. Engels, R. Joswig, F. Karsch, E. Laermann, M. Lutgemeier and B. Petersson, Phys. Lett. B 396 (1997) 210.
- [70] M. C. Chu and T. Matsui, Phys. Rev. D 37 (1988) 1851
- T. Hirano, Phys. Rev. C 65 (2001) 011901(R) T. Hirano and K. Tsuda, Phys. Rev. C 66 (2002)
- [72] K. J. Eskola, K. Kajantie, P. V. Ruuskanen, and K. Tuominen, Nucl. Phys. B570 (2000) 379.
- [73] M. Mishra, C. P. Singh, V. J. Menon and Ritesh Kumar Dubey, Phys. Lett. B 656 (2007) 45; M. Mishra, C. P. Singh and V. J. Menon, Proc. of QM, Indian. J. Physics 85 (2011) 849.
- [74] Vineet Agotiya, Lata Devi, Uttam Kakade, Binoy Krishna Patra International Journal of Modern Physics A 27 (2012) 02.
- [75] M. Mishra, C. P. Singh, V. J. Menon and R. K. Dubey, Phys. Lett. B 656 (2007) 45.
- [76] Xiao-Ming Xu, D. Kharzeev, H. Satz and Xin-Nian Wang, Phys. Rev. C 53 (1996) 3051.
- [77] B. K. Patra and V. J. Menon, Eur. Phys. J. C 48 (2006)207.
- [78] L.Grandchamp, R. Rapp and G.E. Brown, Phys. Rev. Lett. 92 (2004) 212301.
- A. Andronic, P. Braun-Munzinger, K. Redlich and J. Stachel, Phys. Lett. B 571 (2003) 36.
- [80] R. L. Thews and M. L. Mangano, Phys. Rev. C 73 (2006) 014904; R. L. Thews, Nucl. Phys. A.783 (2007) 301.
- Martin Spousta, Phys. Lett . B 767 (2016)10-15
- [82] LHCb Collaboration, Eur. Phys. J. C 71 (2011) 1645
- [83] CMS Collaboration, Eur. Phys. J. C 71 (2011) 1575