Warshall's algorithm—survey and applications

June 23, 2022

Zoltán KÁSA

Sapientia Hungarian University of Transylvania, Cluj-Napoca Department of Mathematics and Informatics, Tg. Mureş, Romania kasa@ms.sapientia.ro

Abstract

The survey presents the all-known Warshall's algorithm, a generalization and some interesting applications of this.

1 Introduction

Let R be a binary relation on the set $S = \{s_1, s_2, \ldots, s_n\}$, we write $s_i R s_j$ if s_i is in relation to s_j . The adjacency matrix of the relation R is

$$A = (a_{ij})_{\substack{i = \overline{1, n} \\ j = \overline{1, n}}}, \text{ where } a_{ij} = \begin{cases} 1 & \text{if } s_i R s_j \\ 0 & \text{otherwise.} \end{cases}$$

The transitive closure of the relation R is the binary relation R^* defined as: $s_i R^* s_j$ if and only if there exists $s_{p_1}, s_{p_2}, \ldots, s_{p_r}, r \ge 2$ such that $s_i = s_{p_1}, s_{p_1} R s_{p_2}, s_{p_2} R s_{p_3}, \ldots, s_{p_{r-1}} R s_{p_r}, s_{p_r} = s_j$. The adjacency matrix of R^* is $A^* = (a_{ij}^*)$. Let us define the following operations. If $a, b \in \{0, 1\}$ then a + b = 0 for a = 0, b = 0, and a + b = 1 otherwise. $a \cdot b = 1$ for a = 1, b = 1, and $a \cdot b = 0$ otherwise. In this case

$$A^* = A + A^2 + \dots + A^n.$$

The transitive closure of a relation can be computed easily by the Warshall's algorithm [6], [1]:

```
WARSHALL(A, n)
```

```
Input: the adjacency matrix A; the no. of elements n

Output: W = A^*

1 W \leftarrow A

2 for k \leftarrow 1 to n

3 do for i \leftarrow 1 to n

4 do for j \leftarrow 1 to n

5 do if w_{ik} = 1 and w_{kj} = 1

6 then w_{ij} \leftarrow 1

7 return W
```

A binary relation can be represented by a directed graph (i.e. digraph). See Fig. 1 for an example. Fig. 2 represents the graph of the corresponding transitive closure.

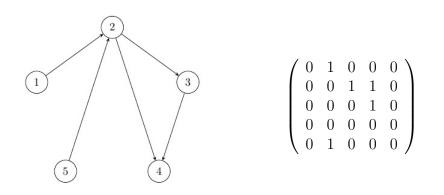


Figure 1: A binary relation represented by a graph with the corresponding adjacency matrix

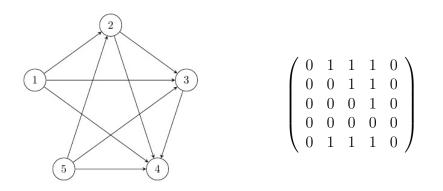


Figure 2: The transitive closure of the relation in Fig. 1

2 Generalization of Warshall's algorithm

Lines 5 and 6 in the Warshall algorithm described above can be changed in

$$w_{ij} \leftarrow w_{ij} + w_{ik} w_{kj}$$

using the operations defined above. If instead of the operations + and \cdot we use two operations \oplus and \odot from a semiring, a generalized Warshall's algorithm results [4]:

```
GENERALIZED-WARSHALL(A, n)
```

```
Input: the adjacency matrix A; the no. of elements n

Output: W = A^*

1 W \leftarrow A

2 for k \leftarrow 1 to n

3 do for i \leftarrow 1 to n

4 do for j \leftarrow 1 to n

5 do w_{ij} \leftarrow w_{ij} \oplus (w_{ik} \odot w_{kj})

6 return W
```

This generalization leads us to a number of interesting applications.

3 Applications

3.1 Distances between vertices. The Floyd-Warshall's algorithm

Given a weighted (di)graph with the modified adjacency matrix $D_0 = (d_{ij}^0)$, we can obtain the distance matrix $D = (d_{ij})$ in which $d_i j$ represents the distance between vertices v_i and v_j . The distance is the length of the shortest path between the vertices.

$$d_{ij}^{0} = \begin{cases} 0 & \text{if } i = j \\ \infty & \text{if there is no edge from vertex } v_{i} \text{ to vertex } v_{j} \\ w_{ij} & \text{the weight of the edge from } v_{i} \text{ to } v_{j} \end{cases}$$

Choosing for \oplus the min operation (minimum between two reals), and for \odot the real +, we obtain the well-known Floyd-Warshall's algorithm as a special case of the generalized Warshall'a algorithm [4, 5] :

```
FLOYD-WARSHALL(D_0, n)
```

Input: the adjacency matrix D_0 ; the no. of elements nOutput: the distance matrix D

```
1 D \leftarrow D_0

2 for k \leftarrow 1 to n

3 do for i \leftarrow 1 to n

4 do for j \leftarrow 1 to n

5 do d_{ij} \leftarrow \min\{d_{ij}, d_{ik} + d_{kj}\}

6 return D
```

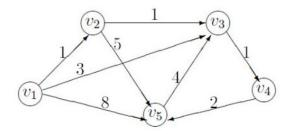


Figure 3: A weighted digraph

 $D_0 = \begin{pmatrix} 0 & 1 & 3 & \infty & 8 \\ \infty & 0 & 1 & \infty & 5 \\ \infty & \infty & 0 & 1 & \infty \\ \infty & \infty & \infty & 0 & 2 \\ \infty & \infty & 4 & \infty & 0 \end{pmatrix} \qquad D = \begin{pmatrix} 0 & 1 & 2 & 3 & 5 \\ \infty & 0 & 1 & 2 & 4 \\ \infty & \infty & 0 & 1 & 3 \\ \infty & \infty & 6 & 0 & 2 \\ \infty & \infty & 4 & 5 & 0 \end{pmatrix}$

Figure 4: The corresponding matrices of the Fig. 3

Figures 3 and 4 contain az example. The shortest paths can be easily obtained if in the description of the algorithm in line 5 we store also the previous vertex v_k on the path. In the case of acyclic digraph, the algorithm can be easily modified to obtain the longest distances between vertices, and consequently the longest paths.

3.2 Number of paths in acyclic digraphs

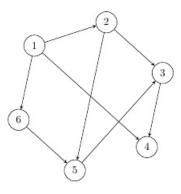
Here by path we understand directed path. In an acyclic digraph the following algorithm count the number of paths between vertices [3, 2]. The operation \oplus , \odot are the classical add and multiply operations for real numbers.

WARSHALL-PATH(A, n)

Input: the adjacency matrix A; the no. of elements nOutput: W with no. of paths between vertices

```
1 \quad W \leftarrow A
2 \quad \text{for } k \leftarrow 1 \text{ to } n
3 \quad \text{do for } i \leftarrow 1 \text{ to } n
4 \qquad \text{do for } j \leftarrow 1 \text{ to } n
5 \qquad \text{do } w_{ij} \leftarrow w_{ij} + w_{ik}w_{kj}
6 \quad \text{return } W
```

An example can be seen in Figures 5 and 6. For example between vertices 1 and 3 there are 3 paths: (1,2,3); (1,2,5,3) and (1,6,5,3).



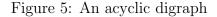


Figure 6: Matrices of the example in Fig. 5

3.3 All paths in digraphs

The Warshall algorithm combined with the Latin square method can be used to obtain all paths in a (not necessarily acyclic) digraph [3]. A path will be denoted by a string formed by its vertices in there natural order.

Let us consider a matrix \mathcal{A} with the elements A_{ij} which are set of strings. Initially elements of this matrix are defined as:

$$A_{ij} = \begin{cases} \{v_i v_j\}, & \text{if there exist an arc from } v_i \text{ to } v_j, \\ \emptyset, & \text{otherwise,} \end{cases} \quad \text{for } i, j = 1, 2, \dots, n_j$$

If \mathcal{A} and \mathcal{B} are sets of strings, \mathcal{AB} will be formed by the set of concatenation of each string from \mathcal{A} with each string from \mathcal{B} , if they have no common elements:

 $\mathcal{AB} = \{ab \mid a \in \mathcal{A}, b \in \mathcal{B}, \text{ if the strings } a \text{ and } b \text{ have no common elements} \}.$

If $s = s_1 s_2 \cdots s_p$ is a string, let us denote by 's the string obtained from s by eliminating the first character: $s = s_2 s_3 \cdots s_p$. Let us denote by ' A_{ij} the set A_{ij} in which we eliminate from each element the first character. In this case ' \mathcal{A} is a matrix with elements ' A_{ij} .

Operations are: the set union and set product defined as before.

Starting with the matrix \mathcal{A} defined as before, the algorithm to obtain all paths is the following:

```
WARSHALL-LATIN(\mathcal{A}, n)
```

Input: the adjacency matrix \mathcal{A} ; the no. of elements nOutput: \mathcal{W} matrix of paths between vertices

```
1 \quad \mathcal{W} \leftarrow \mathcal{A}
2 \quad \text{for } k \leftarrow 1 \text{ to } n
3 \quad \text{do for } i \leftarrow 1 \text{ to } n
4 \quad \text{do for } j \leftarrow 1 \text{ to } n
5 \quad \text{do if } W_{ik} \neq \emptyset \text{ and } W_{kj} \neq \emptyset
6 \quad \text{then } W_{ij} \leftarrow W_{ij} \cup W_{ik} 'W_{kj}
7 \quad \text{return } \mathcal{W}
```

In Figures 7 and 8 an example is given. For example between vertices v_1 and v_3 there are two paths: v_1v_3 and $v_1v_2v_3$.

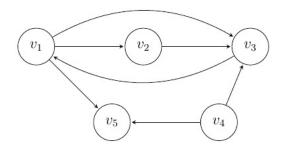


Figure 7: An example of digraph for all paths problem

Warshall's algorithm—survey and applications

$$\mathcal{A} = \begin{pmatrix} \emptyset & \{v_1v_2\} & \{v_1v_3\} & \emptyset & \{v_1v_5\} \\ \emptyset & \emptyset & \{v_2v_3\} & \emptyset & \emptyset \\ \{v_3v_1\} & \emptyset & \emptyset & \emptyset & \emptyset \\ \emptyset & \emptyset & \{v_4v_3\} & \emptyset & \{v_4v_5\} \\ \emptyset & \emptyset & \emptyset & \emptyset & \emptyset & \emptyset \end{pmatrix}$$
$$\mathcal{W} = \begin{pmatrix} \emptyset & \{v_1v_2\} & \{v_1v_3, v_1v_2v_3\} & \emptyset & \{v_1v_5\} \\ \{v_2v_3v_1\} & \emptyset & \{v_2v_3\} & \emptyset & \{v_2v_3v_1v_5\} \\ \{v_3v_1\} & \{v_3v_1v_2\} & \emptyset & \emptyset & \{v_3v_1v_5\} \\ \{v_4v_3v_1\} & \emptyset & \{v_4v_3\} & \emptyset & \{v_4v_5\} \\ \emptyset & \emptyset & \emptyset & \emptyset & \emptyset & \emptyset \end{pmatrix}$$

Figure 8: Matrices for graph in Fig. 7

3.4 Scattered complexity for rainbow words

The application mentioned here can be found in [3]. Let Σ be an alphabet, Σ^n the set of all *n*-length words over Σ , Σ^* the set of all finite word over Σ .

Definition 1 Let n and s be positive integers, $M \subseteq \{1, 2, ..., n - 1\}$ and $u = x_1 x_2 ... x_n \in \Sigma^n$. An M-subword of length s of u is defined as $v = x_{i_1} x_{i_2} ... x_{i_s}$ where $i_1 \ge 1,$ $i_{j+1} - i_j \in M$ for j = 1, 2, ..., s - 1, $i_s \le n.$

Definition 2 The number of M-subwords of a word u for a given set M is the scattered subword complexity, simply M-complexity.

Examples. The word *abcd* has 11 $\{1,3\}$ -subwords: *a*, *ab*, *abc*, *abcd*, *ad*, *b*, *bc*, *bcd*, *c*, *cd*, *d*. The $\{2,34,5\}$ -subwords of the word *abcdef* are the following: *a*, *ac*, *ad*, *ae*, *af*, *ace*, *acf*, *adf*, *b*, *bd*, *be*, *bf*, *bdf*, *c*, *ce*, *cf*, *d*, *df*, *e*, *f*.

Words with different letters are called *rainbow words*. The *M*-complexity of a length-*n* rainbow word does not depend on what letters it contains, and is denoted by K(n, M).

To compute the *M*-complexity of a rainbow word of length *n* we will use graph theoretical results. Let us consider the rainbow word $a_1a_2...a_n$ and the corresponding digraph G = (V, E), with

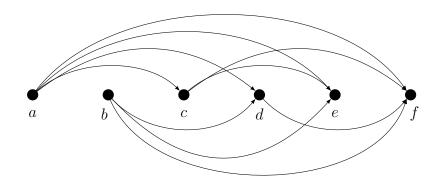


Figure 9: Graph for $\{2, 3, 4, 5\}$ -subwords of the rainbow word of length-6

$$V = \{a_1, a_2, \dots, a_n\},\$$

$$E = \{(a_i, a_j) \mid j - i \in M, i = 1, 2, \dots, n, j = 1, 2, \dots, n\}.$$

For $n = 6, M = \{2, 3, 4, 5\}$ see Fig. 9.

The adjacency matrix $A = (a_{ij})_{\substack{i=\overline{1,n}\\j=\overline{1,n}}}$ of the graph is defined by:

$$a_{ij} = \begin{cases} 1, & \text{if } j - i \in M, \\ 0, & \text{otherwise,} \end{cases}$$
 for $i = 1, 2, \dots, n, j = 1, 2, \dots, n.$

Because the graph has no directed cycles, the element in row *i* and column *j* in A^k (where $A^k = A^{k-1}A$, with $A^1 = A$) will represent the number of length-*k* directed paths from a_i to a_j . If *I* is the identity matrix (with elements equal to 1 only on the first diagonal, and 0 otherwise), let us define the matrix $R = (r_{ij})$:

$$R = I + A + A^2 + \dots + A^k$$
, where $A^{k+1} = O$ (the null matrix).

The M-complexity of a rainbow word is then

$$K(n, M) = \sum_{i=1}^{n} \sum_{j=1}^{n} r_{ij}.$$

Matrix R can be better computed using the WARSHALL-PATH algorithm. From W we obtain easily R = I + W. For example let us consider the graph in Fig. 9. The corresponding adjacency matrix is:

After applying the WARSHALL-PATH algorithm:

and then $K(6, \{2, 3, 4, 5\}) = 20$, the sum of elements in *R*.

Using the WARSHALL-LATIN algorithm we can obtain all nontrivial (with length at least 2) M-subwords of a given length-n rainbow word $a_1a_2\cdots a_n$. Let us consider a matrix \mathcal{A} with the elements A_{ij} which are set of strings. Initially this matrix is defined as:

$$A_{ij} = \begin{cases} \{a_i a_j\}, & \text{if } j - i \in M, \\ \emptyset, & \text{otherwise,} \end{cases} \quad \text{for } i = 1, 2, \dots, n, \ j = 1, 2, \dots, n.$$

The set of nontrivial M-subwords is $\bigcup_{i,j\in\{1,2,\dots,n\}}W_{ij}.$

For n = 8, $M = \{3, 4, 5, 6, 7\}$ the initial matrix is:

The result of the algorithm in this case is:

| (| Ø | Ø | Ø | $\{ad\}$ | $\{ae\}$ | $\{af\}$ | $\{ag, adg\}$ | $\{ah, adh, aeh\}$ |
|---|---|---|---|----------|----------|----------|---------------|--------------------|
| | Ø | Ø | Ø | Ø | $\{be\}$ | $\{bf\}$ | $\{bg\}$ | $\{bh, beh\}$ |
| | Ø | Ø | Ø | Ø | Ø | $\{cf\}$ | $\{cg\}$ | $\{ch\}$ |
| | Ø | Ø | Ø | Ø | Ø | Ø | $\{dg\}$ | $\{dh\}$ |
| | Ø | Ø | Ø | Ø | Ø | Ø | Ø | $\{eh\}$ |
| | Ø | Ø | Ø | Ø | Ø | Ø | Ø | Ø |
| | Ø | Ø | Ø | Ø | Ø | Ø | Ø | Ø |
| | Ø | Ø | Ø | Ø | Ø | Ø | Ø | ø / |

3.5 Special paths in finite automata

Let us consider a finite automaton $A = (Q, \Sigma, \delta, \{q_0\}, F)$, where Q is a finite set of states, Σ the input alphabet, $\delta : Q \times \Sigma \to Q$ the transition function, q_0 the initial state, F the set of finale states. In following we do not need to mark the initial and the finite states.

The transition function can be generalized for words too: $\delta(q, wa) = \delta(\delta(q, w), a)$, where $q \in Q, a \in \Sigma, w \in \Sigma^*$.

We are interesting in finding for each pair p, q of states the letters a for which there exists a natural $k \ge 1$ such that we have the transition $\delta(p, a^k) = q$ [4], i.e.:

$$w_{pq} = \{ a \in \Sigma \mid \exists k \ge 1, \delta(p, a^k) = q \}.$$

Instead of \oplus we use here set union (\cup) and instead of \odot set intersection (\cap).

```
WARSHALL-AUTOMATA(A, n)
```

Input: the adjacency matrix A; the no. of elements nOutput: W with sets of states

```
1 \quad W \leftarrow A
2 \quad \text{for } k \leftarrow 1 \text{ to } n
3 \quad \text{ do for } i \leftarrow 1 \text{ to } n
4 \quad \text{ do for } j \leftarrow 1 \text{ to } n
5 \quad \text{ do } w_{ij} \leftarrow w_{ij} \cup (w_{ik} \cap w_{kj})
6 \quad \text{return } W
```

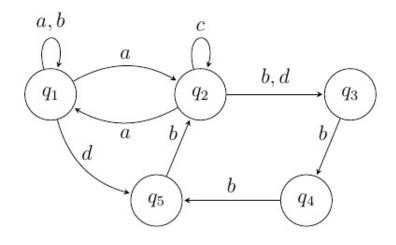


Figure 10: An example of a finite automaton without indicating the initial and finite states

The transition table of the finite automaton in Fig. 10 is:

| δ | a | b | c | d |
|----------|----------------|-----------|-----------|-----------|
| q_1 | $\{q_1, q_2\}$ | $\{q_1\}$ | Ø | $\{d\}$ |
| q_2 | Ø | $\{q_3\}$ | $\{q_2\}$ | $\{q_3\}$ |
| q_3 | Ø | $\{q_4\}$ | Ø | Ø |
| q_4 | Ø | $\{q_5\}$ | Ø | Ø |
| q_5 | Ø | $\{q_2\}$ | Ø | Ø |

Matrices for graph in Fig. 10 are the following:

$$A = \begin{pmatrix} \{a,b\} & \{a\} & \emptyset & \emptyset & \{d\} \\ \{a\} & \{c\} & \{b,d\} & \emptyset & \emptyset \\ \emptyset & \emptyset & \emptyset & \{b\} & \emptyset \\ \emptyset & \emptyset & \emptyset & \emptyset & \{b\} \\ \emptyset & \{b\} & \emptyset & \emptyset & \emptyset \end{pmatrix}$$

| | 1 | $\{a,b\}$ | $\{a\}$ | Ø | Ø | $\{d\}$ |
|-----|---|-----------|---------------|-----------|---------|--------------------------------------|
| | | $\{a\}$ | $\{a, b, c\}$ | $\{b,d\}$ | $\{b\}$ | $ \begin{cases} d \\ b \end{cases} $ |
| W = | | Ø | $\{b\}$ | $\{b\}$ | $\{b\}$ | |
| | | Ø | $\{b\}$ | $\{b\}$ | $\{b\}$ | $\{b\}$ |
| | ĺ | Ø | $\{b\}$ | $\{b\}$ | $\{b\}$ | $\{b\}$ |

For example $\delta(q_2, bb) = q_4$, $\delta(q_2, bbb) = q_5$, $\delta(q_2, bbbb) = q_2$, $\delta(q_2, c^k) = q_2$ for $k \ge 1$.

References

- [1] S. Baase, Computer Algorithms: Introduction to Design and Analysis, Second edition, Addison–Wesley, 1988.
- [2] C. Elzinga, H. Wang, Versatile string kernels, Theor. Comput. Sci., 495, 1 (2013) 50–65.
- [3] Z. Kása, On scattered subword complexity 3, 1 (2011) 127–136.
- [4] P. Robert, J. Ferland, Généralisation de l'algorithme de Warshall, Revue Française d'Informatique et de Recherche Opérationnelle 2, 7 (1968) 71– 85. http://www.numdam.org/item/?id=M2AN_1968_2_1_71_0
- [5] Z. A. Vattai: Floyd-Warshall again, http://www.ekt.bme.hu/Cikkek/ 54-Vattai_Floyd-Warshall_Again.pdf
- [6] S. Warshall, A theorem on boolean matrices, Journal of the ACM, 9, 1 (1962) 11–12.