

On the displacement of two immiscible Oldroyd-B fluids in a Hele-Shaw cell

Gelu I. Paşa, Simion Stoilow Institute of Mathematics of Romanian Academy,
P.O. BOX 1-764, RO-14700, Bucharest, Romania

Abstract. The Saffman-Taylor instability occurs when a Stokes fluid is displaced by a less viscous one in a Hele-Shaw cell. This model is useful to study the secondary oil recovery from a porous medium. Since 1960, polymer solutions were used as displacing fluids; moreover, the oil in a porous reservoir can often be considered a non-Newtonian fluid. Motivated by this fact, in this paper we study the linear stability of the displacement of two Oldroyd-B fluids in a rectilinear Hele-Shaw cell, even if the direct relevance for the flow through porous media is not so evident. We get an approximate formula of the growth rate of perturbations, which depends on the difference of the Weissenberg numbers of the two fluids. A blow-up of the growth rate appears for a critical value of this difference. This singularity is in agreement with previous numerical and experimental results, already reported by several papers concerning the flow of complex fluids in Hele-Shaw cells.

Key words: Hele-Shaw immiscible displacement; Oldroyd-B fluids; linear stability; growth rate formulas.

1 Introduction

A Hele-Shaw cell is a technical device introduced in [16], formed by two parallel plates separated by a narrow gap. The equations verified by the mean velocities of a Stokes fluid in a Hele-Shaw cell are similar with the Darcy's law for flow in a porous medium - see [2], [18]. The interface between two immiscible Stokes fluids in a Hele-Shaw cell is unstable when the displacing fluid is less viscous - see Saffman and Taylor [31].

The Hele-Shaw model can be used to study the secondary oil recovery. Since 1960, good results were obtained by using a polymer solution as "forerunner" in the oil recovery process - see [12] and the references therein. The oil can often be considered a non-Newtonian fluid, so it is useful to study the stability of the non-Newtonian displacements in Hele-Shaw cells.

The non-Newtonian fluids are studied in a large number of papers - see [4], [11], [13], [23], [29], [32], [33]. These fluids exhibit at least two characteristics not present in Newtonian case: shear-thinning and elasticity. Two important constitutive models exist in order to describe these effects. The Ostwald-de Waele power-law fluid shows shear-thinning but is inelastic. The Oldroyd-B model exhibits elasticity but not shear-thinning.

Important results about the stability of non-Newtonian displacements in Hele-Shaw cells were obtained in [1], [3], [9], [20], [21], [30], [35].

A formula of the growth rate of perturbations was obtained in [35], when a power-law fluid (with exponent q) is displaced by air in a rectilinear cell. It is multiplied by $q^{-1/2}$ as compared with the Newtonian case, but there is no qualitative change.

In [1] is studied the flow near an arbitrary corner for any power-law fluid. The variational calculus is used in [3], to investigate the time-dependent injection rate that minimises the Saffman-Taylor instability, when shear-thinning fluids, slowly gelling or fast gelling polymer solutions are displacing. In [9] are studied some methods for minimize the fingering phenomenon when an inviscid fluid displaces a power-law fluid. The problem of bubble contraction in a Hele-Shaw cell is studied in [20], when the surrounding fluid is of power-law type, related with a small perturbation of the radially symmetric problem. The stability of the displacement of two power-law fluids in a radial Hele-Shaw cell has been considered in [21]. The displacement of a high-viscosity power-law fluid by a low-viscosity Newtonian fluid in a radial Hele-Shaw cell is studied in [30] and a detailed analysis of the flow is given, concerning the fractal fingering patterns.

Numerical results concerning the displacement of Oldroyd-B and Maxwell upper - convected fluids by air in rectilinear Hele-Shaw cells are given in [24], [25], [35]. A blow-up of the growth constant was reported in [35], when the relaxation (time) constant is increasing up to a critical value. This phenomenon may be related with the fractures observed in the flows of complex fluids in Hele-Shaw cells - see [26], [27], [36] and the references therein.

In this paper we study the linear instability of the displacement of two Oldroyd-B fluids in a rectilinear Hele-Shaw cell. We use the same depth-averaged interface conditions as in [31], [35]. The thickness of the narrow gap is much smaller compared with the cell length, then we can neglect some terms in the perturbations equations. The new element is the explicit formula (56) of the growth rate of perturbations, obtained in terms of $(C_i - D_i)$, where C_i, D_i are the Weissenberg numbers of the two fluids. Most numerical methods fail when the Weissenberg numbers are near 1. A blow-up of our growth rate formula (56) appears for some critical values $(C_i - D_i) = O(1)$. Therefore the instability is due to the model.

The paper is organized as follows. In section 2 we describe the Hele-Shaw cell and the constitutive equations of the Oldroyd-B fluids. The basic solution is given in section 3. In section 4 we get the linear perturbation system. The stability analysis is performed in section 5. A special Fourier decomposition used in section 5.1 allows us to avoid the unbounded growth of the partial derivatives of the perturbed velocity near the interface between the two fluids. In section 5.2 we get the leading order terms of the extra-stress tensor and the amplitude of the velocity perturbations. In section 6 we obtain the growth rate formula. In section 7 we give new results on the effects of superficial tension in the stability of the displacement process. Some dispersion curves are plotted, in good agreement with previous numerical results. We conclude in section 8. The calculations and complex formulas required for exposure are detailed in Appendix 1-3.

2 The Oldroyd-B fluids

We consider two incompressible immiscible Oldroyd-B fluids in a Hele-Shaw cell parallel with the xOy plane. The cell plates are separated by a gap of thickness b . The cell length is denoted by l and we use the small parameter

$$\epsilon = b/l \ll 1. \quad (1)$$

The fluid 1 is displacing the fluid 2 in the positive direction of the Ox axis. Across the sharp interface between the fluids, the jump of the averaged normal stress should equal the surface tension times the curvature of averaged interface and the normal velocity should be continuous (the "depth-averaged" Laplace's law). The no-slip conditions are imposed on the cell plates.

The velocities, the pressures, the viscosities and the extra - stress tensors for both fluids $i = 1, 2$ are denoted by

$$\underline{\mathbf{u}}^i = (\underline{u}^i, \underline{v}^i, \underline{w}^i), \quad \underline{p}^i, \quad \mu_i, \quad \underline{\tau}^i.$$

The stress $\underline{\Sigma}^i$ and the strain-rate $\underline{\mathbf{S}}^i$ are given by

$$\underline{\Sigma}^i = \underline{p}^i \mathbf{I} - \underline{\tau}^i,$$

$$\underline{\mathbf{S}}^i = (\underline{\mathbf{V}}^i + \underline{\mathbf{V}}^{iT})/2,$$

$$\underline{\mathbf{V}}^i = \nabla \underline{\mathbf{u}}^i,$$

where \mathbf{I} is the unit tensor and ∇ is the gradient operator.

We have the following flow equations, divergence-free condition and constitutive relations, with $c_i > d_i \geq 0$, $i = 1, 2$:

$$-\nabla \underline{p}^i + \nabla \cdot \underline{\tau}^i = 0,$$

$$\underline{u}_x^i + \underline{v}_y^i + \underline{w}_z^i = 0, \quad (2)$$

$$\underline{\tau}^1 + c_1 \underline{\tau}^{1\nabla} = 2\mu_1(\underline{\mathbf{S}}^1 + d_1 \underline{\mathbf{S}}^{1\nabla}); \quad (3)$$

$$\underline{\tau}^2 + c_2 \underline{\tau}^{2\nabla} = 2\mu_2(\underline{\mathbf{S}}^2 + d_2 \underline{\mathbf{S}}^{2\nabla}). \quad (4)$$

Here (c_1, d_1) , (c_2, d_2) are the relaxation and the retardation (time) constants of the fluids. The lower indexes x, y, z are denoting the partial derivatives; $\underline{\tau}^{i\nabla}$, $\underline{\mathbf{S}}^{i\nabla}$ are the upper convected derivatives. We consider a steady flow, then

$$\begin{aligned} \underline{\tau}^{i\nabla} &= \underline{\mathbf{u}}^i \cdot \nabla \underline{\tau}^i - (\underline{\mathbf{V}}^i \underline{\tau}^i + \underline{\tau}^i \underline{\mathbf{V}}^{iT}), \\ \underline{\mathbf{S}}^{i\nabla} &= \underline{\mathbf{u}}^i \cdot \nabla \underline{\mathbf{S}}^i - (\underline{\mathbf{V}}^i \underline{\mathbf{S}}^i + \underline{\mathbf{S}}^i \underline{\mathbf{V}}^{iT}). \end{aligned} \quad (5)$$

3 The basic flow

We study the linear stability of the following *basic flow*, denoted by the super index 0i , $i = 1, 2$:

$$\begin{aligned}\nabla p^{0i} &= (p_x^{0i}(x), 0, 0), \quad \mathbf{u}^{0i} = (u^{0i}(z), 0, 0), \\ \mathbf{V}_{13}^{0i} &= u_z^{0i}, \quad \mathbf{V}_{mn}^{0i} = 0, (mn) \neq (13), \\ \mathbf{S}^{0i} &= (\mathbf{V}^{0i} + \mathbf{V}^{0iT})/2.\end{aligned}\tag{6}$$

The basic extra-stress tensor τ^{0i} (depending only on z) is given by the equations (74) - (76) in **Appendix 1** and it follows (see also [35]):

$$\tau_{11}^{0i} = 2\mu_i(c_i - d_i)(u_z^{0i})^2;\tag{7}$$

$$\tau_{13}^{0i} = \mu_i u_z^{0i}; \quad \tau_{mn}^{0i} = 0, (mn) \neq (11), (13).\tag{8}$$

Therefore we obtain the following basic flow equations

$$\begin{aligned}p_x^{0i} &= \tau_{11,x}^{0i} + \tau_{12,y}^{0i} + \tau_{13,z}^{0i} = \tau_{13,z}^{0i}, \\ p_y^{0i} &= p_z^{0i} = 0.\end{aligned}\tag{9}$$

From the relation $(9)_1$ we get

$$p_x^{0i} = \tau_{13,z}^{0i} = G_i = \mu_i u_{zz}^{0i}\tag{10}$$

where G_i are two negative constants. We suppose $u^{0i} = 0$ for $z = 0, z = b$, then we obtain

$$u^{0i} = (G_i/2\mu_i)z(z - b), \quad i = 1, 2.\tag{11}$$

The normal velocity must be continuous across the interface. Our basic velocity has only the normal component, then $u^{01} = u^{02}$ and we have the important relation

$$\frac{G_1}{\mu_1} = \frac{G_2}{\mu_2}.\tag{12}$$

The basic flow velocity u^0 is given by

$$u^0 := u^{0i} = (G_i/2\mu_i)z(z - b), \quad i = 1, 2.\tag{13}$$

We define the average operator

$$< h > = (1/b) \int_0^b h(z) dz\tag{14}$$

and we introduce the characteristic velocity U :

$$U = < u^0 > = -\frac{b^2}{12\mu_i} G_i, \quad G_i = -\frac{12U\mu_i}{b^2}.\tag{15}$$

The relation (15) is similar with the Darcy's law for a porous medium with permeability $-b^2/12$.

We consider the following basic interface between the displacing fluids

$$x = Ut, \quad (16)$$

where t is *time* and we introduce the moving reference

$$\bar{x} = x - Ut. \quad (17)$$

Then the basic (material) steady interface becomes

$$\bar{x} = \bar{x}_0 := 0. \quad (18)$$

In the following we still use the notation x instead of \bar{x} .

It is noteworthy that in [35] is considered the planar interface $x = Ut$, by using the relation (15). In [25], after the formula (10), it is specified that “since b is much smaller than any lateral lengthscale in a Hele-Shaw device, then any z dependence of the basic interface is not relevant”.

The flow is due to the pressure gradients. The pressures contain two unknown constants, used latter in order to obtain the Laplace's law for perturbations.

4 The perturbations system

The linear perturbations of the basic solution (6) are denoted by

$$u^i, v^i, w^i, p^i, \mathbf{V}^i, \mathbf{S}^i, \tau^i, \quad i = 1, 2.$$

We assume $u^i = v^i = w^i = 0$ for $z = 0, z = b$. The perturbation of the basic interface (18) is denoted by $\psi(y, z, t)$ and we have

$$\psi_t = u^1|_{x_0} = u^2|_{x_0}. \quad (19)$$

The basic velocities verify the divergence-free relation. In the frame of linear perturbations we obtain $u_x^i + v_y^i + w_z^i = 0$. We use the average operator (14) and get

$$\langle u_x^i + v_y^i \rangle = 0.$$

This condition is verified if $u_x^i + v_y^i = 0$, from which we get $w_z^i = 0$. In this paper we consider

$$u_x^i + v_y^i = 0, \quad w^i = 0. \quad (20)$$

The following relations (21) - (26) are concerning both fluids 1 and 2, then we omit the super index i . We introduce the small perturbations in (3)-(5) and obtain

$$\tau^0 + \tau + \theta(\tau^0 + \tau)^\nabla =$$

$$2\mu[\mathbf{S}^0 + \mathbf{S} + \eta(\mathbf{S}^0 + \mathbf{S})^\nabla], \quad (21)$$

$$(\tau^0 + \tau)^\nabla = u^0 \tau_x - [\mathbf{V}^0 \tau^0 + \tau^0 \mathbf{V}^{0T}] - [\mathbf{V}^0 \tau + \mathbf{V} \tau^0 + \tau^0 \mathbf{V}^T + \tau \mathbf{V}^{0T}], \quad (22)$$

$$(\mathbf{S}^0 + \mathbf{S})^\nabla = u^0 \mathbf{S}_x - [\mathbf{V}^0 \mathbf{S}^0 + \mathbf{S}^0 \mathbf{V}^{0T}] - [\mathbf{V}^0 \mathbf{S} + \mathbf{V} \mathbf{S}^0 + \mathbf{S}^0 \mathbf{V}^T + \mathbf{S} \mathbf{V}^{0T}] \quad (23)$$

where μ, θ, η verify the relations

$$\mu = \mu_1 \text{ for } x < x_0; \quad \mu = \mu_2 \text{ for } x > x_0; \quad (24)$$

$$\theta = \begin{cases} c_1, x < x_0 \\ c_2, x > x_0 \end{cases}; \quad \eta = \begin{cases} d_1, x < x_0 \\ d_2, x > x_0 \end{cases}. \quad (25)$$

In the frame of the linear stability (by neglecting the second order terms in perturbations) it follows

$$\tau + \theta(u^0 \tau_x - \mathbf{E}) = \mu\{2\mathbf{S} + \eta(u^0 2\mathbf{S}_x - \mathbf{F})\}, \quad (26)$$

where the tensors $\mathbf{E}, \mathbf{F}, \mathbf{S}$ are given in **Appendix 2** - see the relations (77)-(79).

The perturbed normal stresses in both fluids are given by (see [29], [5])

$$T_{11}^i = p^{0i} + p^i - (\tau_{11}^{0i} + \tau_{11}^i).$$

We search for the limit values $T_{11}^- = \lim_{x < x_0, x \rightarrow x_0} T_{11}^1$ and $T_{11}^+ = \lim_{x > x_0, x \rightarrow x_0} T_{11}^2$.

The basic pressure is not depending on z , then we have the following first order expansion near the basic interface x_0 :

$$\begin{aligned} p^{0i}(x_0 + \psi) &= p^{0i}(x_0 + \langle \psi \rangle) = \\ p^{0i}(x_0) + p_x^{0i}(x_0) \langle \psi \rangle &= p^{0i}(x_0) + G_i \langle \psi \rangle. \end{aligned} \quad (27)$$

Recall (19), then ψ is continuous across the interface $x = x_0$ and we get

$$\begin{aligned} T_{11}^- &= p^{01}(x_0) + G_1 \langle \psi \rangle + p^1 - (\tau_{11}^{01} + \tau_{11}^1), \\ T_{11}^+ &= p^{02}(x_0) + G_2 \langle \psi \rangle + p^2 - (\tau_{11}^{02} + \tau_{11}^2). \end{aligned} \quad (28)$$

The depth-averaged dynamic Laplace's law (near the basic interface $x = x_0$) is

$$\langle T_{11}^+ - T_{11}^- \rangle = \gamma \times \langle \text{interface curvature} \rangle$$

where γ is the surface tension. From (27), (28) it follows

$$\begin{aligned} &p^{02}(x_0) + G_2 \langle \psi \rangle + \langle p^2 - \tau_{11}^{02} + \tau_{11}^2 \rangle - \\ &\{p^{01}(x_0) + G_1 \langle \psi \rangle + \langle p^1 - \tau_{11}^{01} + \tau_{11}^1 \rangle\} = \end{aligned}$$

$$\gamma(x_0) < x_{0yy} + x_{0zz} + \psi_{yy} + \psi_{zz} >, \quad (29)$$

where the curvature of ψ is approximated by $(\psi_{yy} + \psi_{zz})$. The basic normal stress verify the Laplace's law on the basic interface $x = x_0$, so we should have the relationship

$$(p^{02} - < \tau_{11}^{02} >)|_{x_0} - (p^{01} - < \tau_{11}^{01} >)|_{x_0} =$$

$$\gamma(x_0) < x_{0yy} + x_{0zz} > = 0. \quad (30)$$

Only the basic pressures gradients are given, then the basic pressures contain two additive constants. As in [35] (where the displacing fluid is air), for appropriate values of these constants we get the above relation - see also the last two lines of section (4). Therefore the relations (29)-(30) are giving us the Laplace's law for perturbations:

$$(G_2 - G_1) < \psi > + < p^2 - \tau_{11}^2 > - < p^1 - \tau_{11}^1 >$$

$$= \gamma(x_0) < \psi_{yy} + \psi_{zz} >. \quad (31)$$

5 Linear stability analysis

5.1 Fourier decomposition

We consider the following expansions of the velocity perturbations, with $k \geq 0$, $\alpha > 0$:

$$u^1 = f(z)E1 \cos(ky),$$

$$v^1 = -f(z)E1 \sin(ky), \quad x < x_0; \quad (32)$$

$$u^2 = f(z)E2 \cos(ky),$$

$$v^2 = f(z)E2 \sin(ky), \quad x > x_0; \quad (33)$$

$$f(z) = \beta u^0(z), \quad \beta = O(\epsilon^2); \quad (34)$$

$$E1 = \exp(-k\alpha + kx + \sigma t), \quad x \leq x_0;$$

$$E2 = \exp(-k\alpha - kx + \sigma t), \quad x \geq x_0. \quad (35)$$

The dimension of α is *length*. On x_0 we have

$$u^1 = u^2, \quad v^{1-} \neq v^{2+},$$

$$v_y^1 = -kfE1|_{x_0} \cos(ky),$$

$$v_y^2 = kfE2|_{x_0} \cos(ky), \quad (36)$$

where $^-, ^+$ are the lateral limits values. The perturbations decay to zero far from the interface $x = x_0$ and $u_x^i + v_y^i = 0$ in both fluids. If $\alpha \neq 0$, then u_x, u_y, v_x, v_y near x_0 are bounded in terms of k . We justify the form of the amplitude f in section 5.2.

The perturbation of the basic interface was denoted by $\psi(x, y, z, t)$ - see (19). The Fourier decomposition (32)-(35) gives us $\psi = u/\sigma$ and from (31) it follows

$$\sigma = \frac{\gamma \langle u_{yy} + u_{zz} \rangle + (G_1 - G_2) \langle u \rangle}{\langle p^2 - \tau_{11}^2 \rangle - \langle p^1 - \tau_{11}^1 \rangle} \quad (37)$$

where $u = u^1(x=0) = u^2(x=0)$. We have to obtain $\langle p^i - \tau_{11}^i \rangle$ as a functions of basic and perturbed velocities. In this paper we use the following dimensionless quantities, denoted by $'$:

$$\begin{aligned} x' &= x/l, \quad y' = y/l, \quad z' = z/b, \\ u'^i &= u^i/U, \quad v'^i = v^i/U, \\ p'^i &= p(l/\mu_i U), \quad \gamma' = \gamma/(\mu_1 U), \quad \mu_0 = \mu_2/\mu_1, \\ \alpha' &= \alpha/l, \quad k' = kl, \quad \sigma' = \sigma/(U/l), \quad t' = t(U/l). \\ \{(\tau_{11}^i)', (\tau_{12}^i)', (\tau_{22}^i)'\} &= \{\tau_{11}^i, \tau_{12}^i, \tau_{22}^i\}(l/\mu_i U), \\ \{(\tau_{13}^i)', (\tau_{23}^i)', (\tau_{33}^i)'\} &= \{\tau_{13}^i, \tau_{23}^i, \tau_{33}^i\}(b/\mu_i U), \\ C_i &= c_i U/b, \quad D_i = d_i U/b. \end{aligned} \quad (38)$$

Here C_i, D_i are the Weissenberg numbers. We consider that $C_i, D_i, \exp(\sigma' t')$ are of order $O(1)$.

5.2 Leading order terms for τ, p

In this subsection we use only the dimensionless quantities, but we omit the $'$. We obtain approximate formulas of τ_{ij}, p_z, p_x, p_y in terms of u^0, u, v .

The leading order expressions for all components of τ are given in **Appendix 3**. For both fluids ($i = 1, 2$) we have

$$\tau_{33}^i = 0, \quad \tau_{31}^i = u_z^i, \quad \tau_{32}^i = v_z^i, \quad (39)$$

$$\tau_{12,y}^i = (u_y^i + v_x^i)_y + 2(C_i - D_i)u_z^0 v_{zy}^i/\epsilon, \quad (40)$$

$$\tau_{11,x}^i = 2u_{xx}^i + 4(C_i - D_i)u_z^0 u_{zx}^i/\epsilon. \quad (41)$$

We get p_z^i, p_x^i by using the flow equations and the divergence-free condition:

$$p_z^i = \tau_{31,x}^i + \tau_{32,y}^i = u_{zx}^i + v_{zy}^i = 0; \quad (42)$$

$$p_x^i = \tau_{11,x}^i + \tau_{12,y}^1 + \tau_{13,z}^i/\epsilon^2 =$$

$$2u_{xx}^i + 4(C_i - D_i)u_z^0 u_{zx}^i/\epsilon +$$

$$(u_y^i + v_x^i)_y + 2(C_i - D_i)u_z^0 v_{zy}^i / \epsilon + u_{zz}^i / \epsilon^2. \quad (43)$$

We also have $u_{zx}^i + v_{zy}^i = 0$, $u_{xx}^i + v_{xy}^i = 0$, $u_{xx}^i + u_{yy}^i = 0$ and from (43) it follows

$$p_x^i = 2(C_i - D_i)u_z^0 u_{zx}^i / \epsilon + u_{zz}^i / \epsilon^2. \quad (44)$$

On the same way we get

$$p_y^i = 2(C_i - D_i)u_z^0 v_{zx}^i / \epsilon + v_{zz}^i / \epsilon^2. \quad (45)$$

As $u_{zxx}^i + v_{zxy}^i = 0$, $u_{zzx}^i + v_{zzy}^i = 0$, from (44) - (45) we obtain

$$p_{xx}^i + p_{yy}^i = 0. \quad (46)$$

The form of the amplitude f is justified as follows. From (42), (44) we should have

$$p_{xz}^1 = 2(C_1 - D_1)(u_z^0 u_{zx}^1)_z / \epsilon + u_{zzz}^1 / \epsilon^2 = 0. \quad (47)$$

We prove that $p_{xz}^1 = O(\epsilon)$. For this, we recall $\beta = O(\epsilon^2)$ and we use the inequality

$$\max_k \{u_x^1\} \leq \max_k \{k \exp(-k\alpha + kx)\} \leq$$

$$\max_k \{k \exp(-k\alpha)\} = 1/(\alpha e),$$

which holds for $x < 0$ and $k > 0$. Then

$$(u_z^0 u_{zx}^1)_z / \epsilon = \beta O(1) / \epsilon = O(\epsilon), \quad (C_1 - D_1)(u_z^0 u_{zx}^1)_z / \epsilon = O(\epsilon).$$

The decomposition (32)-(35) is giving us $u_{zzz}^1 = 0$. Then $f(z) = \beta u^0(z)$ verifies (47) with the precision order $O(\epsilon)$, if α is large enough.

6 The growth rate formula

In this section we use both dimensional and dimensionless quantities (the last are denoted by $'$) and obtain the growth-rate formula. The flow equations and the decomposition (32)-(35) give us

$$\begin{aligned} p^1 - \tau_{11}^1 &= \frac{1}{k}(\tau_{12,y}^1 + \tau_{13,z}^1), \quad x < x_0; \\ p^2 - \tau_{11}^2 &= \frac{-1}{k}(\tau_{12,y}^2 + \tau_{13,z}^2), \quad x > x_0. \end{aligned} \quad (48)$$

The dimensional forms of the equations (88), (99) in **Appendix 3** are

$$\begin{aligned} \tau_{12,y}^i &= \mu_i [(u_y^i + v_x^i)_y + 2(c_i - d_i)u_z^0 v_{zy}^i], \\ \tau_{13}^i &= \mu_i u_z^i, \quad \tau_{23}^i = \mu_i v_z^i, \quad \tau_{33}^i = 0. \end{aligned} \quad (49)$$

The relations (32), (33), (36) and (48) - (49) give us

$$(u_y^1 + v_x^1)_y = -2k^2 f(z) E1 \cos(ky);$$

$$(u_y^2 + v_x^2)_y = -2k^2 f(z) E2 \cos(ky);$$

$$\begin{aligned} p^1 - \tau_{11}^1 &= \frac{1}{k} \mu_1 [(u_y^1 + v_x^1)_y + 2(c_1 - d_1) u_z^0 v_{zy}^1 + u_{zz}^1] = \\ &= \frac{1}{k} \mu_1 [-2k^2 f - 2k(c_1 - d_1) u^0 f_z + f_{zz}] E1 \cos(ky); \end{aligned} \quad (50)$$

$$\begin{aligned} p^2 - \tau_{11}^2 &= \frac{-1}{k} \mu_2 [(u_y^2 + v_x^2)_y + 2(c_2 - d_2) u_z^0 v_{zy}^2 + u_{zz}^2] = \\ &= \frac{-1}{k} \mu_2 [-2k^2 f + 2k(c_2 - d_2) u^0 f_z + f_{zz}] E2 \cos(ky). \end{aligned} \quad (51)$$

We use (31), (50), (51) and we get

$$\begin{aligned} (G_2 - G_1) \frac{\langle u^0 \rangle}{\sigma} - \frac{\gamma}{\sigma} &< -k^2 u^0 + u_{zz}^0 \rangle + \\ -\frac{1}{k} &< -2k^2 u^0 M + 2kN(u_z^0)^2 + u_{zz}^0 M \rangle = 0, \\ M &= (\mu_2 + \mu_1), \quad M' = (\mu_0 + 1), \\ N &= \mu_2(c_2 - d_2) - \mu_1(c_1 - d_1), \\ N' &= \mu_0(C_2 - D_2) - (C_1 - D_1). \end{aligned} \quad (52)$$

From (11) - (15) we obtain the following averages

$$\begin{aligned} \langle u^0 \rangle &= U, \\ \langle (u_z^0)^2 \rangle &= 12U^2/b^2, \\ \langle u_{zz}^0 \rangle &= -12U/b^2, \end{aligned}$$

then (52)₁ leads us to:

$$\sigma = \frac{Uk(\mu_2 - \mu_1) - \gamma(k^3 b^2/12 + k)}{Mk^2 b^2/6 - 2kNU + M}. \quad (53)$$

Let $Ca = (\mu_2 - \mu_1)U/\gamma$ be the capillary number, then the relation (53) becomes

$$\sigma = \frac{Uk(\mu_2 - \mu_1)(1 - Ca^{-1}) - \gamma(k^3 b^2/12)}{Mk^2 b^2/6 - 2kNU + M}. \quad (54)$$

The dimensional Saffman-Taylor formula is

$$\sigma_{ST} = \frac{Uk(\mu_2 - \mu_1) - \gamma(k^3 b^2/12)}{M}. \quad (55)$$

When $Ca \gg 1$ we have the same numerators in (54) and (55); only the denominator of (54) contains the two new terms $(Mk^2 b^2/6 - 2kNU)$ instead of M .

From (38), (52), (53) and (55) we get the dimensionless expressions

$$\sigma' = \frac{k'(\mu_0 - 1) - \gamma'(k'^3 \epsilon^2 / 12 + k')}{k'^2 M' \epsilon^2 / 6 - 2k' N' \epsilon + M'}, \quad (56)$$

$$\sigma'_{ST} = \frac{k'(\mu_0 - 1) - \gamma'(k'^3 \epsilon^2 / 12)}{M'}. \quad (57)$$

Remark 1. We have

$$\begin{aligned} & \langle \psi \rangle = \langle u \rangle / \sigma = \\ & \frac{1}{\sigma} \langle f(z) \rangle \exp(-k\alpha_-^+ kx + \sigma t) \cos(ky). \end{aligned} \quad (58)$$

Then, near the basic interface, p^{0i} given by (27) is depending on y . But our basic pressures must depend only on x - see (9). We can partially overcome this inconsistency by using the parameter α . For this, we estimate the partial derivative of the perturbed interface with respect to y . As we mentioned at the end of section 5.1, we consider $\exp(\sigma' t') = O(1)$. Then we have

$$\langle \psi \rangle_y \leq \frac{1}{\sigma} f(z) F(k),$$

$$F(k) := k \exp(-k\alpha) \leq \frac{1}{\alpha e}.$$

A large enough α is giving us an arbitrary small p_y^{0i} . If $\alpha = 0$ in the decomposition (32)-(35), then for $x \rightarrow 0$ and $k \rightarrow \infty$ we get $\langle \psi \rangle_y, |u_x|, |u_y|, |v_x|, |v_y| \rightarrow \infty$. \square

Remark 2. Our model can describe the displacement of an Oldroyd-B fluid by air. For this, we consider (12) in the form $G_1 = \mu_1 G_2 / \mu_2$. As the displacing fluid is air, then $\mu_1 \approx 0$ and from (12), (48), (49) we get

$$G_1 = 0, \quad p^1 - \tau_{11}^1 = 0.$$

In this case the Laplace's law (31) becomes

$$G_2 \langle \psi \rangle + \langle p^2 - \tau_{11}^2 \rangle = \gamma(x_0) \langle \psi_{yy} + \psi_{zz} \rangle. \quad (59)$$

This form of the Laplace's law (by neglecting the meniscus curvature ψ_{zz}) was used in [35], based on the additional hypothesis

$$p^{02} = G_2(x - Ut), \quad x > x_0,$$

which in fact it's not necessary. If $\mu_1 = 0, c_1 = d_1 = 0$ then the formula (53) becomes

$$\sigma = \frac{Uk\mu_2 - \gamma(k^3 b^2 / 12 + k)}{\mu_2[k^2 b^2 / 6 + 1] - 2k\mu_2(c_2 - d_2)U}. \quad (60)$$

In (38)₃ we put $\gamma' = \gamma / (\mu_2 U)$ instead of $\gamma' = \gamma / (\mu_1 U)$. Moreover, $\mu_0 = 1$. Then we get the dimensionless growth rate

$$\sigma'_{AIR} = \frac{k' - \gamma'(k'^3 \epsilon^2 / 12 + k')}{k'^2 \epsilon^2 / 6 - 2k'(C_2 - D_2)\epsilon + 1}. \quad (61)$$

The dimensionless Saffman-Taylor formula is

$$\sigma'_{ST-AIR} = k' - \gamma' k'^3 \epsilon^2 / 12. \quad (62)$$

□

7 Discussions and results

A. We consider $C_i = D_i = 0$, or $C_i = D_i$, $i = 1, 2$ or $(C_1 - D_1) = \mu_0(C_2 - D_2)$. Then the growth constant (56) becomes

$$\sigma' = \frac{k'(\mu_0 - 1) - \gamma'(k'^3 \epsilon^2 / 12 + k')}{(\mu_0 + 1)[k'^2 \epsilon^2 / 6 + 1]}, \quad (63)$$

therefore $\sigma' < \sigma'_{ST}$. Two new terms appear in (63), compared with the formula (57):

- i) $(\mu_0 + 1)k'^2 \epsilon^2 / 6$ in the denominator; ii) $-k'\gamma'$ in the numerator.

The dispersion curves are given in Figure 1. The new terms in the formula (63) appear from two reasons:

- a) we not neglected u_x, v_x, u_y, v_y in front of u_z, v_z ;
- b) we used the *total* curvature of the perturbed interface in the Laplace law (31).

As a consequence, we obtain the following results:

A1) *Even if the surface tension γ' on the interface is zero, the growth constant is bounded in terms of the wave number k' .* The equation (63) with $\gamma' = 0$ gives us

$$\begin{aligned} \sigma' &= R \frac{k'}{(1 + k'^2 \epsilon^2 / 6)} < R \frac{(1 + \delta)\sqrt{3}}{\epsilon\sqrt{2}}, \quad \forall \delta > 0, \\ R &= \frac{(\mu_0 - 1)}{(\mu_0 + 1)}. \end{aligned} \quad (64)$$

Indeed, we have

$$\begin{aligned} \frac{k'}{1 + k'^2 \epsilon^2 / 6} &< B, \quad \forall k' \geq 0 \\ \Leftrightarrow 1 - \frac{2\epsilon^2}{3} B^2 &< 0 \Leftrightarrow B > \frac{\sqrt{3}}{\epsilon\sqrt{2}}. \end{aligned}$$

•

A2) If the surface tension γ' on the interface is zero, then the growth constant tends to zero for very large wave numbers k' .

We cite here some results obtained for displacements of immiscible Newtonian fluids with very small (or zero) surface tensions on the intrerface, in 2D Hele-Shaw cells. In [34] (Introduction) it is specified that "One asks whether a non-zero-surface-tension model approximates the zero-surface-tension one. The answer is negative in the case of a receding fluid (see numerical evidence in [8], [28]). In the case of injection the answer is supposed to be affirmative but is still unknown". In

[19] is given a perturbation theorem for strong polynomial solutions to the zero surface tension Hele-Shaw equation driven by injection or suction, the so called Polubarinova - Galin equation. In the case of suction, by using some additional hypothesis, it is proved that the most part of the fluid will be sucked before the strong solution blows up.

The above results A1) and A2) are in contradiction with the Saffman-Taylor formula (57), where $\gamma' = 0$ is giving an unbounded growth constant in terms of k' . •

A3) From (63) we get

$$\sigma' < \frac{k'\{(\mu_0 - 1) - \gamma'\}}{(\mu_0 + 1)(1 + k'^2\epsilon^2/6)} \quad (65)$$

and it follows

$$\gamma' > \mu_0 - 1 > 0 \Rightarrow \sigma' \leq 0. \quad (66)$$

The growth constant is negative or zero when the surface tension γ' is large enough, even if the displacing fluid is less viscous (that means $\mu_2 > \mu_1$). This is also in contradiction with the Saffman-Taylor criterion derived from (55). This is an important result of our paper: the displacement stability in a 3D Hele-Shaw cell is decided not only by the ratio of the viscosities of the two fluids, but also by the surface tension on the interface. When the displacing fluid is less viscous, the sufficient condition for the *almost stability* is

$$\gamma' > \mu_0 - 1. \quad (67)$$

A quite similar result is given by the formula (19) of [22]: the growth-rate can not be positive for large enough surface tension. But in our formula (67) we have also the viscosities ratio. •

A different contradiction of the Saffman and Taylor stability criterion was observed in [6], [7], [10], [14], [15], [17]. All these papers are related with the displacement of air (then μ_2 is almost zero) by a fluid with surfactant properties in a Hele - Shaw cell with preexisting surfactant layers on the plates; it is pointed out that a more viscous displacing fluid can give us an *unstable* air-fluid interface. The experiments and the numerical results are in good agreement - but also in a 3D frame. We can consider that our result is a complementary one, compared with the above experiments with surfactants fluids and Hele-Shaw cells. We proved that for a large enough surface tension, even if the displacing fluid is less viscous, the interface air-fluid is *almost stable*. •

B. Consider now the case when at least one of the Weissenberg numbers is not equal to zero and $(C_1 - D_1) \neq \mu_0(C_2 - D_2)$.

B1) Let $(C_i - D_i) \neq 0$, $i = 1, 2$. We use the notations (52) and introduce the new quantity Δ :

$$\Delta = (N')^2 - (M')^2/6. \quad (68)$$

In the formula (56) we must avoid the critical value

$$(N'_{cr})^2 = (M')^2/6. \quad (69)$$

The denominator of the growth rate (56) is strictly positive in the range $\Delta < 0$. As a consequence, from (56) we get the following *instability criterion*:

$$0 < \gamma' < (\mu_0 - 1) \text{ and } (N')^2 < (\mu_0 + 1)^2/6 \Rightarrow \\ \sigma' > 0 \text{ for } (k')^2 < 12(\mu_0 - 1 - \gamma')/(\epsilon^2 \gamma'). \quad (70)$$

Moreover, when

$$(N')^2 \leq (\mu_0 + 1)^2/6,$$

the denominator of (56) is close to zero and we get a blow-up of the growth rate. Then a strong destabilizing effect appears, compared with the case of Newtonian displacing fluids.

We have also

$$(\mu_0 - 1) < 0 \text{ and } (N')^2 < (\mu_0 + 1)^2/6 \Rightarrow \\ \sigma' \leq 0. \quad (71)$$

B2) If $C_2 - D_2 \neq 0$ and $(C_1 - D_1) = 0$ or $C_1 = D_1 = 0$ we have a Stokes displacing fluid. In this case, with $N' = [\mu_0(C_2 - D_2)]$ we recover the above results (70) - (71). •

We consider a Stokes fluid (so $C_1 = D_1 = 0$) displacing an Oldroyd-B fluid with the Weissenberg numbers $C_2 - D_2 \neq 0$. In Figures 2,3 we compare our dispersion curves (56) and Saffman-Taylor formula (57), in the case $\gamma' = 0.1$, $\epsilon = 0.006$, for $\mu_0 = 2$ and $\mu_0 = 4$. The maximum value of σ' given by (56) is increasing as function of $(C_2 - D_2)$ until the blow-up appears, for a finite value of $(C_2 - D_2)$ which we denote by $(C_2 - D_2)_{cr}$. The formula (69) gives us

$$(C_2 - D_2)_{cr} = \frac{\mu_0 + 1}{\mu_0 \sqrt{6}} > \frac{1}{\sqrt{6}}, \quad \mu_0 = \frac{\mu_2}{\mu_1}. \quad (72)$$

If the ratio μ_0 is increasing, then the critical numbers for which the blow-up of the growth rate appears is decreasing. For $\mu_0 \rightarrow \infty$ we get $(C_2 - D_2)_{cr} \rightarrow 1/\sqrt{6}$. This is natural: if the viscosity of the displacing fluid is decreasing to zero then the blow-up of σ' appears "earlier", for smaller values of $(C_2 - D_2)_{cr}$.

In Figures 4, 5 are plotted the growth rates (61) when air (then $C_1 = D_1 = \mu_1 = 0$) is displacing an Oldroyd-B fluid. In Figure 4 we compare (61) and (62) for $\gamma' = 0.1$, $\epsilon = 0.006$. The maximum value of σ' is increasing in terms of $(C_2 - D_2)$ until we get the blow-up of the growth rate for the critical value

$$(C_2 - D_2)_{cr} = \frac{1}{\sqrt{6}}. \quad (73)$$

In Figure 5 are plotted the growth rates (61) when $C_2 = 0.375$ and $r = D_2/C_2$, for $r = 1, 0.7, 0.5, 0.3, 0.1, 0$. The dispersion curves given in Figures 4,5 are quite similar with the numerical results given in Figures 1, 3 of [35].

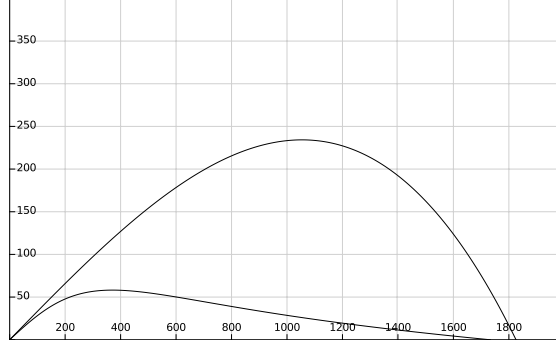


Figure 1: Dispersion curves (57)(upper) and (63) for $\gamma' = 0.1, \epsilon = 0.006, \mu_0 = 2$

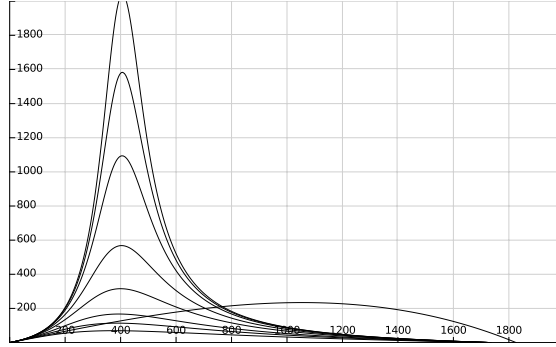


Figure 2: Dispersion curves (56) and (57) for $\mu_0 = 2, \gamma' = 0.1, \epsilon = 0.006, C_1 = D_1 = 0$
 $C_2 - D_2 = 0.1$ (*lower*), 0.3, 0.4, 0.5, 0.55, 0.58, 0.58, 0.595 (*upper*)

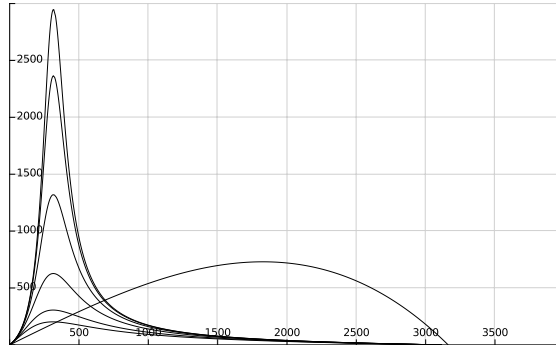


Figure 3: Dispersion curves (56) and (57) for $\mu_0 = 4, \gamma' = 0.1, \epsilon = 0.006, C_1 = D_1 = 0$
 $C_2 - D_2 = 0.1$ (*lower*), 0.2, 0.3, 0.35, 0.37, 0.375 (*upper*)

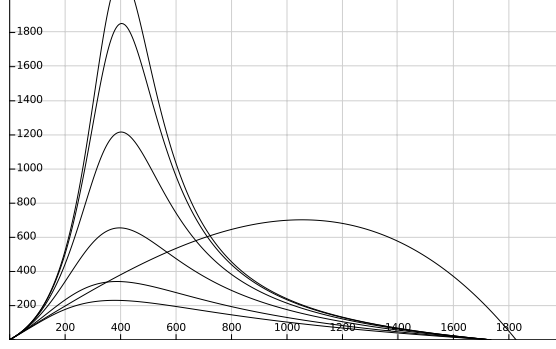


Figure 4: Dispersion curves (61) and (62) for $\gamma' = 0.1, \epsilon = 0.006, C_1 = D_1 = 0$
 $C_2 - D_2 = 0.1$ (*lower*), 0.2, 0.3, 0.35, 0.37, 0.375 (*upper*)

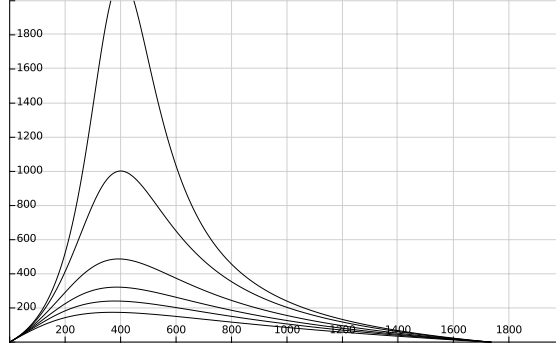


Figure 5: Dispersion curves (61) for $\gamma' = 0.1, \epsilon = 0.006, C_2 = 0.375, r = D_2/C_2$
 $r = 1$ (*lower*), 0.7, 0.5, 0.3, 0.1, 0 (*upper*)

8 Conclusions

In the last decades, some important results were established concerning the linear stability of the displacement of immiscible non-Newtonian fluids in Hele-Shaw cells.

The displacement of a power-law fluid by air in a rectilinear cell was studied by Wilson [35] and a formula of the growth rate of perturbations was given, but there is no qualitative change compared with the Saffman-Taylor result. The case of radial displacements is different and was studied in subsequent papers; the effect of the interfacial tension was highlighted.

Numerical results were obtained concerning the displacement of an Oldroyd-B fluid by air in rectilinear cells. A blow-up of the numerical growth rate was reported, in accord with some experimental results concerning the flow of complex fluids in Hele-Shaw cells. On the other hand, most numerical methods shows the existence of a critical value of the Weissenberg numbers beyond

which no discrete solutions can be obtained.

In this paper we study the linear instability of the steady displacement of two Oldroyd-B fluids in a rectilinear Hele-Shaw cell. We use the Fourier decomposition (34) for the velocities (u, v) and obtain the formula (56) of the growth rate of disturbances, which presents a blow-up for some critical values of the Weissenberg numbers.

In the case of two Newtonian displacing fluids, our growth rate is less than the Saffman-Taylor value, but no qualitative change appears - see Figure 1. We prove that the flow stability is decided not only by the ratio of the displacing fluids viscosities, but also by the surface tension on the interface - see the relations (65) - (67). The Saffman - Taylor viscous fingering problem in rectangular geometry is studied in [22], highlighting the link between interface asymmetry and viscosity contrast. The equation (19) of [22] shows that the growth rates will not become positive if the surface tension is large enough. This is in agreement with our result A3) in section 7.

In the case of two Oldroyd-B displacing fluids we get the instability criterion (70). A strong destabilization effect appears, compared with the Newtonian displacements. The dispersion curves when the displacing fluid is Stokes (or air) are plotted in Figures 2-5. Our analytical results are quite similar with numerical results already obtained in [35], then the instability is due to the flow model, at least for the flow geometry considered here.

Appendix 1 - the equations of the basic extra-stress tensors τ^{0i} .

The basic extra-stress tensors in both fluids $i = 1, 2$ are obtained from (3) - (6):

$$\begin{aligned} \tau^{0i} - c_i(\mathbf{V}^{0i}\tau^{0i} + \tau^{0i}\mathbf{V}^{0iT}) = \\ 2\mu_i\{\mathbf{S}^{0i} - d_i(\mathbf{V}^{0i}\mathbf{S}^{0i} + \mathbf{S}^{0i}\mathbf{V}^{0iT})\}. \end{aligned} \quad (74)$$

$$\begin{aligned} (\mathbf{V}^{0i}\tau^{0i} + \tau^{0i}\mathbf{V}^{0iT})_{11} &= 2u_z^{0i}\tau_{31}^{0i}, \\ (\mathbf{V}^{0i}\tau^{0i} + \tau^{0i}\mathbf{V}^{0iT})_{12} &= u_z^{0i}\tau_{32}^{0i}, \\ (\mathbf{V}^{0i}\tau^{0i} + \tau^{0i}\mathbf{V}^{0iT})_{13} &= u_z^{0i}\tau_{33}^{0i}, \\ (\mathbf{V}^{0i}\tau^{0i} + \tau^{0i}\mathbf{V}^{0iT})_{22} &= 0, \\ (\mathbf{V}^{0i}\tau^{0i} + \tau^{0i}\mathbf{V}^{0iT})_{23} &= 0, \\ (\mathbf{V}^{0i}\tau^{0i} + \tau^{0i}\mathbf{V}^{0iT})_{33} &= 0. \end{aligned} \quad (75)$$

$$\begin{aligned} 2(\mathbf{V}^{0i}\mathbf{S}^{0i} + \mathbf{S}^{0i}\mathbf{V}^{0iT})_{11} &= 2(u_z^{0i})^2, \\ 2(\mathbf{V}^{0i}\mathbf{S}^{0i} + \mathbf{S}^{0i}\mathbf{V}^{0iT})_{ij} &= 0, \quad (ij) \neq (11). \end{aligned} \quad (76)$$

Appendix 2 - the tensors \mathbf{E} , \mathbf{F} , \mathbf{S} in the formula (26).

$$\begin{aligned}
\mathbf{E} &:= \mathbf{V}^0 \tau + \mathbf{V} \tau^0 + \tau^0 \mathbf{V}^T + \tau \mathbf{V}^{0T}, \\
\mathbf{E}_{11} &= 2(u_z^0 \tau_{31} + u_x \tau_{11}^0 + \tau_{13}^0 u_z), \\
\mathbf{E}_{12} &= (u_z^0 \tau_{32} + v_x \tau_{11}^0 + v_z \tau_{13}^0), \\
\mathbf{E}_{13} &= (u_z^0 \tau_{33} + u_x \tau_{13}^0), \\
\mathbf{E}_{22} &= 0, \quad \mathbf{E}_{23} = \tau_{13}^0 v_x, \quad \mathbf{E}_{33} = 0.
\end{aligned} \tag{77}$$

$$\begin{aligned}
\mathbf{F} &:= 2[\mathbf{V}^0 \mathbf{S} + (\mathbf{V}^0 \mathbf{S})^T + \mathbf{V} \mathbf{S}^0 + (\mathbf{V} \mathbf{S}^0)^T], \\
\mathbf{F}_{11} &= 4u_z^0 u_z, \quad \mathbf{F}_{12} = 2u_z^0 v_z, \\
\mathbf{F}_{13} &= u_x u_z^0, \\
\mathbf{F}_{22} &= \mathbf{F}_{33} = 0, \quad \mathbf{F}_{23} = v_x u_z^0.
\end{aligned} \tag{78}$$

$$\begin{aligned}
2\mathbf{S}_{11} &= 2u_x, \quad 2\mathbf{S}_{12} = (u_y + v_x), \\
2\mathbf{S}_{13} &= u_z, \quad 2\mathbf{S}_{22} = v_y, \\
2\mathbf{S}_{23} &= v_z, \quad 2\mathbf{S}_{33} = 0.
\end{aligned} \tag{79}$$

Appendix 3 - the extra-stress perturbations τ^i .

1) We use D_i, C_i given in (38). From (26) we get the dimensionless constitutive relations for $\tau_{33}^1, \tau_{32}^1, \tau_{31}^1$:

$$\tau_{33}^1 + C_1 \epsilon u^0 \tau_{33,x}^1 = 0, \tag{80}$$

$$\begin{aligned}
\tau_{32}^1 + C_1 \epsilon (u^0 \tau_{32,x}^1 - \tau_{13}^0 v_x^1) = \\
v_z^1 + D_1 \epsilon (u^0 v_{zx}^1 - v_x^1 u_z^0).
\end{aligned} \tag{81}$$

$$\begin{aligned}
\tau_{31}^1 + C_1 \epsilon u^0 \tau_{31,x}^1 - C_1 \epsilon (u_z^0 \tau_{33}^1 + u_x^1 \tau_{13}^0) = \\
u_z^1 + D_1 \epsilon (u^0 u_{zx}^1 - u_x^1 u_z^0).
\end{aligned} \tag{82}$$

At the leading order, from (80) we get

$$\tau_{33}^1 = 0. \tag{83}$$

The partial derivatives u_x, u_y, v_x, v_y near $x = 0$ are bounded in terms of k , due to the Fourier decomposition (32) - (35) with $\alpha \neq 0$. Moreover, we have

$$(u^0 v_{zx}^1 - v_x^1 u_z^0) = 0, \quad (u^0 u_{zx}^1 - u_x^1 u_z^0) = 0, \tag{84}$$

then from the relations (81) - (84) it follows

$$\begin{aligned}\tau_{32}^1 + C_1\epsilon(u^0\tau_{32,x}^1 - \tau_{13}^0v_x^1) &= v_z^1, \\ \tau_{31}^1 + C_1\epsilon(u^0\tau_{31,x}^1 - \tau_{13}^0u_x^1) &= u_z^1.\end{aligned}\tag{85}$$

The dimensionless form of (8)₁ is $\tau_{13}^{0i} = u_z^{0i}$, therefore from the last relations it follows

$$\begin{aligned}\tau_{32}^1 + C_1\epsilon(u^0\tau_{32,x}^1 - u_z^0v_x^1) &= v_z^1, \\ \tau_{31}^1 + C_1\epsilon(u^0\tau_{31,x}^1 - u_z^0u_x^1) &= u_z^1.\end{aligned}\tag{86}$$

We use again (84) and relations (86) lead us to

$$\tau_{32}^1 = v_z^1, \quad \tau_{31}^1 = u_z^1.\tag{87}$$

In (80) - (87) replace C_1, D_1 by C_2, D_2 , then for $i = 1, 2$ we obtain

$$\tau_{33}^i = 0, \quad \tau_{31}^i = u_z^i, \quad \tau_{32}^i = v_z^i.\tag{88}$$

2) The dimensionless form of the relations (26) gives us the component of $\tau_{11,x}$ in the fluid 1 (in the formulas (89) - (92) below we omit the upper index ¹):

$$\begin{aligned}\tau_{11,x} + C_1u^0\tau_{11,xx}\epsilon - \\ 2C_1[u_z^0u_{zx}/\epsilon + u_{xx}2(C_1 - D_1)(u_z^0)^2 + u_z^0u_{zx}/\epsilon] = \\ 2u_{xx} + 2D_1u^0u_{xxx}\epsilon - 4D_1u_z^0u_{zx}/\epsilon.\end{aligned}\tag{89}$$

We suppose

$$\tau_{11,x} = 2u_{xx} + 4(C_1 - D_1)u_z^0u_{zx}/\epsilon.\tag{90}$$

We insert the expression (90) in the equation (89) and get

$$\begin{aligned}\tau_{11,x} = 2u_{xx} + 4(C_1 - D_1)u_z^0u_{zx}/\epsilon + \\ 2(D_1 - C_1)\epsilon u^0u_{xxx} + \\ 4C_1(C_1 - D_1)[u_{xx}(u_z^0)^2 - u^0u_z^0u_{zxx}].\end{aligned}\tag{91}$$

The Fourier decomposition (32) gives us

$$u_{xx}(u_z^0)^2 - u^0u_z^0u_{zxx} = 0.$$

Then the formula (90) is verified if we can neglect the term $2(C_1 - D_1)\epsilon u^0u_{xxx}$ in front of the first two terms appearing in the equation (91). We recall that u_x, u_{xx}, u_{xxx} are bounded with respect to k , then

$$u_{xx} = O(\epsilon^2),$$

$$\begin{aligned}
4(C_1 - D_1)u_z^0 u_{zx}/\epsilon &= O(\epsilon), \\
2(D_1 - C_1)\epsilon u^0 u_{xxx} &= O(\epsilon^3).
\end{aligned} \tag{92}$$

We neglect the term of order $O(\epsilon^3)$ in the equation (91) and obtain the approximate formula

$$\tau_{11x}^1 = 2u_{xx}^1 + 4(C_1 - D_1)u_z^0 u_{zx}^1/\epsilon, \tag{93}$$

in agreement with the hypothesis (90).

On the same way we get the approximate formula of $\tau_{11,x}$ in the second fluid:

$$\tau_{11x}^2 = 2u_{xx}^2 + 4(C_2 - D_2)u_z^0 u_{zx}^2/\epsilon. \tag{94}$$

We emphasize that u_{xx}, u_{yy} appear in the approximate curvature of ψ , so they can not be neglected.

3) The dimensionless form of the relations (26) gives us the component of $\tau_{12,y}$ in the fluid 1 (in the formulas (95) - (98) below we omit the index ¹):

$$\begin{aligned}
&\tau_{12,y} + C_1 u^0 \tau_{12,xy} \epsilon - \\
&C_1 [2u_z^0 v_{zy}/\epsilon + 2(C_1 - D_1)v_{zy}(u_z^0)^2] = \\
&(u_y + v_x)_y + D_1 u^0 (u_y + v_x)_{xy} \epsilon - 2D_1 u_z^0 v_{zy}/\epsilon.
\end{aligned} \tag{95}$$

We suppose

$$\tau_{12,y} = (u_y + v_x)_y + 2(C_1 - D_1)u_z^0 v_{zy}/\epsilon. \tag{96}$$

We introduce the expression (96) in (95) and get

$$\begin{aligned}
&\tau_{12,y} = (u_y + v_x)_y + 2(C_1 - D_1)u_z^0 v_{zy}/\epsilon + \\
&(D_1 - C_1)u^0 (u_y + v_x)_{xy} \epsilon + \\
&2C_1(C_1 - D_1)[v_{xy}(u_z^0)^2 - u^0 u_z^0 v_{zxy}].
\end{aligned} \tag{97}$$

The Fourier decomposition (32) gives us

$$v_{xy}(u_z^0)^2 - u^0 u_z^0 v_{zxy} = 0.$$

If $C_i, D_i = O(1)$ we get

$$\begin{aligned}
&(u_y + v_x)_y = O(\epsilon^2), \\
&2(C_1 - D_1)u_z^0 v_{zy}/\epsilon = O(\epsilon), \\
&(D_1 - C_1)u^0 (u_y + v_x)_{xy} \epsilon = O(\epsilon^3).
\end{aligned} \tag{98}$$

We neglect the term of order $O(\epsilon^3)$ in the equation (97) and get the formula (96). Therefore, for $i = 1, 2$, we have

$$\tau_{12,y}^i = (u_y^i + v_x^i)_y + 2(C_i - D_i)u_z^0 v_{zy}^i/\epsilon. \tag{99}$$

4) The dimensionless constitutive relation for τ_{22}^1 is

$$\tau_{22}^1 + C_1 \epsilon u^0 \tau_{22,x}^1 = 2v_y^1 + D_1 \epsilon u^0 v_{yx} \quad (100)$$

and at the leading order we get

$$\tau_{22}^i = 2v_y^i, \quad i = 1, 2. \quad (101)$$

References

- [1] G. Aronsson G and U. Janfalk, On Hele-Shaw flow of power-law fluids, *Eur. J. Appl. Math.* **3**(1992), 343–66.
- [2] J. Bear, *Dynamics of Fluids in Porous Media*, Elsevier, New York, 1972.
- [3] T. H. Beeson-Jones and A. W. Woods, Control of viscous instability by variation of injection rate in a fluid with time-dependent rheology, *J. Fluid Mechanics* **829**(2017), 214-235.
- [4] R. B. BIRD, W. E. STEWART, E. N., *Transport phenomena, Vol. 1: Fluid Mechanics*, John Wiley and Sons, N Y, 1960.
- [5] J. M. Bush, *Surface Tension Module, Lect. Notes*, MIT, 2013.
- [6] C. K. Chan and N. Y. Liang, Observation of surfactant driven instability in a hele-Shaw cell, *Phys. Rev. Lett.* **79**(1997), 4381-4384.
- [7] C. K. Chan, Surfactant wetting layer driven instability in a Hele-Shaw cell, *Physica A*, **288**(2000), 315-325.
- [8] H. G. Cenicerros, T. Y. Hou and H. Si, Numerical study of HeleShaw flow with suction, *Phys. Fluids* **11** (1999), 24712486.
- [9] J. V. Fontana, E. O. Dias and J. A. Miranda, Controlling and minimizing fingering instabilities in non-Newtonian fluids, *Phys. Rev. E* **89** (1) (2014), 013016.
- [10] J. Fernandez, R. Krechetnikov and G. M. Homsy, Experimental study of a surfactant-driven fingering phenomenon in a Hele-Shaw cell, *J. Fluid Mechanics* **527**(2005), 197-216.
- [11] R. L. Fosdick and K. D. Rajakopal, Anomalous features in the model of second order fluids, *Arch. Rat. Mech. Anal.* **70**(1979), 145-152.
- [12] S. B. Gorell and G. M. Homsy, A theory of the optimal policy of oil recovery by secondary displacement process, *SIAM J. Appl. Math.* **43**(1)(1983), 79.

- [13] C. Guillope and J.C.Saut, Mathematical problems arising in differential models for viscoelastic fluids, J.F. Rodrigues and A. Sequeira eds., Mathematical Topics in Fluid Mechanics, Longman, Harlow, 1992, 64-92.
- [14] H. Guo, D. Hong, D. A. Kurtze, Surface-tension-driven nonlinear instability in viscous fingers, Phys. Rev. Lett. **69**(1992), 1520-1523.
- [15] H. Guo, D. Hong, D. A. Kurtze, Dynamics of viscous fingers and threshold instability, Phys. Rev. E **51**(1995), 4469-4478.
- [16] H. S. Hele-Shaw, Investigations of the nature of surface resistance of water and of streamline motion under certain experimental conditions, Inst. Naval Architects Transactions **40**(1898), 21-46.
- [17] R. Krechetnikov and G. M.Homsy, On a new surfactant-driven fingering phenomenon in a Hele-Shaw cell, J. Fluid Mechanics **500**(2004), 103-124.
- [18] H. Lamb, Hydrodynamics, Cambridge University Press, Cambridge, 1933.
- [19] Yu-Lin Lin, Perturbation theorems for Hele-Shaw flows and their applications, Ark. Mat. **49** (2011), 357-382
- [20] S. V. McCue and J. R. King, Contracting bubbles in Hele-Shaw cells with a power-law fluid, Nonlinearity **24**(2011), 613.
- [21] L. M. Martyushev and A. I. Birzina, Morphological stability of an interface between two non-Newtonian fluids moving in a Hele-Shaw cell, Phys. Rev. E **91**(2015), 013004, Published 8 January 2015.
- [22] J. A. Miranda and M. Widom, Weakly nonlinear investigation of the SaffmanTaylor problem in a rectangular HeleShaw cell, Int. Journal of Modern Physics B **12**(1998), 931-949.
- [23] D. S. Miroshnichenko, Anisotropic second-order fluid, J. Mathematical Sciences **103**(2001), 43-58.
- [24] S. Mora and M.Manna, Saffman-Taylor instability for generalized Newtonian fluids, Phys. Rev. E **80** (2009), 016308.
- [25] S. Mora and M.Manna, Saffman-Taylor instability of viscoelastic fluids: From viscous fingering to elastic instabilities, Journal of Non-Newtonian Fluid Mechanics **173** (2012), 30-39.
- [26] J. Nase, A. Lindner, and C. Creton, On the respective roles of low surface tension and non-Newtonian rheological properties in fractal fingering, Phys. Rev. Lett. **101** (2008), 02863.

- [27] J. Nittman, G. Daccord and H. E. Stanley, Fractal growth viscous fingers: quantitative characterization of a fluid instability phenomenon, *Nature* **314** (1985), 141–144.
- [28] N. Qing and F. R. Tian, Singularities in HeleShaw flows, *SIAM J. Appl. Math.* **58** (1998), 3454.
- [29] M. Renardy and Yuriko Renardy, On the nature of boundary conditions for flows with moving free surfaces, *J. Comput. Physics* **93**(1991), 325-335.
- [30] J. E. Sader, D.Y. C. Chan and B. D. Hughes, Non-Newtonian effects on immiscible viscous fingering in a radial Hele-Shaw cell, *Phys. Rev. E* **49**(1994), 420.
- [31] P. G. Saffman and G. I. Taylor, The penetration of a liquid into a porous medium of Hele-Shaw cell containing a more viscous fluid, *Proc. Roy. Soc. London* **A 245**(1958), 312-329.
- [32] W.R. Schowalter, *Mechanics of Non-Newtonian Fluids*, Pergamon Press, New York, 1978.
- [33] C. Truesdell and W. Noll, The non-linear field theories of mechanics, *Encyclopedia of Physics* (ed. S. Fluggel) vol III/3, Springer Verlag, 1965.
- [34] A. Vasiliev and I. Markina, On the geometry of HeleShaw flows with small surface tension, *Interfaces and Free Boundaries* **5** (2003), 183-192.
- [35] S. D. R. Wilson, The Taylor-Saffman problem for a non-Newtonian liquid, *J. Fluid Mech.* **220**(1990), 413-425.
- [36] H. Zhao and J. V. Maher, Associating-polymer effects in a Hele-Shaw experiment, *Phys. Rev. E* **47** (1993), 4278–4283.