Minimizing Age in Gateway Based Update Systems

Sandeep Banik, Sanjit K. Kaul and P. B. Sujit Wireless Systems Lab, IIIT-Delhi Email: {sandeepb, skkaul, sujit}@iiitd.ac.in

Abstract—We consider a network of status updating sensors whose updates are collected and sent to a monitor by a gateway. The monitor desires as fresh as possible updates from the network of sensors. The gateway may either poll a sensor for its status update or it may transmit collected sensor updates to the monitor. We derive the average age at the monitor for such a setting. We observe that increasing the frequency of transmissions to the monitor has the upside of resetting sensor age at the monitor to smaller values. However, it has the downside of increasing the length of time that elapses before a sensor is polled again. This motivates our investigation of policies that fix the number of sensors they poll before transmitting to the monitor. For such policies, we show that when sensor transmission times to the monitor are independent and identically distributed (iid), for independent but possibly non-identical transmission times to the monitor, it is optimal to poll a sensor with the maximum age at the gateway first. For non-identical sensor transmission times, we consider a slight variant that polls a sensor such that the resulting average change in age is minimized. We compare our proposals with other policies that pick the frequency of transmission to the monitor and choose sensors to poll differently.

I. INTRODUCTION

Internet-of-Things (IoT) deployments often have large numbers of devices send their information to a monitor (an Internet server or a monitoring station) via a gateway. In general, the gateway could be a wireless access point or could be a mobile node like a UAV. The gateway must collect updates from the IoT devices (sensors) and deliver them to the monitor that desires sensed information to be fresh at its end. In such settings, the gateway must decide between updating the monitor with currently obtained sensed information and obtaining newer sensed information before sending all collected information to the monitor. When the gateway is sending information to the monitor, newer sensor updates must wait for the sending to end before they can hope to be delivered to the monitor. Update from a sensor may also have to wait for updates from others to be collected before all are sent to the monitor together.

In this work, we investigate a setting where the gateway can either poll a sensor for a fresh update or send collected updates to the monitor. On being polled, a sensor begins transmission to the gateway, which takes a random amount of time. The gateway must wait for the transmission to end before it can make its next decision. The same applies for when the gateway chooses to transmit collected updates to the monitor. Figure 1 shows an illustration. We derive the average age of sensor updates at the monitor and observe that frequent transmissions to the gateway reset the age of sensed information at the monitor to smaller values. However, this comes at the cost of larger intervals of time between a given sensor being polled.

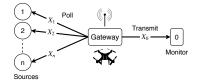


Fig. 1: We have *n* sensors, a gateway, and a monitor. Sensor *i*'s transmission time is distributed as $f_{X_i}(x)$. Transmission to the monitor is distributed as $f_{X_0}(x)$.

To capture the trade-off while keeping the decision problem at the gateway tractable, we investigate a class of policies that force the gateway to transmit collected sensor updates to the gateway after a fixed s number of sensors have been polled. It turns out that for these policies, for any given s, for when the sensor transmission times are iid and the transmission to the monitor is independent but may be non-identically distributed, a policy that polls a sensor that has the maximum age at the *gateway* first minimizes the average age at the *monitor*. We compare such a policy with an optimal choice of s^* with differing choices of polling sensors and frequencies of transmissions to the monitor. Finally, we devise and evaluate a policy, along the lines of the maximum age first, for when the sensor transmissions may also be non-identically distributed.

Various recent works [1]–[6] have looked at the problem of scheduling in wireless networks. The authors in [1]–[3] considered the problem of minimizing the AoI in a wireless broadcast network. The maximum peak age of information is minimized using a fast scheduling algorithm in [4]. In [5] a number of links with a common channel is considered and a scheduling algorithm is developed capable of handling scalability of the network. Minimizing the AoI of a multisource system has been studied by [6], where only one source can be scheduled to the destination node via a channel.

The model that our work considers is different given the presence of a gateway that must aggregate sensor information and then send the same to a monitor. The maximum age first policy being optimal has been shown in different settings, for example, in [1] and [6]. One can draw parallels between our work and these settings under suitable assumptions including that the transmissions to the monitor are instantaneous. As a result, we benefit from some of the proof techniques in these works. There are similarities with the model in [7] in that the work has broadly two classes of updating processes, one that has a server keep itself updated with information at the sources. Finally, in [8] the authors consider planning a UAV's path that takes it through sensors and back to the

base station (monitor). However, they restrict themselves to plans that visit every sensor once before going to the monitor. Given our takeaways, we believe that there should be path plans where the UAV visits the monitor more frequently that lead to a smaller age.

The paper is organized as follows. We formulate the problem in Section II and derive the average age at the monitor in Section III. In Section IV, we describe the above mentioned policy, state its properties in Theorem 1. We also consider the case when sensor transmission times are non-identical. We conclude with a summary evaluation in Section V.

II. PROBLEM FORMULATION

Our network (see Figure 1) consists of n sensors indexed $1, 2, \ldots, n$, a gateway, and a monitor indexed 0. The gateway polls sensors for their fresh updates and transmits the same to the monitor. On being polled, a sensor i transmits a fresh update to the gateway. The transmission of an update by sensor $i \ge 1$ takes a random amount of time X_i distributed as $f_{X_i}(x)$, independently of transmission times of other updates sent by it, other sensors, or the gateway. Time taken by a transmission from the gateway to the monitor is distributed as $f_{X_0}(x)$ and is independent of other transmission times.

In this work, we will impose the constraint that exactly one transmission can take place at any given time. In practice, this may be desirable when the sensors and the gateway transmit over a shared wireless spectrum and interference due to overlapping transmissions cause them to be received in error. The gateway must decide between either polling a sensor and receiving the resulting transmission of the sensor's update or transmitting to the monitor polled updates that have not yet been transmitted to it. In either case, it must wait for the ensuing transmission to end before making its next decision.

Let $b_k, k \ge 1$ be the time the monitor receives the k^{th} transmission from the gateway. Let $b_0 = 0$. This transmission will include the status updates of all the sensors that were polled by the gateway starting at time b_{k-1} . Suppose a total of s_k sensors indexed $i_1, i_2, \ldots, i_{s_k}$ were polled in the given sequence. The interval (b_{k-1}, b_k) is of random length. It starts with a transmission of length X_{i_1} distributed as $f_{X_{i_1}}$ followed by transmissions by the $s_k - 1$ other sensors in the above specified order and lastly a transmission of length X_0 distributed as f_{X_0} by the gateway to the monitor. As a result $b_k = b_{k-1} + X_0 + \sum_{j=1}^{s_k} X_{i_j}$.

Let $\Delta_i(t)$ be the age of updates from sensor *i* at the monitor. If $u_i(t)$ is the timestamp of the most recent update of *i* at the monitor, then $\Delta_i(t) = t - u_i(t)$. Correspondingly, let $\Delta'_i(t)$ be the age of status updates from sensor *i* at the gateway. We assume that $\Delta_i(0) = \Delta'_i(0)$ for all sensors *i*. Note that at all time instants b_k , $k \ge 1$, the ages of the sensors at the monitor must be reset to their ages at the gateway.

Now consider how the age processes evolve over the interval (b_{k-1}, b_k) . As before, assume that a total of s_k sensors were polled before the gateway chose to send its k^{th} transmission to the monitor. The j^{th} sensor polled is i_j . Let $\tau_j, j \ge 1$ be the time when the transmission by sensor i_j to the gateway

completes. Let $\tau_0 = b_{k-1}$. We have, for $j \in \{1, \ldots, s_k\}$ and any sensor i,

$$\Delta'_{i}(\tau_{j}) = \begin{cases} X_{i_{j}} & i = i_{j}, \\ \Delta'_{i}(\tau_{j-1}) + X_{i_{j}} & i \neq i_{j}. \end{cases}$$
(1)

Further, at b_k , we have

$$\Delta_i'(b_k) = \Delta_i'(\tau_{s_k}) + X_0. \tag{2}$$

On the other hand, the age $\Delta_i(t)$ of sensor *i* at the monitor increases while the gateway receives transmissions from sensors. At time b_k , when the monitor has received the transmission from the gateway, the age $\Delta_i(b_k)$ of any sensor *i* at the monitor is reset to $\Delta'_i(b_k)$. Note that sensors that were not polled during (b_{k-1}, b_k) will not see any reduction in age due to this reset. We have, for any sensor *i*,

$$\Delta_i(\tau_j) = \Delta_i(\tau_{j-1}) + X_{i_j}, \ 1 \le j \le s_k, \tag{3}$$

$$\Delta_i(b_k) = \Delta'_i(b_k). \tag{4}$$

Define the vector of ages at the monitor as $\Delta(t) = [\Delta_1(t) \cdots \Delta_n(t)]$. Let the corresponding vector at the gateway be $\Delta'(t) = [\Delta'_1(t) \cdots \Delta'_n(t)]$. Starting at time t = 0 the gateway must decide between polling a sensor and sending to the monitor. At any decision time t, this decision is made as a function of the age vectors $\Delta(t)$ and $\Delta'(t)$. Note that decision times include t = 0 and all times that mark the end of transmission that ensued as a result of the preceding decision. Define the set of all decisions $\mathcal{A} = \{0, 1, \ldots, n\}$.

Let π be a policy that maps $[\Delta(t), \Delta'(t)]$ to decisions in the set \mathcal{A} . The monitor would like to have as fresh as possible sensed information from all the sensors. Note that the sample function of age $\Delta_i(t)$ of sensor *i* is a function of policy π . The time-average age $\overline{\Delta}_i^{\pi}$ of sensor *i* at the monitor is

$$\overline{\Delta}_{i}^{\pi} = \lim_{t \to \infty} \frac{1}{t} \int_{0}^{t} \Delta_{i}(t).$$
(5)

Define the corresponding age-of-information (AoI) of the network of sensors at the monitor as

7

$$\overline{\Delta}^{\pi} = \frac{1}{n} E \left[\sum_{i=1}^{n} \overline{\Delta}_{i}^{\pi} \right].$$
(6)

We will restrict ourselves to policies that don't use any knowledge of the future when making a decision. Let the set of such policies be Π . We would like to find a policy $\pi^* \in \Pi$ that minimizes the AoI at the monitor. We want to find

$$\pi^* = \underset{\pi \in \Pi}{\arg\min} \overline{\Delta}^{\pi}.$$
 (7)

To simplify notation, we skip the explicit mention of π .

III. AVERAGE AGE OF A SENSOR

We will derive the expression for the average age $\overline{\Delta}_i^{\pi}$ of sensor *i* at the monitor. Let $b_{i,k}, k \ge 1$, be the time the monitor receives the k^{th} such transmission from the gateway that resets the age of sensor *i* at the monitor. It is the k^{th} transmission that contains a newly polled status update from sensor *i*. Let

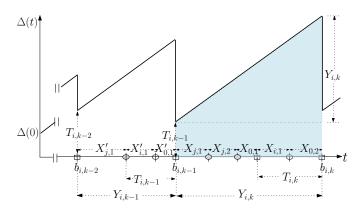


Fig. 2: Sample function of age of sensor i at the monitor. The empty circles are time instants when a fresh update from i was received by the gateway. The filled circles correspond to the same for another sensor j. The empty squares are when the monitor receives a transmission from the gateway.

 $Y_{i,k}$ be the time between the k - 1th and kth such reset of age of i at the monitor. We have $Y_{i,k} = b_{i,k} - b_{i,k-1}$.

Let $\kappa_{i,k}$ be the time of most recent polling of sensor *i* before $b_{i,k}$. This polling time will lie in the interval $(b_{i,k-1}, b_{i,k})$. Let $T_{i,k} = b_{i,k} - \kappa_{i,k}$. $T_{i,k}$ is the age of the update from the sensor *i* when it is received by the monitor at $b_{i,k}$. The age $\Delta_i(t)$ resets to $T_{i,k}$ at $t = b_{i,k}$. We have $\Delta_i(b_{i,k}) = T_{i,k}$.

As illustrated in Figure 2, the area under the sample function $\Delta_i(t)$ can be written as a sum of areas under the function over the intervals $(b_{i,k-1}, b_{i,k}), k \ge 1$. The area in a given interval $(b_{i,k-1}, b_{i,k})$ is simply $Q_{i,k} \triangleq Y_{i,k}T_{i,k-1} + Y_{i,k}^2/2$. Using this fact and Equation (5) we can write the average age $\overline{\Delta}_i$ as

$$\overline{\Delta}_{i} = \lim_{t \to \infty} \frac{k(t)}{t} \frac{1}{k(t)} \sum_{j=1}^{k(t)} \left[Y_{i,j} T_{i,j-1} + \frac{Y_{i,j}^{2}}{2} \right]$$

where k(t) is the number of such areas that span the interval (0,t). Assuming in the limit as $t \to \infty$, $\frac{k(t)}{t} \to 1/E[Y]$ and $(Q_{i,k}/k) \to E[Q]$, $Y_{i,j} \sim Y$ and $T_{i,j-1} \sim T$, we can write

$$\overline{\Delta}_i = \frac{1}{E[Y]} \left[E[YT] + \frac{E[Y^2]}{2} \right]. \tag{8}$$

Now consider the packet transmissions that constitute the intervals $T_{i,k-1}$ and $Y_{i,k}$. See Figure 2 for an illustration. The interval $T_{i,k-1}$ begins with the sensor *i* being polled by the gateway and ends with the gateway transmitting to the monitor. Therefore, the interval contains exactly one transmission of length distributed as f_{X_i} and one distributed as f_{X_0} . It may contain zero or more transmissions by sensors other than *i*. The interval $Y_{i,k}$ must contain at least one transmission by sensor *i* and at least one to the monitor. It can contain zero or more of the other sensors.

Let $s_{j,k}$ be the number of transmissions by sensor $1 \le j \le n$ in the interval $(b_{i,k-1}, b_{i,k})$ of length $Y_{i,k}$. We have $s_{i,k} \ge 1$ and $s_{j,k} \ge 0$ for $j \ne i$. Let $s_{0,k}$ be the number of transmissions to the monitor. Similarly, let $s'_{j,k}$ and $s'_{0,k}$ respectively be the number of transmissions by sensor j and by the gateway to the monitor, over the interval $T_{i,k-1}$. We have, $s'_{j,k} \ge 0$ for $j \ne i$, $s'_{i,k} = 1$, and $s'_{0,k} = 1$. Let $X_{j,l}$ and $X'_{j,l}$, $1 \le j \le n, l \ge 0$, be

the lengths of the l^{th} transmissions of sensor j in the intervals $Y_{i,k}$ and $T_{i,k-1}$, respectively. Similarly, define $X_{0,l}$ and $X'_{0,l}$ for transmissions to the monitor. We can write

$$Y_{i,k} = \sum_{j=1}^{n} \sum_{l=1}^{s_{j,k}} X_{j,l} + \sum_{l=1}^{s_{0,k}} X_{0,l},$$
$$T_{i,k-1} = X'_{i,1} + X'_{0,1} + \sum_{\substack{j \neq i \\ j \geq 1}} \sum_{l=1}^{s'_{j,k}} X'_{j,l}.$$
(9)

Observe that increasing the frequency of transmissions to the monitor for a given polling schedule of sensors by the gateway will on an average reduce the age of an update that is received by the monitor. This is because the average time between polling a sensor and sending its update to the monitor will reduce. On an average $T_{i,k}$ will be smaller. However, more frequent transmissions to the monitor will mean more transmissions to the monitor that don't have the latest polled update of a sensor. On an average one would expect a larger $Y_{i,k}$, which is undesirable for a small sensor age at the monitor. Next, we will derive a policy that captures this trade-off between the intervals T and Y.

IV. POLL-S THEN SEND TO MONITOR

We will consider the set $M^{(s)}$ of policies, parameterized by $1 \le s \le n$, in which the gateway transmits polled sensor updates to the monitor every time after a fixed number s of sensors (not necessarily unique) have been polled by it. Next we state the optimal method of polling the sensors, for given $s \ge 1$, for when all the sensors have identical and independent transmission times, before transmitting to the monitor.

Theorem 1. Assume the transmission times of all sensors are iid. We have $X_i \sim f_X(x), 1 \leq i \leq n$. Transmissions to the monitor are independent and distributed as $f_{X_0}(x)$. For any given $s \geq 1$, at a decision instant t at which the policy must poll a sensor, polling a sensor i whose age $\Delta'_i(t)$ at the gateway is the largest, achieves the minimum AoI (6) among the policies in the set $M^{(s)}$.

Proof is in the appendix.

Corollary 1.1. Given sensor transmission times are iid, a policy $\mu \in M^{(s)}$ that polls a sensor *i* that has the largest age $\Delta'_i(t)$ must poll all other sensors exactly once before it polls the sensor *i* again.

We skip the proof. However, it follows from (13) in Lemma 2. We will now calculate the average age (5) of sensor *i* when an optimal policy $\mu \in M^{(s)}$ is used for any given $s \ge 1$. To do so, we must calculate $E[Y_{i,k}]$, $E[Y_{i,k}T_{i,k-1}]$, and $E[Y_{i,k}^2]$. Note that there can be $0 \le x \le s - 1$ other sensors that are polled after sensor *i* is polled and before the polled updates are transmitted to the monitor. To calculate the expected values above, we will first calculate the conditional expectations conditioned on the knowledge of *x*.

Suppose x sensors were polled after sensor i and before sending the polled updates to the monitor that are received at $b_{i,k-1}$. Given Corollary 1.1, after the transmission to the monitor, we will have n-x-1 other sensors that will be polled before sensor i is polled again. Including the transmission of sensor i, we will have a total of n-x sensor transmissions. However, since we must transmit to the monitor after every s sensor transmissions, the n-x sensor transmissions will see $l \triangleq \lceil \frac{n-x}{s} \rceil$ ($\lceil x \rceil$ is the ceiling function) transmissions to the gateway, where the last of these transmissions is when the new update from i will be sent to the gateway and will be received by the gateway at $b_{i,k}$. The total number of sensors that will be polled in the interval $(b_{i,k-1}, b_{i,k})$ of length $T_{i,k}$ is therefore ls. The interval $T_{i,k-1}$ has x+1 sensor transmissions and 1 to the monitor. As the sensors have iid transmission times, one would expect x to take values from the set $\{0, 1, \ldots, s-1\}$ with equal probability. Averaging over x gives

$$E[Y_{i,k}] = \frac{2n-s+1}{2s} (s E[X] + E[X_0]),$$
(10a)

$$E[Y_{i,k}] = \frac{2s}{2s} (s \operatorname{Var}[X] + \operatorname{Var}[X_0]) + \frac{2s^2 - 3s - 6ns + 6n^2 + 6n + 1}{6s^2} (s \operatorname{E}[X] + \operatorname{E}[X_0])^2, \quad (10b)$$

$$E[Y_{i,k}T_{i,k-1}] = \frac{9ns - 5s^2 + 3n + 3s + 2}{6s} E[X] E[X_0] + \frac{2n - s + 1}{2s} (E[X_0])^2 + \frac{3ns^2 - 2s^3 + 3ns + 2s}{6} (E[X])^2.$$
(10c)

Substituting these in (6) gives us the AoI for a policy that polls a sensor with the maximum age first (MAF) and has the gateway transmit to the monitor after polling exactly *s* sensors. The AoI is a function of *s*. Let $s = s^*$ minimize the AoI. We will refer to the resulting policy as s^*MAF .

Heterogeneous Transmission Lengths: We consider the case when the sensors have transmission lengths that like before are independent of each other but may have non-identical distributions. We restrict ourselves to policies in the set $M^{(s)}$. We consider a policy that polls a sensor that minimizes the expected change in the average age that results from the sensor's transmission. Suppose a sensor *i* is polled at time *t*. The expected change in the average age at the gateway of each of the other sensors is $E[X_i] - \Delta'_i(t)$. The change in age averaged over sensors is $\frac{n E[X_i] - \Delta'_i(t)}{n}$.

The policy polls sensor i^* where

$$i^* = \arg\min_i \mathbf{E}[X_i] - \Delta'_i(t)/n.$$
(11)

Note that in case of homogeneous transmission costs the above policy polls the sensor with the maximum age first.

V. EVALUATION AND CONCLUSIONS

We will conclude with a few observations that explain the behavior of the proposed policy. Figure 3a shows s^* as a function of the number n of sensors in the network. Sensor transmission times were uniform distributed over (0, 10). The transmission times to the monitor were assumed to be uniformly distributed over $(0, 10\eta)$. For every selection of η in

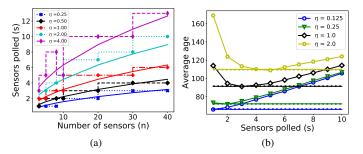


Fig. 3: (a) s^* (step function), as η and n vary, compared with $\sqrt{\eta n}$ (smooth lines). (b) Age as a function of s for n = 10. The ages obtained (flat lines) when using s^* and $s = \text{round}(\sqrt{\eta n})$ are shown.

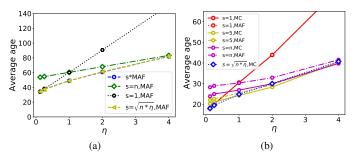


Fig. 4: Average age obtained for n = 10 sensors: (a) iid sensor transmission times (b) non-identical transmission times

the figure, we compare s^* (step function) with an approximate selection $\hat{s*} = \sqrt{n\eta}$ (smooth curves). Turns out that the approximation captures well how s^* changes with n and η . This holds true for various other selections of means and variances of transmissions by sensors and to the monitor. This approximation can be obtained by making (overly) simplifying assumptions. Nevertheless, it seems to suggest that as the number of sensors increases, everything else held constant, we want to transmit to the monitor more often. Interestingly, this number increases as \sqrt{n} .

Figure 3b shows how age varies as a function of s for a network of n = 10 sensors. Sensors are polled using a maximum age first (MAF) policy. We show this for different η . We also show age (flat lines) obtained on using s^* and $s = \operatorname{round}(\sqrt{\eta n})$. Note that these two give very close to the same average age.

Figure 4a compares the choice of s^* with other sub-optimal choices. Not surprisingly, s^* does much better than the choices of s = 1 and s = n = 10. However, also note that $s = \text{round}(\sqrt{\eta n})$ does almost as well as s^* .

We conclude with Figure 4b that compares the min cost policy (11) with the MAF policy for different selections of s. Unlike other figures, here the sensors have transmission times that are uniformly distributed with means μ_i picked uniformly and randomly from (0, 10). The transmission to the monitor is uniformly distributed over $(0, \eta \frac{2}{n} \sum_{i} \mu_i)$. Note that MAF does worse than the min cost policy. Finally, observe that $s = \sqrt{n\eta}$ works very well for all η .

REFERENCES

- I. Kadota, A. Sinha, E. Uysal-Biyikoglu, R. Singh, and E. Modiano, "Scheduling policies for minimizing age of information in broadcast wireless networks," *CoRR*, vol. abs/1801.01803, 2018. [Online]. Available: http://arxiv.org/abs/1801.01803
- [2] Y. Hsu, E. Modiano, and L. Duan, "Scheduling algorithms for minimizing age of information in wireless broadcast networks with random arrivals," *CoRR*, vol. abs/1712.07419, 2017. [Online]. Available: http://arxiv.org/abs/1712.07419
- [3] Y.-P. Hsu, E. Modiano, and L. Duan, "Scheduling Algorithms for Minimizing Age of Information in Wireless Broadcast Networks with Random Arrivals: The No-Buffer Case," *arXiv e-prints*, p. arXiv:1712.07419, Dec. 2017.
- [4] Q. He, D. Yuan, and A. Ephremides, "On optimal link scheduling with min-max peak age of information in wireless systems," in 2016 IEEE International Conference on Communications (ICC), May 2016, pp. 1–7.
- [5] —, "Optimizing freshness of information: On minimum age link scheduling in wireless systems," in 2016 14th International Symposium on Modeling and Optimization in Mobile, Ad Hoc, and Wireless Networks (WiOpt), May 2016, pp. 1–8.
- [6] A. M. Bedewy, Y. Sun, S. Kompella, and N. B. Shroff, "Age-optimal Sampling and Transmission Scheduling in Multi-Source Systems," *arXiv e-prints*, p. arXiv:1812.09463, Dec. 2018.
- [7] J. Zhong, R. D. Yates, and E. Soljanin, "Two freshness metrics for local cache refresh," in 2018 IEEE International Symposium on Information Theory (ISIT), June 2018, pp. 1924–1928.
- [8] J. Liu, X. Wang, B. Bai, and H. Dai, "Age-optimal trajectory planning for uav-assisted data collection," *CoRR*, vol. abs/1804.09356, 2018. [Online]. Available: http://arxiv.org/abs/1804.09356
- [9] M. Shaked and J. G. Shanthikumar, *Stochastic orders*. Springer Science & Business Media, 2007.

APPENDIX A PROOF OF THEOREM 1

We will broadly follow the outline of the proof of Theorem 3.2 in [6]. Let $\mu \in M^{(s)}$ be a policy, which at a decision instant at which a sensor must be polled, always a polls a sensor that has the maximum age first. Let π be any policy in the set of policies $M^{(s)}$. A policy influences the age vectors at the gateway and the monitor.

We will use [i] to refer to the i^{th} largest age. Let $\widehat{\Delta}_{\pi}(t) = [\Delta_{\pi,[1]}(t) \cdots \Delta_{\pi,[n]}(t)]$ and $\widehat{\Delta'}_{\pi}(t) = [\Delta'_{\pi,[1]}(t) \cdots \Delta'_{\pi,[n]}(t)]$ be the vectors, respectively of the ordered sensor ages at the monitor and the gateway, when using π . The corresponding age process is $\{(\widehat{\Delta}_{\pi}(t), \widehat{\Delta'}_{\pi}(t)), t \geq 0\}$. We will assume that $\widehat{\Delta}_{\pi}(0^{-}) = \widehat{\Delta'}_{\mu}(0^{-}) = \widehat{\Delta'}_{\mu}(0^{-})$. The following lemma compares the policies μ and π .

Lemma 1. Let $\widehat{\Delta}_{\pi}(0^{-}) = \widehat{\Delta}'_{\pi}(0^{-}) = \widehat{\Delta}_{\mu}(0^{-}) = \widehat{\Delta}'_{\mu}(0^{-})$ for all policies $\pi \in M^{(s)}$. We will also assume that both the policies begin at t = 0 by either first polling a sensor or having the gateway transmit to the monitor. For any given s, we have $\{\widehat{\Delta}_{\mu}(t), t \geq 0\} \leq_{st} \{\widehat{\Delta}_{\pi}(t), t \geq 0\}$.

As in [6], we define coupled processes $\widetilde{\Delta'}_{\pi}(t)$ and $\widetilde{\Delta'}_{\mu}(t)$ that are governed by the stochastic laws of, respectively, the processes $\widehat{\Delta'}_{\pi}(t)$ and $\widehat{\Delta'}_{\mu}(t)$. They are coupled in that they observe the same randomly drawn sample of transmission times at every decision time instant. The processes can be coupled because sensor transmission times are iid, independent of the transmission time to the monitor, and because both

the policies π and μ must have the gateway transmit to the monitor after polling exactly *s* sensors. Finally, note that we assume that both policies choose either to poll a sensor (of their choice) or to have the gateway transmit to the monitor at time t = 0. Also define $\widetilde{\Delta}_{\pi}(t)$ and $\widetilde{\Delta}_{\mu}(t)$, which are the age processes at the monitor corresponding to, respectively, $\widetilde{\Delta}'_{\pi}(t)$ and $\widetilde{\Delta}'_{\mu}(t)$.

To prove lemma 1 it is sufficient [6] to show that

$$P[\widetilde{\Delta}_{\mu}(t) \le \widetilde{\Delta}_{\pi}(t), t \ge 0] = 1.$$
(12)

We will need the following lemma to show the above.

Lemma 2. Consider a certain time t at which the policies must choose an action. Note that for the coupled processes the decision making times coincide. Let t' be the time when the transmission due to the decision completes. If $\widetilde{\Delta'}_{\mu,[i]}(t) \leq \widetilde{\Delta'}_{\pi,[i]}(t)$ for $1 \leq i \leq n$, then $\widetilde{\Delta'}_{\mu,[i]}(t') \leq \widetilde{\Delta'}_{\pi,[i]}(t')$.

Proof. Note that, given the coupled processes, both policies must either choose to poll a sensor or to send to the monitor at t. First consider the case that they choose to poll.

Let the resulting transmission time be z. For the policy μ , which polls the sensor with the maximum age,

$$\Delta'_{\mu,[n]}(t') = z, \tag{13a}$$

$$\widetilde{\Delta'}_{\mu,[i]}(t') = \widetilde{\Delta'}_{\mu,[i+1]}(t) + z, \ 1 \le i \le n-1.$$
(13b)

Suppose the policy π polls the sensor that has the j^{th} largest age at time t.

$$\widetilde{\Delta'}_{\pi,[n]}(t') = z, \tag{14a}$$

$$\widetilde{\Delta'}_{\pi,[i]}(t') = \widetilde{\Delta'}_{\pi,[i]}(t) + z, \ 1 \le i \le j - 1,$$
(14b)

$$\widetilde{\Delta'}_{\pi,[i]}(t') = \widetilde{\Delta'}_{\pi,[i+1]}(t) + z, \ j \le i \le n-1.$$
(14c)

Since by assumption $\widetilde{\Delta'}_{\pi,[i]}(t) \geq \widetilde{\Delta'}_{\mu,[i]}(t)$, $\forall i$, and given that all sensors other than those polled see an increase in their age at the gateway by z, the above update of ages implies that $\widetilde{\Delta'}_{\pi,[i]}(t') \geq \widetilde{\Delta'}_{\mu,[i]}(t')$, for all i.

Instead, if the policies choose to send to the monitor, all ages increase by z. Age orderings at t are maintained at t'. This completes the proof of the lemma.

Proof of Lemma 1. Note that at times other than the instants when the monitor receives a transmission the ages at the monitor $\widetilde{\Delta}_{\mu,i}(t)$ and $\widetilde{\Delta}_{\pi,i}(t)$ increase in time with slope 1. These are reset to the corresponding gateway ages (see (4)) when the monitor receives a transmission from the gateway. Lemma 2 implies that at the end of all decision instants, given that the coupled processes $\widetilde{\Delta'}_{\pi}(t)$ and $\widetilde{\Delta'}_{\mu}(t)$ have the same age vectors at $t = 0^-$, $\widetilde{\Delta'}_{\mu,[i]}(t) \leq \widetilde{\Delta'}_{\pi,[i]}(t)$, for all *i*. Thus, on reset the ages at the monitor too satisfy $\widetilde{\Delta}_{\mu,[i]}(t) \leq \widetilde{\Delta}_{\pi,[i]}(t)$. This implies that (12) is true, which proves the lemma.

Proof of Theorem 1. Since the AoI (6) is the expectation of a non-decreasing functional of the age process $\{\widehat{\Delta}(t), t \ge 0\}$, Lemma 1 implies that the policy μ leads to the smallest AoI among policies $\pi \in M^{(s)}$ [9]. This proves the theorem. \Box