The inclusive production of charged pion pairs in proton-antiproton collisions

A. I. Ahmadov¹ *, C. Aydin² ^{\dagger}, and O. Uzun² ^{\ddagger}

¹ Department of Theoretical Physics, Baku State University,

Z. Khalilov st. 23, AZ-1148, Baku, Azerbaijan

² Department of Physics, Karadeniz Technical University, 61080, Trabzon, Turkey

(Dated: March 6, 2019)

Abstract

In this study, we have considered the contribution of the higher-twist (HT) effects of the subprocesses to inclusive pion pair production cross section in the high energy proton-antiproton collisions by using various pion distribution amplitudes (DAs) within the frozen coupling constant approach and compared them with the leading-twist contributions. The feature of the HT effects may help the theoretical interpretation of the future PANDA experiment. The dependencies of the HT contribution on the transverse momentum p_T , the center of mass energy \sqrt{s} , and the variable x_T are discussed numerically with special emphasis put on DAs. Moreover, the obtained analytical and numerical results for the differential cross section of the pion pair production are compared with the elastic backward scattering of the pion on the proton. We show that the main contribution to the inclusive cross section comes from the HT direct production process via gluon-gluon fusion. Also, it is strongly dependent on the pion DAs, momentum cut-off parameter Δp and $\langle q_T^2 \rangle$ which is the mean square of the intrinsic momentum of either initial parton.

PACS numbers: 12.38.-t, 13.60.Le, 14.40.Aq, 13.87.Fh

Keywords: higher-twist, pion distribution amplitude, renormalization scale

^{*} E-mail: ahmadovazar@yahoo.com

[†] E-mail: coskun@ktu.edu.tr

[‡] E-mail:oguzhan_deu@hotmail.com

I. INTRODUCTION

It is well - known that quantum chromodynamics (QCD) is the fundamental theory of strong interactions. QCD describes the strong interactions between quarks and gluons, also the structure and dynamics of hadrons at the amplitude level.

The hadronic distribution amplitude (DA) in terms of internal structure degrees of freedoms is important in QCD process predictions. Parton DAs are important ingredients in applying QCD to hard exclusive processes via the factorization theorem [1–3]. Understanding of the hadronic structure in terms of the fundamental degrees of freedom of QCD is one of the fascinating questions of the popular research area in physics. The important processes of the perturbative quantum chromodynamics (pQCD) are hadron pair production at large transverse momenta in hadron-hadron collisions. While parton distributions at leading-twist (LT) are basically relevant to the description to the accuracy of leading power and refer to parton configurations with the minimal number of constituents. However, the higher-twist (HT) distributions are more numerous and they are used to consider the various effects owing to parton virtuality, transverse momentum, and contributions from higher Fock states which are relevant to describe the power-suppressed corrections in the hard momentum. Braun *et al.* [4–6] recognized the important role of the LT and the HT parton distributions in hard exclusive process. The existing theoretical framework for the DA description is based on the conformal symmetry of the QCD Lagrangian for an exhaustive review [1–3, 7–10].

The main difficulty in making precise perturbative QCD predictions is the uncertainty in determining the renormalization scale μ of the running coupling $\alpha_s(\mu^2)$. In practical calculations, it is difficult to guess a simple physical scale of the order of a typical momentum transfer in the process. Then we need to vary this scale over a range Q/2, 2Q. In a common case, this problem for all orders was solved in Refs. [11, 12]. Evolution kernels are the main tools of the well-known evolution equations for the parton distribution in deep inelastic scattering processes and for the parton distribution amplitudes in hard exclusive reactions. The Dokshitzer-Gribov-Lipatov-Altarelli-Parisi (DGLAP) [13–16] equation describe the dependence of the parton distributions on the renormalization scale μ^2 . Until now, DGLAP evolution equations have been known as the most successful and major tools to study the structure functions of hadrons and ultimately structure of matter, ultra-high-energy cosmic rays. Also, the DGLAP equations describe the influence of the perturbative QCD corrections on the distribution functions that enter the parton model of deep inelastic scattering processes defined in the form as

$$\frac{d}{dln\mu^2}G_i(x,\mu^2) = \frac{\alpha_s(\mu^2)}{2\pi} \int_x^1 \frac{dy}{y} G_i(y,\mu^2) P_{qq}(\frac{x}{y}).$$
(1.1)

From Eq. (1.1), we obtain an integrodifferential equation in the logarithm of the virtuality

$$\frac{d}{dln\mu^2} x G(x,\mu^2) = \frac{\alpha_s}{2\pi} \int_x^1 dy \left[\sum_f P_{gq}(\frac{x}{y}) \left(\frac{x}{y} q_f(\frac{x}{y},\mu^2) + \frac{x}{y} \bar{q}_f(\frac{x}{y},\mu^2) \right) + P_{gg}(\frac{x}{y}) \frac{x}{y} G(\frac{x}{y},\mu^2) \right].$$
(1.2)

Analogously, one finds for the quark and antiquark distributions as

$$\frac{d}{dln\mu^2} xq_f(x,\mu^2) = \frac{\alpha_s}{2\pi} \int_x^1 dy \left[P_{qq}(\frac{x}{y}) \frac{x}{y} q_f(\frac{x}{y},\mu^2) + P_{qg}(\frac{x}{y}) \frac{x}{y} G(\frac{x}{y},\mu^2) \right],$$
(1.3)

$$\frac{d}{dln\mu^2} x \bar{q}_f(x,\mu^2) = \frac{\alpha_s}{2\pi} \int_x^1 dy \left[P_{qq}(\frac{x}{y}) \frac{x}{y} \bar{q}_f(\frac{x}{y},\mu^2) + P_{qg}(\frac{x}{y}) \frac{x}{y} G(\frac{x}{y},\mu^2) \right].$$
(1.4)

Here $P_{qq}(\frac{x}{y})$ and $P_{qg}(\frac{x}{y})$ are known as DGLAP splitting functions. These differential equations describe to leading-logarithmic accuracy the change in the parton distribution functions when changing μ^2 . They are a significant example of what one calls evolution equations in quantum field theory. Solving them results to the resummation of all the leading-order collinear QCD corrections to deep inelastic scattering processes. Equivalently, the DGLAP equations can be regarded as renormalization-group equations, which renormalize the parton densities with respect to the scale μ^2 . The DGLAP equation. It allows one to explain the phenomenon of the scaling violation of the proton structure function.

The dependence of the DA on the factorization scale μ_F^2 is handled by the Efremov-Radyushkin-Brodsky-Lepage (ERBL) evolution equation [1–3] which is defined the following form

$$\frac{\partial \Phi(x,\mu_F^2)}{\partial ln\mu_F^2} = \int dy V(x,y,\alpha_s(\mu_F^2))\Phi(y,\mu_F^2).$$
(1.5)

The evolution kernel $V(x, y, \alpha_s(\mu_F^2))$ is calculable in perturbation theory

$$V(x, y, \alpha_s(\mu_F^2)) = \frac{\alpha_s(\mu_F^2)}{\pi} V_1(x, y) + \left(\frac{\alpha_s(\mu_F^2)}{\pi}\right)^2 V_2(x, y)$$
(1.6)

The one-loop evolution kernel V_0 was introduced in Refs. [1, 7], an analogous expression for V_2 at the two-loop level was derived in Refs. [17–20]. It should be noted that the HT refers

to contributions suppressed by powers of large momentum with respect to the leading-twist. The leading-twist (LT) is a standard processes of the pQCD within the collinear factorization where hadrons are produced through fragmentation processes. However, HT processes are taken usually as direct hadron production, where the hadron is produced directly in the hard subprocess rather than by quark/gluon fragmentation. Higher-twist dynamics at the hadron production in hadron-hadron collisions is widely studied in Ref. [21].

In Refs. [22, 23], it is showed that hard-scattering factorization is disrupted in the production of high- p_T hadrons in the case of the hadrons being back-to-back by using k_T factorization. It is worthy noted that perturbative QCD factorization formulas are modified at leading twist by initial and final state corrections. The explicit counterexample was provided for the single-spin asymmetry with one beam transversely polarized as well.

The calculation and analysis the contribution of the HT effects to cross section on the dependence of the pion DA in inclusive pion pair production at $p\bar{p}$ collision within the frozen coupling constant (FCC) approach are important and interesting research problems. Therefore, HT effects in QCD have been predicted and computed in the last 40 years by many researchers for various phenomenas [24–39]. Meson pair production in photon-photon, nucleon-nucleon, and proton-antiproton collisions have been studied from high to low energies during the last few years, applying different approaches such as HT mechanism, central exclusive production mechanism, effective meson theory, and standard pQCD [40–47].

Precision experimental studies of meson pair production in proton-antiproton collisions at low energies are proposed in the experiment named PANDA [48]. The PANDA scientific program use 1.5 - 15 GeV energy range for interactions between protons and antiprotons where this energy lies near the pion production threshold. This program include several measurements and it addresses fundamental questions of QCD by obtaining the detailed analysies of all possible mechanisms of meson pair production [49]. In this study, we examine the contribution of the HT effects to inclusive charged pion pair production at proton-antiproton collisions by using different pion DAs obtained within holographic and perturbative QCD which can be helpful for an explanation of the PANDA experiment. We have also given theoretical predictions of the inclusive charged pion pair production in $p\bar{p}$ collisions by accounting for the leading order diagrams in partonic cross sections.

The physical information of the inclusive pion pair production can be obtained efficiently in the pQCD and it is, hence, possible to compare directly with the experimental data. The corresponding hard-scattering subprocesses occur via three different mechanisms. The first one is the direct production of charged pion pairs which are produced directly at the hard-scattering subprocess (see Fig.1). The second one is the semidirect production of charged pion pairs in which one pion is produced from jet fragmentation (see Fig. 2). Finally, the last one is the double jet production and fragmentation where both pions are produced from fragmentation of the final quarks or gluons. The first two mechanisms are HT contributions and the last is the LT contribution. Therefore, we must systematically compare these different mechanisms. We use the frozen coupling constant (FCC) approach during numerical evaluation in all calculations. In order to obtain an accurate value of the ratio (HT/LT), we need to use the fact that prompt pions appear "non-accompanied" by any other hadron, while this is not valid for the general case in which particles are resulting from the jet fragmentation. That criterion of "non-accompaniment" into the general formalize a momentum cut-off parameter Δp is considered in calculation [50].

The rest of the paper is organized as follows: In Sec.II, a brief review for the formalism used for the calculation of the HT contribution to cross section and some formulas for the HT cross section of the process $p\bar{p} \to \pi^+\pi^- X$ is given. In Sec. III, some formulas for LT cross sections for pion pairs production are provided. In Sec. IV, we present a comparison of the HT charged pion pair production $p\bar{p} \to \pi^+\pi^-$ cross section with elastic $\pi^{\pm}p \to \pi^{\pm}p$ cross section, and the numerical results for the cross section and the discussion of the dependence on the cross section on the pion DA are provided in Sec. V. Finally, the concluding remarks are stated in Sec. VI.

II. HIGHER-TWIST CONTRIBUTION TO INCLUSIVE DIRECT PION PAIR PRODUCTION CROSS SECTION

The inclusive production of charged pion pair with large transverse momenta ($p_T > 1$ GeV/c) in opposite hemispheres, essentially back-to-back in the center - of - mass system of the incoming hadrons is considered in this study. This mechanism had been already analyzed in [50] for the case of the two particle back-to-back cross - section reflecting the p_T -dependence of the hard scattering subprocesses undisturbed by the internal momenta of the constituents. There are many other studies in the literature about physical properties of FCC [51–64]. In numerically, calculating the HT cross section (within FCC approach for

the square of the transfer momentum of the hard gluon) and LT cross section we can use the following values as

$$Q^{2} = \begin{cases} \frac{1}{2}p_{T}^{2}, & \text{for direct HT contribution} \\ \frac{1}{2}\frac{p_{T}^{2}}{\sqrt{z}}, & \text{for semi-direct HT contribution} \\ \frac{1}{2}\frac{p_{T}^{2}}{\sqrt{zz^{2}}}, & \text{for LT contribution.} \end{cases}$$
(2.1)

Using the fact that prompt pions are non-accompanied by any other hadron, the ratio contributions of HT and LT can be calculated accurately. However, this is not valid for the general case in which particles are occurring from the jets fragmentation. This criterion can be incorporated into the general formulas via a momentum cut-off parameter Δp [29]. The details of analytical calculations on HT and LT contributions will be given in the following subsections. The leading order HT Feynman subdiagrams for the inclusive direct pion pair production in the proton-antiproton collision $p\bar{p} \to \pi^+\pi^- X$ are taken as $gg \to \pi^+\pi^-$ and

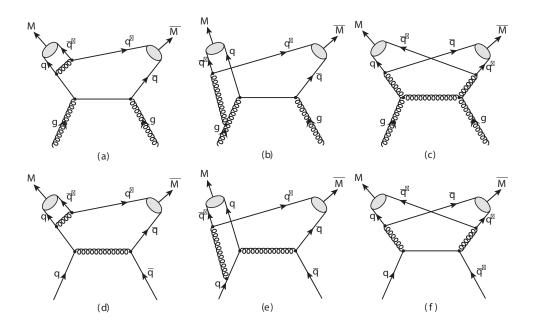


FIG. 1: QCD Feynman diagrams of the partonic process $gg \to M\bar{M}$ and $q\bar{q} \to M\bar{M}$ for direct meson pair production at leading order.

 $q\bar{q} \to \pi^+\pi^-$ (where q is either u or d quarks) which contributes to the main process (see Fig. 1). Semi-direct pion pair productions in the same process are shown in Fig. 2. The amplitude for this subprocess can be obtained by using the Brodsky-Lepage formula [7]

$$M(\hat{s},\hat{t}) = \int_0^1 dx_1 \int_0^1 dx_2 \delta(1-x_1-x_2) \Phi_M(x_1,x_2,Q^2) T_H(x_1,x_2;Q^2,\mu_R^2,\mu_F^2), \qquad (2.2)$$

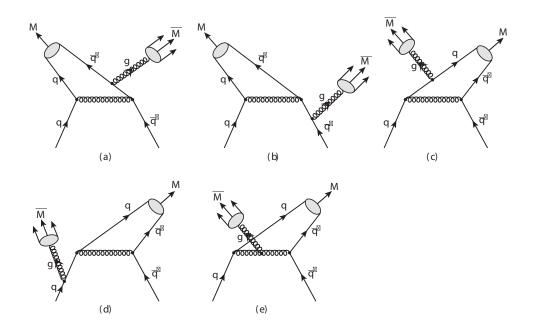


FIG. 2: QCD Feynman diagrams of the partonic process $q\bar{q} \rightarrow M\bar{M}$ for semi-direct meson pair production at leading level.

where T_H is the sum of the graphs contributing to the hard-scattering part of the subprocess. At the leading order of pQCD calculations, the hard scattering amplitude $T_H(x_1, x_2; Q^2, \mu_R^2, \mu_F^2)$ does not depend on the factorization scale μ_F^2 , but strongly depends on μ_R^2 . However, the scales μ_F^2 and μ_R^2 are independent of each other.

In principle, all measurable quantities in QCD should be invariant under any choice of renormalization scale and scheme. It is clear that the use of different scales and schemes may lead to different theoretical predictions. Therefore, the constructive mathematical tool for defining QCD is a choice of the renormalization scale which makes scheme independent results at all fixed order in running coupling constant α_s . For direct pion pair production, the subprocesses are taken as $gg \to \pi^+\pi^-$, $u\bar{u} \to \pi^+\pi^-$ and $d\bar{d} \to \pi^+\pi^-$. However, for the semi-direct pion pair production the subprocesses are $q\bar{q} \to \pi g$, $qg \to \pi q'$ and $\bar{q}g \to \pi \bar{q}'$. In the processes $q\bar{q} \to \pi g$, the final gluon is $qg \to \pi q'$, the final quark is $\bar{q}g \to \pi \bar{q}'$, and the final antiquark is taken as a fragmentation of the pion. Here, q, \bar{q} and g are the constituent of the initial target proton and anti-proton. It should be noted that, each $q\bar{q}$ pair is collinear and has the appropriate color, spin, and flavor content projected out to form the parent pion. The production of the pair of pion or jets in the large transverse momentum is available at the high energy, especially at the CERN Large Hadron Collider. In the direct pion pair production case, the hadronic pion is the final product of the hard-scattering processes. But in the final state of the semi-direct pion pair production, one of the hadronic gluon or jets are fragmented to a pion. Dynamical properties of the jet are close to the parent parton which are carried by one of part of the four-momentum of the parent parton. In order to explain parton level kinematics, we use the pion pair production process considered in [65].

The parton-level differential cross sections for the direct pion pair production are obtained as

$$\frac{d\sigma}{d\cos\theta}(gg \to \pi^+\pi^-) = \frac{256\pi^3\alpha_s^4 f_\pi^4}{23328} \left[\int_0^1 \frac{\Phi_\pi(x,Q^2)dx}{x(1-x)}\right]^2 \left[\int_0^1 dx \int_0^1 dy \frac{\Phi_\pi(x,Q^2)\Phi_\pi(y,Q^2)}{x(1-x)y(1-y)} \cdot \frac{x(1-x)+y(1-y)}{xy+(1-x)(1-y)}\right]^2, (2.3)$$

$$\begin{aligned} \frac{d\sigma}{d\cos\theta} (q\overline{q} \to \pi^+\pi^-) &= \\ \frac{256\pi^3 \alpha_s^4 f_\pi^4}{139968} \bigg[\int_0^1 \frac{\Phi_\pi(x,Q^2)dx}{x(1-x)} \bigg]^2 \bigg[\int_0^1 dx \int_0^1 dy \frac{\Phi_\pi(x,Q^2)\Phi_\pi(y,Q^2)}{x(1-x)y(1-y)} \cdot \frac{x(1-x)+y(1-y)}{xy+(1-x)(1-y)} \bigg]^2 \\ \cdot [7 - 16xy - \frac{1}{xy+(1-x)(1-y)} [2x(1-2y(x+y)) - 4x^2 + 4xy]]. (2.4) \end{aligned}$$

Similarly, for the semi-direct pion pair production case which corresponds to the Feynman diagrams in Fig. 2, the hard collisions subprocesses are taken in three different ways as,

- 1. $q\bar{q'} \to \pi^+(\pi^-)g$, where the gluon is fragmented to a pion $(g \to \pi^-(\pi^+))$,
- 2. $qg \to \pi^{\pm}q'$, where quark is fragmented to pion $(q' \to \pi^{\mp})$,
- 3. $\bar{q}g \to \pi^{\pm}\bar{q}', \ (\bar{q}' \to \pi^{\mp})$, where the antiquark is fragmented to a pion.

The corresponding differential cross sections of the subprocesses are defined for these cases as

$$\frac{d\sigma}{d\cos\theta}(q\overline{q'} \to \pi^{\pm}g) = \frac{128\pi^2 \alpha_s^3 f_{\pi}^2}{729\hat{s}^2} \left[\int_0^1 \frac{\Phi_{\pi}(x,Q^2)dx}{x(1-x)} \right]^2,$$
(2.5)

$$\frac{d\sigma}{d\cos\theta}(qg \to \pi^{\pm}q') = \frac{80\pi^2 \alpha_s^3 f_{\pi}^2}{3888\hat{s}^2} \left[\int_0^1 \frac{\Phi_{\pi}(x,Q^2)dx}{x(1-x)} \right]^2,$$
(2.6)

$$\frac{d\sigma}{d\cos\theta}(\bar{q}g \to \pi^{\pm}\bar{q}') = \frac{80\pi^2 \alpha_s^3 f_{\pi}^2}{3888\hat{s}^2} \left[\int_0^1 \frac{\Phi_{\pi}(x,Q^2)dx}{x(1-x)} \right]^2,$$
(2.7)

respectively. The main goals of this study are the calculation and also, if possible, extraction of the contributions HT effects to the cross section by the FCC approach using different pion DAs. For the calculation of the cross section, we need to apply the factorization formula which was predicted by Gunion and Petersson [66, 67]. In this approach a differential cross section of the process $p\bar{p} \to \pi^+\pi^- X$ is defined as

$$\Sigma_{\pi^{+}\pi^{-}} = E_{C}E_{D}\frac{d\sigma}{d^{3}p_{C}d^{3}p_{D}} =$$

$$= \frac{1}{\pi^{2}s < q_{T}^{2} >} \int_{z_{min}}^{1} \frac{dz}{z^{2}} \int_{z_{min}}^{1} \frac{dz'}{z'^{2}}F(z,z')G_{q_{1}/p_{1}}(x_{1},Q^{2})G_{q_{2}/p_{2}}(x_{2},Q^{2}) \times$$

$$\times \frac{d\sigma}{dcos\theta}(q\bar{q}(gg) \to \pi^{+}\pi^{-})D_{M/C}(z,Q^{2})D_{\bar{M}/D}(z',Q^{2}), \qquad (2.8)$$

where s is the center-of-mass energy squared of main process, $\langle q_T^2 \rangle$ is the mean square of the intrinsic momentum of either initial parton $q_1, q_2, G_{q_1/p_1}$ and G_{q_2/p_2} are the universal PDFs for the partons q_1, q_2 in the proton and antiproton p_1, p_2 , respectively. They depend on the longitudinal momentum fractions of the two partons in the case when final jets are fragmenting to pion pair $x_1 = x_2 = 2p_T/\sqrt{zz's}$ and on the scale parameter Q^2 of the central collision process. $d\sigma/dcos\theta$ is the differential cross section of the process and θ is the scattering angle. In the main process, both pions are emitted at 90° in the center-of-mass frame. For the dependence of the symmetric pair production cross section $E_C E_D \frac{d\sigma}{d^3 p_D d^3 p_D}$ at 90° of the transverse momentum, we take into account $p_T = p_{T_C} = -p_{T_D}, y_C = y_D = 0$, $\varphi_C = 0$ and $\varphi_D = \pi$.

The longitudinal momentum fractions of partons are defined in this form:

$$x_1 = -\frac{1}{2}(x_{T_1}e^{y_1} + x_{T_2}e^{y_2}), \qquad (2.9)$$

$$x_2 = -\frac{1}{2}(x_{T_1}e^{-y_1} + x_{T_2}e^{-y_2}), \qquad (2.10)$$

in which y_1 , y_2 are the rapidities of the final particles.

For the calculation of the HT cross sections in the case of direct pion pair production, we assume in Eq.(2.8) that $M = \pi^+$, $C = \pi^+$ and $\overline{M} = \pi^-$, $D = \pi^-$. Therefore instead of fragmentation functions (FFs) $D_{M/C}(z, Q^2)$ and $D_{\overline{M}/D}(z', Q^2)$, we make the substitutions $D_{\pi^+/\pi^+}(z, Q^2) = \delta(1-z)$ and $D_{\pi^-/\pi^-}(z', Q^2) = \delta(1-z')$. But, for the HT cross section in the semi-direct pion pair production case, we take $M = \pi^+$, $C = \pi^+$, then we make the substitutions $D_{\pi^+/\pi^+}(z, Q^2) = \delta(1-z)$. In the numerical calculations, the function fragmentation of the gluon and quark [68] into a pion have been used. The function F(z, z') called as the correlation function is defined as

$$F(z, z') = \frac{z + z'}{2\sqrt{zz'}} \exp\left[\frac{-(z - z')^2 p_T^2}{2z^2 z'^2 < q_T^2}\right].$$
(2.11)

In the LT subprocess, the pion is indirectly emitted from the quark with fractional momentum z. The minimum value of the momentum fraction of the final parton z_{min} is defined in this form:

$$z_{min} = \frac{p_T}{p_T + \Delta p}.\tag{2.12}$$

here Δp is a momentum cut-off parameter which describes the experimental upper limit for non-detection of one or more particles accompanying either pion detected. It is assumed that whenever this limit is exceeded, the corresponding event will be rejected.

III. LEADING-TWIST CONTRIBUTIONS TO INCLUSIVE CHARGED PION PAIR PRODUCTION CROSS SECTION

It is an important task to compare the HT corrections with LT contributions and to extract the HT corrections to the pion pair production cross section.

For the LT cross section for the production of pion pairs, we take the next subprocesses in which the final particles are fragmented to pion pairs as $q\bar{q} \rightarrow gg \ (g \rightarrow \pi^+, \ g \rightarrow \pi^-)$, $gg \rightarrow q\bar{q} \ (q \rightarrow \pi^+, \ \bar{q} \rightarrow \pi^-), \ qg \rightarrow qg \ (q \rightarrow \pi^+, \ g \rightarrow \pi^-), \ gg \rightarrow gg \ (g \rightarrow \pi^+, \ g \rightarrow \pi^-)$ and $q\bar{q} \rightarrow q\bar{q} \ (q \rightarrow \pi^+, \ \bar{q} \rightarrow \pi^-).$

The corresponding differential cross section of the LT subprocesses are written as [65]

$$\frac{d\sigma}{d\cos\theta}(q_1q_2 \to q_1q_2) = \frac{2\pi\alpha_s^2}{9\hat{s}}\left(\frac{u^2 + s^2}{t^2}\right),\tag{3.1}$$

$$\frac{d\sigma}{d\cos\theta}(q_1\overline{q}_2 \to q_1\overline{q}_2) = \frac{2\pi\alpha_s^2}{9\hat{s}}\left(\frac{u^2 + s^2}{t^2}\right),\tag{3.2}$$

$$\frac{d\sigma}{d\cos\theta}(q_1q_1 \to q_1q_1) = \frac{\pi\alpha_s^2}{2\hat{s}} \left(\frac{4}{9} \cdot \left(\frac{u^2 + s^2}{t^2} + \frac{s^2 + t^2}{u^2}\right) - \frac{8}{27} \cdot \frac{s^2}{ut}\right),\tag{3.3}$$

$$\frac{d\sigma}{d\cos\theta}(q_1\overline{q}_1 \to q_2\overline{q}_2) = \frac{2\pi\alpha_s^2}{9\hat{s}}\left(\frac{u^2 + t^2}{s^2}\right),\tag{3.4}$$

$$\frac{d\sigma}{d\cos\theta}(q_1\overline{q}_1 \to q_1\overline{q}_1) = \frac{\pi\alpha_s^2}{2\hat{s}} \left(\frac{4}{9} \cdot \left(\frac{u^2 + s^2}{t^2} + \frac{u^2 + t^2}{s^2}\right) - \frac{8}{27} \cdot \frac{u^2}{st}\right),\tag{3.5}$$

$$\frac{d\sigma}{d\cos\theta}(q\overline{q} \to gg) = \frac{\pi\alpha_s^2}{2\hat{s}} \left(\frac{32}{27} \cdot \frac{u^2 + t^2}{ut} - \frac{8}{3} \cdot \frac{u^2 + t^2}{s^2}\right),\tag{3.6}$$

$$\frac{d\sigma}{d\cos\theta}(gg \to q\overline{q}) = \frac{\pi\alpha_s^2}{2\hat{s}} \left(\frac{1}{6} \cdot \frac{u^2 + t^2}{ut} - \frac{3}{8} \cdot \frac{u^2 + t^2}{s^2}\right),\tag{3.7}$$

$$\frac{d\sigma}{d\cos\theta}(qg \to qg) = \frac{\pi\alpha_s^2}{2\hat{s}} \left(-\frac{4}{9} \cdot \frac{u^2 + s^2}{us} + \frac{u^2 + s^2}{t^2}\right),\tag{3.8}$$

$$\frac{d\sigma}{d\cos\theta}(gg \to gg) = \frac{\pi\alpha_s^2}{\hat{s}}\frac{9}{4}\left(3 - \frac{ut}{s^2} - \frac{us}{t^2} - \frac{st}{u^2}\right),\tag{3.9}$$

$$\frac{d\sigma}{d\cos\theta}(q_1q_1 \to q_2q_2) = \frac{2\pi\alpha_s^2}{9\hat{s}} \left(\frac{u^2 + t^2}{s^2}\right). \tag{3.10}$$

where subscripts 1 and 2 denote distinct flavors. The initial and final state colors and spins have been averaged and summed, respectively. Over the last few years, a great deal of progress has been made in the investigation of the properties of hadronic wave functions. The notion of distribution amplitudes refers to momentum fraction distributions of partons in the meson, in particular, the Fock state with a fixed number of components. For the minimal number of constituents, the distribution amplitude Φ is related to the Bethe-Salpeter wave function Φ_{BS} by

$$\Phi(x) \sim \int^{|k_{\perp}| < \mu} d^2 k_{\perp} \Phi_{BS}(x, k_{\perp}).$$
(3.11)

The standard approach to distribution amplitudes, which is due to Brodsky and Lepage [69], considers the hadron's parton decomposition in the infinite momentum frame. A conceptually different, but mathematically equivalent formalism is the light-cone quantization [70]. The meson distribution amplitudes play a key role in the hard-scattering QCD processes because they encapsulate the essential nonperturbative features of the meson's internal structure in terms of the parton's longitudinal momentum fractions x_i . Meson DAs have been extensively studied by using QCD sum rules. The original suggestion by Chernyak and Zhitnitsky of a "double-humped" wave function of the pion at a low scale, far from the asymptotic form, was based on an extraction of the first few moments from a standard QCD sum rule approach [71], in the Bakulev-Mikhailov-Stefanis(BMS) DA two non-trivial Gegenbauer coefficients a_2 and a_4 have been extracted from the CLEO data on the $\gamma\gamma^* \to \pi^0$ transition form factor in which the authors have used the QCD light-cone sum rules approach and have included in their analysis the next to leading order perturbative and twist-four corrections. Thus, in our numerical calculations, we used several choices, such as the asymptotic DAs predicted by pQCD evaluation, light-cone formalism, the lightfront quark model [1], the Vega-Schmidt-Branz-Gutsche-Lyubovitskij (VSBGL) DA [72], holographic meson DAs is obtained in the context of AdS/CFT ideas [73, 74] are studied considering two kinds of holographic soft-wall models, the Chernyak-Zhitnitsky(CZ) [71], and the BMS [75]:

$$\Phi_{asy}(x) = \sqrt{3} f_{\pi} x (1 - x), \qquad (3.12)$$

$$\Phi_{VSBGL}^{hol}(x) = \frac{A_1 k_1}{2\pi} \sqrt{x(1-x)} exp\left(-\frac{m^2}{2k_1^2 x(1-x)}\right),$$
(3.13)

$$\Phi^{hol}(x) = \frac{4}{\sqrt{3\pi}} f_{\pi} \sqrt{x(1-x)}, \qquad (3.14)$$

$$\Phi_{CZ}(x,\mu_0^2) = \Phi_{asy}(x) \left[C_0^{3/2}(2x-1) + \frac{2}{3}C_2^{3/2}(2x-1) \right], \qquad (3.15)$$

$$\Phi_{BMS}(x,\mu_0^2) = \Phi_{asy}(x) \left[C_0^{3/2}(2x-1) + 0.20C_2^{3/2}(2x-1) - 0.14C_4^{3/2}(2x-1) \right]. \quad (3.16)$$

The pion DA can be expanded over the eigenfunctions of the one-loop ERBL equation

$$\Phi_{\pi}(x,Q^2) = \Phi_{asy}(x) \left[1 + \sum_{n=2,4..}^{\infty} a_n(Q^2) C_n^{3/2}(2x-1) \right].$$
(3.17)

The evolution of the DA on the factorization scale Q^2 is handled by the functions $a_n(Q^2)$ as

$$a_n(Q^2) = a_n(\mu_0^2) \left[\frac{\alpha_s(Q^2)}{\alpha_s(\mu_0^2)} \right]^{\gamma_n/\beta_0},$$

$$\frac{\gamma_2}{\beta_0} = \frac{50}{81}, \quad \frac{\gamma_4}{\beta_0} = \frac{364}{405}, \quad n_f = 3.$$
(3.18)

In Eq.(3.18), γ_n 's are anomalous dimensions defined by the expression

$$\gamma_n = C_F \left[1 - \frac{2}{(n+1)(n+2)} + 4\sum_{j=2}^{n+1} \frac{1}{j} \right].$$
(3.19)

The Gegenbauer moments a_n can be determined by using the Gegenbauer polynomials orthogonality condition

$$\int_{-1}^{1} (1-\zeta^2) C_n^{3/2}(\zeta) C_{n'}^{3/2}(\zeta) d\zeta = \frac{\Gamma(n+3)\delta_{nn'}}{n!(n+3/2)}.$$
(3.20)

The Gegenbauer moments a_n are very practical in studying the DAs because they form the shape of the corresponding hadron wave function. Hereby, it can be possible to derive from theoretical models or extracted from the experimental data. Besides, these moments reveal, how much the DAs deviate from the asymptotic one. The strong coupling constant $\alpha_s(Q^2)$ at the one-loop approximation is given as

$$\alpha_s(Q^2) = \frac{4\pi}{\beta_0 ln(\frac{Q^2}{\Lambda^2})}.$$
(3.21)

where Λ is the QCD scale parameter, β_0 is the QCD beta function one-loop coefficients. It should be noted that the choice of renormalization scale in $\alpha_s(Q^2)$ is one of the main problems in QCD. In the numerical calculations, the hard gluon square momentum was used from Eq. (2.1). Notice that the pion DAs presented in Eqs. (3.12)-(3.16) constructed from theory and experiment strongly depend on the applied methods. However, the correct pion wave function is still an open problem in QCD.

IV. COMPARISON HIGHER-TWIST PION PAIR PRODUCTION CROSS SEC-TION $p\bar{p} \rightarrow \pi^+\pi^-$ WITH ELASTIC $\pi^{\pm}p \rightarrow \pi^{\pm}p$ CROSS SECTION

It would be important and interesting to compare the proton-antiproton annihilation process $p\bar{p} \to \pi^+\pi^-$ with the elastic backward scattering $\pi^\pm p \to \pi^\pm p$ process by fixing uand switching s and t. In order to compare matrix elements at given values s, t or u, spin and phase-space factors have to be taken into account more specifically. We compare the differential cross section for the annihilation process $\frac{d\sigma}{dt}(p\bar{p} \to \pi^+\pi^-)$ with the corresponding elastic backward cross section $\frac{d\sigma}{dt}(\pi^\pm p \to \pi^\pm p)$ using the suitable spin and phase-space factors. So,

$$\frac{d\sigma}{dt}(p\bar{p} \to \pi^+\pi^-) = \frac{(2s_\pi + 1)(2s_p + 1)}{(2s_{\bar{p}} + 1)(2s_p + 1)} \left(\frac{k_{\pi p}}{p_{\bar{p}p}}\right)^2 \frac{d\sigma}{dt}(\pi^\pm p \to \pi^\pm p).$$
(4.1)

where s_{π} and s_p ($s_{\bar{p}}$) are the spins of the pion and proton(antiproton), $k_{\pi p}$ and $p_{\bar{p}p}$ are the center of mass momenta, evaluated at the same center-of-mass energy. If the hadrons are produced at 90° with rapidities $y_C = y_D = 0$, the hard scattering cross section $d\sigma/d\hat{t}$ is probed at angles around 90° where $\hat{t} = \hat{u} = -\hat{s}/2$. The comparison is relevant only at the center of mass energies and therefore the elastic backward cross sections are scaled by using an s^{-2} dependence for πp . The result of the comparison are present in Figs. 13 and 14.

V. NUMERICAL RESULTS AND DISCUSSION

Let us now discuss in detail the numerical predictions of the HT and LT cross sections of the pion pair production process $p\bar{p} \to \pi^+\pi^- X$ at the PANDA energies taking into account the full leading-order contributions from quark-antiquark annihilation and gluongluon fusion. We denote the HT cross section by $\Sigma_{\pi^+\pi^-}^{HT}$, the LT cross section by $\Sigma_{\pi^+\pi^-}^{LT}$, and the sum of HT and LT by $\Sigma_{\pi^+\pi^-}^{HT+LT}$. For the quark and gluon distribution functions inside the proton and antiproton, the MSTW2008 PDFs [76] and the quark and gluon fragmentation functions [68] are used. Also, the following abbreviations are defined: asy is $\Phi_{asy}(x)$, hol is $\Phi^{hol}(x)$, VSBGL is $\Phi_{VSBGL}^{hol}(x)$, CZ is $\Phi_{CZ}(x, Q^2)$, and BMS is $\Phi_{BMS}(x, Q^2)$. The results are given for $\sqrt{s} = 15$ and 20 GeV on the transverse momentum p_T ranging from 1 GeV/c to 7 GeV/c which are also valid for the PANDA experiment. Obtained results are visualized through in Figs. 3 - 16.

Firstly, we compare the HT and LT cross sections obtained within holographic QCD and pQCD. In Figs. 3 and 4, we show the HT cross section $\Sigma_{\pi^+\pi^-}^{HT}$ and the sum of HT and LT cross sections $\Sigma_{\pi^+\pi^-}^{HT+LT}$ which are calculated in the context of the FCC approach as a function of the pion pair transverse momentum p_T for the pion DAs for Eqs. (3.12) - (3.16) and for y = 0. It is also seen that the $\Sigma_{\pi^+\pi^-}^{HT}$ and $\Sigma_{\pi^+\pi^-}^{HT+LT}$ cross sections are monotonically decreasing with an increase in the transverse momentum of the pion pair. It is worth to mention that at the c.m. energy $\sqrt{s}=15$ GeV the maximum value of the frozen cross section of the process $p\bar{p} \rightarrow \pi^+\pi^- X$ for the $\Phi_{CZ}(x, Q^2)$ decreases from the interval 2.10992 × 10⁻³ mb/GeV⁴ to 1.32239×10^{-33} mb/GeV⁴, but the $\Sigma_{\pi^+\pi^-}^{HT+LT}$ cross sections for the same DA decreases from 2.11018 × 10⁻³ mb/GeV⁴ to 2.26384×10^{-20} mb/GeV⁴. From these results one can observe that HT cross section of the pion pair production in the proton-antiproton collisions appears in the range and should be observable at the PANDA experiment.

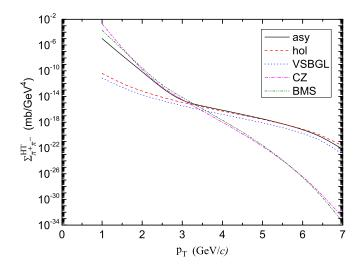


FIG. 3: HT contribution to charged pion pair production $p\bar{p} \to \pi^+\pi^- X$ cross section $\Sigma_{\pi^+\pi^-}^{HT}$ as a function of the transverse momentum p_T for momentum cut-off parameter $\Delta p = 0.3 \text{ GeV}/c$, at $\sqrt{s} = 15$ GeV and y = 0

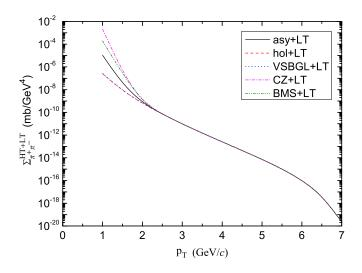


FIG. 4: The sum of HT and LT contribution to charged pion pair production $p\bar{p} \to \pi^+\pi^- X$ cross section $\Sigma_{\pi^+\pi^-}^{HT+LT}$ as a function of the transverse momentum p_T for momentum cut-off parameter $\Delta p = 0.3 \text{GeV}/c$, at $\sqrt{s}=15$ GeV and y = 0. Notice that curves for asy, hol, VSBGL, CZ and BMS pion DA in the region 2 GeV/ $c < p_T < 7$ GeV/c completely overlap.

In Fig. 5, we show the ratio $\Sigma_{\pi^+\pi^-}^{HT}/\Sigma_{\pi^+\pi^-}^{LT}$ for the process $p\bar{p} \to \pi^+\pi^- X$ as a function of p_T for the pion DAs given in Eqs. (3.12) - (3.16) at y = 0. It is seen that in the region 1 GeV/ $c < p_T < 3$ GeV/c, the ratio $\Sigma_{\pi^+\pi^-}^{HT}/\Sigma_{\pi^+\pi^-}^{LT}$ for $\Phi^{hol}(x)$ is enhanced by about one order of magnitude relative to the $\Phi_{VSBGL}(x)$. However, the enhancement are half an order

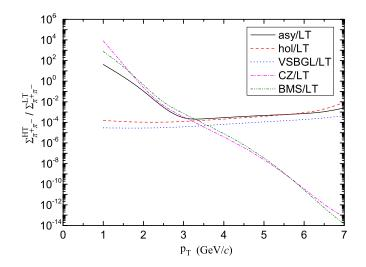


FIG. 5: Ratio $\Sigma_{\pi^+\pi^-}^{HT}/\Sigma_{\pi^+\pi^-}^{LT}$ as a function of the transverse momentum p_T of the pion pair for $\langle q_T^2 \rangle = 0.25 \text{ GeV}^2/c^2$, at the c.m. energy $\sqrt{s} = 15 \text{ GeV}$ and y = 0.

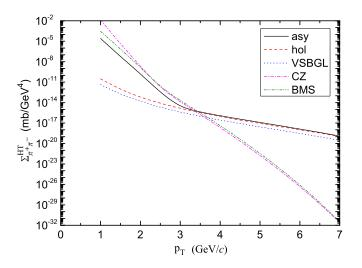


FIG. 6: HT contribution to charged pion pair production $p\bar{p} \to \pi^+\pi^- X$ cross section $\Sigma_{\pi^+\pi^-}^{HT}$ as a function of the transverse momentum p_T for momentum cut-off parameter $\Delta p = 0.3 \text{ GeV}/c$, at $\sqrt{s}=20 \text{ GeV}$ and y=0

of magnitude for $\Phi_{BMS}(x, Q^2)$ and $\Phi_{CZ}(x, Q^2)$, but in the region 3 GeV/ $c < p_T < 7$ GeV/cthe magnitude relative for $\Phi^{hol}(x)$ and $\Phi_{asy}(x)$ pion distribution amplitudes is equal.

Through Fig 6 - 8, we have displayed the $\Sigma_{\pi^+\pi^-}^{HT}$, and $\Sigma_{\pi^+\pi^-}^{HT+LT}$ cross sections and the ratio $\Sigma_{\pi^+\pi^-}^{HT}/\Sigma_{\pi^+\pi^-}^{LT}$ which are calculated in the context of the FCC approach as a function of the pion pair transverse momentum p_T for the pion DAs for Eqs. (3.12) - (3.16), and again for y = 0 and at the center-of-mass energy $\sqrt{s} = 20$ GeV. It is seen from Figs. 6

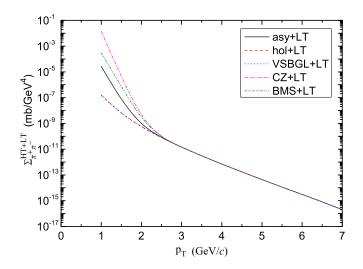


FIG. 7: The sum of HT and LT contribution to charged pion pair production $p\bar{p} \to \pi^+\pi^- X$ cross section $\Sigma_{\pi^+\pi^-}^{HT+LT}$ as a function of the transverse momentum p_T for momentum cut-off parameter $\Delta p = 0.3 GeV/c$, at $\sqrt{s}=20$ GeV and y = 0. Notice that curves for asy, hol, VSBGL, CZ and BMS pion distribution amplitudes in the region 2.5 GeV/ $c < p_T < 7$ GeV/c completely overlap.

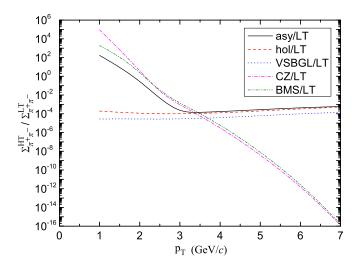


FIG. 8: Ratio $\Sigma_{\pi^+\pi^-}^{HT}/\Sigma_{\pi^+\pi^-}^{LT}$ as a function of the transverse momentum p_T of the pion pair at the $\langle q_T^2 \rangle = 0.25 \text{GeV}^2/c^2$, at the c.m. energy $\sqrt{s} = 20$ GeV and y = 0

and 8 that the $\Sigma_{\pi^+\pi^-}^{HT}$, and $\Sigma_{\pi^+\pi^-}^{HT+LT}$ cross sections are monotonically decreasing with an increase in the transverse momentum of the pion pair. In the region 1 GeV/ $c < p_T < 7 \text{GeV}/c$, the frozen cross section of the process $p\bar{p} \rightarrow \pi^+\pi^- X$ decreases from 1.41213×10^{-2} mb/GeV⁴ to 1.107×10^{-19} mb/GeV⁴, but the sum of HT and LT cross section decreases from 1.41214×10^{-2} mb/GeV⁴ to 2.01712×10^{-16} mb/GeV⁴.

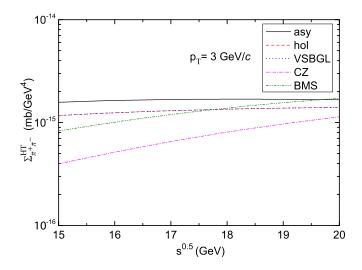


FIG. 9: HT contribution to charged pion pair production $p\bar{p} \to \pi^+\pi^- X$ cross section $\Sigma_{\pi^+\pi^-}^{HT}$ as a function of the center-of-mass energy \sqrt{s} at the $\langle q_T^2 \rangle = 0.25 \text{GeV}^2/c^2$ and y = 0.

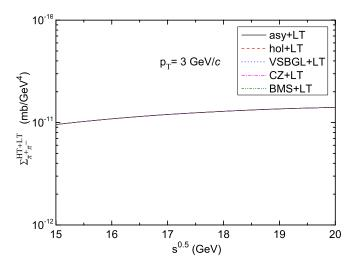


FIG. 10: The sum of HT and LT contribution to charged pion pair production $p\bar{p} \to \pi^+\pi^- X$ cross section $\Sigma_{\pi^+\pi^-}^{HT+LT}$ as a function of the center-of-mass energy \sqrt{s} for momentum cut-off parameter $\Delta p = 0.3 \text{GeV}/c$ and y = 0. Notice that curves for asy, hol, VSBGL, CZ and BMS pion distribution amplitudes completely overlap.

For the region 1 GeV/ $c < p_T < 4$ GeV/c, the LT cross section is enhanced by about four orders of magnitude relative to the HT cross section calculated in the FCC approach. However, the 4 GeV/ $c < p_T < 7$ GeV/c region with increasing transverse momentum of the pair pion cross section increases, and the difference between leading and HT cross sections decreases essentially. Through Figs. 9 - 11, the dependence of the $\Sigma_{\pi^+\pi^-}^{HT}$ and $\Sigma_{\pi^+\pi^-}^{HT+LT}$ cross

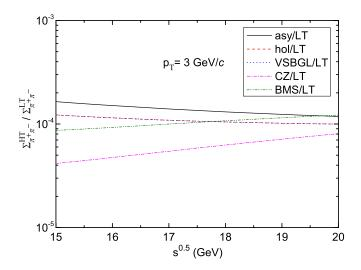


FIG. 11: Ratio $\Sigma_{\pi^+\pi^-}^{HT}/\Sigma_{\pi^+\pi^-}^{LT}$ as a function of the center-of-mass energy \sqrt{s} at the $q_T^2 >= 0.25 \text{GeV}^2/c^2$ and y = 0.

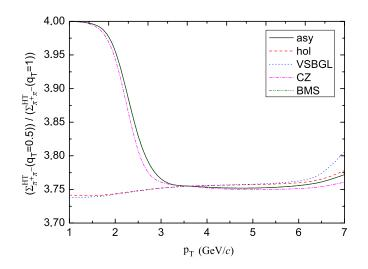


FIG. 12: Ratio HT cross sections $\Sigma_{\pi^+\pi^-}^{HT}$ is calculated with $\langle q_T^2 \rangle = 0.25 \text{ GeV}^2/c^2$ and $\langle q_T^2 \rangle = 1 \text{ GeV}^2/c^2$ as a function of the pion pair transverse momentum p_T at $\sqrt{s}=15$ GeV and y=0.

sections and the ratio $\Sigma_{\pi^+\pi^-}^{HT}/\Sigma_{\pi^+\pi^-}^{LT}$ of the center-of-mass energy \sqrt{s} for the pion DAs are displayed by using Eqs. (3.12) - (3.16) at y = 0. Hereby, these figures indicate that the HT, sum of HT and LT cross sections, and the ratio increase slowly and smoothly when increasing the beam energy from 15 GeV to 20 GeV for each pion DAs. In Fig 12 we show that the ratio HT cross section $\Sigma_{\pi^+\pi^-}^{HT}$ is calculated with $\langle q_T^2 \rangle = 0.25 \text{ GeV}^2/c^2$ and $\langle q_T^2 \rangle =$ $1 \text{ GeV}^2/c^2$ as a function of the pion pair transverse momentum p_T for the pion DAs for Eqs. (3.12) - (3.16), at y = 0 and the center-of-mass energy $\sqrt{s} = 15$ GeV.

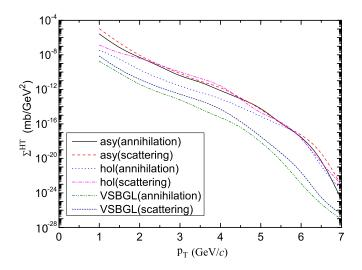


FIG. 13: HT $p\bar{p} \to \pi^+\pi^-$ pion pair production and $\pi p \to \pi p$ cross sections as a function of the transverse momentum p_T of the pion for $\langle q_T^2 \rangle = 0.25 \text{GeV}^2/c^2$, at the c.m. energy $\sqrt{s}=15$ GeV and y = 0.

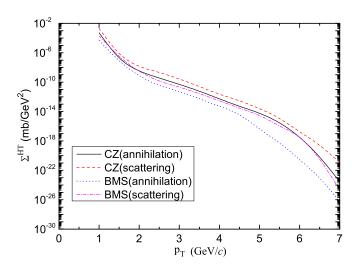


FIG. 14: HT $p\bar{p} \rightarrow \pi^+\pi^-$ pion pair production and $\pi p \rightarrow \pi p$ cross sections as a function of the transverse momentum p_T of the pion for $\langle q_T^2 \rangle = 0.25 \text{GeV}^2/c^2$, at the c.m. energy $\sqrt{s}=15$ GeV and y = 0.

One can also observe that the HT cross section in the region 1 GeV/ $c < p_T < 3$ GeV/cdecreases more quickly for the DAs of asy, CZ, BMS with increasing p_T , but in the region 1 GeV/ $c < p_T < 7$ GeV/c increases more slowly and smoothly for the DAs hol, VSBGL with increasing p_T . In Figs. 13 and 14, the comparison of the HT cross section Σ^{HT} is displayed for the proton-antiproton annihilations into charged pion pairs $p\bar{p} \to \pi^+\pi^-$ and elastic scattering $\pi p \to \pi p$ processes which are calculated in the context of the FCC approach as a function of the pion pair transverse momentum p_T for the pion DAs at y = 0 and the center-of-mass energy $\sqrt{s} = 15$ GeV. We can see from Figs. 13 and 14 that the HT cross section of the elastic scattering $\pi p \to \pi p$ process is enhanced by about half an order of magnitude relative to the $p\bar{p} \to \pi^+\pi^-$ cross sections for all pion DAs.

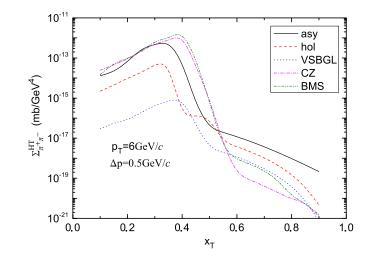


FIG. 15: HT $p\bar{p} \to \pi^+\pi^-$ pion pair production cross section as a function of the variable x_T for momentum cut-off parameter $\Delta p = 0.5 \text{GeV}/c$ at $p_T = 6 \text{GeV}/c$ and y = 0.

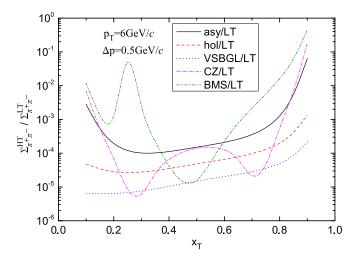


FIG. 16: Ratio of HT to LT contributions as a function of the variable x_T for momentum cut-off parameter $\Delta p = 0.5 \text{GeV}/c$ at $p_T = 6 \text{GeV}/c$ and y = 0.

In Figs. 15 and 16, we have displayed the HT and ratio HT to LT cross sections with the dependence on the variable x_T ranging from 10^{-1} to 0.9 at the $p_T = 6 \text{ GeV}/c$ with rapidities

of pions $y_1 = y_2 = 0$ for momentum cut-off parameter $\Delta p = 0.5 \text{ GeV}/c$. As is seen from Fig. 15, the HT cross section in the region $0.1 < x_T < 0.4$ is monotonically increasing with an increase in the variable x_T . Approximately, the HT cross section for all DAs has a maximum at the point $x_T = 0.4$. After this, the HT cross section with increasing x_T is decreasing. But, the ratio of HT to LT cross sections for the dependence on the variable x_T has a different distinctive behavior. As is seen from Fig 16, the ratio for the $\Phi_{CZ}(x, Q^2)$ and $\Phi_{BMS}(x, Q^2)$ has two minima and one maximum. The analysis of our calculations shows that the main reason for this depends on the phenomenological factors. These plots reveal that the distribution of variable x_T also demonstrates the same dominant contributions in view of DAs as the ones in the transverse momentum dependence of the cross section. The ratio of HT to LT contributions remains almost nonstable in a large interval of x_T . This means that the ratio is more sensitive according to varying the x_T . Analysis of our calculations shows that the HT cross section $\Sigma_{\pi^+\pi^-}^{HT}$ and the ratio $\Sigma_{\pi^+\pi^-}^{LT}/\Sigma_{\pi^+\pi^-}^{LT}$ are sensitive to pion DA as predicted in the holographic and pQCD.

VI. CONCLUSIONS

In this study, the HT contributions, which are included in the direct and semi-direct productions of the hard scattering process, to large- p_T pion pair production in proton-antiproton collisions were discussed in detail. Furthermore, the dependence of HT contributions on pion-DAs predicted by the light-cone formalism and the light-front holographic AdS/CFT approach was addressed as well. It can be also concluded that the results which significantly depend on the DAs of the pion can be used for their research. The basic size of the HT cross sections was different depending on the choice of DAs of the produced pions and also some other phenomenological factors. Also, for the region 1 GeV/ $c < p_T < 3$ GeV/c DAs of CZ, BMS, in the region 3 GeV/ $c < p_T < 7$ GeV/c hol, VSBGL gave the result which is close in shape to those for the asymptotic DA, but the HT contributions for CZ were larger than them by one order of magnitude relative of the asy and 2 - 3 orders for other DA. However, the ratio of HT to LT contributions allowed us to determine these regions in the phase space where HT contributions are essentially observable. This ratio is sensitive to the transverse momentum p_T and the momentum cut-off parameter Δp , which is the detection limit for accompanying particles. For a small value of p_T , HT contributions yield the considerably high values. Its effect became significant at the small p_T region compared to the LT contribution. It should be noted that semi-direct pion pair production and double jet fragmentation to pion pair cross section strongly depend on the fragmentation function of the quark and gluon to pion. Also, the production of hadrons with large transverse momentum was dominated by the fragmentation of partons which is produced in parton-parton scattering with large momentum. The production cross section for this hard scattering depends on the initial distribution of partons in the colliding species, the elementary parton-parton cross section and the fragmentation process of partons into hadrons.

The HT cross section obtained in our study should be observable at a hadron collider. Also, the feature of HT effects can help theoretical interpretations of the future PANDA experimental data for the direct inclusive pion pair production cross section in the protonantiproton collisions. As a result, it can be indicated that the HT processes for large- p_T pion pair production have a key enabling contribution, where the pions are generated directly in the hard-scattering subprocess, rather than by gluon and quark fragmentation. Inclusive pion pair production provides an essential test case where HT contributions dominate those of LT in the certain kinematic regions. The HT contributions can be utilized to interpret theoretically the future experimental data for the charged pion pair production in $p\bar{p}$ collisions. The results of this work can be useful to provide a simple test of the short distance structure of QCD as well as to determine more precise DAs of the pion.

Acknowledgments

A. I. A. is grateful for the financial support by the Science Development Foundation under the President of the Republic of Azerbaijan - Grant No.EIF/MQM/Elm-Tehsil-1-2016-1(26)-71/11/1 and Baku State University Grant No. 50+50 (2018 - 2019). The authors are grateful to S. V. Mikhailov for useful discussions.

- [1] G. P. Lepage, S. J. Brodsky, Phys. Lett. 87 B, 359 (1979).
- [2] A. V. Efremov, A.V. Radyushkin, Theor. Math. Phys. 42, 97 (1980).
- [3] A. V. Efremov, A. V. Radyushkin, Phys. Lett. 94 B, 245 (1980).
- [4] V. M. Braun et al., Nuclear Physics B 685, 171 (2004).

- [5] V. M. Braun, hep-ph/9801222.
- [6] V. M. Braun, G. P. Korchemsky, D. Muller, Prog. Part. Nucl. Phys. 51, 311 (2003).
- [7] G. P. Lepage, S. J. Brodsky, Phys. Rev. D 22, 2157 (1980).
- [8] P. Colangelo, A. Khodjamirian, hep-ph/0010175.
- [9] C. W. Bauer, D. Pirjol, I.W. Stewart, Phys. Rev. D 67, 071502 (2003).
- [10] M. Beneke, T. Feldmann, hep-ph/0311335.
- [11] S. J. Brodsky, G. L. Lepage, and P. B. Mackenize, Phys. Rev. D 28, 228 (1983).
- [12] M. Mojaza, S. J. Brodsky and X. G.Wu, Phys. Rev. Lett. 110, 192001 (2013).
- [13] V. N. Gribov and L. N. Lipatov, Sov. J. Nucl. Phys. 15, 438; 675 (1972).
- [14] L. N. Lipatov, Sov. J. Nucl. Phys. 20, 94 (1975).
- [15] Y. L. Dokshitzer, JETP 46, 641 (1977).
- [16] G. Altarelli and G. Parisi, Nucl. Phys. B **126**, 298 (1977).
- [17] F. M. Dittes and A. V. Radyushkin, Phys. Lett. B 134, 359 (1984).
- [18] M. H. Sarmadi, Phys. Lett. B 143, 471 (1984).
- [19] G.R. Katz, Phys. Rev. D **31**, 652 (1985).
- [20] S.V. Mikhailov and A.V. Radyushkin, Nucl. Phys. B 254, 89 (1985).
- [21] F. Arleo, S. J. Brodsky, D. S. Hwang and A. M. Sickles, Phys. Rev. Lett. 105, 062002 (2010).
- [22] John Collins, Jian-Wei Qiu, Phys. Rev. D **75** 114014 (2007).
- [23] D. Boer, S. J. Brodsky and D. S. Hwang, Phys. Rev. D 67, 054003 (2003).
- [24] A. I. Ahmadov, I. Boztosun, R. Kh. Muradov, A. Soylu, and E. A. Dadashov, Int. J. Mod. Phys. E15, 1209 (2006).
- [25] A. I. Ahmadov, I. Boztosun, A. Soylu, and E. A. Dadashov, Int. J. Mod. Phys. E17, 1041 (2008).
- [26] A. I. Ahmadov, C. Aydin, Sh. M. Nagiyev, A. Hakan Yilmaz, and E. A. Dadashov, Phys. Rev. D80, 016003 (2009).
- [27] A. I. Ahmadov, C. Aydin, E. A. Dadashov, and Sh. M. Nagiyev, Phys. Rev. D81, 054016 (2010).
- [28] A. I. Ahmadov, R. M. Burjaliyev, Int. J. Mod. Phys. E20, 1243 (2011).
- [29] A. I. Ahmadov, Sh. M. Nagiyev, and E. A. Dadashov, Int. J. Mod. Phys. E21, 1250014 (2012).
- [30] A. I. Ahmadov, C. Aydin, and F. Keskin, Phys. Rev. D85, 034009 (2012).

- [31] A. I. Ahmadov, C. Aydin, and F. Keskin, Ann. Phys. **327**, 1472 (2012).
- [32] A. I. Ahmadov, C. Aydin, and O. Uzun, Phys. Rev. D87, 014006 (2013).
- [33] A. I. Ahmadov, C. Aydin and O. Uzun. Phys. Rev. D. 89, 014018 (2014).
- [34] J. A. Bagger and J. F. Gunion, Phys. Rev. D 29, 40 (1984).
- [35] A. Bagger and J. F. Gunion, Phys. Rev. D 25, 2287 (1982).
- [36] V. N. Baier and A. Grozin, Phys. Lett. **96B**, 181 (1980).
- [37] S. Gupta, Phys. Rev. D24, 1169 (1981).
- [38] F. S. Sadykhov and A. I. Akhmedov, Russ. Phys. J. 38, 513 (1995).
- [39] M. Demirci and A. I. Ahmadov, Int. J. Mod. Phys. A 33, 1850166 (2018).
- [40] C. R. Ji, and F. Amiri, Phys. Rev. D 42, 3764 (1990).
- [41] T. Buran, A. Eide, P. Helgaker, P. Lehmann, A. Lundby et al., Nucl. Phys. B 116, 51 (1976).
- [42] Wang Ying. Journal of Physics: Conference Series 742, 012021 (2016).
- [43] R. Shyam and K. Tsushima, Phys.Rev. D 94 074041 (2016).
- [44] Y. Wang, Yu. M. Bystritskiy, E. Tomasi-Gustafsson. Phys. Rev. C 95, 045202 (2017).
- [45] Ying Wang, Y. M. Bystritskiy, A. I. Ahmadov, and Egle Tomasi-Gustafsson Phys. Rev. C 96, 025204 (2017).
- [46] L. A. Harland-Lang, V. A. Khoze, M.G. Ryskin, W.J. Stirling, Eur. Phys. J. C 71, 1714 (2011).
- [47] K. Djagouri, J. J. Dugne, C. Carimalo and P. Kessler, Z. Phys. C 45, 267 (1989).
- [48] PANDA Collaboration, arXiv:hep-ex/0903.3905.
- [49] A. V. Luchinsky and S. V. Poslavsky, Phys. Rev. D85, 074016 (2012).
- [50] R. Baier, J. Engels and B. Petersson, Z. Phys. C, Particles and Fields 2, 265 (1979).
- [51] G. Curci, M. Greco, Y. Srivastava, Phys. Rev. Lett. 43, 834 (1979).
- [52] G. Curci, M. Greco, Y. Srivastava, Nucl. Phys. B159, 451 (1979).
- [53] M. Greco, Phys. Lett. B **100**, 351 (1981).
- [54] M. Greco, G. Penso, Y. Srivastava, Phys. Rev. D 21, 2520 (1980).
- [55] Y. I. Dokshitzer, B. R. Webber, Phys. Lett. B 404, 321 (1997).
- [56] Y. I. Dokshitzer, G. Marchesini and B. R. Webber, Nucl. Phys. B 469, 93 (1996).
- [57] S. Mandelstam, Phys. Rev. D 20, 3223 (1979).
- [58] N. Brown and M. R. Pennington, Phys. Rev. D 38, 2266 (1988).
- [59] N. Brown and M. R. Pennington, Phys. Rev. D **39**, 2723 (1989).
- [60] J. M. Cornwall, Phys. Rev. D 26, 1453 (1982).

- [61] R. Alkofer and L. von Smekal, Phys. Rep. **353**, 281 (2001).
- [62] L. von Smekal, A. Hauck, and R. Alkofer, Ann. Phys. (N.Y.)267, 1 (1998).
- [63] G. Parisi and R. Petronzio, Phys. lett. B **95**, 51 (1980).
- [64] J. Schwinger, Phys.Rev. **127**, 324 (1962).
- [65] J. F. Owens, Rev. Modern Phys. 59, 465 (1987).
- [66] J. F. Gunion, B. Petersson, Phys. Rev. D 22, 629 (1980).
- [67] C. Carimalo, M. Crozon P. Kessler, J. Parisi, Phys. Rev. D 30, 576 (1984).
- [68] B. A. Kniehl, G. Kramer, B. Potter Nucl. Phys. B 582,514 (2000).
- [69] S. J. Brodsky and G. L. Lepage, in: Perturbative Quantum Chromodynamics, ed. by A. H. Mueller, p.93, World Scientific (Singapore) 1989.
- [70] S. J. Brodsky, H.-C. Pauli and S. S. Pinsky, Phys. Rept. **301**, 299 (1998).
- [71] V. L. Chernyak and A. R. Zhitnitsky, Phys. Rep. **112**, 173 (1984).
- [72] A. Vega, I. Schmidt, T. Branz, T.Gutsche, V. Lyubovitskij, Phys. Rev. D80, 055014 (2009).
- [73] S. J. Brodsky and G. F. de Teramond, Phys. Rev. D77, 056007 (2008).
- [74] S. J. Brodsky, Proc. Sci., LHC07 (2007) 002.
- [75] A. P. Bakulev, S. V. Mikhailov and N. G. Stefanis, Phys. Lett, B 578, 91 (2004); A. P.
 Bakulev, S. V. Mikhailov, A. V. Pimikov, and N. G. Stefanis, Phys. Rev. D86, 031501 (2012).
- [76] A. D. Martin, W. J. Stirling, R. S. Thorne, G. Watt, Eur. Phys. J. C63, 189 (2009).