PLANETESIMAL POPULATION SYNTHESIS: PEBBLE FLUX-REGULATED PLANETESIMAL FORMATION

Christian T. $\mathrm{Lenz}^{1,\star},$ Hubert $\mathrm{Klahr}^1,$ and Tilman $\mathrm{Birnstiel}^2$

¹ Max Planck Institute for Astronomy, Königstuhl 17, D-69117 Heidelberg, Germany, lenz@mpia.de, klahr@mpia.de

² University Observatory, Faculty of Physics, Ludwig-Maximilians-Universität München, Scheinerstr. 1, D-81679 Munich, Germany

Member of the International Max Planck Research School for Astronomy and Cosmic Physics at the Heidelberg University

(Received 2018 November 6; Revised 2019 January 17; Accepted 2019 February 9) Draft version April 9, 2019

ABSTRACT

We propose an expression for a local planetesimal formation rate proportional to the instantaneous radial pebble flux. The result—a radial planetesimal distribution—can be used as initial condition to study the formation of planetary embryos. We follow the idea that one needs particle traps to locally enhance the dust-to-gas ratio sufficiently such that particle gas interactions can no longer prevent planetesimal formation on small scales. The location of these traps can emerge everywhere in the disk. Their occurrence and lifetime is subject of ongoing research, thus here they are implemented via free parameters. This enables us to study the influence of the disk properties on the formation of planetesimals, predicting their time dependent formation rates and location of primary pebble accretion. We show that large α -values of 0.01 (strong turbulence) prevent the formation of planetesimals in the inner part of the disk, arguing for lower values of around 0.001 (moderate turbulence), at which planetesimals form quickly at all places where they are needed for proto-planets. Planetesimals form as soon as dust has grown to pebbles (\sim mm to dm) and the pebble flux reaches a critical value, which is after a few thousand years at 2-3 au and after a few hundred thousand years at 20-30 au. Planetesimal formation lasts until the pebble supply has decreased below a critical value. The final spatial planetesimal distribution is steeper compared to the initial dust and gas distribution which helps to explain the discrepancy between the minimum mass solar nebula and viscous accretion disks. Keywords: accretion, accretion disks — circumstellar matter — hydrodynamics — instabilities turbulence — methods: numerical — solar system: formation — planetary systems

1. INTRODUCTION

The original ideas about planet formation—valid for terrestrial planets as well as gas- and ice-giants—assume that pebble-sized material, which has grown from tiny dust and ice grains via successive collisions and sedimented towards the midplane of the disk, directly collapses into $\sim 10 - 100 \,\mathrm{km}$ sized planetesimals (Safronov 1969; Goldreich & Ward 1973). By definition planetesimals are bodies massive enough to be bound by, and able to accrete further solid material via, gravitational attraction. A critical size or mass for boulders to be called planetesimal can be estimated by requiring that pebbles settle toward the planetesimal with a higher velocity compared with the typical headwind the planetesimal experiences in the gaseous environment (Ormel & Klahr 2010). The precise mass depends on the location in the disk and the size of the pebbles. The fact that their binding force is gravity makes it plausible gravity could also be involved in their formation in the first place. Nevertheless, Weidenschilling (1995) showed that Safronov (1969) and Goldreich & Ward (1973) neglected the effect of friction between particles and gas, and the associated momentum transfer from the solids to the gas. Sedimentation to the midplane leads to dust-to-gas ratios of the order of unity before the critical density for self-gravity among the pebbles is reached. But starting from dust-to-gas ratios of unity the drag from the particles accelerates the gas disk, which is usually pressure supported and sub-Keplerian, to the Keplerian speed.

The feedback from the dust onto the gas modifies the

average azimuthal velocity of the gas which leads to resonant drag instabilities (Squire & Hopkins 2018a,b), for example the streaming instability (Youdin & Goodman 2005). The resulting turbulence will then prevent further vertical sedimentation and, ultimately, gravitational collapse of pebble clouds to planetesimals, because the necessary critical density in the pebble cloud cannot be reached. Originally this effect was identified as a Kelvin-Helmholtz instability (Sekiya 1998; Johansen et al. 2006), yet in modern 3D simulations (Johansen et al. 2009b) one finds streaming instability to dominate the dynamical evolution.

After this important discovery, research was focused on the growth from grains to planetesimals via sticking collisions. Yet this model was also facing several problems like the drift and fragmentation barriers, because either the drift time becomes shorter than the growth time (drift limit) (Klahr & Bodenheimer 2006; Birnstiel et al. 2012) or the turbulence in the nebula induces collision speeds among the solids that lead to bouncing (Güttler et al. 2010; Zsom et al. 2010) and fragmentation (Blum & Münch 1993; Blum & Wurm 2008; Gundlach & Blum 2014). Aggregates charging can also act as a growth barrier (Okuzumi 2009). Neither bouncing, nor charging is considered in this paper. In the early stages of circumstellar disks, micrometer-sized dust grows to pebble-size (typically $\sim mm - dm$) via collisions. Particle growth models have been developed and improved in the past (Zvyagina et al. 1974; Weidenschilling 1980; Dullemond & Dominik 2005; Brauer et al. 2008a; Birnstiel et al.

2010; Windmark et al. 2012; Krijt et al. 2016a,b; Stammler et al. 2017). Birnstiel et al. (2012) have shown that the radial dynamics are mostly determined by particles with sizes close to the growth barriers.

Following the path of fluffy particle growth (Okuzumi et al. 2012; Kataoka et al. 2013), it becomes feasible to form planetesimals, at least within 10 au in the disks. Yet, Blum et al. (2017) have shown that the resulting planetesimals would have too large a tensile strength to explain the properties of comets, which are believed to be remnants from the planetesimal formation episode in the solar nebula.

The idea of Safronov (1969) and Goldreich & Ward (1973) was extended by Youdin & Shu (2002), showing that this gravitational instability can develop despite Kelvin-Helmholtz instability for sufficiently high dust-togas column density ratios at least in a laminar gas disk.

The work by Johansen et al. (2006) started a revival of gravity assisted planetesimal formation, because it was the first work that incorporated turbulence generated via the magneto rotational instability [MRI] (Balbus & Hawley 1991). They found that turbulence not only leads to diffusion and prevents sedimentation, but also causes solid particles to get trapped and concentrated in non-laminar flow features reaching locally a critical Hill density to undergo collapse. These were created as by-products of the magneto rotational instability. They were able to show that the over-densities are in fact sufficient to trigger gravitational collapse.

This idea is different from the gravitational collapse envisioned by Cuzzi et al. (2008), in which grains get stochastically concentrated locally between vortices for a short time. The vortices there are part of a Kolmogoroff cascade and only live for a short time.

In the paper by Johansen et al. (2007) they found that a zonal flow feature arose in a box simulation of the MRI simulation, in which sufficiently many particles got trapped to trigger a gravitational collapse, without being diffused by the streaming instability. In test simulations in the same paper without MRI and thus no zonal flows, the streaming instability prevented the formation of planetesimals. These simulations of planetesimal formation in zonal flows were expanded to higher resolutions in order to study the size of forming planetesimals in Johansen et al. (2012), and the properties of zonal flows were further studied in Dittrich et al. (2013) and Bai & Stone (2014). Zonal flows appear to be transient features in any accretion disk subject to magnetic instabilities (Johansen et al. 2009a). In the simulations of Dittrich et al. (2013) they found a typical separation between the zonal flows of 5 pressure scale heights and a lifetime of about 100 local orbits. Whereas the above mentioned simulations were ideal magneto-hydrodynamic (MHD) runs, non ideal MHD simulations, especially those including the Hall-term, also showed the phenomenon of creating zonal flows (Bai & Stone 2014; Béthune et al. 2016).

In situations where magnetic effects are weak because of the typically low ionization of disks around young stars, dust absorbs free electrons and the field-lines decouple from the gas. In this situation potentially hydrodynamical instabilities could drive turbulence and structure formation. For instance a radial temperature gradient leads to vertical shear in the disk, which is unstable for short thermal relaxation times (Urpin & Brandenburg 1998; Arlt & Urpin 2004; Nelson et al. 2013; Stoll & Kley 2014; Barker & Latter 2015; Stoll & Kley 2016; Latter & Papaloizou 2017; Manger & Klahr 2018; Lyra & Umurhan 2018; Klahr et al. 2018). This was demonstrated to trigger zonal flows, long lived vortices (Raettig et al. 2013; Raettig et al. 2015; Manger & Klahr 2018), and instability based on radial buoyancy. The same can happen in disks which are radially buoyant, but for longer thermal relaxation times. Then, convective overstability (Klahr & Hubbard 2014; Lyra 2014) and its non-linear version, Subcritical Baroclinic Instabilities (Klahr & Bodenheimer 2003; Petersen et al. 2007a,b; Lesur & Papaloizou 2010; Lyra & Klahr 2011), can produce and sustain vortices.

Johansen & Youdin (2007) performed 2D simulations on the Kelvin-Helmholtz instability of sedimenting particles and found that while on average particles were still diffused out of the midplane, the turbulence also led to strong fluctuations.

In order to form planetesimals grains have to circumvent the growth barriers. One possibility is a jump from a clump of condensed pebbles directly to planetesimals as first shown in the above mentioned shearing-box simulations by Johansen et al. (2007) in the gravo-turbulent scenario.

Also in the complete absence of turbulence in the disk, which seems unlikely given the observation of accretion in these systems, sedimentation of pebbles in disks with high enough dust to gas ratios, that is 2-3 times solar metalicity, can lead to gravitational instability and planetesimal formation, regulated by the streaming instability as originally explored by Youdin & Shu (2002) and since then demonstrated in a series of numerical simulations (Johansen et al. 2009b; Simon et al. 2016).

Independent from the source of turbulence (S.I. or external) there may exist a typical planetesimal diameter regulated by particle diffusion (Klahr & Schreiber 2015; Schreiber 2018). Grain evolution models, including radial transport, leading to planetesimal formation, have been performed by various authors. Brauer et al. (2008b) have shown that particles with a radius of $\sim 10^2 \,\mathrm{m}$ can be produced at the edges of regions from low turbulence (called the "dead zone") to higher turbulence levels. A particle velocity distribution can lead to "lucky particles" which are able to circumvent the growth barriers via low relative speed collisions (Windmark et al. 2012; Drażkowska et al. 2014b). But this effect may be suppressed by lower breakup speeds (Blum & Münch 1993; Blum & Wurm 2008) within the (water) ice line, and in the outer disk by rapid removal due to radial drift as indicated by Estrada et al. (2016). We will discuss this in more detail in section 5.2.2. Drażkowska et al. (2013) have shown that planetesimal formation can occur in a pressure bump at the inner edge of the dead zone via sweep-up growth. Another possibility would be that particles become fluffy, and grow continuously to planetesimal size. This model will be further discussed in section 5.2.1. But particles can also pile up due to back-reaction of particles onto gas and evaporation and re-condensation at the water ice line (Drażkowska et al. 2016; Drażkowska & Alibert 2017) which we discuss in section 5.2.3.

We will follow a different path where a plethora of various instabilities can create turbulent structures in almost the entire disk either by hydrodynamical (Pfeil & Klahr 2019) or magnetic instabilities in the non ideal regime (Béthune et al. 2016). For a review see Klahr et al. (2018). Indeed observations find a lot of structure in protoplanetary disks, see e.g. the Disk Substructures at High Angular Resolution Project (DSHARP; e.g., Andrews et al. 2018; Huang et al. 2018; Dullemond et al. 2018). Hence, one can assume that trap structures will appear everywhere in the disk. These can then trap the incoming particles, which are concentrated to particle clouds collapsing to planetesimals.

This paper is structured as follows. In section 2 we present a new model for the planetesimal formation rate. Section 3 summarizes the numerical disk model and explains how we implemented our parameterized planetesimal formation within it. In section 4 we show the first results. We discuss limitations of the model and compare with other planetesimal formation models in section 5. Particular attention should be paid to section 5.2.3, where we explain that streaming instability is not mandatory to form planetesimals. We conclude in section 6.

2. RATIONAL OF PEBBLE FLUX LIMITED PLANETESIMAL FORMATION: TRAPPING MODE.

In order to mimic planetesimal formation in our simulations, we use findings from fluid dynamical simulations which include particles. To keep it simple and feasible we use a probabilistic toy model based on parameterization. The important disk model parameters for this model are the lifetime of pebble traps τ_1 (e.g. vortices or zonal flows) and their radial separation d. Strictly speaking, one doesn't necessarily need a pressure *bump* with a local maximum. If the pressure profile is flattened a bit without a local maximum, this would slow down the particles since smaller pressure gradients lead to slower drift speeds (Whipple 1972) and conservation of mass flux leads to denser particle accumulations. Instead, the density is increased which may lead to critical Σ_d/Σ_g values to trigger streaming instability. In this scenario, the d parameter has to be interpreted as the distance between such flat pressure structures. Or in general, dis the distance between structures leading to streaming instability conditions with sufficient density increase to reach Hill density. In our case we just assume that the flux concentrators are vortices or zonal flows with typical numerically measured radial distance $5h_{\rm g}$ (Dittrich et al. 2013).

The Stokes number St describes the aerodynamic behavior of particles surrounded by gas. It is the ratio of the friction time (timescale of coupling to the gas) and the dynamical timescale of the gas (here the inverse of the Keplerian frequency $1/\Omega$). Particles with St $\ll 1$ are well coupled to the gas whereas St $\gg 1$ are decoupled from the gas. From the particle side, the parameters of our model are the Stokes number of the smallest (St_{min}) and largest (St_{max}) particles that are able to participate in the streaming instability to facilitate gravitational collapse of the particle heaps. And finally an efficiency parameter ε that defines how much of the actual radial mass flux in pebbles can be trapped and transformed into planetesimals. Then one can convert the column density of drifting pebbles into column density of planetesimals with the following recipe:

$$\dot{\Sigma}_{\rm p}(r) = \frac{\varepsilon}{d(r)} \frac{M_{\rm peb}}{2\pi r},\tag{1}$$

where we defined the mass flux of pebbles for a full circumference as

$$\dot{M}_{\rm peb} := 2\pi r \sum_{\rm St_{min} \le St \le St_{max}} \left| v_{\rm drift}(r, St) \right| \Sigma_{\rm d}(r, St).$$
(2)

Here, $v_{\rm drift}$ is the radial velocity with which particles drift and $\Sigma_{\rm d}(r, {\rm St})$ is the column density in particles with Stokes number St within a given bin in particle size. The units of this column density are still g/cm². The cylindrical radius, i.e., distance to the star in the midplane, is given by r. Eq. (2) is written in discretized form, as we treat it in our simulations.

The *conversion length* over which pebbles are transformed into planetesimals is given by

$$\ell := d/\varepsilon. \tag{3}$$

If, for example, there is only one pebble species with drift speed $v_{\rm drift}$ and column density $\Sigma_{\rm peb}$, we distribute the new planetesimal column density over the trap distance d. $\ell/v_{\rm drift}$ gives the timescale of conversion, thus $v_{\rm drift}/\ell \cdot \Sigma_{\rm peb}$ is the rate at which the transformation from $\Sigma_{\rm peb}$ to $\Sigma_{\rm p}$ occurs. If this is added up for all particle species, one obtains the column density formation rate of planetesimals as shown in Eq. (1). We barely resolve the expected radial trap structures with a few radial bins at maximum.

To give another explanation, 1/d is the radial trap density, meaning that the closer the traps are packed radially, the more planetesimals can be produced. For the flux, only v_{drift} without the gas velocity is considered to take the relative radial velocity between particles and gas. Hereby we assume that the spatial pressure structures (e.g., real pressure-bump traps like vortices) move radially with the gas of the smooth profile.

We assume theoretically infinitesimal structures as traps even though they are practically extended. Since we assume a non-zero α_t value everywhere anyway, we also assume that turbulent structures can be found everywhere. For our numerical radial grid, the grid cells are smaller than the trap distance parameter d. This ensures that we can distribute the mass of newborn planetesimals accordingly (probabilistic ansatz). If the resolution is too low, i.e., $\Delta x \gg d$, a "distribution" of this mass is not physical or one cell traps too much mass. Also, the condition of accumulated particles may not be treated correctly anymore because a bigger cell can also host more mass. At the same time, we are far from resolving the length scale on which planetesimal formation occurs. This length scale is typically on the order of $0.01h_{\rm g}$ (Schreiber 2018, see his Eq. (3.40)), depending on particle diffusion on these small scales and on particle Stokes number. Even though we may be able to resolve trap structures of the order of a gas pressure scale height with only a few radial bins, it is not enough to reach a proper resolution of the substructure. The properties of the traps in terms of particle trapping and planetesimal formation is embedded in our efficiency parameter ε .

The material density is assumed to be $\rho_{\rm s} = 1.2 \,{\rm g/cm^3}$ for all solid particles, according to asteroid data (e.g., Carry 2012). For simplicity we again assume particles to be spherical objects with constant material density $\rho_{\rm s}$, such that the representative planetesimal mass with a diameter of 100 km (Klahr & Schreiber 2015; Schreiber 2018) is given by

$$m_{\rm p} = \frac{4\pi}{3} (50 \,\mathrm{km})^3 \rho_{\rm s} \approx 6.28 \cdot 10^{20} \,\mathrm{g} \approx 1.05 \cdot 10^{-7} M_{\oplus}$$
 (4)

where M_{\oplus} is the mass of the earth. The idea of planetesimals of diameter around 100 km is also supported by data from our solar system (Morbidelli et al. 2009; Delbo et al. 2017).

Planetesimal formation will only occur if, within one (average) lifetime of a trap τ_1 , enough mass can be accumulated to form at least one planetesimal, i.e. if the following condition holds

$$\varepsilon \tau_{\rm l} M_{\rm peb} > m_{\rm p}.$$
 (5)

Hence, there is a critical flux

$$\dot{M}_{\rm cr} := \frac{m_{\rm p}}{\varepsilon \tau_{\rm l}} \tag{6}$$

that must be reached to allow planetesimal formation. If condition (5) is fulfilled, we call the flux *critical*, otherwise we call it *sub-critical*. We give more detailed information on that criterion in Appendix G.

We further assume that the relative speed between the gravoturbulence triggering structures and the particles is the drift speed $v_{\rm drift}$. But in reality, e.g., zonal flows can have radial velocities which would change this relative velocity. As long as the radial speed of the pressure bump structure is much smaller than the drift speed, the error is small. In this paper, again for simplicity, we assume that the relative speed is always given by $v_{\rm drift}$. Additionally, since we don't know how ε would change with St and r, we assume that it is a constant. As long as condition (5) is fulfilled, only the value of the conversion length ℓ matters. That is, one can change the value of ε and d by the same factor, leading to the same result for planetesimals.

3. NUMERICAL MODEL

3.1. The disk and dust model

In the following, we will summarize the disk and dust model of the dust and gas evolution code from Birnstiel et al. (2010) in which we have implemented our planetesimal formation model.

We assume that turbulence is described by an effective kinematic viscosity of (Shakura & Sunyaev 1973)

$$\nu = \alpha_{\rm t} c_{\rm s} h_{\rm g}.\tag{7}$$

The dimensionless parameter α_t describes the strength of turbulence, since it determines the turbulent velocities. Most likely, the turbulent velocities of the largest eddies is roughly given by $\sqrt{\alpha_t}c_s$ as argued by Cuzzi et al. (2001).

We assume further that the gas is vertically in hydrostatic balance (Weizsäcker 1948) and that consequently the particle and gas density follow the Gaussian profile (Safronov 1969; Pringle 1981)

$$\rho_i(r,z) = \rho_{i,0}(r) \cdot \exp\left[-\frac{1}{2}\left(\frac{z}{h_i}\right)^2\right],\tag{8}$$

where *i* is either dust/particles (d) or gas (g). To eliminate the *z*-dependence, we use column densities¹

$$\Sigma_i(r,t) := \int_{-\infty}^{\infty} \rho_i(r,z,t) \,\mathrm{d}z. \tag{9}$$

The mass density of the gas at the mid-plane (z = 0) can then be expressed as

$$\rho_{i,0}(r) = \frac{1}{\sqrt{2\pi}} \frac{\Sigma_i(r)}{h_i}.$$
 (10)

The gas pressure scale height is given by

$$h_{\rm g} = c_{\rm s}/\Omega \tag{11}$$

and the dust/particle scale height for St <1 by (Dubrulle et al. 1995)

$$h_{\rm d} = \left(1 + \frac{\rm St}{\alpha_{\rm t}}\right)^{-1/2} h_{\rm g}.$$
 (12)

Here we assumed that turbulence is isotropic such that the dimensionless vertical diffusion coefficient is just given by α_t . In the code, another expression for h_d is used which is essentially equivalent to the one in this equation (see Eq. (51) of Birnstiel et al. (2010) for details). Since we use a one-dimensional model with z-integrated values, and the coagulation equation scales with the density squared, the Stokes number is calculated at mid-plane values where densities are the highest. Furthermore, we assume we always stay in the Epstein drag regime (Epstein 1924) which leads to (Birnstiel et al. 2010; Birnstiel et al. 2012)

$$St = \frac{\rho_{\rm s}}{\rho_{\rm g}} \frac{a}{v_{\rm th}} \Omega \stackrel{z=0}{\approx} \frac{\pi}{2} \frac{a\rho_{\rm s}}{\Sigma_{\rm g}}.$$
 (13)

Since we use $St_{max} = 10$ throughout in this paper, one might think that in this case one would be in the Stokes drag regime (see Eq. (126) of Stokes 1851). The transition between Epstein and Stokes drag occurs if the gas mean free path is around 4/9 the radius of the particle (Weidenschilling 1977). Since Stokes numbers of 10 are only reached in the very outer part of the disk, where the gas density is sufficiently low, the gas mean free path is many orders of magnitude larger than the size of any particle. Dependent on the gas density, dust grains don't have to grow by much, if at all, to reach these large Stokes numbers. The Stokes drag regime is only reached within a few au. But, again, we will ignore this regime here to avoid overlapping effects with our model.

For growth and fragmentation we solve the Smoluchowski equation (von Smoluchowski 1916). It considers all binary combinations of particle size bins. It uses a probability for fragmentation and coagulation, depending on the collision speed. This method is identical to the one of Birnstiel et al. (2010), but more details on the Smoluchowski equation can be found in Appendix A.

¹ In Eq. (9) i can also be planetesimals (p).

Tε	ıble	1

Parameters which are kept constant in this paper. Values of the disk mass and of r_c can be compared with the statistics in Fig. 3 of Andrews et al. (2010). Per size decade we use 27 grid points.

Symbol	Value	Meaning
$M_{\star}(t_0)$	$1 M_{\odot}$	Initial mass of the central star
$M_{\rm disk}$	$0.05M_{\odot}$	Total initial disk mass (gas+particles)
$r_{\rm c}$	35 au	Transition radius from power-law to exponential drop off for $\Sigma_{\rm g}$, Eq. (20)
d	$5 h_{ m g}$	Pebble trap distance, Eq. (1)
$ au_1$	$100 t_{\rm orb}$	Lifetime of pebble traps
$f_{\rm ice}$	1/3 for T > 170 K	Dust ice parameter, Eq. (26)
$Z(t_0)$	10^{-2}	Initial dust-to-gas column density ratio, $\Sigma_{\rm d}/\Sigma_{\rm g}$
γ	1	Power-law index in gas density profile, Eq. (20)
q	0.4	Power-law index of temperature profile, Eq. (25)
$q \ \xi$	1.83	Power-law index for fragment distribution, Eq. $(A3)$
v_{f}	$1 - 10 {\rm m/s}$	Fragmentation threshold speed, Eq. (18)
a_0	$0.1\mu{ m m}$	Smallest grain radius for all times
a_1	$1\mu m$	Largest grain radius for initial condition
n	$\propto a^{-3.5}$	Initial number density distribution, Eq. (24)
$ ho_{ m s}$	$1.2\mathrm{g/cm^3}$	Internal density of all solids (dust, pebbles, planetesimals)
$m_{ m p}$	$1.05 \cdot 10^{-7} M_{\oplus}$	Planetesimal mass of $100 \mathrm{km}$ diameter planetesimals, Eq. (4)
St_{min}	10^{-2}	Minimum Stokes number participating in trapping & planetesimal formation
St_{max}	10	Maximum Stokes number participating in trapping & planetesimal formation

The relative speed of collisions, Δv , can have different contributions. There are systematic velocities from radial drift (Weidenschilling 1977; Nakagawa et al. 1986), azimuthal drift (Nakagawa et al. 1986), and vertical settling (Safronov 1969, p. 26). These scale with the particles Stokes number and vanish for equally sized grains. On the other hand, random speeds such as turbulence (Ormel & Cuzzi 2007) and Brownian motion lead to nonvanishing relative velocities between equally sized particles. The relative turbulent velocities are proportional to $\sqrt{\alpha_t}$, thus α_t can be interpreted as a measure not only of turbulence strength in terms of typical turbulent gas velocities, but also of particle collision speed.

The radial gas velocity is given by (Lynden-Bell & Pringle 1974)

$$u_{\rm r} = -\frac{3}{\Sigma_{\rm g}\sqrt{r}}\frac{\partial}{\partial r}(\Sigma_{\rm g}\nu\sqrt{r}). \tag{14}$$

Since the gas motion is determined by a balance of forces among stellar gravity, the gas pressure gradient force, and the centrifugal force, it orbits the star with a different speed than solids, which don't feel a pressure gradient force. Due to a lack in centrifugal force (St < 1), single particles drift radially with a velocity of (Adachi et al. 1976; Weidenschilling 1977)

$$v_{\rm drift} = \frac{{\rm St}}{{\rm St}^2 + 1} \frac{h_{\rm g}}{r} \frac{\partial \ln P}{\partial \ln r} c_{\rm s}, \qquad (15)$$

with $P = c_{\rm s}^2 \rho_{\rm g}$, i.e., assuming an isothermal case with adiabatic index 1. Since radial gas motion drags dust along, the total radial dust velocity is given by (Takeuchi & Lin 2002)

$$v_{\rm r} = \frac{u_{\rm r}}{1 + {\rm St}^2} + v_{\rm drift}.$$
 (16)

We model the fragmentation probability as a smooth transition from 1, for collision speeds above the breakup speed $v_{\rm f}$, to 0 for collision speeds below,

$$p_{\rm f} := \begin{cases} 0.5 \cdot \exp\left[2(\Delta v - v_{\rm f})/(\rm cm/s)\right] & \Delta v \le v_{\rm f} \\ 1 - 0.5 \cdot \exp\left[-2(\Delta v - v_{\rm f})/(\rm cm/s)\right] & \Delta v > v_{\rm f} \end{cases},$$
(17)

where the radius dependent fragmentation velocity is modeled by the smooth function

$$\frac{v_{\rm f}(r)}{{\rm m/s}} = \begin{cases} 10^{0.5 \cdot \exp\left[4(r - r_{\rm ice})/{\rm au}\right]} & r \le r_{\rm ice} \\ 10^{1} - 0.5 \cdot \exp\left[-4(r - r_{\rm ice})/{\rm au}\right] & r > r_{\rm ice} \end{cases}$$
(18)

The coagulation probability is given via $p_{\rm c} + p_{\rm f} = 1$. Experiments with silicate dust grains measured velocities of 1 m/s for the onset of fragmentation (Blum & Münch 1993; Blum & Wurm 2008), and theoretical studies (Leinhardt & Stewart 2009) found similar values. It was found numerically (Wada et al. 2009) that the fragmentation velocity for 10 µm sized icy dust aggregates can reach 50 m/s. Laboratory studies found threshold speeds about 10 m/s for icy grains (Gundlach & Blum 2014). But this speed depends on the monomer size. Experiments show that $v_{\rm f}$ decreases with grain size for silicate dust grains (Beitz et al. 2011), which could be partly attributed to the increasing influence of inhomogeneities with growing grain size. For ice, measured erosion threshold velocities are around $15 \,\mathrm{m/s}$ (Gundlach & Blum 2014). However, we choose $v_{\rm f} = 10 \,{\rm m/s}$ outside the water ice line. As already mentioned by Birnstiel et al. (2010), the decrease of the threshold collision speed within the ice line leads to a traffic jam effect since inward drifting particles are forced to fragment to smaller sizes, which in turn drift slower.

We follow Youdin & Lithwick (2007) and model the radial particle diffusivity as

$$D_{\rm d} = \frac{D_{\rm g}}{1 + {\rm St}^2} \tag{19}$$

and we assume that the radial gas diffusivity $D_{\rm g}$ equals the turbulent viscosity of Eq. (7).

Our initial but also fixed gas column density profile follows the self-similar profile as found by Lynden-Bell & Pringle (1974),

$$\Sigma_{\rm g}(r) = \Sigma_{\rm c} \left(\frac{r}{r_{\rm c}}\right)^{-\gamma} \exp\left[-\left(\frac{r}{r_{\rm c}}\right)^{2-\gamma}\right].$$
 (20)

The normalization constant is given by

$$\Sigma_{\rm c} = (2 - \gamma) M_{\rm disk} / [2\pi r_{\rm c}^2 \cdot (1 + Z(t_0))].$$
 (21)

At the so-called characteristic radius $r_{\rm c}$, the transition between the power-law and the exponential law occurs. The initial profile of the total dust amount is assumed to follow

$$\Sigma_{\rm d}(t_0) = Z(t_0)\Sigma_{\rm g}(t_0). \tag{22}$$

The initial dust-to-gas ratio is set to $Z(t_0) = 0.01$ for all simulations, as found for the interstellar medium (e.g., Savage & Jenkins 1972). We also fix $\gamma = 1$ and $r_c = 35$ AU in this paper. Furthermore, we keep the static gas column density profile and do not let the disk (viscously) evolve. This has the advantage that we can see the effects of our model parameters for planetesimal formation more clearly without overlapping effects from gas mass transport. Even though we don't let Σ_g evolve, we allow a radial gas velocity according to Eq. (14). This leads to outward transport of small grains in the outer disk. For our model parameters, this occurs roughly from 20 au to 200 au and below a particle Stokes number of (St $\ll 1$)

$$\operatorname{St} \leq \frac{6 \left| 2 - q - \gamma - (2 - \gamma) \left(\frac{r}{r_{c}} \right)^{2 - \gamma} \right|}{2\gamma + 3 + q + 2(2 - \gamma) \left(\frac{r}{r_{c}} \right)^{2 - \gamma} \alpha_{t}} \qquad (23)$$
$$\underset{\substack{\gamma \equiv 1 \\ q \equiv 0.4}}{\overset{\gamma = 1}{=} \frac{6 \left| 0.6 - r/r_{c} \right|}{5.4 + 2r/r_{c}} \alpha_{t}}$$

as derived in Appendix B. For the initial size distribution we assume the dust to follow the distribution in the interstellar medium found by Mathis et al. (1977). I. e., the number density n is described by the power-law

$$n(a) \propto a^{-3.5} \tag{24}$$

with dust radii ranging from $a = 0.1 \,\mu\text{m}$ to $1 \,\mu\text{m}$. For a review on dust evolution in circumstellar disks see, e.g., Birnstiel et al. (2016).

We fix the temperature to a profile similar to that of a radiative equilibrium disk (Chiang & Goldreich 1997, they derived $T \propto r^{-3/7}$)

$$T(r) = 158.9 \,\mathrm{K} \cdot \left(\frac{r}{\mathrm{au}}\right)^{-2/5}.$$
 (25)

The ice line is defined as the position where T = 170 Kin this paper. Within the ice line we reduce the mass of particles to 1/3 of their value for planetesimal formation, i.e. we assume an ice mass fraction of 2/3. For this, we define the rocky-to-(ice and rocky) mass parameter

$$f_{\rm ice} = 1/3 \cdot \theta (T - 170 \,\mathrm{K}) + \theta (170 \,\mathrm{K} - T).$$
 (26)

Lodders (2003) summarizes her findings in Table 11 where the total rock/(total rock+H₂O ice) ratio gives 0.46. In section 3.3 of Min et al. (2011) they find values around 0.54. Hayashi (1981) uses a value of 0.24 for this ratio. We choose a value in between by assuming 1/3 but in the results it is only important to notice the kink in the final planetesimal distribution at the water ice line. For the particle dynamics and growth processes this reduction in mass is not considered. Within the water ice line our simulation thus has too much mass in particles, but the maximum particle size is only weakly affected by this since, in the fragmentation limit, particles grow to the limit again faster than they drift inward. To be able to analyze the impact of our planetesimal model parameters, we do not include accretion heating (Pringle 1981), opacity effects, or radiative evolution.

3.2. Parameterized Planetesimal Formation

Do we need to restrict the particle species contributing to planetesimal formation? This is the question we are facing in this section. Since particle dynamics depend on the Stokes number, one could think that there exists an interval $[St_{min}, St_{max}]$ between which particles have the right properties for trapping and building clumps of Hill density. The pebble flux regulates the rate at which material is delivered, so this does not need to be restricted by a Stokes number interval. The question is whether there exist particles which cannot participate in trapping and planetesimal formation. We know that both trapping, either in zonal flows (Dittrich et al. 2013) or vortices (Fu et al. 2014; Raettig et al. 2015), and collapse to planetesimals (Schreiber 2018) work for particles with $St = 10^{-2}$. From Carrera et al. (2015) we learned that $St_{max} \approx 10$. Yang et al. (2017) have shown that streaming instability is possible for $St = 10^{-3}$ particles if $Z \ge 4 \cdot 10^{-2}$. We know that particles with $St = 10^{-2}$ still contribute to trapping and gravitational collapse to planetesimals. But so far, we cannot entirely exclude that smaller particles can take part in this process as well—especially for mixtures of different particle species with some mass distribution depending on their Stokes number. However, we use $St_{min} = 10^{-2}$ and $St_{max} = 10$ in this paper.

The velocity field of a vortex or zonal flow is modified around pressure bumps, and thus gas motion here differs from the gas motion in a smooth pressure structure. We assume that this motion can be neglected in comparison to the drift velocity.

We further assume that these structures have an average lifetime $\tau_{\rm l}$ proportional to the orbit time. It has been shown that both zonal flows (Dittrich et al. 2013) and vortices (Manger & Klahr 2018) can endure up to hundreds of orbits. Hence, we assume $\tau_{\rm l} = 100 t_{\rm orb}$ in this paper. Based on work by Dittrich et al. (2013) we assume an average radial separation of $d = 5h_{\rm g}$.

Our analytical description of planetesimal formation arises in the code as a sink term in the advectiondiffusion equation for the column density of a single particle species of mass m_i , given by

$$\frac{\partial \Sigma_{d}^{i}}{\partial t} + \frac{1}{r} \frac{\partial}{\partial r} \left\{ r \left[\Sigma_{d}^{i} v_{r}^{i} - D_{d}^{i} \frac{\partial}{\partial r} \left(\frac{\Sigma_{d}^{i}}{\Sigma_{g}} \right) \Sigma_{g} \right] \right\}$$

$$= -\frac{\varepsilon}{d} \left| v_{drift}^{i} \right| \Sigma_{d}^{i} \cdot \theta(\dot{M}_{peb} - \dot{M}_{cr})$$

$$\theta(St_{i} - St_{min}) \cdot \theta(St_{max} - St_{i}).$$
(27)

The Heaviside functions $\theta(\cdot)$ represent our conditions that the pebble flux must be critical and that only particles with $St_{min} \leq St \leq St_{max}$ are allowed to build plan-

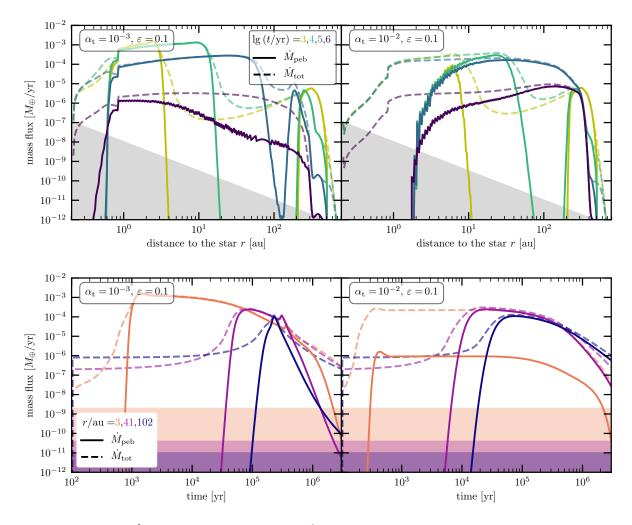


Figure 1. Local pebble flux $\dot{M}_{\rm peb}$ of particles in the range $10^{-2} < \text{St} < 10$ in Earth masses per year (solid lines) for two different assumptions of the disk turbulence: $\alpha_{\rm t} = 10^{-3}$ (left panels) and $\alpha_{\rm t} = 10^{-2}$ (right panels), both at a trap efficiency $\varepsilon = 0.1$. The upper panels present a time series of the pebble flux as a function of disk radius for times from 10^3 (yellow) to 10^6 years (purple) in steps of decadic factors. The lower panels show the evolution at different radii as a function of time at 3 (orange), 41, and 102 au (dark blue). In addition we overplot the total mass flux $\dot{M}_{\rm tot}$, i.e. pebbles plus smaller grains (dashed lines). In the lower panels, within the shaded areas and below, the mass flux is smaller than the critical particle flux $\dot{M}_{\rm cr}$ below which planetesimal formation does not occur in this model. This is marked by the gray zone in the upper panels.

etesimals. We use the flux conserving implicit donorcell scheme from Appendix A.1 of Birnstiel et al. (2010), where we set

$$L_{i} = -\frac{\varepsilon}{d} \left| v_{\text{drift}}^{i} \right| \cdot \theta(\dot{M}_{\text{peb}} - \dot{M}_{\text{cr}}) \theta(\text{St}_{i} - \text{St}_{\text{min}})\theta(\text{St}_{\text{max}} - \text{St}_{i})$$
(28)

in their Eq. (A.1) in order to have an implicit loss term due to planetesimal formation. The number of new planetesimals created within the time step dt is then given, in terms of column density, by

$$d\Sigma_{\rm p} = \dot{\Sigma}_{\rm p} \, \mathrm{d}t = -\sum_{\mathrm{St}_{\rm min} \le \mathrm{St}_i \le \mathrm{St}_{\rm max}} L^i \, \mathrm{d}t.$$
(29)

The pebble flux $\dot{M}_{\rm peb}$ is estimated from the last time step, but the resulting error from this is very small.

We start our analysis with the pebble flux because it is directly linked to our planetesimal formation. Particle dynamics is mostly determined by the growth barriers (Birnstiel et al. 2012), i.e. the fragmentation barrier

4. RESULTS

$$St_{\rm frag} = \frac{1}{3\alpha_{\rm t}} \left(\frac{v_{\rm f}}{c_{\rm s}}\right)^2 \tag{30}$$

and the drift limit (here in the Epstein regime only)

$$St_{drift} = \frac{\Sigma_d}{\Sigma_g} \left(\frac{v_K}{c_s}\right)^2 \left|\frac{\partial \ln P}{\partial \ln r}\right|^{-1}.$$
 (31)

As can be seen in Fig. 1, for stronger turbulence levels (here $\alpha_t = 10^{-2}$) the particle flux stays high for longer times because particles are smaller and thus drift slower, see Fig. 2. Here we defined the dust column density

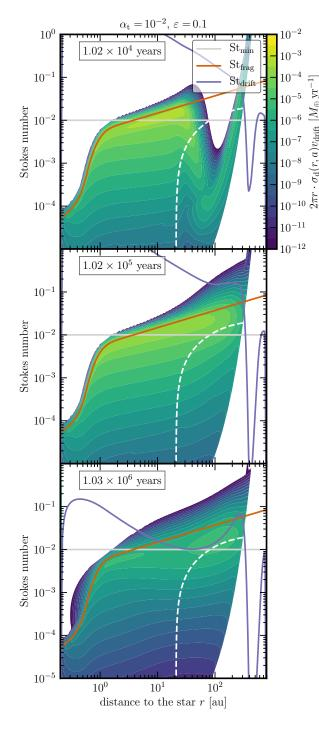


Figure 2. Local particle flux due to the radial drift velocity per size bin (color) as a function of Stokes number and disk radius. The turbulence level is $\alpha_t = 0.01$ with an efficiency parameter for planetesimal formation of $\varepsilon = 0.1$. Particles below the white dashed line move outward. Even though we only show the flux resulting from $v_{\rm drift}$, for the white dashed line we also considered the gas velocity according to Eq. (16). For this line, motion due to diffusion is not considered but it is included in the simulation. The horizontal gray line shows the lower limit for which we allowed the particles to participate in the gravoturbulent planetesimal formation process. The purple and red lines show the drift (Eq. (31)) and fragmentation barrier (Eq. (30)), respectively. In Appendix F we explain where the particles greater than the growth barriers stem from.

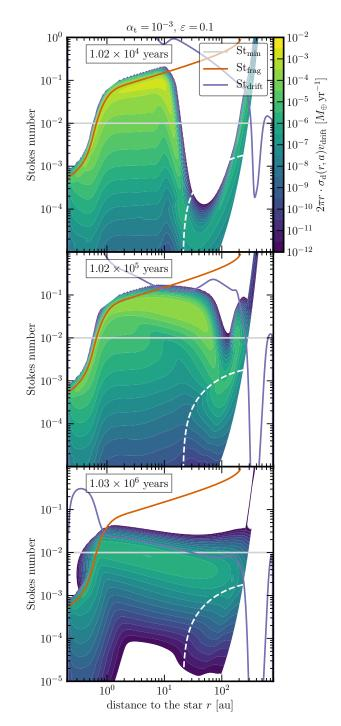


Figure 3. Same as Fig. 2 but with $\alpha_t = 10^{-3}$ and $\varepsilon = 0.1$. Since the fragmentation barrier is inversely proportional to α_t , the maximum size and thus also the maximum Stokes number is much larger. Most of the time the disk is primarily limited by drift which causes a top-heavy size distribution. Growth is slower compared to the $\alpha_t = 0.01$ simulation because of smaller relative turbulent velocities leading to lower collision rates.

distribution per logarithmic bin of grain radius a as

$$\sigma_{\rm d} := \int_{-\infty}^{\infty} n_a(a, r, z) m_{\rm d}(a) a \, \mathrm{d}z \tag{32}$$

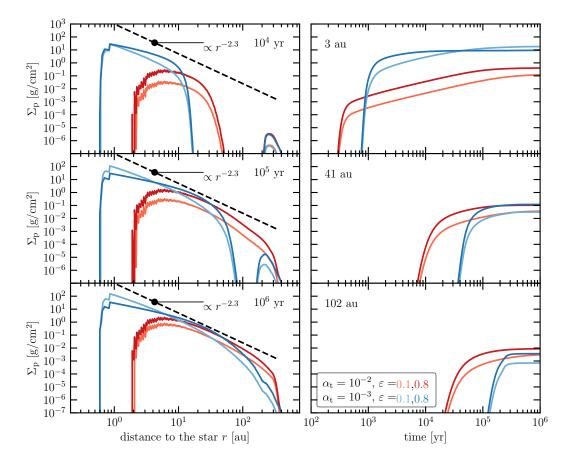


Figure 4. Planetesimal column density for different snapshots (left panels) vs. disk radius and for different radial disk positions as a function of time (right panels). The fact that the final $\Sigma_{\rm p}$ at 40 au (see middle right panel) of the $\alpha_{\rm t} = 10^{-2}$ and 10^{-3} simulations is roughly the same for the same ε is pure coincidence. The initial characteristic radius was $r_c = 35$ au and the initial total disk mass $M_{\rm disk} = 0.05 M_{\odot}$. The black dashed line shows the predicted slope for a r-independent pebble flux after Eq. (37). The zigzag structure which can be seen within 10 au for $\alpha_{\rm t} = 0.01$ stems from a lack of mass resolution. This is also visible in Fig. 2 above the St_{min} line. The sharp kink at large radii for $\alpha_{\rm t} = 10^{-2}$ is caused by St($0.1 \,\mu$ m) = St_{max}, i.e., by a rapidly decreasing pebble flux. A viscously evolving disk with dispersal would smear out this kink.

with n_a being the number density per grain size bin. The total dust column density can then be written as

$$\Sigma_{\rm d}(r) = \int_{-\infty}^{\infty} \sigma_{\rm d}(r, a) \,\mathrm{dln}\,a. \tag{33}$$

In the early stages, the flux is smaller for lower α_t for the same reason. The pebble growth front, which is the radius at which St_{min} particles form the first time, moves from the inside to the outside, while particles drift inward from the outer disk because their Stokes number is high. When these two fronts clash, the density suddenly rises and a particle wave propagates inward which is why one can see a small local peak in the curves of the lower left panel. In the lower right this is not visible since fragmentation is damping this effect.

At late times (~ 10^6 yr) the pebble to total mass flux ratio drops significantly in the $\alpha_t = 10^{-3}$ case. This is due to the drift barrier, which drops to smaller sized particles since Σ_d is decreasing, see Fig. 3. The gray zone in the upper panels mark the sub-critical flux values, i. e., the fluxes that are too low to allow formation of planetesimals within a trap lifetime. One could change τ_1 or m_p by a factor of 10 without changing the results significantly because the flux is orders of magnitude larger then the critical value.

Since the mass reservoir is in the outer disk where gas densities are very low, the pebble flux in the outer region around ~ 200 - 400 au already reaches critical values, and leads to planetesimal formation, in the early phase ($\leq 10^4$ yr). When the slope of Σ_p is steeper than r^{-2} (see Fig. 4), the mass contribution to the total planetesimal population in the disk will not rise with r. I.e., the contribution becomes less the further out in the disk the considered regions are. For a fixed logarithmic binning, this can be seen by writing the planetesimal mass between disk radius r_1 and r_2 as

$$M_{\rm p}(r_1, r_2) = 2\pi \int_{\ln r_1}^{\ln r_2} \Sigma_{\rm p} r^2 \,\mathrm{dln}\,r.$$
 (34)

Hence, the probably unphysical outer bump in $\Sigma_{\rm p}$ doesn't contribute significantly if the slope is steeper than r^{-2} . We think this outer formation region would not exist in the *early* evolution of the disk, since the formation time of structures such as vortices means they need a few orbits to form, which would take much longer in the outer than in the inner disk.

If turbulence is strong (here $\alpha_t = 10^{-2}$), fragmentation will be the growth limiting process. In that case not

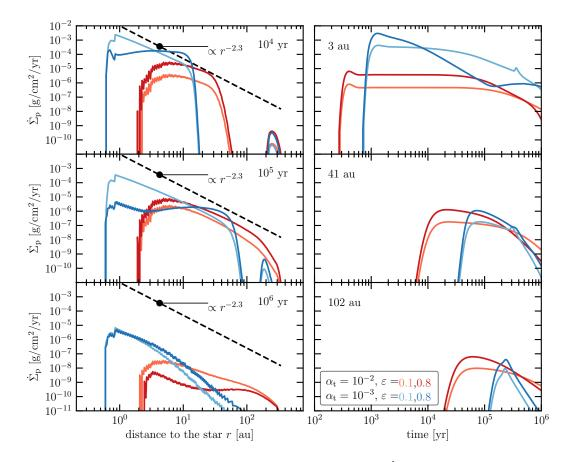


Figure 5. Same as Fig. 4 but showing the planetesimal column density formation rate Σ_p .

only is the maximum grain size smaller, but there are also more small grains in general. Hence, in comparison to simulations with weaker turbulence (here $\alpha_t = 10^{-3}$), particles in the outer disk stay there for longer and can form planetesimals. Fig. 4 and 5 show the resulting planetesimal column density Σ_p and formation rate $\dot{\Sigma}_p$, respectively, both for different snapshots showing the entire disk and for local evolutions. For the latter, we chose 3 au (~ position of the main Asteroid Belt), 40 au (~ position of the Kuiper Belt), and 100 au to show the behavior in the outer disk. Planetesimal formation basically starts shortly after the first pebbles have formed. We summarize the effects as follows:

- $\alpha_t = 10^{-2}$: higher ε generally lead to higher planetesimal formation rates but these also decline faster. In the end this nevertheless ends in a more abundant planetesimal population for higher ε in the entire disk.
- $\alpha_{\rm t} = 10^{-3}$: in the outer disk $\dot{\Sigma}_{\rm p}$ is also higher for larger ε , such as in the higher $\alpha_{\rm t}$ case. Radial drift removes the largest particles of the top-heavy size distribution. The fewer particles were converted into planetesimals in the outer disk, the more material is available at later times in the inner regions (conservation of mass). This can lead to more planetesimals in the inner disk for smaller ε . This effect cannot be seen in the results of the $\alpha_{\rm t} = 10^{-2}$ simulations since fragmentation events slow down the

radial motion and the feeding zones of planetesimals are much narrower.

If the mass flux of pebbles is roughly *r*-independent, one can estimate the slope of the outcoming planetesimal profile as we show in section 4.2.

In Fig. 6 we show the column densities of gas, dust and planetesimals for different snapshots and locations in the disk. This way one can not only see that for $\alpha_t = 10^{-3}$ plantesimals form at 2 – 3 au after a few thousand years, but also after a few ten to hundred thousand years at 20 – 30 au. Fig. 6 also shows the ratios of dust to gas, planetesimals to dust and planetesimals to initial dust. For $\alpha_t = 10^{-2}$, the zone where planetesimals are formed moves faster outward due to faster growth from dust to pebbles. We summarize the different ratios as follows:

dust-to-gas ratio $\Sigma_{\rm d}/\Sigma_{\rm g}$

This ratio is constantly decreasing since we kept the gas density constant. In the early stages of evolution $(\leq 10^6 \, {\rm yr}) \, \Sigma_{\rm d} / \Sigma_{\rm g}$ decreases faster for smaller $\alpha_{\rm t}$ because particles drift faster.

planetesimals-to-dust ratio $\Sigma_{\rm p}/\Sigma_{\rm d}$

- $\alpha_t = 10^{-3}$: from 10^4 yr on, values above unity are reached within 2 au. At 10^6 yr this ratio is > 1 almost everywhere in the disk.
- $\alpha_t = 10^{-2}$: only at late times ($\gtrsim 10^6 \, yr$) values above unity are reached.

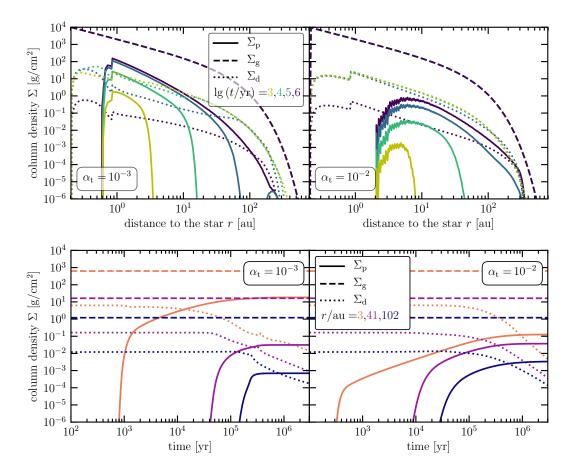


Figure 6. Evolution of the gas (dashed lines), dust (dotted lines), and planetesimal (solid lines) column densities for simulations with $\alpha_t = 10^{-3}$ (left panels) and $\alpha_t = 10^{-2}$ (right panels) where $\varepsilon = 0.1$. The upper panels show a time series of the column densities as a function of radius and the lower ones the densities at local positions as a function of time. The characteristic kink around 0.8 AU is caused by the ice line, which does not move because the temperature T(r) is not allowed to change.

planetesimals-to-initial dust ratio $\Sigma_{\rm p}/\Sigma_{\rm d}(t_0)$

- $\alpha_t = 10^{-3}$: at $10^5 10^6$ yr within 10 au values above unity are reached, indicating a larger feeding zone of planetesimals, i.e. material significantly contributing to planetesimals can come from far outside.
- $\alpha_t = 10^{-2}$: the ratio never becomes greater than 1 which indicates that fragmentation allows more time to form planetesimals out of the available material, i.e. the drift timescale of single particles *including* destruction events is slower than the timescale of planetesimal formation.

4.1. Necessity for lower turbulence (α_t) to form Earth

If our assumptions are correct, no planetesimals are formed within 2 au. The reasons for that are on the one hand the value of St_{min} and on the other hand the temperature profile. The latter dictates the radial shape of the fragmentation barrier. For a more realistic temperature model, accretion heating would lead to higher temperatures in the inner disk and a steeper slope. As a result of that the water ice line would be shifted further out. Hotter temperatures lead to a larger gas scale height and thus also to larger *d*. At the same time particles would be smaller due to the lower fragmentation barrier. Both effects would cause a planetesimal free zone, or at least a much smaller planetesimal population in the inner disk (≤ 3 au). I. e., these problems we see here would be even worse, which makes it very likely that our conclusion still holds if more physics is taken into account. As we show in Appendix E, the total mass of planetesimals in the entire disk is also problematic if α_t is high.

Yang et al. (2018) measured in shearing box simulations with non-ideal MHD and a dead zone values of the order of $\alpha_{\rm t} \sim 10^{-4}$ to 10^{-3} . In layered accretion theory values of $\alpha_{\rm t} \sim 10^{-6}$ to 10^{-4} seem to be preferred (Johansen et al. 2015). Hence, our finding is congruent with their findings.

4.2. Planetesimal column density steeper than that of initial gas and dust

Fig. 6 shows that for lower turbulence (here $\alpha_{\rm t} = 10^{-3}$) the slope of the planetesimal column density can be steeper than that of initial gas and dust. This result stems mostly from the *r*-dependency of $d \propto h_{\rm g}$. On top of this, transport phenomena can change it as well. For $\varepsilon = 0.1$, this can even be shown analytically since the pebble flux does not depend on *r* over a larger region of the inner disk (Fig. 1). We find that the final slope of the planetesimal column density is steeper than that of the gas if the effective efficiency ε/d is sufficiently small (here $0.02/h_{\rm g}$, $\varepsilon = 0.1$). If this effective efficiency is large (e.g., $0.16/h_{\rm g}$, $\varepsilon = 0.8$), the feeding zone of planetesimals is much smaller, i.e., planetesimal material stems from a local region, leading to a slope much closer to the initial dust density, which is the same as for the gas in our simulations.

If the pebble flux is constant for all r, i.e., for size distributions dominated by particles with Stokes numbers $St_{\min} \leq St \leq St_{\max}$ and sufficiently small ε/d , then we can conclude that

$$\Sigma_{\rm p} \propto \dot{\Sigma}_{\rm p} \propto \frac{v_1 \Sigma_{\rm peb}}{h_{\rm g}}$$
 (35)

where v_1 is the pebble drift speed. For a constant pebble flux, \dot{M}_{peb} , the pebble column density is given by

$$\Sigma_{\rm peb} = \frac{M_{\rm peb}}{2\pi} \frac{1}{rv_1} \tag{36}$$

leading to

$$\Sigma_{\rm p} \propto \dot{\Sigma}_{\rm p} \propto 1/(rh_{\rm g}) \propto r^{(q-5)/2}.$$
 (37)

For the temperature power-law index we used throughout this paper, q = 0.4, this gives a planetesimal column density profile of $\Sigma_{\rm p} \propto r^{-2.3}$, independent of the gas column density profile. In this case, the *slope* of the planetesimal column density $\Sigma_{\rm p}$ does not depend on ε , but the total value of $\Sigma_{\rm p}$ scales with it linearly. For regions limited by fragmentation, the condition that the flux must be dominated by pebbles $(St_{min} \leq St \leq St_{max})$ is almost always violated since fragmentation grinds particles to sizes with Stokes numbers smaller than St_{min} . Due to fragmentation events small particles are constantly replenished. But the result on the right side of proportionality (37) does not, in principal, depend on whether growth is limited by drift or fragmentation—as long as the conditions for a radius-independent pebble flux are fulfilled. Furthermore, as can be seen in Fig. 1, the pebble flux may only vary with r within roughly one order of magnitude, which is still good enough to estimate the slope of $\Sigma_{\rm p}$.

5. DISCUSSION

5.1. Limitations of the current model

In this paper, the gas density is kept constant, i.e., we neither allow the disk to evolve viscously (Lüst 1952; Pringle 1981) nor do we include sink terms such as photoevaporation (e.g. Owen et al. 2012). We also don't include a disk build up phase as tested by Birnstiel et al. (2010) or Drażkowska & Dullemond (2018). In order to isolate the influence of the new parameters of the model for analysis, we assume a constant temperature profile according to Eq. (25) and ignore viscous heating (Pringle 1981). We keep v_{drift} as for a smooth gas profile, but regions with shallow pressure profiles or even pressure bumps would slow down the drift speed. This effect was not considered here since we have a lack of information about how exactly $v_{\rm drift}$ would be affected by zonal flows, vortices, or other structures leading to a significant slowdown of particles and subsequent gravoturbulent planetesimal formation. Also, planetesimals stay in the annulus where they are born. Their mass and radius are not allowed to change, i.e., we ignore collisions between them and also growth due to pebble accretion (Ormel

& Klahr 2010), as well as radial motion. Furthermore, we can only give a first impression of how planetesimal formation is described and behaves in this model, since we have not explored the full parameter space $(M_{\text{disk}}, r_{\text{c}}, Z(t_0),...)$.

The turbulence parameter α_t mostly controls the relative velocities between grains (Brauer et al. 2008a). Though this parameter from Eq. (7) can be given by disk winds which cause the transport of angular momentum (see e.g. Papaloizou & Lin 1995; Béthune et al. 2017), it can also be entangled in, e.g., vortex formation. Hence, a trap formation time, together with a $\alpha_t(r, t)$ model, would make the results more realistic—especially in the outer disk region where it may take a long time to form vortices. Due to conservation of momentum, there is not only the influence of gas on dust but also a back-reaction of particles on gas (Tanaka et al. 2005; Nakagawa et al. 1986). This back-reaction becomes important only for $Z \gtrsim 0.1$, which is not reached in the simulations presented in this paper. But without planetesimal formation, this value can be reached in the vicinity of the ice line where particles are forced to fragment and, thus, to slow down. The sink term of pebbles due to planetesimal formation confines this effect. Furthermore, we do not consider the bouncing or charging barrier and we do not trace volatiles.

As pointed out by Drążkowska et al. (2014a), Smoluchowski solvers need a high resolution in mass to mimic the upper end of the size distribution well enough. Especially in the high $\alpha_t = 0.01$ case this upper end can be important for planetesimals formation.

5.2. Comparison to other models

In this section we will compare with the most prominent models for planetesimal formation.

5.2.1. Continuous fluffy growth

Okuzumi et al. (2012) and Kataoka et al. (2013) describe continuous growth to planetesimals. They assume that the threshold velocity for fragmentation is never reached, thus avoiding disruptive events. Without replenishment of small particles these shouldn't be seen in observations. This "fluffy path" of planetesimal formation is highly sensitive to the disk parameters (e.g. $\alpha_{\rm t}$) and works roughly up to 10 au for the conditions presented in these papers. Another problem would be that the size distribution of initial planetesimals cannot explain the kink feature we see in the size distribution of the Asteroid belt (Bottke Jr et al. 2005), the Kuiper belt (Fuentes & Holman 2008; Fraser & Kavelaars 2008), Jupiter trojans (Jewitt et al. 2000), and of Neptune trojans (Sheppard & Trujillo 2010, see their Fig. 4 for an overview) today. Even though runaway growth may start at the size of the kink feature (Kobayashi et al. 2016) which depends on the turbulence level α_t and the mass which is initially available (see their Fig. 6). But this feature is covered by the theory of planetesimal formation via gravitational instability (Morbidelli et al. 2009; Klahr & Schreiber 2015; Schreiber 2018), almost independent of disk radius and very robust against changes in α_t . However, one cannot dismiss the idea of fluffy growth entirely, especially in the early stages of particle growth. Even some planetesimal could be formed this way without a conflict with today's data.

 10^{0}

However, as shown by Krijt et al. (2015), erosion, where particles lose mass due to collisions with smaller projectiles, may prevent growth through the radial drift barrier. They also show that only for high erosion velocity values of 60 m/s porous particles can overcome this barrier within 10 au for a minimum mass solar nebula (Weidenschilling 1977; Hayashi 1981).

5.2.2. Lucky particle growth

By including a Maxwell-Boltzmann like velocity distribution, lucky particle effects can occur as described by Windmark et al. (2012) and tested by Drążkowska et al. (2014b) and Estrada et al. (2016). I.e., growth barriers are smoothed out or can be overcome by low velocity collisions leading to growth where the mean collisional speed would lead to bouncing or fragmentation. Although these low velocity collisions have a low probability, by experiencing multiple lucky collisions in a row, the growth barriers can be overcome. In the case of the bouncing barrier, this effect is even stronger because higher collision velocities lead only to bouncing, i.e. no disruption but possible further compactification, but low velocity collisions let the grains grow. Therefore, the bouncing barrier may not be a strict solid barrier as long as the growth timescale (considering bouncing) is sufficiently small. By overcoming the bouncing and fragmentation barrier, these particles present the seeds for a sweep-up scenario which can cause a growth process toward planetesimal size.

But this path is quite inefficient in forming planetesimals and it did not take drift into account. The key here is to have most collision partners leading to mass transfer or sticking. But a lower fragmentation threshold speed within the ice line would basically make it impossible to grow beyond the barriers (or very unlikely). And in the outer disk, drift is removing the lucky particles faster than they can grow beyond the bouncing barrier (Drążkowska et al. 2014b; Estrada et al. 2016).

5.2.3. Planetesimal formation directly regulated via streaming instability

Drążkowska et al. (2014a) and Drążkowska et al. (2016) proposed a parameterized formation model of planetesimals by asking when and where the pebble density (St > 0.01) in the disk midplane reaches a critical value of $\rho_d/\rho_g = 1$, assuming a balance of sedimentation and vertical diffusion of pebbles. At this critical dust-to-gas ratio it can be argued that the streaming instability will be triggered (Youdin & Goodman 2005). But as was shown by Johansen et al. (2009b), Carrera et al. (2015), and Yang et al. (2017) triggering the streaming instability at $\rho_{\rm d}({\rm St} > 10^{-2})/\rho_{\rm g} = 1$ is not sufficient to create strong enough over-densities to lead to gravitational collapse. The additional criterion to have the total local column density dust-to-gas ratio (Σ_d/Σ_g) increased by a factor of 2–4 seems to be implicitly tested by having sufficient sedimentation even at $\alpha_t = 10^{-4}$ as vertical diffusion. But, as argued by Drażkowska et al. (2016), and also shown by Carrera et al. (2017, see their Fig. 2), reaching the critical midplane dust-to-gas ratio is typically the stronger condition. Similar to our ansatz, Drążkowska et al. (2016) convert pebbles into planetesimals with a certain efficiency per orbit, where the column density

Figure 7. Snapshots from 10³ yr (yellow) to 10⁶ yr (purple) of the dust-to-gas ratio in the disk midplane of $10^{-2} < St < 10$ particles (solid) and the column density ratio $Z = \Sigma_d / \Sigma_g$ of all particles

 $< \mathrm{St} < 10)/\rho_{\mathrm{g}}$

 $\rho_{\rm d}(10^{-1})$

Figure 7. Snapshots from 10 yr (yelow) to 10 yr (piple) of the dust-to-gas ratio in the disk midplane of $10^{-2} < \text{St} < 10$ particles (solid) and the column density ratio $Z = \Sigma_d/\Sigma_g$ of all particles (dashed). The turbulence level is $\alpha_t = 10^{-3}$. Though the dust scale height from Dubrulle et al. (1995), see Eq. (12), is only valid for St < 1 particles, to follow and compare to Drążkowska et al. (2016) we adopted this expression also for particles with larger Stokes numbers (in the outer disk). Particles close to the outer edge of the disk can reach large Stokes numbers > 1 due to the low gas density. At 10^6 yr the midplane dust-to-gas ratio is smaller than Z since most of the mass is not in $10^{-2} < \text{St} < 10$ particles anymore.

formation rate $\dot{\Sigma}_{\rm p} \propto \Sigma_{\rm d} ({\rm St} > 10^{-2})$ in their model. I.e., they use a local approach whereas we focus on the pebble delivery via the local pebble flux.

In the work of the follow-up paper by Drążkowska & Alibert (2017), they follow a trap that will actually show up in 1D radial disk models, e.g. pebble pile beyond the (water) ice line due to traffic jam and recondensation of water vapor. This means planetesimal formation will mainly happen outside of and close to the ice line in their model. As a result, planetesimals will be confined to a relatively narrow region between 2 and 5 au. Besides that they likely will be too water rich to explain the composition of terrestrial planets. Not only are planetesimals only formed where the water ice line is moving (relatively small annulus compared to the disk size), but the time for planetesimal formation is also very limited ($\sim 2 - 3 \cdot 10^5$ yr).

Since in our model planetesimals are also formed in the outer disk, less material will reach the inner part. Hence, we may not reach their condition $\rho_{\rm d}({\rm St} > 10^{-2})/\rho_{\rm g} \ge 1$, which we illustrate in Fig. 7. Even though the backreaction of particles on gas and the effect of collective drift may not be important here, tracing water vapor could make a difference. Nevertheless, we don't reach the condition used by Drążkowska et al. (2016) since the midplane dust-to-gas ratio is more than one order of magnitude below the critical value of unity over almost the entire disk. In principle, a combined formation model of both pebble flux regulated formation in pressure bumps and the local conversion could coexist. Maybe photoevaporation can reduce the gas content at late times ($\gtrsim 10^6$ yr) so much that the condition can be reached in some parts of the disk.

We would like to emphasize that streaming instability per se is *not* mandatory for gravitational assisted planetesimal formation, and in fact it prevents planetesimal

 $\alpha_{\rm t}=10^{-3}$

Overview of different approaches leading to streaming instability (SI) or planetesimals (ptes). With $\alpha_t = 0$ we mean that there is no turbulence active, or only turbulence stemming from streaming instability itself. The second quantity is the sub-Keplerianness, defined as $\eta := 1/2 \cdot (h_g/r)^2 \cdot d\ln \rho_g/d\ln r$. In the third column with "feedback" we mean particle-gas coupling such that momentum is also transferred to the gas if particles loose momentum due to the interaction with the gas. The velocity dispersion of particles is δv , Ω is the Kepler frequency, and G the gravitational constant. For larger particles δv decreases, allowing gravitational instability for large particles (Weidenschilling 1995). The question mark in the third row indicates that one cannot be entirely sure that streaming instability is active.

		input		re	sult	
$lpha_{ m t}$	η	feedback	$Z = \Sigma_{\rm d} / \Sigma_{\rm g}$	SI	ptes	references
= 0	= 0	no	$> \Omega \delta v / (\pi G \Sigma_{\rm g})$	no	yes	Safronov (1969); Goldreich & Ward (1973); Youdin & Shu (2002)
> 0	> 0	no	0.01	no	yes	Johansen et al. (2006)
> 0	> 0	yes	0.01	?	yes	Johansen et al. (2007)
= 0	> 0	yes	0.01	yes	no	Johansen et al. (2007)
= 0	> 0	yes	$\gtrsim 0.03$	yes	yes	Johansen et al. (2009b); Simon et al. (2016); Àbod et al. (2018, $Z = 0.1$, η varies)

formation for low enough overall dust-to-gas ratios in the disk (Johansen et al. 2007). As in star formation (Klessen et al. 2005), turbulence plays a dual role. On global scales it promotes planetesimal formation by leading to clumps and enhancing the local dust-to-gas ratio, while at the same time it can prevent collapse on smaller scales by diffusing material away. I.e., turbulence stabilizes dust against collapse on small scales (Schreiber 2018). Also the resulting planetesimal size is a question of particle diffusion, which does not necessarily have to stem from streaming instability. We summarize the work that has been done on fundamental research concerning planetesimal formation with and without turbulence in Table 2. If disk models assume some non-zero value for α_t as in Drążkowska et al. (2016), it means that large scale turbulence is active. Whether there is a critical Z, $\rho_{\rm d}/\rho_{\rm g}$ or streaming instability criterion for these turbulent cases (magneto-rotational instability (MRI) etc.) in order to form planetesimals has not been studied so far. The simulations by Johansen et al. (2007) and Johansen et al. (2011) were in fact for MRI turbulent cases, and found planetesimal formation in zonal flows with streaming instability playing a minor role in enhancing perturbations on smaller scales. Planetesimals formed with and without particle feedback, i.e., streaming instability. These simulations unfortunately had to use quite large particles (St = 0.25), which is due to the problem of covering the large scales of MRI turbulence on scales of $\sim h_{\rm g}$, whereas the streaming instability unstable wavelength for smaller Stokes number particles of St = 0.1 - 0.01 is more like $0.01h_{\rm g}$. This makes 3D simulations of MRI and streaming instability leading to planetesimal formation for small Stokes numbers too challenging at the moment.

Higher Z damps streaming instability (Schreiber 2018), which means lower diffusion. And when there is less diffusion, planetesimals form (i.e., for weaker streaming instability), as seen in Bai & Stone (2010, see their table 2 and their section 7.2.4.). In our Table 2 we collect evidence that streaming instability is not needed for planetesimal formation, but it is a controlling effect it can even prevent the formation. Hence, we suggest following Johansen et al. (2006) and calling the process "gravoturbulent planetesimal formation". Remember, in a disk without a local radial pressure gradient, there is no streaming instability and the Goldreich & Ward (1973) mechanism will work perfectly as recently demonstrated by Abod et al. (2018).

Auffinger & Laibe (2017) find streaming instability to be active in local pressure maxima, despite the pressure

gradient vanishing locally. Whether this triggering of streaming instability has an impact on the formation of planetesimals has not been studied in detail. Yet, Johansen et al. (2007) and Johansen et al. (2011) find indeed the formation of planetesimals in these bumps, leaving the role of streaming instability undetermined so far. Furthermore, there can also be streaming instability in the $r-\varphi$ (radial-azimuthal) plane (Schreiber & Klahr 2018).

6. CONCLUSION AND OUTLOOK

We presented a new model for the planetesimal formation rate that is directly linked to the local pebble flux—and not local dust-to-gas ratio or local density relying on parameters such as lifetime of pressure-bump structures, contributing particle Stokes numbers (St_{min} & St_{max}), the radial particle trap density (1/d), and an efficiency parameter ε describing the conversion from pebbles to planetesimals. We have implemented the presented model into a sophisticated dust and gas evolution code, where we switched off gas evolution. This model was investigated for two different values of the turbulence parameter, $\alpha_t = 10^{-3}$ (moderate turbulence) and 10^{-2} (strong turbulence), as well as two different efficiency values, $\varepsilon = 0.1$ and 0.8. The results can be summarized as follows:

- This model is the first one creating planetesimals *everywhere* in the disk from a few au to a few hundred au.
- The resulting planetesimal distribution and the total mass of initial planetesimals highly depends on the level of turbulence (α_t value), i.e. whether particle growth is limited by fragmentation or drift.
- If the disk is fragmentation limited, higher ε/d leads to higher planetesimal formation rates, but these also decline faster. Nevertheless, higher efficiencies yield more planetesimals.
- If the disk is mostly limited by drift, material drifts faster and particles which were not converted into planetesimals in the outer disk can build planetesimals in the inner part. That is, if the level of turbulence is not too high (here moderate turbulence for $\alpha_t = 10^{-3}$), the slope of the final planetesimal profile can be steeper than that of initial dust and gas. The overall planetesimal profile Σ_p looks also more like a power-law in the inner disk part, with

an exponential roll off in the outer part for lower turbulence.

- A few planetesimals should have formed in the terrestrial region. Thus, strong turbulence ($\alpha_{\rm t} = 10^{-2}$) seems to be unlikely for the Solar Nebula in order to form the Solar System, especially Earth—at least as long as the minimum Stokes number contributing to planetesimal formation is as high as St_{min} = 10^{-2} and the efficiency parameter ε is not very high ($\gtrsim 0.8$ for $d = 5h_{\rm g}$).
- The late stage planetesimal-to-dust ratios indicate a larger feeding zone of planetesimals, i. e. material forming planetesimals can originate from far away if ε/d is small. Here, it is difficult to tell how small exactly, since the feeding zone will stretch with smaller values of that ratio. In this paper, $0.1/(5h_{\rm g})$ is small compared to $0.8/(5h_{\rm g})$. But one has to investigate in the future how exactly this feeding zone scales with ε/d .

Future work will analyze the influence of disk evolution and other disk parameters such as the initial disk mass and disk size. Implementing of a proper temperature model with accretion heating, photoevaporation, planetesimal collisions, and pebble accretion will be the focus of future work. For an upcoming study, one could compare the outcome of our simulations for the initial planetesimal population with constraints in special regions of the solar nebula to exclude certain pairings of disk parameters, or even extreme cases for specific parameters such as $\alpha_t \geq 10^{-2}$. The efficiency parameter ε of the combination of trapping and planetesimal formation can depend on both the particle Stokes number and the disk radius. Fluid dynamics codes have to show how this efficiency depends on particle and disk properties. In this paper, we assumed that particle traps are present from the beginning of the simulation. In reality these traps will take some time to form. Thus, one could introduce another parameter which describes the trap formation time. During this time, particles can drift inward, reducing the mass reservoir and the pebble flux available for transformation into planetesimals once particle traps are considered to be active.

C.L. is thankful to Andreas Schreiber, Joanna Drażkowska, Cornelis Dullemond, Akimasa Kataoka, Joachim A. Maruhn, Andrew Youdin, Konstantin Gerbig, Katherine Kretke, Hans Baehr, and Vincent Carpenter for helpful discussions. We also thank the anonymous referee for a useful report. This work was funded by the Deutsche Forschungsgemeinschaft (DFG, German Research Foundation) as part of the Schwerpunktprogramm (SPP, Priority Program) SPP 1833 "Building a Habitable Earth" and in part at KITP Santa Barbara by the National Science Foundation under Grant No. NSF PHY17-48958. Part of this work was performed at the Aspen Center for Physics, which is supported by National Science Foundation grant PHY-1607761. This research was supported by the Munich Institute for Astroand Particle Physics (MIAPP) of the DFG cluster of excellence "Origin and Structure of the Universe". T.B. acknowledges funding from the European Research Council (ERC) under the European Union's Horizon 2020 research and innovation program under grand agreement No. 714769 and funding from the DFG Ref no. FOR 2634/1.

APPENDIX

A. THE COAGULATION APPROACH

The first mathematical expression (in discrete form) for the coagulation process was obtained by von Smoluchowski (1916). It was first written in integral form by Schumann (1940), which is appropriate for a continuous mass spectrum. Consider a dust grain distribution $n_{\rm m}(m,r,z)$ as the number of particles per spatial volume and per particle mass interval [m, m+dm]. In protoplanetary disks, $n_{\rm m}$ is a function of the solid particle mass m as well as the distance r and height z (cylindrical coordinates). Since we assume a cylindrically symmetric system, the quantities do not depend on the azimuthal angle φ . Thus, the total dust mass density is

$$\rho_{\rm d}(r,z) = \int_0^\infty \mathrm{d}m \ n_{\rm m}(m,r,z) \cdot m. \tag{A1}$$

A further generalized coagulation equation including fragmentation would be (see e.g., Barrow 1981; Birnstiel et al. 2010)

$$\frac{\partial}{\partial t}n_{\rm m}(m,t,r,z) = \int_0^\infty \mathrm{d}m_1 \int_0^\infty \mathrm{d}m_2 \ K(m,m_1,m_2,r,z) \\\times n_{\rm m}(m_1,r,z)n_{\rm m}(m_2,r,z),$$
(A2a)

where the reaction kernel is given by

$$K(m, m_1, m_2) := \frac{1}{2} C(m_1, m_2) \cdot \delta(m_1 + m_2 - m) - C(m_1, m_2) \cdot \delta(m_2 - m) + \frac{1}{2} F(m_1, m_2) \cdot \mathcal{D}(m, m_1, m_2) - F(m_1, m_2) \cdot \delta(m - m_2).$$
(A2b)

In this expression

 $C(m_1, m_2) := p_{\mathbf{c}}(m_1, m_2, \Delta v) \cdot \Delta v(m_1, m_2) \cdot \sigma(m_1, m_2)$

is the coagulation kernel,

$$F(m_1, m_2) := p_f(m_1, m_2, \Delta v) \cdot \Delta v(m_1, m_2) \cdot \sigma(m_1, m_2)$$

the fragmentation kernel, and

$$\sigma(m_1, m_2) = \pi(a_1 + a_2)^2$$

the geometrical cross section , where a_i is the particle radius of the colliding particle with mass m_i . p_c and p_f denote the probability that a collision between two particles of mass m_1 and m_2 with a relative velocity Δv at collision leads to coagulation or fragmentation ($p_c + p_f = 1$), respectively. Colliding particles with m_1 and m_2 give a gain term for particles with mass m, determined by the distribution of fragments $\mathcal{D}(m, m_1, m_2)$, where we assume that the distribution is a power-law according to

$$n_{\rm m} \,\mathrm{d}m \propto m^{-\xi} \,\mathrm{d}m.$$
 (A3)

We follow Brauer et al. (2008a) and use $\xi = 1.83$, but this power-law index may depend on the collision speed (Husmann 2017, his section 4.2). The Dirac delta-distribution is denoted by $\delta(\cdot)$.

The first term in Eq. (A2b) corresponds to an increasing number of particles with mass m due to grain growth, i.e., particles with masses m_1 and $m-m_1$ coagulate. The second term represents the loss of particles with mass m $(m_1 \text{ coagulates with } m)$. The third term stands for the fragmentation due to a collision between particles with mass m_1 and m_2 , and includes the fact that subsequently a distribution of some of their mass will occur via fragmentation to smaller sizes. The fourth term describes the fragmentation of particles with mass m_1 and m and thus represents the loss of particles with mass m. The factors 1/2 eliminate double counting of the collisions increasing the number of particles of mass m. We use 27 bins per size decade. The radial grid has 300 points spanning from 0.2 to 800 au. The grid points are logarithmically equally spaced, both in mass and disk radius. In order to optimize computational time, we only numerically consider mass cells up to twice the mass of the current maximum mass in the system at each disk radius, similar to section 2.2 of Lee (2000).

In general, all these quantities can also depend on other material properties such as composition, porosity and charge. To keep it simple we consider just the mass of the colliding particles. As Eq. (A2a) is proportional to the product of two densities and particle densities become larger toward the mid-plane due to vertical settling, we follow Birnstiel et al. (2010) and approximate the kernels by the mid-plane values. However, the z-dependence is eliminated by vertical integration, assuming a Gaussian z-profile for the particle density. In the code, the *discrete* Smoluchowski equation is solved numerically. See Appendix A of Birnstiel et al. (2010) for details.

B. RADIAL PARTICLE VELOCITIES DOMINATED BY GAS FLOW

It is worthwhile to estimate the Stokes number below, which the first velocity term in Eq. (16) dominates. Therefor we use

$$h_{\rm g} \propto r^{(3-q)/2},$$
 (B1)

assuming a falling temperature power-law with exponent q. Further, we assume a gas column density profile following Eq. (20) with $\gamma = 1$, $r_c = 35$ au. This leads to the logarithmic pressure gradient

$$\frac{\partial \ln P}{\partial \ln r} = -\gamma - \frac{3+q}{2} - (2-\gamma) \left(\frac{r}{r_{\rm c}}\right)^{2-\gamma} \tag{B2}$$

which is obtained by using $P = c_{\rm s}^2 \rho_{\rm g}$ for mid-plane values, see Eq. (10). There are regions in the *r*-St space where the total particle velocity is dominated by the gas velocity, i. e., by the left term in Eq. (16). We will now determine the condition on the Stokes number for this term to dominate the radial velocity. In the most cases the dust-to-gas ratio is small on large scales, thus, we assume $\rho_{\rm d}/\rho_{\rm g} \ll 1$. This way we obtain

$$\frac{3}{\Sigma_{\rm g}\sqrt{r}} \left| \frac{\partial}{\partial r} (\Sigma_{\rm g} \nu \sqrt{r}) \right| \ge \operatorname{St} \frac{h_{\rm g}}{r} \left| \frac{\partial \ln P}{\partial \ln r} \right| c_{\rm s} \tag{B3}$$

which can be written in the form

$$\frac{3}{r}\nu\left|\frac{\partial}{\partial \ln r}\ln\left(\Sigma_{\rm g}\nu\sqrt{r}\right)\right| \ge \operatorname{St}\frac{h_{\rm g}}{r}\left|\frac{\partial \ln P}{\partial \ln r}\right|c_{\rm s} \tag{B4}$$

By inserting the turbulent viscosity from Eq. (7) as well as Eqns. (B1) and (B2) we get, for a constant α_t (after rearranging)

$$3\alpha_{t} \left| -\gamma - (2 - \gamma) \left(\frac{r}{r_{c}} \right)^{2-\gamma} + \frac{3-q}{2} - \frac{q}{2} + \frac{1}{2} \right|$$

$$\geq St \left[\gamma + \frac{3+q}{2} + (2-\gamma) \left(\frac{r}{r_{c}} \right)^{2-\gamma} \right]$$
(B5)

which finally yields Eq. (23). If $\rho_{\rm d}/\rho_{\rm g} \ll 1$ is not fulfilled, this value has to be multiplied by $[1 + (\rho_{\rm d}/\rho_{\rm g})^2]$ for mid-plane values. Since $\Sigma_{\rm g}$ decreases exponentially for $r/r_{\rm c} > 1$, whereas $\nu \sqrt{r}$ increases with r, there exists a radius from which gas is flowing outward. This outflow of gas can drag dust with sufficiently small Stokes numbers along. The transition radius where the gas velocity $u_{\rm r}$ switches from an inflow $(u_{\rm r} < 0)$ to an outflow $(u_{\rm r} > 0)$ can be computed the same way:

$$u_{\rm r} \stackrel{!}{\geq} 0$$

leads with Eq. (14) to

$$\frac{\partial}{\partial \ln r} \ln \left(\Sigma_{\rm g} \alpha_{\rm t} h_{\rm g} c_{\rm s} \sqrt{r} \right)$$
$$= -\gamma - (2 - \gamma) \left(\frac{r}{r_{\rm c}} \right)^{2 - \gamma} + 2 - q \le 0 \qquad (B6)$$

giving

$$r \ge \left(\frac{2-q-\gamma}{2-\gamma}\right)^{1/(2-\gamma)} r_{\rm c}.$$
 (B7)

Since in our simulations the pressure gradient is always negative, drift is also always pointing inward. In this case, the region of outflowing solid matter in the r-St space is given by Eq. (23), giving the Stokes number of the velocity sign flip, and Eq. (B7), giving the disk radius beyond which gas, and thus also these particles, are flowing outward.

C. AVERAGED SIZE OF PLANETESIMAL FORMING MATERIAL

What is the average size of the material which is building planetesimals? To answer this question we use flux averaging such that

$$\overline{X} := \frac{\sum_{\mathrm{St}_{\min} \leq \mathrm{St} \leq \mathrm{St}_{\max}} X |v_{\mathrm{drift}}(r, \mathrm{St})| \Sigma_{\mathrm{d}}(r, \mathrm{St})}{\sum_{\mathrm{St}_{\min} \leq \mathrm{St} \leq \mathrm{St}_{\max}} |v_{\mathrm{drift}}(r, \mathrm{St})| \Sigma_{\mathrm{d}}(r, \mathrm{St})} \times \theta(\dot{M}_{\mathrm{peb}} - \dot{M}_{\mathrm{cr}}), \qquad (C1)$$

where X is either Stokes number, St, or particle radius, a, and the sum goes over all particles with Stokes number in the range between St_{min} and St_{max} . The Heaviside function reflects the condition (5). We use a flux average, since in our model the contribution to planetesimals scales with it. Fig. 8 shows that the flux averaged particle size building planetesimals is roughly a constant over

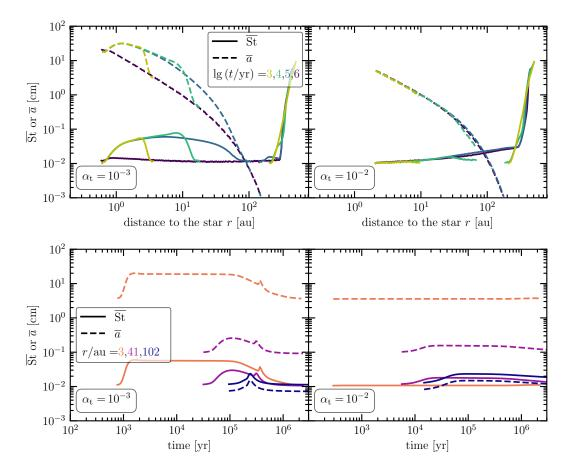


Figure 8. Evolution of the flux averaged Stokes numbers in the mid-plane (solid) and particle radii (dashed) for a simulation with $\alpha_t = 10^{-3}$ (left panels) and $\alpha_t = 10^{-2}$ (right panels). Both are shown as a time series as a function of radius (top panels) and for different radii as a function of time (bottom panels). In all plots the left axis belongs to \overline{St} and the right one to \overline{a} according to the definition in Eq. (C1).

time, as long as the dust-to-gas ratio is high enough to keep the drift limit close to the fragmentation barrier. The large peak beyond 300 au stems from the exponential drop in gas density. This yields planetesimals which are built from ~ µm-sized particles. The *r*-dependence of \bar{a} is mostly determined by the gas column density $\Sigma_{\rm g}$, as can be seen from the almost *r*-independent $\overline{\rm St}$ values at 10⁶ yr, which transforms $\overline{\rm St}$ via Eq. (13) into $\bar{a} \propto \Sigma_{\rm g}$.

D. NECESSITY OF St_{min} AND St_{max}

If the flux is not dominated by particles in the range $St_{min} \leq St \leq St_{max}$, these parameters become very important. Though, St_{max} is only important for the outer disk part where the gas density becomes very low, leading to high Stokes numbers > 1 even for the smallest particles in the simulation $(0.1\,\mu\text{m})$. Fluid dynamical simulations have to show which values of the Stokes number represent the boundaries at which both particle trapping and planetesimal formation can occur in a gravoturbulent scenario. One prerequisite would be the onset of streaming instability which can further regulate planetesimal formation after enough mass has been accumulated. In Fig. 1 we plot both the particle flux fulfilling $10^{-2} = St_{min} \leq St \leq St_{max} = 10$ and the flux of all particles. In the extreme case where $St_{min} = 0$

and $St_{max} = \infty$, the difference between the total flux (dashed lines) and the pebble flux shown (solid lines, $St_{min} = 10^{-2}$, $St_{max} = 10$) would also yield a difference in planetesimals. Since the particles' contribution to planetesimals is weighted by the contribution of their flux to the overall pebble flux, smaller particles also contribute less. Smaller values of St_{min} , say 10^{-3} , would lead to earlier planetesimal formation, which also persists longer. The edges of the planetesimal zone would also stretch out.

E. TOTAL DUST AND PLANETESIMAL MASS IN THE DISK

Fig. 9 shows the integrated mass of planetesimals and smaller particles. Reaching the total solid mass of the MMSN does not necessarily imply that the result is compatible with planetesimal formation in the Solar Nebula. It is more like a necessary condition and, therefore, knowledge about the planetesimal distribution as a function of radius is mandatory. For $\alpha_t = 10^{-2}$ values over the MMSN mass can be reached only for high ε (here 0.8), which is unlikely since the efficiency in the planetesimal formation process itself is already lower (Schreiber 2018, see κ in his Table 7.3).

High α_t leads to wider regions which are fragmentation limited. Hence, more mass is in small, slow drifting parti-

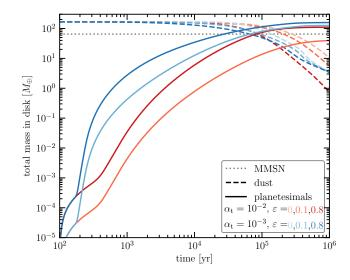


Figure 9. Total planetesimal mass (solid lines) and total mass of solids not in planetesimals (dashed lines) as a function of time. The gray dotted line shows the total mass in solids of the minimum mass Solar Nebula (MMSN), after Weidenschilling (1977) and Hayashi (1981). For this plot the same parameters were used as in Fig. 4.

cles. The total mass strongly depends on ε . Whereas for mostly drift limited disks, the mass reservoir in the outer disk is transported to the inner part much faster. Over this long distance, particles which were not transformed into planetesimals in the outer part may turn into one in the inner part. This can lead to similar disk masses of the planetesimal population but with a different *r*-dependent distribution.

F. ORIGIN OF PARTICLES BEYOND GROWTH BARRIERS

Physical and numerical diffusion mix particles radially, which can lead to particles larger than the growth barriers. They can remain there for a long time if the particle density is low enough to keep collision rates small, see figures 10 and 11. Converting particle radius into Stokes number, this effect looks more extreme in the outer disk (figures 2 and 3) because the gas density decreases with disk radius.

G. MORE DETAILED DERIVATION OF THE PLANETESIMAL FORMATION CONDITION

In order to be able to form planetesimals, there exists a critical cloud diameter l_c that has to be reached in order for the cloud to be able to contract while an underlying turbulent particle diffusion is trying to dissolve it (Schreiber 2018, his section 3.3). This critical length scale can be derived by equating the diffusion and collapse timescale leading to

$$l_{\rm c} = \frac{2}{3} \sqrt{\frac{\delta}{\mathrm{St}}} h_{\rm g}.$$
 (G1)

Here, δ is the dimensionless diffusion parameter (diffusion constant over $c_{\rm s}h_{\rm g}$) which acts on the scale of $l_{\rm c}$. Particles have to concentrate and reach Hill density $\rho_{\rm Hill}$ in a volume l_c^3 . I. e., under self-gravity particles will settle to an effective scale height $\ell_z = l_c$ in the z-direction and concentrate azimuthally out of a full $2\pi r$ ring to a length

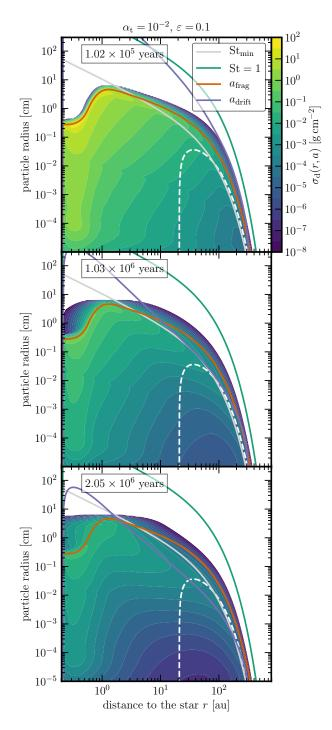


Figure 10. Same as Fig. 2 but showing particle column density per size bin (color) as function of particle radius. Furthermore, instead of the snapshot at 10^4 yr we show $2 \cdot 10^6$ yr. The gray line shows the size above which particles can potentially contribute to planetesimal formation.

of $\ell_{\varphi} = l_c$. In the radial direction the particles that have been in the trap structure of radial extent d_r will be concentrated within the length $\ell_r = l_c$, and the particles that would drift the radial distance $|v_{\text{peb}}(t_0, \text{St})| \tau$ during the time τ are also concentrated within $\ell_r = l_c$. We add the factor $4\pi/3$ because these particles are more likely to concentrate into a spherical shape than a cubic one. The

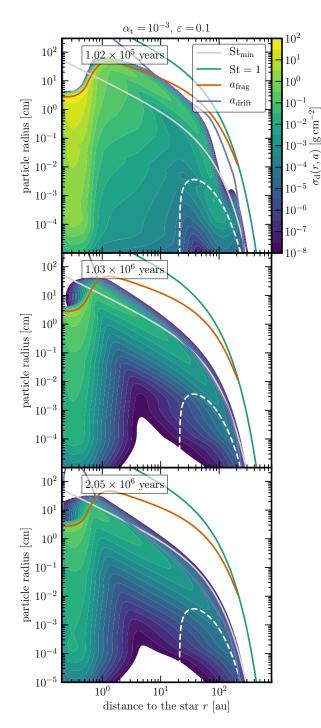


Figure 11. Same as Fig. 3 but showing particle column density per size bin (color) as function of particle radius. Furthermore, instead of the snapshot at 10^4 yr we show $2 \cdot 10^6$ yr. The gray line shows the size above which particles can potentially contribute to planetesimal formation.

condition for planetesimal formation then reads

$$\rho_{\text{Hill}} \leq \rho_{\text{peb,l}_{c}} \approx \frac{\varepsilon}{(4\pi/3)\ell_{z}\ell_{r}\ell_{\varphi}/(2\pi r)} \\ \sum_{\text{St_{min}} \leq \text{St} \leq \text{St}_{max}} \left(\int_{r-d_{r}/2}^{r+d_{r}/2} \Sigma_{\text{peb}}(t_{1}, \text{St}) \, \mathrm{d}r + \underbrace{\int_{t_{1}}^{t} \Sigma_{\text{peb}}(t, \text{St}) |v_{\text{peb}}(t, \text{St})| \, \mathrm{d}t}_{\approx \Sigma_{\text{peb}}(t_{0}, \text{St}) |v_{\text{peb}}(t_{0}, \text{St})|\tau} \right).$$
(G2)

The second term will mostly dominate the first term. The expression

$$\frac{4\pi}{3}l_{\rm c}^3\rho_{\rm Hill} = m_{\rm p} \tag{G3}$$

gives the resulting planetesimal mass (Klahr & Schreiber 2015; Schreiber 2018) and, by neglecting the first term, we obtain the same condition as in Eq. (5).

The timescale over which the concentration will occur is assumed to be the lifetime of these structures, $\tau = \tau_1$. Since we need a local criterion to make the model work, we have to assume that the particle flux does not change significantly over τ , or if it does, that it will still lead to the same result of either reaching or not reaching Hill density.

REFERENCES

- Abod, C. P., Simon, J. B., Li, R., Armitage, P. J., Youdin, A. N., & Kretke, K. A. 2018, arXiv preprint arXiv:1810.10018
 Adachi, I., Hayashi, C., & Nakazawa, K. 1976, Progress of Theoretical Physics, 56, 1756
 Andrews, S. M. et al. 2018, ApJL, 869, L41
 Andrews, S. M., Wilner, D., Hughes, A., Qi, C., & Dullemond, C. 2010, ApJ, 723, 1241
 Arlt, R., & Urpin, V. 2004, A&A, 426, 755
 Auffinger, J., & Laibe, G. 2017, MNRAS, 473, 796
 Bai, X.-N., & Stone, J. M. 2010, ApJ, 722, 1437
 —. 2014, ApJ, 796, 31
 Balbus, S. A., & Hawley, J. F. 1991, ApJ, 376, 214
 Barker, A. J., & Latter, H. N. 2015, Mon. Not. R. Astron. Soc., 450, 21

- 450, 21 Barrow, J. D. 1981, Journal of physics A: Mathematical and
- Barrow, J. D. 1991, Journal of physics A. Mathematical and General, 14, 729 Beitz, E., Güttler, C., Blum, J., Meisner, T., Teiser, J., & Wurm, G. 2011, ApJ, 736, 34 Béthune, W., Lesur, G., & Ferreira, J. 2016, A&A, 589, A87 Béthune, W., Lesur, G., & Ferreira, J. 2017, A&A, 600, A75 Birnstiel, T., Dullemond, C. P., & Brauer, F. 2010, A&A, 513, A70

- A 79 Birnstiel, T., Fang, M., & Johansen, A. 2016, Space Science Reviews, 205, 41 Birnstiel, T., Klahr, H., & Ercolano, B. 2012, A&A, 539, A148 Blum, J. et al. 2017, MNRAS, 469, S755 Blum, J., & Münch, M. 1993, Icarus, 106, 151 Blum, J., & Wurm, G. 2008, Annu. Rev. Astron. Astrophys., 46, 21

- 21Bottke Jr, W. F., Durda, D. D., Nesvorný, D., Jedicke, R., Morbidelli, A., Vokrouhlický, D., & Levison, H. 2005, Icarus, 175.111
- Brauer, F., Dullemond, C. P., & Henning, T. 2008a, A&A, 480, 859
- Brauer, F., Henning, T., & Dullemond, C. P. 2008b, A&A, 487, L1
- Carrera, D., Gorti, U., Johansen, A., & Davies, M. B. 2017, ApJ, 839, 16
- Johansen, A., & Davies, M. B. 2015, A&A, 579, A43

- 839, 16
 Carrera, D., Johansen, A., & Davies, M. B. 2015, A&A, 579, A4
 Carry, B. 2012, Planetary and Space Science, 73, 98
 Chiang, E., & Goldreich, P. 1997, ApJ, 490, 368
 Cuzzi, J. N., Hogan, R. C., Paque, J. M., & Dobrovolskis, A. R. 2001, ApJ, 546, 496
 Cuzzi, J. N., Hogan, R. C., & Shariff, K. 2008, ApJ, 687, 1432

- Delbo, M., Walsh, K., Bolin, B., Avdellidou, C., & Morbidelli, A. 2017, Science, 357, 1026
 Dittrich, K., Klahr, H., & Johansen, A. 2013, ApJ, 763, 117
 Drążkowska, J., & Alibert, Y. 2017, A&A, 608, A92
 Drążkowska, J., Alibert, Y., & Moore, B. 2016, A&A, 594, A105
 Drążkowska, J., & Dullemond, C. P. 2018, A&A, 614, A62
 Drążkowska, J., Windmark, F., & Dullemond, C. 2013, A&A,

- 556. A37

20

- Drążkowska, J., Windmark, F., & Dullemond, C. P. 2014a, A&A, 567, A38
- Drążkowska, J., Windmark, F., & Okuzumi, S. 2014b,

- Drążkowska, J., Windmark, F., & Okuzumi, S. 2014b, Proceedings of the International Astronomical Union, 9, 208
 Dubrulle, B., Morfill, G., & Sterzik, M. 1995, Icarus, 114, 237
 Dullemond, C., & Dominik, C. 2005, A&A, 434, 971
 Dullemond, C. P. et al. 2018, ApJL, 869, L46
 Epstein, P. S. 1924, Physical Review, 23, 710
 Estrada, P. R., Cuzzi, J. N., & Morgan, D. A. 2016, ApJ, 818, 200
 Fraser, W. C., & Kavelaars, J. 2008, The Astronomical Journal, 137, 72
 Fu, W., Li, H., Lubow, S., Li, S., & Liang, E. 2014, ApJL, 795, L39

- L39
 Fuentes, C. I., & Holman, M. J. 2008, ApJ, 136, 83
 Goldreich, P., & Ward, W. R. 1973, ApJ, 183, 1051
 Gundlach, B., & Blum, J. 2014, ApJ, 798, 34
 Güttler, C., Blum, J., Zsom, A., Ormel, C. W., & Dullemond, C. P. 2010, A&A, 513, A56
 Hayashi, C. 1981, Progress of Theoretical Physics Supplement, 70

- Hayashi, C. 1981, Progress of Theoretical Physics Supplement, 70
 Huang, J. et al. 2018, ApJL, 869, L42
 Husmann, T. 2017, PhD thesis, University of Duisburg-Essen
 Jewitt, D. C., Trujillo, C. A., & Luu, J. X. 2000, The
 Astronomical Journal, 120, 1140
 Johansen, A., Henning, T., & Klahr, H. 2006, ApJ, 643, 1219
 Johansen, A., Klahr, H., & Henning, T. 2006, ApJ, 636, 1121
 2011, A&A, 529, A62
 Johansen, A., Mac Low, M.-M., Lacerda, P., & Bizzarro, M. 2015, Science Advances, 1, e1500109
 Johansen, A., Oishi, J. S., Mac Low, M.-M., Klahr, H., Henning, T., & Youdin, A. 2007, Nature, 448, 1022
 Johansen, A., Youdin, A., & Klahr, H. 2009a, ApJ, 697, 1269
 Johansen, A., Youdin, A., & Mac Low, M.-M. 2009b, ApJL, 704, L75

- L75Johansen, A., & Youdin, A. N. 2007, ApJ, 662, 627 Johansen, A., Youdin, A. N., & Lithwick, Y. 2012, A&A, 537,
- A125
- Kataoka, A., Tanaka, H., Okuzumi, S., & Wada, K. 2013, A&A, 557, L4

- Klahr, H., & Bodenheimer, P. 2006, ApJ, 639, 432 Klahr, H., & Hubbard, A. 2014, ApJ, 788, 21 Klahr, H., Pfeil, T., & Schreiber, A. 2018, Handbook of
- Exoplanets, 2251 Klahr, H., & Schreiber, A. 2015, Proceedings of the International
- Klahr, H., & Schleiber, A. 2015, Proceedings of the International Astronomical Union, 10, 1
 Klahr, H. H., & Bodenheimer, P. 2003, ApJ, 582, 869
 Klessen, R. S., Spaans, M., & Jappsen, A.-K. 2005, Proceedings of the International Astronomical Union, 1, 337
 Kobayashi, H., Tanaka, H., & Okuzumi, S. 2016, ApJ, 817, 105
 Krijt, S., Ciesla, F. J., & Bergin, E. A. 2016a, ApJ, 833, 285
 Krijt, S., Ormel, C. W., Dominik, C., & Tielens, A. G. 2015, A&A, 574, A83
 2016b, A&A, 586, A20

- A&A, 5/4, A83 —. 2016b, A&A, 586, A20 Latter, H. N., & Papaloizou, J. 2017, MNRAS, 474, 3110 Lee, M. H. 2000, Icarus, 143, 74 Leinhardt, Z. M., & Stewart, S. T. 2009, Icarus, 199, 542 Lesur, G., & Papaloizou, J. C. 2010, A&A, 513, A60 Lodders, K. 2003, ApJ, 591, 1220 Lüst, R. 1952, Zeitschrift Naturforschung Teil A, 7, 87 List, R. 1952, Zeitschrift Naturforschung Teil A, 7, 87 (2017)

- Lynden-Bell, D., & Pringle, J. 1974, MNRAS, 168, 603 Lyra, W. 2014, ApJ, 789, 77 Lyra, W., & Klahr, H. 2011, A&A, 527, A138 Lyra, W., & Umurhan, O. 2018, arXiv preprint arXiv:1808.08681 Manger, N., & Klahr, H. 2018, MNRAS, 480, 2125

- Mathis, J. S., Rumpl, W., & Nordsieck, K. H. 1977, ApJ, 217, 425 Min, M., Dullemond, C., Kama, M., & Dominik, C. 2011, Icarus, 212, 416
- Morbidelli, A., Bottke, W. F., Nesvornỳ, D., & Levison, H. F.
- 2009, Icarus, 204, 558 Nakagawa, Y., Sekiya, M., & Hayashi, C. 1986, Icarus, 67, 375 Nelson, R. P., Gressel, O., & Umurhan, O. M. 2013, MNRAS,
- 435, 2610
- Okuzumi, S. 2009, ApJ, 698, 1122 Okuzumi, S., Tanaka, H., Kobayashi, H., & Wada, K. 2012, ApJ, 752, 106
- Ormel, C., & Cuzzi, J. 2007, A&A, 466, 413
 Ormel, C., & Klahr, H. 2010, A&A, 520, A43
 Owen, J. E., Clarke, C. J., & Ercolano, B. 2012, MNRAS, 422, 1880
- Papaloizou, J., & Lin, D. 1995, ARA&A, 33, 505
- Petersen, M. R., Julien, K., & Stewart, G. R. 2007a, ApJ, 658,
- 1236Petersen, M. R., Stewart, G. R., & Julien, K. 2007b, ApJ, 658, 1252
- Pfeil, T., & Klahr, H. 2019, ApJ, 871, 150

- Pringle, J. E. 1981, ARA&A, 19, 137 Raettig, N., Klahr, H., & Lyra, W. 2015, ApJ, 804, 35 Raettig, N., Lyra, W., & Klahr, H. 2013, ApJ, 765, 115 Safronov, V. S. 1969, Evoliutsiia Doplanetnogo Oblaka. (English
- transl.: Evolution of the protoplanetary cloud and formation of Earth and the planets, NASA Tech. Transl. F-677, Jerusalem: Israel Sci. Transl. 1972) Savage, B. D., & Jenkins, E. B. 1972, ApJ, 172, 491 Schreiber, A. 2018, PhD thesis, Ruperto-Carola University
- Heidelberg
- Schreiber, A., & Klahr, H. 2018, ApJ, 861, 47 Schumann, T. 1940, Quarterly Journal of the Royal

- Meteorological Society, 66, 195 Sekiya, M. 1998, Icarus, 133, 298 Shakura, N. I., & Sunyaev, R. A. 1973, A&A, 24, 337 Sheppard, S. S., & Trujillo, C. A. 2010, ApJL, 723, L233 Simon, J. B., Armitage, P. J., Li, R., & Youdin, A. N. 2016, ApJ, 822, 55

- 822, 55
 Squire, J., & Hopkins, P. F. 2018a, MNRAS, 477, 5011

 2018b, ApJL, 856, L15

 Stammler, S. M., Birnstiel, T., Panić, O., Dullemond, C. P., & Dominik, C. 2017, A&A, 600, A140
 Stokes, G. G. 1851, On the effect of the internal friction of fluids on the motion of pendulums, Vol. 9 (Pitt Press Cambridge)
 Stoll, M. H., & Kley, W. 2014, A&A, 572, A77
 2016, A&A, 594, A57
 Takeuchi, T., & Lin, D. 2002, ApJ, 581, 1344
 Tanaka, H., Himeno, Y., & Ida, S. 2005, ApJ, 625, 414
 Urpin, V., & Brandenburg, A. 1998, MNRAS, 294, 399
 von Smoluchowski, M. 1916, Z. Phys., 17, 557
 Wada, K., Tanaka, H., Suyama, T., Kimura, H., & Yamamoto, T. 2009, ApJ, 702, 1490 2009, ApJ, 702, 1490 Weidenschilling, S. J. 1977, MNRAS, 180, 57 Weidenschilling, S. J. 1977, Astrophysics and Space Science, 51,
- 153
- —. 1980, Icarus, 44, 172

Astronomy, 17, 793

- —. 1980, Icarus, 44, 172

 —. 1995, Icarus, 116, 433

 Weizsäcker, C. F. 1948, Zeitschrift für Naturforschung A, 3, 524
 Whipple, F. L. 1972, in From plasma to planet, 211
 Windmark, F., Birnstiel, T., Ormel, C. W., & Dullemond, C. P. 2012, A&A, 544, L16
 Yang, C. C., Johansen, A., & Carrera, D. 2017, A&A, 606, A80
 Yang, C.-C., Mac Low, M.-M., & Johansen, A. 2018, ApJ, 868, 27
 Youdin, A. N., & Goodman, J. 2005, ApJ, 620, 459
 Youdin, A. N., & Lithwick, Y. 2007, Icarus, 192, 588
 Youdin, A. N., & Shu, F. H. 2002, ApJ, 580, 494
 Zsom A. Ormel, C. Gittler, C. Blum, J. & Dullemond, C.

Zsom, A., Ormel, C., Güttler, C., Blum, J., & Dullemond, C. 2010, A&A, 513, A57
 Zvyagina, E., Pechernikova, G., & Safronov, V. 1974, Soviet