Date of publication xxxx 00, 0000, date of current version xxxx 00, 0000 Digital Object Identifier 10.1109/ACCESS.2017.DOI

Privacy Leakage in Smart Homes and Its Mitigation: IFTTT as a Case Study

RIXIN XU¹, QIANG ZENG², LIEHUANG ZHU³, HAOTIAN CHI⁴, AND MOHSEN GUIZANI⁵, (FELLOW, IEEE).

School of Computer Science and Technology, Beijing Institute of Technology, Beijing 100081, China, (e-mail: {xurixin, liehuangz}@bit.edu.cn) ²Computer Science and Engineering Department, University of South Carolina, Columbia, SC 29208, USA, (e-mail: zeng1@cse.sc.edu)

⁴Department of Computer and Information Sciences, Temple University, Philadelphia, PA 19122, USA, (e-mail: {htchi, dux}@temple.edu)

ABSTRACT The combination of smart home platforms and automation apps introduces much convenience to smart home users. However, this also brings the potential for privacy leakage. If a smart home platform is permitted to collect all the events of a user day and night, then the platform will learn the behavior pattern of this user before long. In this paper, we investigate, how IFTTT, one of the most popular smart home platforms, has the capability of monitoring the daily life of a user in a variety of ways that are hardly noticeable. Moreover, we propose multiple ideas for mitigating the privacy leakage, which altogether forms a "Filter-and-Fuzz" (F&F) process: first, it filters out events unneeded by the IFTTT platform; then, it fuzzes the values and frequencies of the remaining events. We evaluate the F&F process, and the result shows that the proposed solution makes IFTTT not able to recognize any behavior patterns of the users.

INDEX TERMS IFTTT, privacy leakage, smart home, SmartThings

a thermostat, *etc.*) in a smart home. The devices of the early stage are heterogeneous, so they could only work in a scattered manner due to the limited interoperability. Emerging IoT platforms provide a revolution to the smart home. A platform provides a new ecosystem, which typically comprises various smart devices, a local hub, and a backend cloud. Some platforms also provide a programming framework for third-party developers to contribute novel intelligence to the smart homes by publishing IoT apps; such platforms are called appified platforms. The users choose IoT apps to control their devices contextually and automatically, which is known as home automation. Samsung's SmartThings [1], Google's Weave/Brillo [2] and Apple's HomeKit [3] are several dominant examples of appified platforms.

To support more services, devices and user interfaces, IoT platforms also integrate third-party services by exposing cloud APIs. This allows distinct services, clouds and applications to manage a smart home collaboratively.

For instance, SmartThings provides endpoints in its IoT apps (a.k.a., SmartApps) to allow third-party services/applications (e.g., IFTTT) to gain access to the devices in its system. IFTTT (an initialism for "If This, Then That") is a free web service to create chains of simple conditional statements which are also called applets. "This" and "That" are the trigger and action of an applet respectively. In other words, an IFTTT app (applet) works in the way "If a trigger is observed, then perform an action". IFTTT can also concatenate different popular Internet services, such as Gmail, Instagram, Facebook and SmartThings. By integrating SmartThings and IFTTT, users are able to gain more intelligence by installing IoT apps from both SmartThings and IFTTT.

However, the risk of privacy breach is also increased by these Trigger-Action IoT platforms. This is because multiple platforms gain access to the users' devices. Despite supporting various services, the device data (e.g., sensor readings, appliance status) are tightly related to user activities and daily routines and the revelation of some sensitive data cause privacy threats to users.

In this paper, we analyzed the workflows of several typical 3rd-party platforms and found that they share the similarities in the potential of monitoring a user's daily life excessively in three ways: 1) they can obtain the states of the devices that are not related to any apps; 2) they can get redundant state records, though many records cannot trigger any apps; 3) most third-party apps do not need the accurate values of a numeric sensor measurement, but they continuously receive these values.

We chose to analyze SmartThings (which connects IoT devices and provides services) and some prevalent 3rd-party platforms (which provides services) due to the largest user base they have. There are more apps in the SmartThings platform than the competing platforms such as Weavo/Brillo and HomeKit [4]. For IFTTT, there are 11 million users running over 1 billion apps on its server [5]. IFTTT developed a **Web Service SmartApp** running on SmartThings as an agent, which exposes web endpoints and allows the IFTTT server to access devices in SmartThings system [6].

To prove the redundancy of the event records that uploaded to the 3rd-party platforms, we proposed a mechanism called "**Filter&Fuzz**" (F&F for short) to filter the record events. The essential idea of F&F is: an event does not always have to be uploaded to the 3rd-party apps, and even if it is required, it can be filtered and fuzzed. This reduces the events uploaded to the remote 3rd parties significantly and thus they can barely recognize the behavior pattern of a user. We experimented with F&F for two agent SmartApps for an identical 3rd-party platform. One is the original agent that monitors and uploads all user events, while the other is customized to only upload events filtered and fuzzed by F&F. The comparative experiment proved that the whole system can still work properly while most event records have been filtered.

However, only filtering the event records is insufficient as the statistical character of the event records can still be calculated to infer users' life patterns. Therefore, other than filtering the records, we proposed a new protocol between the smart home and 3rd-party platforms to hide the true statistical character of a smart home's event records.

Our contributions are summarized as follows:

- 1) We investigate how the integration of several 3rd-party platforms may cause privacy threats to SmartThings users by learning the agent SmartApps of these platforms. We use IFTTT as a representative example to illustrate how these 3rd-party platforms can monitor a user in several ways which are hardly noticeable.
- 2) We propose a mechanism to prove the redundancy of the event records that uploaded to the 3rd-party platforms. We prove that, the integration of 3rd-party platforms can still work properly if most event records have been filtered.
- 3) To completely hide the statistical character of the filtered event records, we propose a component for the data sharing between a major smart home platform and a 3rd-party platform. This component runs on a smart home platform and prevents a Trigger-Action 3rd-party

platform from obtaining the pattern of the filtered event records.

II. BACKGROUND AND RELATED WORK

A. THE ARCHITECTURE OF SMARTTHINGS PLATFORM

To use the SmartThings service, a user must buy a Smart-Things hub and several end devices. All the end devices are connected via ZigBee, Z-Wave, or Wi-Fi to a hub which maintains an SSL-protected link to the cloud backend. The end devices can be divided into two categories: sensors and actuators. The role of sensors in the SmartThings ecosystem is to gather the state of the house, for example, the presence of the user, the illuminance value of a room, the lock state of a smart lock, the power consumption of an apartment, and so forth. When a sensor detects state changes, the new state will be uploaded to the cloud backend via the hub. These new states are treated as "events". Other than sensors, actuators are devices that can "act"-they perform some specific commands such as "turning on a switch" (switch.on()) or "locking the door" (lock.close()). Every device in a house is represented by a SmartDevice running on the cloud backend. As the virtual representation of a physical device, SmartDevice translates raw data generated by an end device to events or commands that are suitable for SmartApps. The architecture of the SmartThings platform is shown in Fig. 1. A user can browse the app market and install SmartApps using the companion app. SmartApps run on the cloud backend, but SmartThings enables the latest hub to run SmartApps. The user can grant a SmartApp the subscription to several end devices, which enables that SmartApp to monitor events generated by sensors and operate actuators by sending commands. For example, a user may install an air conditioner control SmartApp which can be summarized to "Turn on the air conditioner when the temperature is higher than 30°C" and grant this SmartApp the temperature sensor and an air conditioner. The temperature sensor will upload temperature readings to the cloud, and when this value turns to be above 30°C, this SmartApp will send the command to the air conditioner to turn it on. This example also illustrates how the SmartThings automatically manipulate the devices as the users wish.

Of course, SmartThings have to allow manual operation by the user at any time. Before controlling any devices, the user will refresh for the latest state of his house. This means that the cloud backend must provide timely and accurate state information to the companion app.

B. WEBSERVICE SMARTAPPS AND THE 3RD-PARTY APP

In order to grab market share and offer more flexibility to developers, SmartThings supports the WebService SmartApps. These SmartApps expose a URL and some defined endpoints, enabling themselves as a tiny web service. A developer can implement a WebService SmartApp, and develop a remote 3rd-party app which runs on a mobile phone or a web server. Granted by a user, the 3rd-party app can obtain an

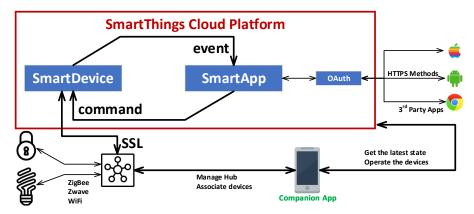


FIGURE 1: The architecture of SmartThings platform.

OAuth token released by SmartThings as the credential to communicate to the corresponding WebService SmartApp via HTTP GET, PUT, POST and DELETE methods. In other words, the 3rd-party app can access the state of, or operate the end devices that subscribed by the WebService SmartApps with that credential. The OAuth process between the 3rdparty app and the cloud backend is beyond the scope of this paper. In this scenario, the WebService SmartApp is essentially an **agent SmartApp** between the 3rd-party app and the end devices. This workflow differs from the regular SmartApps because the developers move the functionality of a regular SmartApp to the 3rd-party app, leaving the Web-Service SmartApp solely responsible for the communications between the 3rd-party apps and the end devices.

1) A 3rd-party app sends messages to the SmartApp

If a developer wants to enable a 3rd-party app to refresh the state of some devices or send an operation command to an actuator, the mappings declaration in the WebService SmartApp code allows this SmartApp to expose the HTTP endpoints and map the various supported HTTP operations to the associated handlers.

```
mappings {
    path("/switches") {
       action: [
         GET: "listSwitches"
       1
    }
6
7
8
    path("/switches/:command")
       action: [
9
         PUT: "updateSwitches"
10
11
       1
    }
12
13
  }
```

Listing 1: Map the HTTP operations to corresponding handlers.

The snippet in Listing 1 shows a typical WebService SmartApp supporting two endpoints. The /switches endpoint will support the GET (line 4) requests. It will call the

VOLUME 4, 2016

listSwitches() method and then send back the return value. The /switches/:command endpoint enables the SmartApp to handle the PUT requests(line 10). This differs from from handling the GET requests as it can deliver the command as a parameter to updateSwithes().

2) The WebService SmartApp uploads a new event

When the WebService SmartApp receives an event, it should send this event to the 3rd-party app immediately. This procedure is also completed by HTTP methods, such as httpGet() and httpPostJson().

C. SMARTTHINGS WORKING WITH THE TRIGGER-ACTION APPS

Developers, including those from 3rd-party and Samsung, and the users themselves, have published or deployed numerous apps on various 3rd-party platforms. To authorize a 3rd-party service to his own devices, a user should first grant his 3rd-party account to access "resources" of his SmartThings account, then SmartThings will automatically deploy a corresponding agent SmartApp to cooperate with the 3rd-party service. Of course, this corresponding agent SmartApp is developed and uploaded by the 3rd-party. After these steps, the 3rd-party service is permitted to communicate to the user's end devices. We selected two popular IFTTT apps which are related to SmartThings as follows.

1) **Turn on Hue Lights when SmartThings detects that you've arrived home** (https://ifttt.com/applets/115637pturn-on-hue-lights-when-smartthings-detects-that-youve-arrived-home, 1.2k users)

trigger: the presence sensor connects to the hub
(presenceSensor.presence == present)
action: turn on the light (switch.on())

2) Log door openings detected by your SmartThings to Google Drive (https://ifttt.com/applets/114080plog-door-openings-detected-by-your-smartthings-to-agoogle-drive-spreadsheet, 4.6k users) trigger: the state of the contact sensor turns to be open (contactSensor.contact == open) **action**: write the log information to the Google Spread-sheet of the user

As these two apps show, the IFTTT apps can link two different Internet services to work together. If the trigger is a SmartThings end device, then IFTTT will get the latest state of the devices once the state has changed.

D. THE POPULARITY AND NECESSITY OF TRIGGER-ACTION APPS

Though there has been numerous SmartApps published on SmartThings, the demands on the automatic functionality varies from users to users and this makes that it is quite uneasy to find an app which is entirely suitable for a user. Most apps can be described as a Trigger-Condition-Action model: When a new event is triggered, if all the current conditions have been satisfied, then this app will be invoked to execute the action. These sophisticated apps must be developed by the developers or teams with sufficient professional knowledge, such as Groovy language and workflow of SmartThings. However, these prerequisites are extremely difficult to an ordinary smart home user. Therefore, what the most users actually need is a platform that is easy to follow and can satisfy as many as various environments as it can.

Then the Trigger-Action (TA for short) platforms emerge and has been welcomed rapidly: using these platform does not rely on an amount of technical depth and offering much more flexible choices to the users. By these TA platforms, what a user needs to do is just connecting the trigger device and actuators to deploy an app. These apps are quite simple but can cover most cases in daily life. These apps does not need any expert knowledge of the smart home and the functionalities of them are very intuitive to the users. The TA platforms offer so many conveniences that the research on TA 3rd-party platforms is quite neccessary.

E. RELATED WORK

1) IoT security

Besides the QoS and routing issues [7]-[10], many efforts also have been put on the security topic of Internet of Things, mobile computing platform, smart home and personal privacy for a long time [11]-[15]. The existing work has proved how vital the security is in IoT network and devices [16]. The current IoT security research mainly analyzes the flaws that come with hardware [17], protocols or key management [18], and architectures. Sivaraman et al. analyzed threats and flaws with devices on the market and proposed that SDN technology can be used to block/quarantine and augment the device security of smart home [19]. Ali et al. investigated some potential security attacks in smart homes and evaluated their impacts [20]. This paper also forecasted that security attacks are expected to be launched in coming years. [21] proposed a logic based security algorithm to enhance smart home security. The algorithm in this paper is implemented to differentiate normal and suspicious user behavior. Additionally, Blockchain has been applied to enhance

the security of smart home, for example, [22] shows an approach to provide decentralized security and privacy and solves overhead issues that are not suitable for resource and power constrained IoT devices. In 2016, Fernandes et al. first analyzed the security flaws of SmartThings [4]. This paper exploited its framework flaws, including coarse-grained capabilities, insufficient event data protection, flaws in thirdparty application integration, and unsafe invocation of the groovy dynamic method. Du et al. proposed the significance of key management of the communications between IoT devices [23]. Lee et al. proposed FACT to handle the coarsegrained capabilities problem in SmartThings [24] by virtualizing the devices and functionality. SmartAuth, proposed in [25], aimed at checking what a SmartApp actually performs and the functionalities it shows to the user. While some malicious operations may be revoked in some unnoticeable scenarios, the ContexIoT was proposed to support the users' fine-grained context identification for some sensitive actions [26]. To protect the privacy of the user, [27] proposed how to track sensitive information in SmartThings through static taint analysis of SmartApps.

2) The privacy of smart home

Although manufacturers have deployed various measurements of their platforms, some papers still found flaws leaking users' privacy on the various platforms [28]-[31]. There have been many papers showing how to compromise a user's privacy via the flaws of cloud [32]-[35], protocols, the voice interface [36] or even traffic analysis. Yoshigoe et al. proposed Synthetic Packet Injection to hide the real traffic between devices and the cloud [37]. This paper illustrated the traffic patterns of several SmartThings devices. By the patterns of different devices, an adversary can infer the behavior pattern of a smart home user. Apthorpe et al. also focused on privacy leakage via network observing [38], [39]. In this paper, they evaluated several strategies to mitigate the risk of privacy leakage when the network traffic is related to the privacy of a user, then they proved that traffic shaping can effectively prevent privacy leakage via traffic patterns. But to the best of our knowledge, there are no papers focused on privacy leakage via the 3rd-party apps.

III. PRIVACY LEAKAGE TO IFTTT

In this section, we will prove and demonstrate how the 3rdparty platform acquires more redundant user data than it actually needs for the functionalities. We use IFTTT as an example to exploit how a 3rd-party platform can monitor the privacy data of users in a way that is easily overlooked.

A. PRIVACY LEAKAGE BY UNTRIGGER-DEVICES

We treat the devices that can not trigger any apps as "**untrigger-devices**". There are two types of untriggerdevices: those have been authorized to the 3rd-party platform but are not related to any apps (we can also call these devices "idle-devices"), and those related to apps but as the actuators. These actuators only perform the commands of the related



apps but can not trigger them. The states of these devices are unnecessary to any apps, but the 3rd-party platform will be monitoring all of these devices continuously anyway.

1) By the idle-devices

When a user starts to configure to let a 3rd-party platform to access to SmartThings service, they are asked to grant the authorization to the 3rd-party platform. Most users, if not all of them, are willing to authorize all devices to the platform at once, as they are unsure of what kind of apps they will install and which device the new apps might access to in the future. In other words, they are reluctant to go through the tedious authorization process for once again. However, even if a user triggers device authorization each time when they log in, there still exists a possibility of idleness. Suppose a user is installing an app to be triggered by a switch, when the user deletes this app, the 3rd-party platform will not give up the permission to access to this switch. This is how a new idle-device is created in a way that is easily overlooked.

2) By the actuators

Actuators are another kind of untrigger-device because all they do is passively receive commands from the 3rd-party platform. This means the state change of an actuator is unnecessary for all the 3rd-party apps. But after the authorization, the platform gains the permission to access these actuators. This makes the 3rd-party platform be not only able to operate the actuators but also monitor the states of these devices.

3) Monitoring the untrigger-devices in a practical way

We reviewed the code of the agent SmartApp of IFTTT [40], webCoRE [41] and SharpTools [42], then we got the details of how they monitor the states of untrigger-devices. To exploit this, we use the agent SmartApp code of IFTTT as a representative example.

We start with the HTTP-mapping snippet of the agent SmartApp, as shown in Listing. 2. It demonstrates that IFTTT can obtain the states of all devices of the same type at one time. For example, when the agent receives an HTTP message of a GET request with the parameter deviceType as humiditySensors, then the agent will call listStates() and all numerical values of the humidity sensors will be returned to IFTTT. IFTTT now can support 11 kinds of devices: switch, motion sensor, contact sensor, presence sensor, temperature sensor, acceleration sensor, water sensor, light sensor, humidity sensor, alarm, and lock. In daily life, data from these sensors can profile the user's behavior pattern and living environment. But IFTTT does not care if a device can trigger an app or not. Once a device is authorized to IFTTT, it will be monitored whenever IFTTT wants, or even periodically.

```
mappings {
   path("/:deviceType/states") {
    action: [
        GET: "listStates"
   ]
```

```
6 }
7
8 path("/:deviceType/:id") {
9 action: [
10 GET: "show",
11 PUT: "update"
12 ]
13 }
14 }
```

Listing 2: The HTTP methods mapping snippet of the IFTTT agent SmartApp.

B. LEAKING BY REDUNDANT STATE CHANGES

After checking the monitoring approaches via untriggerdevices, we now focus on "**trigger-devices**". Each IFTTT app has a corresponding trigger statement. Every time the state of a trigger device changes, the agent will upload the new state (namely, an event) to IFTTT. If the trigger of an app is satisfied by the event, it will be invoked and executed.

```
def addSubscription() {
   subscribe(device, attribute, deviceHandler
   )
}
def deviceHandler(evt) {
   httpPostJson() {...
   }
}
```

Listing 3: The IFTTT-SmartApp snippet of monitoring and uploading the new events.

Listing. 3 demonstrates the process before the IFTTT agent uploads a new event. Line 2 registers deviceHandler() as the event handler to the attribute of the device. Meanwhile, line 5 shows that the IFTTT agent does not subscribe deviceHandler() to a specific attribute value, but every change of attribute. This can be exemplified by the app "Turn on Hue Lights when SmartThings" detects that you've arrived home". When the user arrives home, his presence sensor connects to the hub. As a result, the value of presenceSensor.presence will change from unpresent to present. Next, deviceHandler() will be invoked and post presenceSensor.presence == present to IFTTT. At last, the app will be executed. But when the user leaves home at morning, the IFTTT will also receive the event presenceSensor.presence == unpresent because its value changes. However, presenceSensor.presence == unpresent will not trigger any apps. This means that the unpresent is unnecessary to all the apps. In other words, this event is redundant. This also implies that if this redundant event is intercepted before uploading to IFTTT, no app will be distracted and all the apps will execute as normal as long as the next event can trigger it. After observing these present events for several days, IFTTT can obtain the approximate arriving time of the user. If a user has no choice but to let IFTTT know the exact time of arriving, why should he also lets IFTTT know the leaving time?

1) Trigger-devices with discrete state values

A discrete-device is one that has a limited number of possible states. For example, a presence sensor is a typical discretedevice as the value of presenceSensor.presence only contains two possibilities: present and unpresent. Similarly, contact sensors, locks, and switches are all discrete-devices. In order to protect the privacy of a user, we can specify all the trigger values of these devices for all the apps, then maybe the redundant values can be intercepted as they are uploading to a 3rd-party platform.

2) Trigger-devices with numeric state values

Alternative to discrete-devices, the state of a numeric-device covers a range of values. Humidity sensors, illuminance sensors, and temperature sensors are all typical devices that belong to this category. As an instance, the state value range of an illuminance sensor may start from 5lx (a street lamp) to 100,000lx (sunshine). Therefore, the app "If the illuminance is exactly 50,000lx, then ..." will not be practically useful. In the most cases, triggering this kind of app corresponds to a range, not a specific value. A threshold value divides the possible range into two sub-ranges: the trigger-range and the untrigger-range. Similar to discrete-devices, all state values in the untrigger-range are redundant to the app. But by specifying the trigger-range, we can further protect the privacy. Actually, we can hide redundant numeric state values in two aspects. This also can be illustrated by the app "If the temperature is above 30°C, then turn on the switch".

- 1) Suppose the states range of the temperature sensor is [-20, 80]. The threshold value 30 divides the whole temperature rang into two sub-ranges: [-20, 30] and [31, 80].
- 2) We can hide changes when the values are below 31°C, because these states belong to the untrigger-range and will not trigger this app. This means that the 3rd-party platform will not be able to monitor the temperature fluctuation when it is below 31°C.
- 3) Even if the latest value has been above 30°C, we can hide its accurate value. Every temperature that is above 30°C will trigger the app, regardless if it is 35°C or 70°C. So, why not transfer the actual temperature state to a random value in the range of [31, 80]?

C. LEAKING BY THE UNNECESSARY TRIGGER VALUE

Now let us focus on "that" of an IFTTT app. The "that" part will perform operations like "call my phone" or "play a song from Google music", or can operate a SmartThings actuator. When an app operating an actuator is triggered, it will send an HTTP PUT message to the agent with the corresponding command parameter. Then, the agent operates the actuator device. Additionally, the actuator can not only be operated automatically, but also manually by the user. No

matter how the actuator is operated, it will upload its new state to the SmartThings backend if the operation changes its state. But sometimes the SmartApp command or manual operation does not change the state of a device, and the device will simply discard this command. Let us use the app "If the temperature is above 30°C, then turn on the switch" as an example again. The switch can be automatically or manually turned on by the SmartApp or the user. When a switch has been turned on, it receives a switch.on() command and the switch does not need to repeat another switch.on() operation but discard it. The switch.on() command in this case is unnecessary as it changes nothing. This implies that the app does not have to be invoked. Therefore, we can conclude that if the current state of the actuator for an app equals the consequential state value of the command, then the app does not have to be invoked and the trigger event can be intercepted before it will be uploaded to IFTTT. But now even if all the events have been filtered or randomized as we have described at Sec. III-A and Sec. III-B, there will be still too many redundant events uploaded to IFTTT.

We also investigated the agent SmartApp code of web-CoRE and SharpTools, it has been proved that there also exists potential privacy leakage like IFTTT in these two platforms.

IV. F&F: THE FILTERING COMPONENT

In this section, we will firstly introduce how F&F filters the redundant events. As for how to eliminate the statistical character of the events, it will be illustrated in the Sec. VI.

A. THE KEY INFORMATION ITEMS OF EVERY APP

We could extract key items that reflect how an IFTTT app is triggered and what it will do. These items include the trigger device, trigger state or state range for a numeric-device, actuator (if any), and the consequential state value of the actuator (if any, CSV for short). There is a one-to-one mapping between a 3rd-party app and the combination of these key information. For example, all the key information of "If the temperature is above 30°C, then turn on the switch" can be summarized as {trigger device: temperature sensor, trigger state (range): [31, 100], actuator: switch, the CSV of the actuator: on}. The first step of F&F is to extract the key information items from the apps that are in use. If there are D devices subscribed to a user who have installed A apps, then we will obtain the corresponding Arecords, and $A \leq D$.

B. EXTRACT THE KEY INFORMATION VIA A CHROME EXTENSION

A user can manage his 3rd-party service configuration via a mobile app or a desktop web browser. Take IFTTT as an example, all apps can be displayed in the page "https://ifttt.com/my_applets" (Fig. 2). Each app in the browser is labeled by a one-sentence description, from which

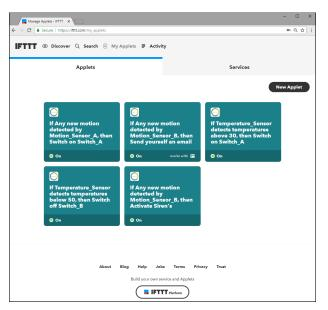


FIGURE 2: The IFTTT website displays all the apps of a user.

the user can catch the functionality of an app at a glance. These label sentences are embedded in the HTML source code of the "/my_applets" page. We can find these descriptive sentences in the span tags with the class value "title". The corresponding HTML snippet is shown in Listing 4.

To IFTTT, we developed a Chrome extension to extract these sentences. This Chrome app can transfer all the sentences to a new form where every descriptive sentence is splited into key information items. To the other 3rd-party services, they also provide a web-based configuration interface. Therefore, all the key information items can also be extracted in this way.

```
1 <!DOCTYPE html>
2 <html>
3 <fpre>span class="title">
4 If Any new motion detected by
    Motion_Sensor_A, then Switch on
    Switch_A
5 </span>
6 </html>
```

Listing 4: The descriptive sentences of all the IFTTT apps can be found in the HTML code.

C. MERGE THE KEY INFORMATION COLLECTION

This step is transforming the A records to a new form where all records will be merged by the identical trigger-devices. We denote the list of trigger-devices as T, and $|T| \leq A$ because sometimes a trigger-device can be subscribed by several apps. Suppose that the lists of discrete-devices and numeric-devices are T_d and T_n respectively, then $|T| = |T_d| + |T_n|$.

TABLE 1: Map the state values of a discrete-device to the consequential states of the actuators that it can trigger.

	$Actuator_1$	 $Actuator_a$
S_1	CSV of Actuator ₁ (if exists)	 $\begin{array}{c} \text{CSV of } Actuator_a \\ \text{(if exists)} \end{array}$
S_t	CSV of Actuator ₁ (if exists)	 $\begin{array}{c} \text{CSV of } Actuator_a \\ \text{(if exists)} \end{array}$
	×	 ×
S_p	×	 ×

1) Merge the A records of discrete-devices

A specific state value of a discrete-device may trigger zero, one or multiple apps. To a discrete-device, we assume that this device corresponds to a actuators. All potential state values of this discrete-device form a set S with p elements, but only t of these elements can trigger an app, then $t \leq p$. After checking these a apps triggered by this device, a table can be generated to show the mapping between every value of S to a list, which consists of the consequential state of every actuator, shown in Table. 1. Every row of this table contains at least one element. For each trigger and discrete-device, a similar table can be generated.

2) Merge the records of numeric-devices

A numeric-device triggers apps with a range rather than a specific value. Like discrete-devices, the current value of a numeric-device may trigger zero, one or multiple actuators. For example: "If Illuminance sensor detects brightness above 500lx, then switch off $Switch_A$ " and "If Illuminance sensor detects brightness above 600lx, then switch off $Switch_B$ ".

Like discrete-devices, the state of a numeric-device may trigger the operation of one or multiple devices at the same time (e.g., the brightness is 650 lx), or trigger no app (e.g., the brightness is 400lx). The corresponding app will be triggered or not depending on the current state value being above or below a threshold value. After checking all the apps that are triggered by a specific numeric-device, F&F will take threshold values and split the measuring range of this device into several sub-ranges. If there are t threshold values, F&F will arrange these t values in ascending order to form a list. Each element in this list is denoted as L_i $(1 \leq i \leq t)$, and $L_1 \leq \ldots \leq L_t$. Then the measuring range covering from min to max will be divided into t + 1 sub-ranges: $[min, L_1], [L_1+1, L_2]...[L_t+1, max]$. We also can generate a table for a trigger and numeric-device, as shown in Table. 2. For each trigger and numeric-device, a similar table can be generated.

D. FILTER AND RANDOMIZE PROCEDURE

After extracting the key information from apps and merging items, the F&F can begin working. The procedure of F&F consists of intercepting the event from an untriggerdevice, intercepting events that can not trigger any apps, intercepting the events can trigger an app but unnecessary,

	$Actuator_1$	 $Actuator_a$
$[min, L_1]$	CSV of Actuator_1 (if exists)	 CSV of Actuator_a (if exists)
$[L_t + 1, max]$	CSV of Actuator_1 (if exists)	 CSV of Actuator_a (if exists)

TABLE 2: Map the numeric range of a numeric-device to the consequential states of the actuators that it can trigger.

and finally, randomizing values within a numeric range.

- When a new event comes to the agent SmartApp of F&F, the agent first checks if the event is from a triggerdevice or not. If the corresponding device is not in T, then all events from this device should not be uploaded.
- 2) F&F has constructed the trigger-state lists for each trigger-device. After the first step, although this new event comes from a device belongs to T, if it does not belong to the trigger-state lists of this device, it will also not be uploaded.
- 3) After the above two steps, F&F will check the current state value of the corresponding actuator (if there is a corresponding SmartThings actuator device). If the current state value equals the consequential state value of the app, it means that this event will change nothing if it is uploaded, and this event will be intercepted too.
- 4) Finally, if the event is to be uploaded, F&F will check if the event is numeric or not. If it is a numeric event, F&F will firstly check the sub-range of this value (Table. 2) and generate a random value within the subrange.

An event will not be uploaded until it has been checked by these steps.

V. REDUNDANCY OF THE ORIGINAL EVENT RECORDS

In this section, we prove the redundancy of the event records that uploaded to the 3rd-party platforms. With the filtering feature of F&F, the amount of the events that uploaded to a 3rd-party platforms will be decreased rapidly.

A. CASAS DATASETS OVERVIEW

We analyzed four CASAS [43] datasets: hh104, hh105, hh110 and hh111. These datasets are the monitoring records of different users living in a single apartment over two months, except hh110, which is about one month. The event records in each single-apartment include events generated by the motion sensors, contact sensors, temperature sensors, switches, and remaining battery of some devices.

B. SET THE APPLETS FOR EVERY DATASET

We divided all the devices of every dataset into two groups: trigger-device and idle-device. In the trigger-device group, *motion sensors* and *contact sensors* are discrete-devices, and *temperature sensors* are numeric-devices. In the idle-device group, there is an actuator sub-group. We used *switches* as

TABLE 3: Comparing the amount of even	t records of original	
and filtered datasets (all database starts at	2011-06-15)	

	hh104	hh105	hh110	hh111
Amount of devices	26	19	15	22
Trigger-devices	6	6	7	8
Original datasets	125900	91055	41802	100896
Datasets filtered by F&F	2831	1317	972	1599

actuators because they can be operated both automatically or manually as mentioned above.

We set one app for every *switch*, and randomly selected devices from the trigger-device group for every app. Then, all remaining devices are idle-devices.

- 1) For discrete-devices, we set the apps as: if the value of motion sensor is "active", or the value of contact sensor is "open", then turn on the corresponding switch.
- 2) We calculated the average value of every *temperature sensor* and set the rules triggered by these *temperature sensors* as: if the temperature is above its average value, then turn on the corresponding switch.

For each *CASAS* dataset, we compare the amount of event records before and after filtering by F&F.

C. COMPARING THE RECORDS AMOUNT

Each event record of a user contains behavior pattern information of that user. The more event records IFTTT gets, the more likely IFTTT is to be able to discover and recognize the behavior pattern of a user. So, this leads to one feature of F&F: filtering the events that uploaded to IFTTT as many as possible. We experimented with the datasets and compare the results of before and after filtering of F&F. This is can be shown in Table. 3. As we can see, for the same dataset, the F&F reduces the amount of the records significantly comparing to the original dataset. The amount of event records uploaded to the 3rd-party platform is no more than 2.2% (*hh104*) of the original dataset.

D. COMPARING THE NUMERIC RECORDS

For numeric records, in addition to filtering redundant events, F&F randomizes their values. We believe that these fluctuations can also reflect the behavior patterns of a user. Then, IFTTT cannot track the fluctuation of the temperature, humidity, and illuminance in a living environment. Fig. 3 shows the comparison of the records from selected temperature sensors that are filtered by F&F or not. The red line plots the records accessible to IFTTT, while the green line plots records that processed by F&F. This proves that after filtering by F&F, IFTTT only can get few records and none of these records are accurate (only the first 10 days records are shown).

VI. F&F: THE FUZZING COMPONENT

In this section, we will introduce the fuzzing component of F&F that eliminates the statistical characters of the events that uploaded to IFTTT or the other TA platforms.

IEEE Access

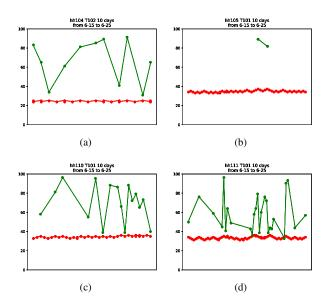


FIGURE 3: Compare the numeric values of eight temperature sensors from different datasets that uploaded to two datasets.

A. BEHAVIOR PATTERN OF A TRIGGER-ACTION USER

For the Trigger-Action model, the 3rd-party platforms can profile a user's behavior pattern through the raw data. As a typical representative of the 3rd-party platforms, IFTTT can obtain plenty of information just from the time of the event records without any sophisticated mechanisms. For example, the daily routine (leaving and returning home), physical health status (activity frequency in the bathroom when it is late in night) and living environment, etc., by present sensors, motion sensors and temperature/humidity/illuminance sensors respectively. So, we can treat a user's behavior pattern as the random variable of the events by different time intervals of a day. After observing a user for several days, we can get the random variable X = X(h) to denote the average amount of the events from a specific devices in different intervals (e.g. if h denotes different hours) of a day. If the time for observing is long enough, each X = X(h) will approach a static value. Then each user will own a unique vector of $[X(1), \dots, X(24)]$. In other words, we can treat the vector $[X(1), \dots, X(24)]$ as a user's behavior pattern after sufficient observation. We use U to denote this vector, then $[X(1), \dots, X(24)]$ can also be denoted as $[u_1, \dots, u_{24}]$.

After filtering the redundant events, we know that the amount of event records uploaded to IFTTT has been reduced rapidly. Therefore, to the IFTTT platform, some relative information has been lost (by intercepting the redundant event records) and this turns to be the obstacle for IFTTT to find some behavior patterns of a user using some data mining or statistics approaches. But after filtering the records, the event records that have to be uploaded to IFTTT, or the other 3rd-party platforms can still reveal a user's behavior pattern.

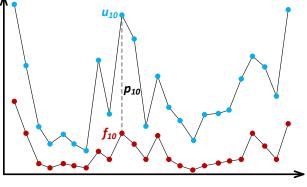


FIGURE 4: Filtered records shows highly relative to original records.

B. PRIVACY LEAKAGE VIA THE FILTERED EVENT RECORDS

After filtering, each single record that uploaded to IFTTT contains the information of when it happened (time of day, day of week, weekend or workday, and so on). As an instance, if a user deployed several sensors and set an app of "If any new motion detected by the motion sensor, then turn on the light". After filtering, IFTTT and the other 3rdparty platforms will obtain less records because the events from other sensors will all be intercepted, and the events from this *motion_sensor* may be intercepted with a probability. We can compare the original and filtered event records of the "turn on the light" app after several days. From the original event records, we can obtain the vector U. At the same time, we can also obtain F as another vector contains the statistical character of the filtered event records. For the ith elements in U and F, which denotes the mean amount of the events in the *i*-the hour of a day, f_i is less than u_i as the events in the *i*-th hour may be intercepted by chance. Therefore, $F = [f_1, \dots, f_{24}] = [u_1 \times p_1, \dots, u_{24} \times p_{24}],$ and $P = [p_1, \cdots, p_{24}]$ is the vector denotes the probability of intercepting an event to be uploaded to IFTTT in each hour.

In most cases, p_i will be a relatively stable value in P. Then there will be an extreme high correlation coefficient between $[u_1, \dots, u_{24}]$ and $[f_1, \dots, f_{24}]$. This means that, just filtering the original event records is not adequate for preventing IFTTT or the other 3rd-party platforms to snooping a user's behavior pattern.

We proved this by monitoring a user living in a single apartment for 10 days. This user deployed several sensors and actuators including a contact sensor, two motion sensors and five lights. This user set the app "If any new motion detected by the *motion_sensor*, then turn on the *light*" to automatically turn on the light in his restroom. After a 10 days observing, we obtain U and F, which are shown in Fig 4.

We can observe that though the sum of all items in F is much less than U, the statistical character of U was not changed a lot from F. The behavior pattern inferred from U can be also obtained from F. This proves that filtering

the original event records still can expose a user's behavior pattern information only by a short period observing.

C. AN FUZZING COMPONENT THAT CONCEALS THE STATISTICAL CHARATER OF EVENTS

1) Main idea

Due to the stateless of Trigger-Action IoT apps, IFTTT and the other 3rd-party platforms that run TA apps are only responsible for replying the current event comes from the smart home. When a new event arrives, all IFTTT needs to do is sending back the corresponding command message (if any) to the smart home platform. Our main idea is mixing some pseudo-events into the filtered event records. As the 3rd-party platform can not distinguish the genuine and pseudo events, we can use this method to "fuzz" the filtered dataset and consequently make IFTTT and the other 3rd-party platforms be not able to reveal the statistical character of the user's actual behavior pattern. If the dataset obtained by IFTTT shows no correlation to the filtered dataset. IFTTT will learn nothing about the filtered event dataset. The same applies for the other 3rd-party platforms.

2) The fuzzing workflow

We design the fuzzing feature as an additional component works between the smart home platform and IFTTT. The fuzzing component of F&F can preserve the regular functionality of the apps running on IFTTT and other 3rd-party platforms, and conceals the user's behavior pattern. This component works between a smart home platform S and several 3rd-party platforms. For a specific 3rd-party platform, for example, IFTTT, we use T to denote it. For the current communication between S and T, there are many users who trigger their sensors and yield events in each second, then S will pack up these events and send them to T. Finally, S then waits for the command messages from T. But the fuzzing component of F&F modify this procedure and works as follows.

- In each second, before sending the "real" events to T, S will generate a number of pseudo-events by Fuzz() and pack up the real-events and pseudoevents. Fuzz() can generate pseudo-events corresponding to any devices of all the users.
- 2) To differentiate the real and pseudo events, *S* will maintain a list of which the each item is the state of a device. Each item is a tuple with the format of [time stamp, user id, device id, event value, pseudo-label].
- 3) Next, after receiving the event list from S, T will send back a list of commands corresponding the different apps that triggered by the event records in the event list. As T can not distinguish the items in the event list is true or not, it will reply the whole event list with a command list. The format of the items in the command list is [time stamp, user id, device id, command].

4) Finally, S receives the list of the commands and only retains the commands correspond to the actual events by matching the time stamp, user id and device id and checking the pseudo-label. By checking the pseudo-label, S will decide whether to deliver the command to the device or just discard it.

By adopting a proper Fuzz(), the actual and pseudo events are indistinguishable to any 3rd-party platforms, including IFTTT. Therefore, the statistical character of the actual events will be harder or impossible to be extracted by IFTTT.

D. THE PSEUDO-EVENTS GENERATOR

As the pseudo-events generator, Fuzz() should achieve two goals at the same time: the pseudo events can efficiently fuzz IFTTT, meanwhile it can constrain the extra overhead of smart home and IFTTT. For a specific user, the most ideal Fuzz() is getting rid of all the statistical characters for all of his devices.

1) Generating pseudo events in an intuitive way

To any device of a specific user, an intuitive way of design Fuzz() is generating its pseudo events with an arbitrary possibility that is irrelevant to the behavior pattern of the user. However, by the law of Large Numbers, we know that after a period of time which is long enough, the amount of pseudo events will be a uniform distribution for each time interval. Then the distribution of the event records that obtained by the 3rd-party platform will be exactly identical to the event records without any pseudo events. Therefore, Fuzz() implemented in this way will be meaningless for protecting a user's behavior pattern.

2) Dynamic Fuzz ()

We designed the Fuzz() algorithm with the feature that allows it to adjust itself by generating pseudo events according to the actual behavior pattern of a user. By observing the user's behavior pattern during several latest days, Fuzz() can generate pseudo events by adjusting itself so that the amount of event records obtained by the 3rd-party platform will remain to be a static pattern and bring no information about a user's behavior pattern. To achieve this, Fuzz() is set a target distribution D. Then Fuzz() will dynamically adjust itself to generate the pseudo events to make the event records that obtained by the 3rd-party platform are always distributed as D so the 3rd-party will learn nothing from such a static distribution.

3) The steps of dynamic Fuzz ()

In order to make the sum of actual and pseudo events equal to a relatively stable value, the essential of dynamic Fuzz() is establishing D firstly and adjust the probability of generating pseudo events as time goes on. We denote the distribution of the events after filtering as F. F is quite similar to the original behavior pattern vector U, as we mentioned above. Then the steps of dynamic Fuzz() are as follows.

IEEE Access

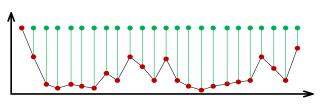


FIGURE 5: Mask () with ideal fuzzification.

- 1) Monitor a user for p days to obtain/update the behavior pattern vector F.
- 2) Establish the target vector D with n elements (*e.g.* n = 24). These n elements correspond to the n portions of a whole day and can have arbitrary distribution for various user behavior patterns, but the max of D should equal to the max of F. For each d_i in D:
 - a) If elements of D have a uniform distribution, then $d_1 = d_2 = \cdots = d_n = max(f_i)$.
 - b) If elements of D have a Gaussian distribution, then μ (the expected value of D) equals to $max(f_i)$. According to the 3- σ rule, σ should be equal or greater than n/6.
- 3) Get another *n*-element vector *Y*. For each element y_i in *Y*:
 - a) If $d_i \ge f_i, y_i = d_i f_i;$
 - b) If $d_i < f_i, y_i = 0$.
- 4) We assume that in each one of the *n* portions, the smart home platform will send the event records for *m* times. Then, for each time when smart home platform is pack the records:
 - a) If there is an actual event, then Fuzz() does nothing and the smart home will send the actual event to the 3rd-party platform;
 - b) If there is no actual event, then Fuzz () will generate a pseudo event by a probability of y_i/m .
- 5) Adjust F by the filtered event records during the past p days and repeat 2-4.

E. TWO FUZZ () PROPOSALS

We propose two varieties of Fuzz(). For each Fuzz(), the effects and overheads of them are different.

1) The ideal Fuzz()

As we know, an array containing fixed elements shows no correlations to any other arrays. If we make the elements in D are all relatively stable, then it will be more difficult for a 3rd-party platform to infer the original distribution of a user's event records, namely the characters of F or U. In an ideal scenario, all elements in D will be an identical value, then the correlation coefficient between D and F will be 0. In this case, the elements of D have a uniform distribution. In order to cover the peak of F, we let $d_1 = d_2 = \cdots = d_n = max(f_i)$. This can be illustrated in Fig 5.

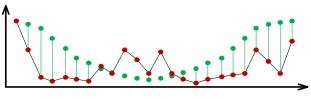


FIGURE 6: Mask () with a Gaussian distribution.

2) Fuzz () with a Gaussian distribution

If D is a vector that does not contain fixed but variable elements, it can also hide the characteristics of F to prevent the 3rd-party platforms to learn some something from F. This can be done by making D as a static vector. Then maybe the relationship coefficient between D and F is greater than it is between D with uniform distribution and F, but IFTTT still can not infer too many characters because various Fvectors can be masked by an identical D vector.

As we can see, for the *i*-th element in D, the overhead is $y_i = d_i - f_i$. For all the elements in Y, y_i can be reduced if f_i is a relatively small value because d_i can also be set as a small value (but can not be less than f_i).

Therefore, we can reduce the overhead by modifying the elements in D to make them have a Gaussian distribution. Then μ (the expected value of D) equals to $max(f_i)$. According to the 3- σ rule, σ should be equal or greater than n/6. Besides the peak element, all the other elements are less than $max(f_i)$, this can make D to be a static vector and the sum of all the elements is less than it is with a uniform distribution. This can be illustrated in Fig 6.

VII. EVALUATION

In this section, we evaluate the Fuzz() in the aspects including: 1) the amount of pseudo events generated by Fuzz()and 2) how some representative machine learning algorithms can figure out the characters of a vector.

A. DESIGN OF THE EXPERIMENTS FOR EVALUATION

The main idea of our experiments is evaluating how much personal profiling information is still contained in the behavior pattern vectors. We used two prevalant machine learning algorithms, KNN and SVM, to compare the success rate of identifying a user's pattern vector before and after mixing pseudo events. Additionally, we also compare the amount of the pseudo events by different kinds of Fuzz().

B. DATASET FOR TRAINING AND TESTING

For both the actual and pseudo event records, we all can obtain the corresponding behavior pattern vectors by days. After a 100-day observing on two volunteers who lived in two single apartments with identical layout, we obtained 100 vectors of filtered event records for each of them respectively. We let them keep a likely behavior pattern and then any two actual vectors of them has a correlation coefficient of nearly 0.93. We used all the vectors from the each volunteer to obtain a 200-vector dataset, and then tested KNN and SVM respectively. We split the dataset into training (70%) and testing (30%) portions, the results showed that though the correlation coefficient between the behavior pattern vectors of the two volunteers is as high as 0.93, after more than 10 experiments, the correct rates of distinguishing a behavior pattern vector were at least 98%. This proved the accuracy and high performance of the two machine learning algorithms.

C. EVALUATING THE OVERHEAD AND MASKING EFFECT

We evaluated the overhead and fuzzing effect of the two Fuzz() schemes, corresponding two privacy protection levels. As we can see from Fig 5 and Fig 6, the amount of pseudo-records inserted by the ideal fuzzification is more than it is of Gaussian distribution. But we can also see that, by Gaussian distribution, some elements of a vector can not be masked as the result should be keep a static character. This decreases the security of masking with Gaussian distribution but also lower the overhead comparing to the ideal fuzzification. After 100 days, there are 1772 and 2204 event records correspond the two users. The comparison results can be shown in Fig. 7

1) Overhead

We evaluated how many pseudo records should be inserted to these two datasets, and after 10 experiments, the ration of the amount of records after masking and filtering is shown in Fig. 7(a). As we can see, the ideal fuzzification needs more pseudo items to mask the character of the filtered records.

2) Correlation between the masked records and filtered records

If the Fuzz() adopts the ideal fuzzing algorithm, the correlation coefficient between the masked records and filtered records is roughly around 0, which means that the masked records will hardly reveal anything about the filtered records. But when Fuzz() adopts a Gaussian distribution on the masked records, this result will up to 0.68. Fig. 7(b) shows the results of 10 experiments.

3) Success rate of KNN and SVM

As we collected the event records from two users, when Fuzz() showed a stronger effect to eliminate the statistical character of the users, the successful rate of distinguishing the two users by a vector would be more closer to 0.5. Our experiment verified the effectiveness of Fuzz() with ideal fuzzing and Gaussian distribution. As Fig. 7(c) shows, when Fuzz() adopts a Gaussian distribution, the success rate of KNN and SVM is about 0.7. Considering the successful rate will be 0.5 if Fuzz() just randomly determine the group of a vector, the successful rate of 0.7 means these two machine learning algorithms was "guessing randomly" in most vectors. The ideal Fuzz() proves its efficiency because the successful rate is so close to 0.5 that means no

personal behavioral information is leaked to IFTTT and the other 3rd-party platforms.

VIII. CONCLUSION

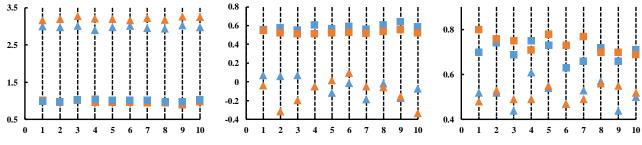
Security and privacy will be of ongoing interest, especially in the smart home environment. In this paper, we studied how IFTTT monitors its smart home users in a hidden way and proposed F&F for preventing this privacy leakage: filtering the redundant event records that uploaded to IFTTT, and conceal the statistical characters of the events to fuzz IFTTT. We use IFTTT as the representative target, but we believe that F&F can also be applied to the other integrated 3rd-party services which have the same architecture.

Generated by IEEEtran.bst, version: 1.14 (2015/08/26)

REFERENCES

- Samsung, "Smartthings. Add a little smartness to your things." https: //www.smartthings.com/, (Accessed on July 2018).
- [2] Google, "Weave | Nest," https://nest.com/weave/, (Accessed on July 2018).
- [3] Apple, "iOS Home Apple," https://www.apple.com/ios/home/, (Accessed on July 2018).
- [4] E. Fernandes, J. Jung, and A. Prakash, "Security Analysis of Emerging Smart Home Applications," 2016 IEEE Symposium on Security and Privacy (SP), pp. 636–654, 2016. [Online]. Available: http://ieeexplore.ieee.org/document/7546527/
- [5] J. A. Martin and M. Finnegan, "What is IFTTT? How to use If This, Then That services," Feb 2018. [Online]. Available: https://www.computerworld.com/article/3239304/mobile-wireless/ what-is-ifttt-how-to-use-if-this-then-that-services.html
- [6] SmartThingsCommunity, "Smartthingscommunity Âů github." [Online]. Available: https://github.com/SmartThingsCommunity
- [7] X. Du and F. Lin, "Designing efficient routing protocol for heterogeneous sensor networks," in Performance, Computing, and Communications Conference, 2005. IPCCC 2005. 24th IEEE International. IEEE, 2005, pp. 51–58.
- [8] X. Du and D. Wu, "Adaptive cell relay routing protocol for mobile ad hoc networks," IEEE Transactions on Vehicular Technology, vol. 55, no. 1, pp. 278–285, 2006.
- [9] X. Du, "Qos routing based on multi-class nodes for mobile ad hoc networks," Ad Hoc Networks, vol. 2, no. 3, pp. 241–254, 2004.
- [10] D. Mandala, X. Du, F. Dai, and C. You, "Load balance and energy efficient data gathering in wireless sensor networks," Wireless Communications and Mobile Computing, vol. 8, no. 5, pp. 645–659, 2008.
- [11] K. Islam, W. Shen, and X. Wang, "Security and privacy considerations for Wireless Sensor Networks in smart home environments," Proceedings of the 2012 IEEE 16th International Conference on Computer Supported Cooperative Work in Design (CSCWD), pp. 626–633, 2012. [Online]. Available: http://ieeexplore.ieee.org/document/6221884/
- [12] C. Lee, L. Zappaterra, K. Choi, and H.-a. Choi, "Securing Smart Home : Technologies, Security Challenges, and Security Requirements," pp. 67– 72, 2014.
- [13] H. Lin and N. Bergmann, "IoT Privacy and Security Challenges for Smart Home Environments," Information, vol. 7, no. 3, p. 44, 2016. [Online]. Available: http://www.mdpi.com/2078-2489/7/3/44
- [14] B. L. Risteska Stojkoska and K. V. Trivodaliev, "A review of Internet of Things for smart home: Challenges and solutions," Journal of Cleaner Production, vol. 140, pp. 1454–1464, 2017. [Online]. Available: http://dx.doi.org/10.1016/j.jclepro.2016.10.006
- [15] Z. Cai and X. Zheng, "A private and efficient mechanism for data uploading in smart cyber-physical systems," IEEE Transactions on Network Science and Engineering, 2018.
- [16] X. Hei, X. Du, S. Lin, and I. Lee, "Pipac: Patient infusion pattern based access control scheme for wireless insulin pump system." in INFOCOM, 2013, pp. 3030–3038.
- [17] Y. Cheng, X. Fu, X. Du, B. Luo, and M. Guizani, "A lightweight live memory forensic approach based on hardware virtualization," Information Sciences, vol. 379, pp. 23–41, 2017. [Online]. Available: http://dx.doi.org/10.1016/j.ins.2016.07.019

IEEE Access



(a) The ratio of the amount of records after mask- (b) The correlation coefficient between the records ing and the amount of the records after filtering. after masking and after filtering.

(c) The success rate of KNN and SVM.

FIGURE 7: Evaluation result (▲: Ideal fuzzification; ■: Gaussian distribution).

- [18] X. Du, Y. Xiao, M. Guizani, and H. H. Chen, "An effective key management scheme for heterogeneous sensor networks," Ad Hoc Networks, vol. 5, no. 1, pp. 24–34, 2007.
- [19] V. Sivaraman, H. H. Gharakheili, A. Vishwanath, R. Boreli, and O. Mehani, "Network-level security and privacy control for smart-home IoT devices," 2015 IEEE 11th International Conference on Wireless and Mobile Computing, Networking and Communications, WiMob 2015, pp. 163–167, 2015.
- [20] W. Ali, G. Dustgeer, M. Awais, and M. A. Shah, "IoT based smart home: Security challenges, security requirements and solutions," International Conference on Automation and Computing (ICAC), no. September, pp. 1–6, 2017.
- [21] A. C. Jose and R. Malekian, "Improving Smart Home Security: Integrating Logical Sensing into Smart Home," IEEE Sensors Journal, vol. 17, no. 13, pp. 4269–4286, 2017.
- [22] A. Dorri, S. S. Kanhere, R. Jurdak, and P. Gauravaram, "Blockchain for IoT security and privacy: The case study of a smart home," 2017 IEEE International Conference on Pervasive Computing and Communications Workshops (PerCom Workshops), pp. 618–623, 2017. [Online]. Available: http://ieeexplore.ieee.org/document/7917634/
- [23] X. Du, M. Guizani, Y. Xiao, and H.-H. Chen, "Transactions papers a routing-driven elliptic curve cryptography based key management scheme for heterogeneous sensor networks," IEEE Transactions on Wireless Communications, vol. 8, no. 3, pp. 1223–1229, 2009.
- [24] S. Lee, J. Choi, J. Kim, B. Cho, S. Lee, H. Kim, and J. Kim, "FACT: Functionality-centric Access Control System for IoT Programming Frameworks," Proceedings of the 22nd ACM on Symposium on Access Control Models and Technologies, pp. 43–54, 2017. [Online]. Available: http://doi.acm.org/10.1145/3078861.3078864
- [25] Y. Tian, N. Zhang, Y.-H. Lin, X. Wang, B. Ur, X. Guo, and P. Tague, "SmartAuth: User-Centered Authorization for the Internet of Things," Usenix, pp. 361–378, 2017. [Online]. Available: https://www.usenix.org/ conference/usenixsecurity17/technical-sessions/presentation/tian
- [26] Y. J. Jia, Q. A. Chen, S. Wang, A. Rahmati, E. Fernandes, Z. M. Mao, and A. Prakash, "ContexIoT: Towards Providing Contextual Integrity to Appified IoT Platforms," Proceedings 2017 Network and Distributed System Security Symposium, no. March, 2017. [Online]. Available: https://www.ndss-symposium.org/ndss2017/ndss-2017-programme/ contexlot-towards-providing-contextual-integrity-appified-iot-platforms/
- [27] Z. B. Celik, L. Babun, A. K. Sikder, H. Aksu, G. Tan, P. McDaniel, and A. S. Uluagac, "Sensitive Information Tracking in Commodity IoT," pp. 1–17, 2018. [Online]. Available: http://arxiv.org/abs/1802.08307
- [28] D. Geneiatakis, I. Kounelis, R. Neisse, I. Nai-Fovino, G. Steri, and G. Baldini, "Security and privacy issues for an IoT based smart home," 2017 40th International Convention on Information and Communication Technology, Electronics and Microelectronics (MIPRO), pp. 1292–1297, 2017. [Online]. Available: http://ieeexplore.ieee.org/document/7973622/
- [29] L. Wu, X. Du, and J. Wu, "Effective Defense Schemes for Phishing Attacks on Mobile Computing Platforms," IEEE Transactions on Vehicular Technology, vol. 65, no. 8, pp. 6678–6691, 2016.
- [30] Y. Liang, Z. Cai, J. Yu, Q. Han, and Y. Li, "Deep learning based inference of private information using embedded sensors in smart devices," IEEE Network, vol. 32, no. 4, pp. 8–14, 2018.

- [31] Y. Xiao, V. K. Rayi, B. Sun, X. Du, F. Hu, and M. Galloway, "A survey of key management schemes in wireless sensor networks," Computer communications, vol. 30, no. 11-12, pp. 2314–2341, 2007.
- [32] Q. Xia, E. B. Sifah, K. O. Asamoah, J. Gao, X. Du, and M. Guizani, "MeD-Share: Trust-Less Medical Data Sharing among Cloud Service Providers via Blockchain," IEEE Access, vol. 5, pp. 14757–14767, 2017.
- [33] Z. Zhou, H. Zhang, X. Du, P. Li, and X. Yu, "Prometheus: Privacy-aware data retrieval on hybrid cloud," Proceedings - IEEE INFOCOM, no. April, pp. 2643–2651, 2013.
- [34] Y. Xiao, X. Du, J. Zhang, F. Hu, and S. Guizani, "Internet protocol television (iptv): the killer application for the next-generation internet," IEEE Communications Magazine, vol. 45, no. 11, pp. 126–134, 2007.
- [35] X. Du and H.-H. Chen, "Security in wireless sensor networks," IEEE Wireless Communications, vol. 15, no. 4, 2008.
- [36] Q. Zeng, J. Su, C. Fu, G. Kayas, and L. Luo, "A multiversion programming inspired approach to detecting audio adversarial examples," arXiv preprint arXiv:1812.10199, 2018.
- [37] K. Yoshigoe, W. Dai, M. Abramson, and A. Jacobs, "Overcoming invasion of privacy in smart home environment with synthetic packet injection," in TRON Symposium (TRONSHOW), 2015. IEEE, 2015, pp. 1–7.
- [38] N. Apthorpe, D. Reisman, and N. Feamster, "A smart home is no castle: Privacy vulnerabilities of encrypted iot traffic," arXiv preprint arXiv:1705.06805, 2017.
- [39] N. Apthorpe, D. Reisman, S. Sundaresan, A. Narayanan, and N. Feamster, "Spying on the smart home: Privacy attacks and defenses on encrypted iot traffic," arXiv preprint arXiv:1708.05044, 2017.
- [40] SmartThingsCommunity, "SmartthingsPublic/ifttt.groovy at master Âů SmartThingsCommunity/SmartThingsPublic Âů GitHub," 2013 Feb. [Online]. Available: https://github.com/SmartThingsCommunity/ SmartThingsPublic/blob/master/smartapps/smartthings/ifttt.src/ifttt. groovy
- [41] webCoRE, "webCoRE WiKi Web-enabled Community's own Rule Engine," Sep 2018. [Online]. Available: https://wiki.webcore.co/
- [42] SharpTools, "SmartApp Installation." [Online]. Available: http:// sharptools.boshdirect.com/installation-instructions/smartapp
- [43] C. for Advanced Studies in Adaptive Systems of WSU, "WSU CASAS Datasets," 2018 March. [Online]. Available: http://casas.wsu.edu/datasets/

...