

Dynamical Behaviors of the Tumor-immune System in a Stochastic Environment

Xiaoyue Li,^{*} Guoting Song,[†] Yang Xia,[‡] Chenggui Yuan[§]

Abstract

This paper investigates dynamic behaviors of the tumor-immune system perturbed by environmental noise. The model describes the response of the cytotoxic T lymphocyte (CTL) to the growth of an immunogenic tumour. The main methods are stochastic Lyapunov analysis, comparison theorem for stochastic differential equations (SDEs) and strong ergodicity theorem. Firstly, we prove the existence and uniqueness of the global positive solution for the tumor-immune system. Then we go a further step to study the boundaries of moments for tumor cells and effector cells and the asymptotic behavior in the boundary equilibrium points. Furthermore, we discuss the existence and uniqueness of stationary distribution and stochastic permanence of the tumor-immune system. Finally, we give several examples and numerical simulations to verify our results.

Keywords. Tumor-immune system; Stochastic permanence; Comparison theorem; Invariant measure; Ergodicity.

^{*}School of Mathematics and Statistics, Northeast Normal University, Changchun, Jilin, 130024, China. Research of this author was supported in part by National Natural Science Foundation of China (11171056), the Natural Science Foundation of Jilin Province (No. 20170101044JC), the Education Department of Jilin Province (No. JJKH20170904KJ).

[†]School of Mathematics and Statistics, Northeast Normal University, Changchun, Jilin, 130024, China.

[‡]School of Mathematics and Statistics, Northeast Normal University, Changchun, Jilin, 130024, China.

[§]Department of Mathematics, Swansea University, Bay Campus, SA1 8EN, UK.

1 Introduction

At present, cancer is considered to be one of the most complicated diseases to be treated clinically and one of the most dreadful killers in the world today. Keeping in mind its devastating nature, a great deal of human and economic resources are devoted to the research on cancer biology and subsequent development of proper therapeutic measures. Surgery, radiation therapy, and chemotherapy are the three traditional therapy procedures that are practised for treatment of cancer. However, all these procedures are characterized by a relatively low efficacy and high toxicity for the patient. Therefore, compared with traditional treatment methods, emerging immunotherapy has great development prospects. Immunotherapy, also known as biological therapy, usually refers to the use of cytokines, a protein hormone that mediate both natural and specific immunity to induce antitumor responses of immune system.

Mathematical models of tumour-immune system and their dynamical behaviors [1, 3], help us to understand better how host immune cells and cancerous cells evolve and interact. In order to get closer to reality more and more tumour-immune models have been studied, for instance, [5, 7, 9, 18, 21, 27, 32, 33, 34] and reference therein. It's worth noticing that a classical mathematical simplified tumour-immune model

$$\begin{cases} dx(t) &= \left(\sigma + \frac{\rho x(t)y(t)}{\eta + y(t)} - \mu x(t)y(t) - \delta x(t) \right) dt, \\ dy(t) &= (\alpha y(t) - \beta y^2(t) - x(t)y(t)) dt \end{cases} \quad (1.1)$$

is proposed to simulate the interaction of the CTL with immunogenic tumor cells and took into account the inactivation of effector cells as well as the penetration of effector cells into tumor cells by Kuznetsov and Taylor [19], where x represents non-dimensional local concentration of effector cells (EC), y represents the non-dimensional local concentration of tumor cells (TC). Their model can be applied to describe two different mechanisms of the tumor: tumor dormancy and sneaking through. Yafia [34] studied the stability of the equilibriums and proved the existence of a family of periodic solutions bifurcating from the nontrivial steady state of the Kuznetsov-Taylor model with a delay. More complete bibliography about the evolution of cells and the relevant role of cellular phenomena in directing the body toward recovery or toward illness can be found in [6, 26, 28].

In the tumor tissue, the growth rate and cytotoxic parameters are influenced by many environmental factors, e.g. the degree of vascularization of tissues, the supply of oxygen, the supply of nutrients, the immunological state of the host, chemical agents, temperature, radiations, gene expression, protein synthesis and antigen shedding from the cell surface, etc. Due to the complexity, it is unavoidable that in the course of time the parameters of the

system undergo random variations which give them a stochastic character [11, 13, 14, 22]. Inclusion of randomness in mathematical models of biological and biochemical processes is thus necessary for better understanding of mechanisms which govern the biological systems. Considering the impact of the stochastic volatility of environment, we assume that environmental fluctuations mainly affect the culling rate of effector cells δ and the intrinsic growth rate of tumor cells α .

$$-\delta dt \rightarrow -\delta dt + \sigma_1 dB_1(t), \quad \alpha dt \rightarrow \alpha dt + \sigma_2 dB_2(t),$$

where $B_1(t)$ and $B_2(t)$ are the 1-dimensional Brown motion and independent, and σ_1 and σ_2 denote the intensity of white noises. Thus the stochastic tumor-immune model is described by the following SDE

$$\begin{cases} dx(t) &= \left(\sigma + \frac{\rho x(t)y(t)}{\eta + y(t)} - \mu x(t)y(t) - \delta x(t) \right) dt + \sigma_1 x(t) dB_1(t), \\ dy(t) &= (\alpha y(t) - \beta y^2(t) - x(t)y(t)) dt + \sigma_2 y(t) dB_2(t), \end{cases} \quad (1.2)$$

with an initial value $x(0) = x_0 > 0$, $y(0) = y_0 > 0$. Based on the actual background of the model, we assume that σ_1, σ_2 and all other parameters are non-negative real numbers. Obviously, the model (1.2) degenerates into (1.1) if $\sigma_1 = 0$, $\sigma_2 = 0$.

In the last years, stochastic growth models for cancer cells have been developed, one can see [2, 12, 31] and reference therein. Lyapunov exponent method and Fokker-Planck method are used to investigate the stability of the stochastic models by numerical simulations. Mukhopadhyay and Bhattacharyya [25] analyzed the stochastic stability for a stochastic virus-tumor-immune model. Riccardo, Dumitru and Oana [29] studied the stochastic stability of the stochastic Kuznetsov-Taylor model by constructing the Lyapunov function. Li and Cheng [20] established the tumor-immune model describing the interaction and competition between the tumor cells and immune system based on the Michaelis-Menten enzyme kinetics, and gave the threshold conditions for extinction, weak persistence and stochastic persistence of tumor cells by the rigorous theoretical proofs, to name a few.

In this paper our main aim is to investigate the stochastic Kuznetsov-Taylor tumor-immune model (1.2), which describes the response of the CTL to the growth of immunogenic tumor cells. Combing the stochastic Lyapunov analysis with the comparison principle for SDEs and making use of the strong ergodicity theorem, we discuss the asymptotic behaviors including the stochastic ultimately boundedness in moment, the limit distribution as well as the ergodicity. Especially, it is pointed out that when tumor cells subject to strong stochastic perturbations, the density of tumor cells is exponentially decreasing while the density of effector cells tends to the stationary distribution. On the other hand, due to weak noises,

existence and uniqueness of the stationary distribution with the support set in \mathbb{R}_+^2 is yielded, which implies that tumor cells and immune cells are stochastically permanence. These obtained judgement criteria on extinction and permanence will provide us some inspirations on how to make more effective and precise therapeutic schedule to eliminate tumor cells and improve the treatment of cancer.

The rest of the paper is arranged as follow. Section 2 gives some notation and proves the existence of the unique global positive solution. Section 3 obtains the ultimate moment boundedness of the global positive solution. Section 4 yields the ergodicity of tumor cells and effector cells in the stochastic tumor-immune model which implies the stochastic permanence of cells. Section 5 presents a couple of examples and numerical simulations to illustrate our results. Section 6 concludes this paper.

2 Global positive solution

Throughout this paper, let $(\Omega, \mathcal{F}, \{\mathcal{F}_t\}_{t \geq 0}, \mathbb{P})$ be a complete filtered probability space with $\{\mathcal{F}_t\}_{t \geq 0}$ satisfying the usual conditions (that is, it is right continuous and \mathcal{F}_0 contains all \mathbb{P} -null sets). Let $B(t) = (B_1(t), B_2(t))^T$ be an 2-dimensional Brownian motion defined on the probability space. Let $|\cdot|$ denote both the Euclidean norm in \mathbb{R}^2 . Also let $\mathbb{R}_+ = \{x \in \mathbb{R} | x > 0\}$ and $\mathbb{R}_+^2 = \{(x, y) \in \mathbb{R}^2 | x > 0, y > 0\}$. Also let C denote a generic positive constant whose value may change in different appearances. Moreover, let $C^{2,1}(\mathbb{R}^2 \times \mathbb{R}_+; \mathbb{R}_+)$ denote the family of all nonnegative functions $V(x, t)$ on $\mathbb{R}^2 \times \mathbb{R}_+$ which are continuously twice differentiable in x and once differentiable in t . For each $V \in C^{2,1}(\mathbb{R}^2 \times \mathbb{R}_+; \mathbb{R}_+)$, define an operator \mathcal{L} such that $\mathcal{L}V: \mathbb{R}^2 \times \mathbb{R}_+ \rightarrow \mathbb{R}$ satisfying

$$\begin{aligned} \mathcal{L}V(x, y, t) = & V_t(x, y, t) + V_x(x, y, t) \left(\sigma + \frac{\rho xy}{\eta + y} - \mu xy - \delta x \right) \\ & + V_y(x, y, t) (\alpha y - \beta y^2 - xy) + \frac{1}{2} \left(V_{xx}(x, y, t) \sigma_1^2 x^2 + V_{yy}(x, y, t) \sigma_2^2 y^2 \right). \end{aligned} \quad (2.1)$$

Since $x(t)$ represents the density of EC, $y(t)$ represents the density of TC, both $x(t)$ and $y(t)$ in (1.2) should be positive. The theorem below gives an affirmative answer.

Theorem 2.1 *For any initial value $(x_0, y_0) \in \mathbb{R}_+^2$, the equation (1.2) has a unique global positive solution $(x(t), y(t))$ for all $t \geq 0$ with probability one.*

Proof. Note that the coefficients of (1.2) are locally Lipschitz continuous, so for any given initial value $(x_0, y_0) \in \mathbb{R}_+^2$, there is a unique positive local solution $(x(t), y(t))$ ($t \in [0, \tau_e)$), where τ_e is the explosion time. To show this solution is global, we need to prove $\tau_e = \infty$ a.s.

Choose an $m_0 \geq 1$ such that $x_0 \in (1/m_0, m_0)$, $y_0 \in (1/m_0, m_0)$. For any positive $m \geq m_0$, define the stopping time as follows

$$\tau_m = \inf \left\{ t \in [0, \tau_e) : \min\{x(t), y(t)\} \leq \frac{1}{m} \text{ or } \max\{x(t), y(t)\} \geq m \right\}, \quad (2.2)$$

We set $\inf \emptyset = \infty$, clearly, $\tau_m \leq \tau_e$, and τ_m is increasing as $m \rightarrow \infty$. Let $\tau_\infty = \lim_{m \rightarrow \infty} \tau_m$, $\tau_\infty \leq \tau_e$ a.s. If we can prove that $\tau_\infty = \infty$ a.s. then $\tau_e = \infty$ a.s.

Here we use the proof method of contradiction. Suppose that $\tau_\infty = \infty$ a.s. doesn't hold, then there exist constants $T > 0$ and $\varepsilon \in (0, 1)$ such that

$$\mathbb{P}(\tau_\infty \leq T) > \varepsilon.$$

This implies that exists an $m_1 \geq m_0$ such that for all $m \geq m_1$

$$\mathbb{P}(\tau_m \leq T) \geq \frac{\varepsilon}{2}. \quad (2.3)$$

Define

$$V(x, y) = (x + 1 - \log x) + (y + 1 - \log y), \quad \forall (x, y) \in R_+^2.$$

Using the Itô formula, we have

$$\mathbb{E}[V(x(\tau_m \wedge T), y(\tau_m \wedge T))] = V(x_0, y_0) + \mathbb{E} \int_0^{\tau_m \wedge T} \mathcal{L}V(x(t), y(t)) dt, \quad (2.4)$$

where

$$\begin{aligned} \mathcal{L}V(x, y) &= (\sigma + \delta - \alpha + \frac{1}{2}\sigma_1^2 + \frac{1}{2}\sigma_2^2) + \frac{\rho xy}{\eta + y} + x + (\mu + \alpha + \beta)y \\ &\quad - \mu xy - \delta x - \frac{\sigma}{x} - \frac{\rho y}{\eta + y} - \beta y^2 - xy \\ &\leq (\sigma + \delta + \frac{1}{2}\sigma_1^2 + \frac{1}{2}\sigma_2^2) + (\rho + 1)x + (\mu + \alpha + \beta)y. \\ &\leq v_1 + 2(\rho + 1)(x + 1 - \log x) + 2(\mu + \alpha + \beta)(y + 1 - \log y) \\ &\leq v_1 + v_2 V(x, y), \end{aligned}$$

with $v_1 = \sigma + \delta + \frac{1}{2}\sigma_1^2 + \frac{1}{2}\sigma_2^2$, $v_2 = 2(\rho + 1 + \mu + \alpha + \beta)$. This, together with (2.4), implies

$$\mathbb{E}[V(x(\tau_m \wedge T), y(\tau_m \wedge T))] \leq V(x_0, y_0) + v_1 T + v_2 \mathbb{E} \int_0^{\tau_m \wedge T} V(x(t), y(t)) dt.$$

The Gronwall inequality yields that

$$\mathbb{E}[V(x(\tau_m \wedge T), y(\tau_m \wedge T))] \leq (V(x_0, y_0) + v_1 T) e^{v_2 T}. \quad (2.5)$$

Let $\Omega_m = \{\omega : \tau_m \leq T\}$, then $\forall \omega \in \Omega_m$, at least one of $x(\tau_m(\omega) \wedge T)$ and $y(\tau_m(\omega) \wedge T)$ is equal to $1/m$ or m . Hence, we have

$$(m + 1 - \log m) \wedge \left(\frac{1}{m} + 1 + \log m\right) \leq V(x(\tau_m \wedge T), y(\tau_m \wedge T)).$$

Due to (2.3) and (2.5), we arrive at

$$\begin{aligned} \frac{\varepsilon}{2}(m + 1 - \log m) \wedge \left(\frac{1}{m} + 1 + \log m\right) &\leq \mathbb{E}[\mathbf{I}_{\Omega_m}(\omega)V(x(\tau_m \wedge T), y(\tau_m \wedge T))] \\ &\leq (V(x_0, y_0) + v_1 T)e^{v_2 T}, \end{aligned} \quad (2.6)$$

where $\mathbf{I}_{\Omega_m}(\omega)$ is the indicate function of Ω_m . On the other hand, one observes

$$\lim_{m \rightarrow \infty} (m + 1 - \log m) \wedge \left(\frac{1}{m} + 1 + \log m\right) = \infty,$$

Taking $m \rightarrow \infty$ in (2.6), we obtain

$$\infty \leq (V(x_0, y_0) + v_1 T)e^{v_2 T} < \infty,$$

which results in a contradiction. The proof is therefore complete. \square

3 Moment boundedness

Based on the existence result of positive solutions, this section focuses on the moment estimation of the processes $x(t)$ and $y(t)$. In order to discuss the uniform boundary of $\mathbb{E}[y^k(t)]$, we introduce an auxiliary process $\psi(t)$ described by

$$\begin{cases} d\psi(t) = \psi(t) [\alpha - \beta\psi(t)] dt + \sigma_2 \psi(t) dB_2(t), \\ \psi(0) = y_0 > 0, \end{cases} \quad (3.1)$$

where $B_2(t)$ is the Brownian motion defined in (1.2). By utilizing a comparison theorem, one observes that $0 < y(t) \leq \psi(t)$ for all $t \geq 0$ a.s. The following result is taken from [4], we cite it as a lemma.

Lemma 3.1 ^[4] *Let $\psi(t)$ be the solution of (3.1). Then it holds that for any $k > 1$,*

$$\mathbb{E}\psi^k(t) \leq \left[\frac{1}{x_0} e^{-(\alpha + \frac{k-1}{2}\sigma_2^2)t} + \frac{2\beta}{2\alpha + (k-1)\sigma_2^2} \left(1 - e^{-(\alpha + \frac{k-1}{2}\sigma_2^2)t}\right) \right]^{-k}. \quad (3.2)$$

Therefore, we have

$$\limsup_{t \rightarrow \infty} \mathbb{E}\psi^k(t) \leq \varrho_k := \left(\frac{2\alpha + (k-1)\sigma_2^2}{2\beta} \right)^k, \quad \forall k > 1.$$

We now investigate the asymptotic properties of the moments of $y(t)$.

Theorem 3.1 *For any $k > 1$, we have*

$$\limsup_{t \rightarrow +\infty} \mathbb{E}[y^k(t)] \leq \varrho_k;$$

For any $0 < k \leq 1$, we have

$$\limsup_{t \rightarrow +\infty} \mathbb{E}[y^k(t)] \leq (\varrho_2)^{\frac{k}{2}}.$$

Proof. Since $0 < y(t) \leq \psi(t)$, If $k > 1$, by lemma 3.1, we have

$$\limsup_{t \rightarrow +\infty} \mathbb{E}[y^k(t)] \leq \limsup_{t \rightarrow +\infty} \mathbb{E}[\psi^k(t)] \leq \varrho_k.$$

Additionally, If $0 < k \leq 1$, by Hölder inequality, we have

$$\limsup_{t \rightarrow +\infty} \mathbb{E}[y^k(t)] \leq \limsup_{t \rightarrow +\infty} [\mathbb{E}[y^2(t)]]^{\frac{k}{2}} \leq (\varrho_2)^{\frac{k}{2}},$$

as required. \square

Next, we continue to consider the asymptotic property of the moments of $x(t)$. By virtue of the interaction between $x(t)$ and $y(t)$ and the positivity of $y(t)$ we provide the following sufficient result for the moment boundedness of $x(t)$.

Theorem 3.2 *For any $\theta \in (0, 1 + 2\delta/\sigma_1^2)$ and $c > [\rho/\eta - \mu]^+$,*

$$\limsup_{t \rightarrow \infty} \mathbb{E}[(1 + x(t) + cy(t))^\theta] \leq L(c, \theta),$$

where $L(c, \theta)$ is a positive constant dependent on θ and c , which is defined by (3.7) below.

Proof. Define the function $f_1(y) = \frac{\rho y}{\eta + y} - (\mu + c)y$ for any $y \geq 0$, then

$$f_1'(y) = \frac{-(\mu + c)y^2 - 2(\mu + c)\eta y + (\rho - \eta(\mu + c))\eta}{(\eta + y)^2}.$$

Solving $f_1'(y) = 0$, we obtain two roots

$$y_1 = -\eta - \sqrt{\frac{\eta\rho}{\mu + c}} < 0, \quad y_2 = -\eta + \sqrt{\frac{\eta\rho}{\mu + c}}.$$

Therefore, if $y_2 \leq 0$, namely $\rho \leq (\mu + c)\eta$, we then have $f_1'(y) < 0$, $\forall y > 0$, and $f_1(y) < f_1(0) = 0$, $\forall y > 0$. For a fixed $\theta \in (0, 1 + 2\delta/\sigma_1^2)$, define

$$V_1(x, y) = (1 + x + cy)^\theta, \quad \forall (x, y) \in \mathbb{R}_+^2.$$

By virtue of (2.1) computing $\mathcal{L}V_1(x, y)$ leads to

$$\begin{aligned}
& \mathcal{L}V_1(x, y) \\
&= \theta(1 + x + cy)^{\theta-2} \left\{ \left[\frac{\rho y}{\eta + y} - (\mu + c)y - \delta + \frac{\theta - 1}{2}\sigma_1^2 \right] x^2 \right. \\
&\quad + \left[-c(\beta + \mu + c)y^2 + \left(c\alpha + \frac{c\rho y}{\eta + y} - c\delta - \mu - c \right) y + \frac{\rho y}{\eta + y} - \delta + \sigma \right] x \\
&\quad \left. - c^2\beta y^3 + \left(c^2\alpha - c\beta + \frac{\theta - 1}{2}c^2\sigma_2^2 \right) y^2 + c(\alpha + \sigma)y + \sigma \right\}. \tag{3.3}
\end{aligned}$$

Since $0 < \theta < 1 + 2\delta/\sigma_1^2$, that is $\delta + \frac{(1 - \theta)}{2}\sigma_1^2 > 0$. Now, choose a positive constant $\kappa := \kappa(\theta)$ sufficiently small such that

$$L_1(\theta) := \delta + \frac{(1 - \theta)}{2}\sigma_1^2 - \frac{\kappa}{\theta} > 0.$$

By the Itô formula,

$$M_{v_1}(t) := e^{\kappa t}V_1(x(t), y(t)) - V_1(x_0, y_0) - \int_0^t \mathcal{L}[e^{\kappa s}V_1(x(s), y(s))]ds$$

is a local martingale. And

$$\begin{aligned}
& \mathcal{L}[e^{\kappa t}V_1(x, y)] \\
&= \kappa e^{\kappa t}V_1(x, y) + e^{\kappa t}\mathcal{L}V_1(x, y) \\
&\leq \theta e^{\kappa t}(1 + x + cy)^{\theta-2} \left\{ \left[\frac{\rho y}{\eta + y} - (\mu + c)y - \delta + \frac{\theta - 1}{2}\sigma_1^2 + \frac{\kappa}{\theta} \right] x^2 \right. \\
&\quad + \left[-c(\beta + \mu + c)y^2 + \left(c\alpha + c\rho - c\delta - \mu - c + 2c\frac{\kappa}{\theta} \right) y + \rho - \delta + \sigma + \frac{2\kappa}{\theta} \right] x \\
&\quad \left. - c^2\beta y^3 + \left(c^2\alpha - c\beta + \frac{\theta - 1}{2}c^2\sigma_2^2 + c^2\frac{\kappa}{\theta} \right) y^2 + c\left(\alpha + \sigma + \frac{2\kappa}{\theta} \right) y + \sigma + \frac{\kappa}{\theta} \right\} \\
&\leq \theta e^{\kappa t}(1 + x + cy)^{\theta-2} (-L_1(\theta)x^2 + L_2(c, \theta)x + L_3(c, \theta)) \\
&\leq L_4(c, \theta)e^{\kappa t}, \tag{3.4}
\end{aligned}$$

where

$$\begin{aligned}
L_2(c, \theta) &= \sup_{y \in \mathbb{R}_+} \left\{ -c(\beta + \mu + c)y^2 + \left(c\alpha + c\rho - c\delta - \mu - c + 2c\frac{\kappa}{\theta} \right) y + \rho - \delta + \alpha + \frac{2\kappa}{\theta} \right\}, \\
L_3(c, \theta) &= \sup_{y \in \mathbb{R}_+} \left\{ -c^2\beta y^3 + \left(c^2\alpha - c\beta + \frac{\theta - 1}{2}c^2\sigma_2^2 + c^2\frac{\kappa}{\theta} \right) y^2 + c\left(\alpha + \sigma + \frac{2\kappa}{\theta} \right) y + \sigma + \frac{\kappa}{\theta} \right\}, \\
L_4(c, \theta) &= 1 \vee \sup_{x \in \mathbb{R}_+} \left\{ -L_1(\theta)x^2 + L_2(c, \theta)x + L_3(c, \theta) \right\}.
\end{aligned}$$

Let $n_0 > 0$ be sufficiently large for x_0, y_0 lying within the interval $(1/n_0, n_0)$. For any constant $n \geq n_0$, define the stopping time

$$\xi_n = \inf\{t \geq 0 \mid \max\{x(t), y(t)\} \geq n\}.$$

Note ξ_n is monotonically increasing and hence has a (finite or infinite) limit. Denote the limit by ξ_∞ . For any n sufficiently large, we have $\xi_n \geq \tau_n$, where τ_n is defined by (2.2). By Theorem 2.1, we have $\tau_\infty = \infty$, then $\xi_\infty = \infty$. The local martingale property implies that $\mathbb{E}[M_{v_1}(t \wedge \xi_n)] = 0$. That is, for any $t \geq 0$

$$\mathbb{E}[e^{\kappa(t \wedge \xi_n)} V_1(x(t \wedge \xi_n), y(t \wedge \xi_n))] = \mathbb{E}[V_1(x_0, y_0)] + \mathbb{E} \int_0^{t \wedge \xi_n} \mathcal{L}[e^{\kappa s} V_1(x(s), y(s))] ds. \quad (3.5)$$

From the definition of ξ_n , we have $e^{\kappa(t \wedge \xi_n)}(1 + x(t \wedge \xi_n) + cy(t \wedge \xi_n))^\theta$ is monotonically increasing. Let $n \rightarrow \infty$, we obtain

$$e^{\kappa(t \wedge \xi_n)}(1 + x(t \wedge \xi_n) + cy(t \wedge \xi_n))^\theta \uparrow e^{\kappa t}(1 + x(t) + cy(t))^\theta \quad a.s.$$

By the monotone convergence theorem,

$$\mathbb{E}[e^{\kappa(t \wedge \xi_n)} V_1(x(t \wedge \xi_n), y(t \wedge \xi_n))] \rightarrow \mathbb{E}[e^{\kappa t} V_1(x(t), y(t))], \quad \text{as } n \rightarrow \infty.$$

By the dominated convergence theorem,

$$\mathbb{E} \int_0^{t \wedge \xi_n} \mathcal{L}[e^{\kappa s} V_1(x(s), y(s))] ds \rightarrow \mathbb{E} \int_0^t \mathcal{L}[e^{\kappa s} V_1(x(s), y(s))] ds, \quad \text{as } n \rightarrow \infty.$$

Therefore, letting $n \rightarrow \infty$ in (3.5) yields

$$\mathbb{E}[e^{\kappa t} V_1(x(t), y(t))] = \mathbb{E}[V_1(x_0, y_0)] + \mathbb{E} \int_0^t \mathcal{L}[e^{\kappa s} V_1(x(s), y(s))] ds. \quad (3.6)$$

This implies

$$e^{\kappa t} \mathbb{E}[(1 + x(t) + cy(t))^\theta] \leq \mathbb{E}[(1 + x_0 + cy_0)^\theta] + \frac{L_4(c, \theta)}{\kappa} e^{\kappa t}.$$

Then

$$\mathbb{E}[(1 + x(t) + cy(t))^\theta] \leq \mathbb{E}[(1 + x_0 + cy_0)^\theta] e^{-\kappa t} + \frac{L_4(c, \theta)}{\kappa}.$$

Letting $t \rightarrow \infty$, we have

$$\limsup_{t \rightarrow \infty} \mathbb{E}[(1 + x(t) + cy(t))^\theta] \leq \frac{L_4(c, \theta)}{\kappa} =: L(c, \theta). \quad (3.7)$$

The proof is complete. \square

The positivity of $y(t)$ implies the follow result directly.

Corollary 3.1 For any $\theta \in (0, 1 + 2\delta/\sigma_1^2)$ and $c > [\rho/\eta - \mu]^+$,

$$\limsup_{t \rightarrow \infty} \mathbb{E}[(1 + x(t))^\theta] \leq L(c, \theta),$$

where $L(c, \theta)$ is defined in Theorem 3.2.

Due to the inequality direction in stochastic analysis it is difficult to find the lower bound of the moment of $x(t)$. Alternatively, we try to look for the upper bound of the moment of $1/x(t)$. Thus we get the following result.

Lemma 3.2 If $\theta \in (0, 2)$, then there exists an $L > 0$ such that

$$\limsup_{t \rightarrow \infty} \mathbb{E}[x^{-\theta}(t)] \leq L.$$

Proof. Let

$$V_2(x) = \left(1 + \frac{1}{x}\right)^\theta, \quad \forall x > 0.$$

Choosing a positive constant κ and applying the Itô formula lead to

$$M_{v_2}(t) := e^{\kappa t} V_2(x(t)) - V_2(x_0) - \int_0^t \mathcal{L}_x[e^{\kappa s} V_2(x(s))] ds \quad (3.8)$$

is a local martingale, where

$$\begin{aligned} & \mathcal{L}_x[e^{\kappa t} V_2(x)] \\ &:= \theta e^{\kappa t} \left(1 + \frac{1}{x}\right)^{\theta-2} \left[-\frac{\sigma}{x^3} - \left(\sigma - \delta - \frac{\theta+1}{2}\sigma_1^2 - \frac{\kappa}{\theta}\right) \frac{1}{x^2} + \left(\delta + \sigma_1^2 + \frac{2\kappa}{\theta}\right) \frac{1}{x} \right. \\ & \quad \left. - \frac{\rho y}{x(\eta+y)} + \frac{\mu y}{x} - \frac{\rho y}{x^2(\eta+y)} + \mu \frac{y}{x^2} + \frac{\kappa}{\theta} \right] \end{aligned}$$

Using the Young inequality yields

$$\begin{aligned} & \mathcal{L}_x[e^{\kappa t} V_2(x)] \\ &\leq \theta e^{\kappa t} \left(1 + \frac{1}{x}\right)^{\theta-2} \left[-\frac{\sigma}{x^3} - \left(\sigma - \delta - \frac{\theta+1}{2}\sigma_1^2 - \frac{\kappa}{\theta}\right) \frac{1}{x^2} + \left(\delta + \sigma_1^2 + \frac{2\kappa}{\theta}\right) \frac{1}{x} \right. \\ & \quad \left. + \frac{\mu y}{x} + \mu \frac{y}{x^2} + \frac{\kappa}{\theta} \right] \\ &\leq \theta e^{\kappa t} \left(1 + \frac{1}{x}\right)^{\theta-2} \left[-\frac{\sigma}{x^3} + \frac{4\mu}{5x^{\frac{5}{2}}} - \left(\sigma - \delta - \frac{\theta+1}{2}\sigma_1^2 - \frac{\kappa}{\theta} - \frac{\mu}{2}\right) \frac{1}{x^2} \right. \\ & \quad \left. + \left(\delta + \sigma_1^2 + \frac{2\kappa}{\theta}\right) \frac{1}{x} + \frac{\kappa}{\theta} + \frac{\mu}{5}y^5 + \frac{\mu}{2}y^2 \right] \\ &\leq e^{\kappa t} \left(L_6 + \frac{\mu}{5}y^5 + \frac{\mu}{2}y^2\right), \quad (3.9) \end{aligned}$$

where

$$L_6 = \sup_{x \in \mathbb{R}_+} \left\{ -\sigma x^{-3} + \frac{4}{5}\mu x^{-\frac{5}{2}} - \left(\sigma - \delta - \frac{\theta + 1}{2}\sigma_1^2 - \frac{\kappa}{\theta} - \frac{\mu}{2} \right) x^{-2} + \left(\delta + \sigma_1^2 + \frac{2\kappa}{\theta} \right) x^{-1} + \frac{\kappa}{\theta} \right\}.$$

Let $n_0 > 0$ be sufficiently large for the initial value x_0 lying within the interval $(1/n_0, n_0)$. For any $n \geq n_0$, define the stopping time

$$\tilde{\xi}_n = \inf\{t \geq 0, x(t) \leq 1/n\}.$$

Note $\tilde{\xi}_n$ is monotonically increasing and hence has a (finite or infinite) limit. Denote the limit by $\tilde{\xi}_\infty$. For any n sufficiently large, we have $\tilde{\xi}_n \geq \tau_n$, where τ_n is defined by (2.2). By Theorem 2.1, we have $\tau_\infty = \infty$, so $\tilde{\xi}_\infty = \infty$. The local martingale property implies that $\mathbb{E}[M_{v_2}(t \wedge \tilde{\xi}_n)] = 0$. That is, for any $t \geq 0$

$$\mathbb{E}[e^{\kappa(t \wedge \tilde{\xi}_n)} V_2(x(t \wedge \tilde{\xi}_n))] = \mathbb{E}[V_2(x_0)] + \mathbb{E} \int_0^{t \wedge \tilde{\xi}_n} \mathcal{L}_x[e^{\kappa s} V_2(x(s))] ds.$$

From the definition of $\tilde{\xi}_n$, we have $e^{\kappa(t \wedge \tilde{\xi}_n)} (1 + \frac{1}{x(t \wedge \tilde{\xi}_n)})^\theta$ is monotonically increasing. Letting $n \rightarrow \infty$ yields

$$e^{\kappa(t \wedge \tilde{\xi}_n)} \left(1 + \frac{1}{x(t \wedge \tilde{\xi}_n)} \right)^\theta \uparrow e^{\kappa t} \left(1 + \frac{1}{x(t)} \right)^\theta \quad a.s.$$

By the monotone convergence theorem one notices that as $n \rightarrow \infty$

$$\mathbb{E}[e^{\kappa(t \wedge \tilde{\xi}_n)} V_2(x(t \wedge \tilde{\xi}_n))] \rightarrow \mathbb{E}[e^{\kappa t} V_2(x(t))].$$

Noting that $\mathbb{E}[y^5(t)]$ and $\mathbb{E}[y^2(t)]$ are bounded uniformly with respect to $t \in (0, \infty)$, by the Fubini theorem and (3.9), we obtain

$$\begin{aligned} \mathbb{E} \int_0^t \mathcal{L}[e^{\kappa s} V_2(x(s))] ds &\leq \mathbb{E} \int_0^t e^{\kappa s} \left(L_6 + \frac{\mu}{5} y^5(s) + \frac{\mu}{2} y^2(s) \right) ds \\ &= \mathbb{E} \int_0^t L_6 e^{\kappa s} ds + \int_0^t e^{\kappa s} \left[\frac{\mu}{5} \mathbb{E}(y^5(s)) + \frac{\mu}{2} \mathbb{E}(y^2(s)) \right] ds < \infty. \end{aligned}$$

Using the dominated convergence theorem implies that as $n \rightarrow \infty$

$$\mathbb{E} \int_0^{t \wedge \tilde{\xi}_n} \mathcal{L}[e^{\kappa s} V_2(x(s))] ds \rightarrow \mathbb{E} \int_0^t \mathcal{L}[e^{\kappa s} V_2(x(s))] ds. \quad (3.10)$$

Therefore, letting $n \rightarrow \infty$ yields

$$\mathbb{E}[e^{\kappa t} V_2(x(t))] = \mathbb{E}[V_2(x_0)] + \mathbb{E} \int_0^t \mathcal{L}[e^{\kappa s} V_2(x(s))] ds. \quad (3.11)$$

This together with Theorem 3.1 implies

$$\begin{aligned}
e^{\kappa t} \mathbb{E} \left[\left(1 + \frac{1}{x(t)} \right)^\theta \right] &\leq \left(1 + \frac{1}{x_0} \right)^\theta + \mathbb{E} \int_0^t e^{\kappa s} \left(L_6 + \frac{\mu}{5} y^5(s) + \frac{\mu}{2} y^2(s) \right) ds \\
&\leq \left(1 + \frac{1}{x_0} \right)^\theta + \int_0^t e^{\kappa s} \left[L_6 + \frac{\mu}{5} \mathbb{E}(y^5(s)) + \frac{\mu}{2} \mathbb{E}(y^2(s)) \right] ds \\
&\leq \left(1 + \frac{1}{x_0} \right)^\theta + \frac{L_7}{\kappa} e^{\kappa t},
\end{aligned} \tag{3.12}$$

where $L_7 := L_6 + \frac{\mu}{5} \sup_{t \geq 0} \mathbb{E}(y^5(t)) + \frac{\mu}{2} \sup_{t \geq 0} \mathbb{E}(y^2(t)) < \infty$, hence

$$\mathbb{E} \left[\left(1 + \frac{1}{x(t)} \right)^\theta \right] \leq \left(1 + \frac{1}{x_0} \right)^\theta e^{-\kappa t} + \frac{L_7}{\kappa}.$$

We therefore obtain

$$\limsup_{t \rightarrow \infty} \mathbb{E}[x^{-\theta}(t)] \leq \limsup_{t \rightarrow \infty} \mathbb{E} \left[\left(1 + \frac{1}{x(t)} \right)^\theta \right] \leq \frac{L_7}{\kappa} =: L.$$

The proof is complete. \square

4 Existence and uniqueness of invariant measure

This section is devoted to analyze the invariant measure. Define function

$$f_2(y) = \frac{\rho y}{\eta + y} - \mu y, \quad y \geq 0.$$

Similar to the analysis of the function $f_1(y)$ in Theorem 3.2, we obtain

- (i) If $\rho \leq \mu\eta$, $f_2(y) < 0$, $\forall y > 0$.
- (ii) If $\rho > \mu\eta$, $f_2(y) \leq (\sqrt{\rho} - \sqrt{\mu\eta})^2$, $\forall y > 0$.

This implies that for any $y > 0$, $f_2(y) \leq [(\sqrt{\rho} - \sqrt{\mu\eta}) \vee 0]^2$. We now introduce a new auxiliary process $\varphi(t)$ with respect to $x(t)$ described by

$$\begin{cases} d\varphi(t) &= [\sigma - (\delta - h^2)\varphi(t)]dt + \sigma_1\varphi(t)dB_1(t), \\ \varphi(0) &= x_0 > 0, \end{cases} \tag{4.1}$$

where

$$h := (\sqrt{\rho} - \sqrt{\mu\eta}) \vee 0. \tag{4.2}$$

If $\delta - h^2 > 0$, by solving the Fokker-Planck equation (see details in [8]), the process $\varphi(t)$ has a unique stationary distribution $\nu(\cdot)$ which is the inverse Gamma distribution with parameter

$$a_1 = \frac{2(\delta - h^2)}{\sigma_1^2} + 1, \quad b_1 = \frac{2\sigma}{\sigma_1^2},$$

with a notation abuse slightly, we write $\phi \sim IG(a_1, b_1)$, with probability density

$$f^*(x) = \frac{b_1^{a_1}}{\Gamma(a_1)} x^{-(a_1+1)} e^{-\frac{b_1}{x}}, \quad x > 0.$$

For any $p > 0$, by the strong law of large numbers we deduce that

$$\lim_{t \rightarrow \infty} \frac{1}{t} \int_0^t \varphi^p(s) ds = \int_0^\infty x^p f^*(x) dx := M_p \quad a.s. \quad (4.3)$$

Especially, if $p = 1$, $M_1 = \frac{\sigma}{\delta - h^2}$. Moreover, the stationary distribution of $\frac{1}{\varphi(t)}$ is the Gamma distribution with parameter a_1 and b_1 , see details in [10]. Therefore, by the Itô formula and the strong law of large numbers, noting that the mean of Gamma distribution is a_1/b_1 , we arrive at

$$\lim_{t \rightarrow \infty} \frac{1}{t} \ln \varphi(t) = \lim_{t \rightarrow \infty} \frac{1}{t} \int_0^t \left(\frac{\sigma}{\varphi(s)} - \delta + h^2 - \frac{\sigma_1^2}{2} \right) ds + \sigma_1 \lim_{t \rightarrow \infty} \frac{B_1(t)}{t} = 0, \quad (4.4)$$

By virtue of the comparison theorem it follows that $0 < x(t) \leq \varphi(t)$ for all $t \geq 0$ a.s. This implies,

$$\limsup_{t \rightarrow \infty} \frac{1}{t} \ln x(t) \leq 0 \quad a.s. \quad (4.5)$$

Furthermore, we derive the following result from (4.3).

Lemma 4.1 *If $\delta - h^2 > 0$,*

$$\limsup_{t \rightarrow \infty} \frac{1}{t} \int_0^t x^p(s) ds \leq M_p, \quad \forall p > 0, \quad a.s. \quad (4.6)$$

Moreover,

$$\limsup_{t \rightarrow \infty} \frac{1}{t} \int_0^t x(s) ds \leq \frac{\sigma}{\delta - h^2} \quad a.s.$$

Now, we consider the auxiliary process $\psi(t)$ defined by (3.1). If $2\alpha < \sigma_2^2$, it can be easily verified that $\lim_{t \rightarrow \infty} \psi(t) = 0$ a.s. If $2\alpha > \sigma_2^2$, by solving the Fokker-Planck equation (see details in [10]), the process $\psi(t)$ has a unique stationary distribution $\lambda(\cdot)$, and obeys the Gamma distribution with parameter

$$a_2 = \frac{2\alpha}{\sigma_2^2} - 1, \quad b_2 = \frac{2\beta}{\sigma_2^2},$$

with a notation abuse slightly, we write $\psi \sim G(a_2, b_2)$, with density

$$g^*(x) = \frac{(b_2)^{a_2}}{\Gamma(a_2)} x^{a_2-1} e^{-b_2 x}, \quad x > 0.$$

For any $p > 0$, by the strong law of large numbers we derive that

$$\lim_{t \rightarrow \infty} \frac{1}{t} \int_0^t \psi^p(s) ds = \int_0^\infty x^p g^*(x) dx := \bar{M}_p \quad a.s. \quad (4.7)$$

In particular, if $p = 1$, we have $\bar{M}_1 = \frac{1}{\beta}(\alpha - \frac{\sigma_2^2}{2})$. Therefore, using the Itô formula implies

$$\lim_{t \rightarrow \infty} \frac{1}{t} \ln \psi(t) = \lim_{t \rightarrow \infty} \frac{1}{t} \int_0^t \left(\alpha - \frac{\sigma_2^2}{2} - \beta \psi(s) \right) ds + \sigma_2 \lim_{t \rightarrow \infty} \frac{B_2(t)}{t} = 0. \quad (4.8)$$

By virtue of the comparison theorem it follows that $0 < y(t) \leq \psi(t)$ for all $t \geq 0$ a.s. One observes that

$$\limsup_{t \rightarrow \infty} \frac{1}{t} \ln y(t) \leq 0 \quad a.s. \quad (4.9)$$

Furthermore, we yield the following result from (4.7).

Lemma 4.2 *If $2\alpha > \sigma_2^2$,*

$$\limsup_{t \rightarrow \infty} \frac{1}{t} \int_0^t y^p(s) ds \leq \bar{M}_p, \quad \forall p > 0, \quad a.s. \quad (4.10)$$

Moreover,

$$\limsup_{t \rightarrow \infty} \frac{1}{t} \int_0^t y(s) ds \leq \frac{1}{\beta}(\alpha - \frac{\sigma_2^2}{2}) \quad a.s.$$

To obtain more properties of the solution, we go a further step to consider the equation on the boundary

$$\begin{cases} dz(t) = (\sigma - \delta z(t))dt + \sigma_1 z(t)dB_1(t), & \forall t \geq t_0, \\ z(t_0) = x(t_0) > 0, \end{cases} \quad (4.11)$$

where $t_0 \geq 0$ will be chosen latter. By solving the Fokker-Planck equation (see details in [8]), the process $z(t)$ has a unique stationary distribution $\mu(\cdot)$, and obeys the inverse Gamma distribution with parameter

$$a_3 = \frac{2\delta}{\sigma_1^2} + 1, \quad b_3 = \frac{2\sigma}{\sigma_1^2}.$$

With a notation abuse slightly, we write $z \sim IG(a_3, b_3)$, with probability density

$$p^*(x) = \frac{(b_3)^{a_3}}{\Gamma(a_3)} x^{-(a_3+1)} e^{-\frac{b_3}{x}}, \quad x > 0.$$

In the following, we will reveal the long-time behavior of the tumor cells and the effector cells, if the intensity of the noise σ_2 is large sufficiently.

Theorem 4.1 *If $\lambda_1 := \frac{\sigma_2^2}{2} - \alpha > 0$, then we have*

$$\limsup_{t \rightarrow \infty} \frac{\ln y(t)}{t} \leq -\lambda_1,$$

and the distribution of $x(t)$ converges weakly to a unique invariant probability measure $\pi_1(\cdot)$.

Proof. If $\alpha < \frac{\sigma_2^2}{2}$, by virtue of the Itô formula, it follows from (3.1) that

$$\limsup_{t \rightarrow \infty} \frac{1}{t} \ln \psi(t) \leq -\lambda_1 \quad a.s.$$

which implies that

$$\limsup_{t \rightarrow \infty} \frac{1}{t} \ln y(t) \leq -\lambda_1 \quad a.s. \quad (4.12)$$

For any $\varepsilon > 0$, let $t_0 > 0$ be sufficiently large such that $\mathbb{P}(\Omega_\varepsilon) > 1 - \varepsilon$, where

$$\Omega_\varepsilon := \left\{ y(t) \leq \exp\left(-\frac{\lambda_1 t}{2}\right), \forall t \geq t_0 \right\} = \left\{ \ln y(t) \leq -\frac{\lambda_1 t}{2}, \forall t \geq t_0 \right\},$$

and

$$\max \left\{ \frac{2\mu}{\lambda_1} \exp\left(-\frac{\lambda_1 t_0}{2}\right), \frac{2\rho}{\lambda_1 \eta} \exp\left(-\frac{\lambda_1 t_0}{2}\right) \right\} < \frac{\varepsilon}{2},$$

Case (1). If $\rho \leq \mu\eta$, $f_2(y) = \frac{\rho y}{\eta + y} - \mu y \leq 0$, by the comparison theorem, we have $\mathbb{P}\{z(t) \geq x(t), \forall t \geq t_0\} = 1$. By the Itô formula, we deduce that for almost all $\omega \in \Omega_\varepsilon$, $\forall t \geq t_0$,

$$\begin{aligned} 0 \leq \ln z(t) - \ln x(t) &= \sigma \int_{t_0}^t \left(\frac{1}{z(s)} - \frac{1}{x(s)} \right) ds - \int_{t_0}^t \frac{\rho y(s)}{\eta + y(s)} ds + \mu \int_{t_0}^t y(s) ds \\ &\leq \mu \int_{t_0}^t \exp\left(-\frac{\lambda_1 s}{2}\right) ds \\ &= \frac{2\mu}{\lambda_1} \left[\exp\left(-\frac{\lambda_1 t_0}{2}\right) - \exp\left(-\frac{\lambda_1 t}{2}\right) \right] < \frac{\varepsilon}{2}. \end{aligned}$$

Case (2). If $\rho > \mu\eta$, $f_2(0) > 0$. Due to (4.12) and the continuity of $f_2(y)$ at $y = 0$, one may choose $t_1 \geq t_0$ such that for all $t \geq t_1$, $y(t)$ is sufficiently small such that $f_2(y(t)) = \frac{\rho y(t)}{\eta + y(t)} - \mu y(t) > 0$. By the comparison theorem, we have $\mathbb{P}\{x(t) \geq z(t), \forall t \geq t_1\} = 1$. By the Itô formula we deduce that, for almost all $\omega \in \Omega_\varepsilon$, $\forall t \geq t_1$,

$$\begin{aligned} 0 \leq \ln x(t) - \ln z(t) &= \sigma \int_{t_1}^t \left(\frac{1}{x(s)} - \frac{1}{z(s)} \right) ds + \int_{t_1}^t \frac{\rho y(s)}{\eta + y(s)} ds - \mu \int_{t_1}^t y(s) ds \\ &\leq \frac{\rho}{\eta} \int_{t_1}^t y(s) ds \leq \frac{\rho}{\eta} \int_{t_1}^t \exp\left(-\frac{\lambda_1 s}{2}\right) ds \\ &= \frac{2\rho}{\lambda_1 \eta} \left[\exp\left(-\frac{\lambda_1 t_1}{2}\right) - \exp\left(-\frac{\lambda_1 t}{2}\right) \right] < \frac{\varepsilon}{2}. \end{aligned}$$

Therefore

$$\mathbb{P}\left\{\left|\ln z(t) - \ln x(t)\right| > \varepsilon\right\} \leq 1 - \mathbb{P}(\Omega_\varepsilon) < \varepsilon, \quad \forall t \geq t_1. \quad (4.13)$$

Let $\pi_1^*(\cdot)$ be the invariant measure of $\ln z(t)$. In order to show that the distribution of $x(t)$ converges weakly to a probability measure $\pi_1(\cdot)$, we only need to prove that the distribution of $\ln x(t)$ converges weakly to $\pi_1^*(\cdot)$. Let $P(\mathbb{R})$ represents the family of all probability measures on \mathbb{R} . For any $\mathbb{P}_1, \mathbb{P}_2 \in P(\mathbb{R})$, define the distance as in [23]

$$d_{\mathbb{L}}(\mathbb{P}_1, \mathbb{P}_2) = \sup_{f \in \mathbb{L}} \left| \int_{\mathbb{R}} f(x) \mathbb{P}_1(dx) - \int_{\mathbb{R}} f(x) \mathbb{P}_2(dx) \right|,$$

where

$$\mathbb{L} = \left\{ f : \mathbb{R} \rightarrow \mathbb{R} : |f(x) - f(y)| \leq |x - y| \text{ and } |f(\cdot)| \leq 1 \right\}.$$

By the Portmanteau theorem, we need to prove that for any $f \in \mathbb{L}$,

$$\mathbb{E}f(\ln x(t)) \rightarrow \bar{f} := \int_{\mathbb{R}} f(x) \pi_1^*(dx) = \int_0^\infty f(\ln x) \pi_1(dx).$$

Since the diffusion is nondegenerate, it is well known that as $t \rightarrow \infty$ the distribution of $\ln z(t)$ converges weakly to the unique stationary distribution $\pi_1^*(\cdot)$, namely,

$$\lim_{t \rightarrow \infty} \mathbb{E}f(\ln z(t)) = \bar{f}. \quad (4.14)$$

We now compute

$$\begin{aligned} & \left| \mathbb{E}f(\ln x(t)) - \bar{f} \right| \\ & \leq \left| \mathbb{E}f(\ln x(t)) - \mathbb{E}f(\ln z(t)) \right| + \left| \mathbb{E}f(\ln z(t)) - \bar{f} \right| \\ & = \left| \mathbb{E}[f(\ln x(t)) - f(\ln z(t))] \right| + \left| \mathbb{E}f(\ln z(t)) - \bar{f} \right| \\ & \leq \mathbb{E}[|f(\ln x(t)) - f(\ln z(t))| \mathbf{I}_{\{|\ln x(t) - \ln z(t)| \leq \varepsilon\}}] \\ & \quad + \mathbb{E}[|f(\ln x(t)) - f(\ln z(t))| \mathbf{I}_{\{|\ln x(t) - \ln z(t)| > \varepsilon\}}] + \left| \mathbb{E}f(\ln z(t)) - \bar{f} \right| \\ & \leq \varepsilon \mathbb{E}[\mathbf{I}_{\{|\ln x(t) - \ln z(t)| \leq \varepsilon\}}] + 2\mathbb{E}[\mathbf{I}_{\{|\ln x(t) - \ln z(t)| > \varepsilon\}}] + \left| \mathbb{E}f(\ln z(t)) - \bar{f} \right| \\ & = \varepsilon + 2\mathbb{P}\left\{|\ln z(t) - \ln x(t)| > \varepsilon\right\} + \left| \mathbb{E}f(\ln z(t)) - \bar{f} \right|. \end{aligned} \quad (4.15)$$

This, together with (4.13) and (4.14), yields

$$\limsup_{t \rightarrow \infty} \left| \mathbb{E}f(\ln x(t)) - \bar{f} \right| = 0.$$

The proof is therefore complete. \square

In order to investigate the probability law for the small noises we prepare two lemmas.

Lemma 4.3 *If $\frac{\sigma_2^2}{2} < \alpha$, then the property*

$$\limsup_{t \rightarrow \infty} \frac{1}{t} \int_0^t \frac{1}{x(s)} ds \leq \lambda_2 \quad (4.16)$$

holds, where $\lambda_2 := \frac{1}{\sigma} \left[\frac{\mu}{\beta} \left(\alpha - \frac{\sigma_2^2}{2} \right) + \delta + \frac{\sigma_1^2}{2} \right]$.

Proof. For any $(x_0, y_0) \in \mathbb{R}_+^2$, using the fact $0 < y(t) \leq \psi(t)$ a.s. and the Itô formula, we have

$$\begin{aligned} \frac{1}{t} \ln x(t) &= \frac{1}{t} \int_0^t \left(\frac{\sigma}{x(s)} + \frac{\rho y(s)}{\eta + y(s)} - \mu y(s) \right) ds - \delta - \frac{\sigma_1^2}{2} + \frac{\ln x_0}{t} + \frac{\sigma_1 B_1(t)}{t} \\ &\geq \frac{1}{t} \int_0^t \frac{\sigma}{x(s)} ds - \frac{1}{t} \int_0^t \mu y(s) ds - \delta - \frac{\sigma_1^2}{2} + \frac{\ln x_0}{t} + \frac{\sigma_1 B_1(t)}{t} \\ &\geq \frac{1}{t} \int_0^t \frac{\sigma}{x(s)} ds - \frac{1}{t} \int_0^t \mu \psi(s) ds - \delta - \frac{\sigma_1^2}{2} + \frac{\ln x_0}{t} + \frac{\sigma_1 B_1(t)}{t}. \end{aligned}$$

Letting $t \rightarrow \infty$, by the strong law of large numbers, (4.5) and (4.7) we deduce that

$$\begin{aligned} \limsup_{t \rightarrow \infty} \frac{1}{t} \int_0^t \frac{1}{x(s)} ds &\leq \frac{1}{\sigma} \left(\limsup_{t \rightarrow \infty} \frac{1}{t} \int_0^t \mu \psi(s) ds + \delta + \frac{\sigma_1^2}{2} \right) \\ &= \frac{1}{\sigma} \left[\frac{\mu}{\beta} \left(\alpha - \frac{\sigma_2^2}{2} \right) + \delta + \frac{\sigma_1^2}{2} \right]. \end{aligned}$$

The proof is complete. \square

Lemma 4.4 *If $\delta > h^2$ and $\alpha - \frac{\sigma_2^2}{2} - \frac{\sigma}{\delta - h^2} > 0$, then the inequality*

$$\liminf_{t \rightarrow \infty} \frac{1}{t} \int_0^t y(s) ds \geq \lambda_3 \quad (4.17)$$

holds, where $\lambda_3 := \frac{1}{\beta} \left(\alpha - \frac{\sigma_2^2}{2} - \frac{\sigma}{\delta - h^2} \right)$.

Proof. For any $(x_0, y_0) \in \mathbb{R}_+^2$, since $0 < x(t) \leq \varphi(t)$ a.s., an application of the Itô formula yields

$$\begin{aligned} \frac{1}{t} \ln y(t) &= \alpha - \frac{\sigma_2^2}{2} - \frac{1}{t} \int_0^t \beta y(s) ds - \frac{1}{t} \int_0^t x(s) ds + \frac{\ln y_0}{t} + \frac{\sigma_2 B_2(t)}{t} \\ &\geq \alpha - \frac{\sigma_2^2}{2} - \frac{1}{t} \int_0^t \beta y(s) ds - \frac{1}{t} \int_0^t \varphi(s) ds + \frac{\ln y_0}{t} + \frac{\sigma_2 B_2(t)}{t}. \end{aligned}$$

Taking $t \rightarrow \infty$, by (4.3) and (4.9) we have

$$\begin{aligned} \liminf_{t \rightarrow \infty} \frac{1}{t} \int_0^t y(s) ds &\geq \frac{1}{\beta} \left(\alpha - \frac{\sigma_2^2}{2} - \liminf_{t \rightarrow \infty} \frac{1}{t} \int_0^t \varphi(s) ds \right) \\ &= \frac{1}{\beta} \left(\alpha - \frac{\sigma_2^2}{2} - \frac{\sigma}{\delta - h^2} \right). \end{aligned}$$

The proof is complete. \square

Now, let us prove the existence of the invariant measure of the equation (1.2).

Theorem 4.2 *If $\delta > h^2$ and $\alpha - \frac{\sigma_2^2}{2} - \frac{\sigma}{\delta - h^2} > 0$, then the process $(x(t), y(t))$ has an invariant probability measure on \mathbb{R}_+^2 .*

Proof. Let \hbar and H be two positive constants such that $\hbar < \min\{\lambda_1, \lambda_2\}$, $H > \max\{\lambda_1, \lambda_2\}$, where λ_1 and λ_2 defined in Theorem 4.1 and Lemma 4.3, respectively. By the Hölder inequality, we have

$$\frac{1}{t} \int_0^t \mathbf{I}_{\{y(s) \geq \hbar\}} y(s) ds \leq \left(\frac{1}{t} \int_0^t \mathbf{I}_{\{y(s) \geq \hbar\}} ds \right)^{\frac{1}{2}} \left(\frac{1}{t} \int_0^t y^2(s) ds \right)^{\frac{1}{2}},$$

therefore

$$\liminf_{t \rightarrow \infty} \frac{1}{t} \int_0^t \mathbf{I}_{\{y(s) \geq \hbar\}} y(s) ds \leq \left(\liminf_{t \rightarrow \infty} \frac{1}{t} \int_0^t \mathbf{I}_{\{y(s) \geq \hbar\}} ds \right)^{\frac{1}{2}} \left(\limsup_{t \rightarrow \infty} \frac{1}{t} \int_0^t y^2(s) ds \right)^{\frac{1}{2}}. \quad (4.18)$$

Moreover, we have

$$y(t) \mathbf{I}_{\{y(t) \geq \hbar\}} = y(t) - y(t) \mathbf{I}_{\{y(t) < \hbar\}} \geq y(t) - \hbar. \quad (4.19)$$

Hence, combining (4.18) with (4.19) yields

$$\begin{aligned} \liminf_{t \rightarrow \infty} \frac{1}{t} \int_0^t \mathbf{I}_{\{y(s) \geq \hbar\}} ds &\geq \left(\liminf_{t \rightarrow \infty} \frac{1}{t} \int_0^t \mathbf{I}_{\{y(s) \geq \hbar\}} y(s) ds \right)^2 \left(\limsup_{t \rightarrow \infty} \frac{1}{t} \int_0^t y^2(s) ds \right)^{-1} \\ &\geq \left(\liminf_{t \rightarrow \infty} \frac{1}{t} \int_0^t (y(s) - \hbar) ds \right)^2 \left(\limsup_{t \rightarrow \infty} \frac{1}{t} \int_0^t y^2(s) ds \right)^{-1} \\ &= \left(\liminf_{t \rightarrow \infty} \frac{1}{t} \int_0^t y(s) ds - \hbar \right)^2 \left(\limsup_{t \rightarrow \infty} \frac{1}{t} \int_0^t y^2(s) ds \right)^{-1} \\ &\geq \frac{(\lambda_3 - \hbar)^2}{M_2} \quad a.s. \end{aligned} \quad (4.20)$$

It follows from Lemma 4.3 that

$$\limsup_{t \rightarrow \infty} \frac{1}{t} \int_0^t \mathbf{I}_{\{x(s) \leq \hbar\}} ds \leq \hbar \limsup_{t \rightarrow \infty} \frac{1}{t} \int_0^t \frac{1}{x(s)} ds \leq \hbar \lambda_2 \quad a.s. \quad (4.21)$$

Similarly, by Lemma 4.1 and 4.2, one observes that

$$\limsup_{t \rightarrow \infty} \frac{1}{t} \int_0^t \mathbf{I}_{\{x(s) \geq H\}} ds \leq \frac{1}{H} \limsup_{t \rightarrow \infty} \frac{1}{t} \int_0^t x(s) ds \leq \frac{M_1}{H} \quad a.s. \quad (4.22)$$

and

$$\limsup_{t \rightarrow \infty} \frac{1}{t} \int_0^t \mathbf{I}_{\{y(s) \geq H\}} ds \leq \frac{1}{H} \limsup_{t \rightarrow \infty} \frac{1}{t} \int_0^t y(s) ds \leq \frac{\bar{M}_1}{H} \quad a.s. \quad (4.23)$$

Let $A = \{(x, y) : \hbar \leq x \leq H, \hbar \leq y \leq H\}$. Choose more precise \hbar and H such that

$$\hbar < \min \left\{ \lambda_1, \lambda_2, \frac{\lambda_3}{2}, \frac{\lambda_3^2}{16\bar{M}_2\lambda_2} \right\}, \quad H > \max \left\{ \lambda_1, \lambda_2, \frac{16\bar{M}_2(M_1 + \bar{M}_1)}{\lambda_3^2} \right\}.$$

From (4.20)-(4.23), we derive

$$\liminf_{t \rightarrow \infty} \frac{1}{t} \int_0^t \mathbf{I}_{\{(x(s), y(s)) \in A\}} ds \geq \frac{(\lambda_3 - \hbar)^2}{\bar{M}_2} - \frac{M_1 + \bar{M}_1}{H} - \hbar\lambda_2 > \frac{\lambda_3^2}{8\bar{M}_2} \quad a.s.$$

Taking expectation on both sides, we have

$$\mathbb{E} \left[\liminf_{t \rightarrow \infty} \frac{1}{t} \int_0^t \mathbf{I}_{\{(x(s), y(s)) \in A\}} ds \right] > \frac{\lambda_3^2}{8\bar{M}_2}.$$

Using the Fatou lemma and the Fubini theorem yields

$$\liminf_{t \rightarrow \infty} \frac{1}{t} \int_0^t \mathbb{P}(s, (x, y), A) ds > \frac{\lambda_3^2}{8\bar{M}_2}, \quad \forall (x, y) \in \mathbb{R}_+^2, \quad (4.24)$$

where $\mathbb{P}(t, (x, y), \cdot)$ is the transition probability of $(x(t), y(t))$. Obviously, the Markov process $(x(t), y(t))$ on the state space $\mathbb{R}_+^2 = \{x > 0, y > 0\}$ has the Feller property. Thus, (4.24) and [24] imply that $(x(t), y(t))$ has an invariant probability measure $\pi_2(\cdot)$. \square

We now present the uniqueness of the invariant measure of $(x(t), y(t))$.

Theorem 4.3 *Under the conditions of Theorem 4.2 the solution $(x(t), y(t))$ of (1.2) has a unique invariant measure.*

Proof. For convenience, let $2\zeta := (\delta - h^2) \left(\alpha - \frac{\sigma_2^2}{2} \right) - \sigma$. Obviously, the given conditions imply $\zeta > 0$. Furthermore, choose a constant $c > 0$ small sufficiently such that

$$c(\delta + \sigma_1^2) \leq \sigma\zeta. \quad (4.25)$$

Define $U : \mathbb{R}_+^2 \rightarrow \mathbb{R}_+$ by

$$U(x, y) = x + \frac{c}{x} + y^2 + (\delta - h^2) \ln(1 + \frac{1}{y}). \quad (4.26)$$

Computing $\mathcal{L}U(x, y)$ yields

$$\begin{aligned} \mathcal{L}U(x, y) &= \left(\sigma + \frac{\rho xy}{\eta + y} - \mu xy - \delta x \right) - c \left(\frac{\sigma}{x^2} + \frac{\rho y}{x(\eta + y)} - \frac{\mu y}{x} - \frac{\delta + \sigma_1^2}{x} \right) + [(2\alpha + \sigma_2^2)y^2 \\ &\quad - 2\beta y^3 - 2xy^2] + (\delta - h^2) \left[-\frac{\sigma_2^2}{2(y+1)^2} - \frac{\alpha - \sigma_2^2 - x}{y+1} + \frac{\beta y}{y+1} \right]. \end{aligned} \quad (4.27)$$

Noting that the definition of h in (4.2) and $\delta > h^2$, $\frac{\mu y}{x} \leq \frac{\sigma}{2x^2} + \frac{\mu^2}{2\sigma}$, one observes that

$$\begin{aligned} \mathcal{L}U(x, y) \leq & [\sigma - (\delta - h^2)x] - \frac{c\sigma}{2x^2} + \frac{c(\delta + \sigma_1^2)}{x} + (2\alpha + \sigma_2^2 + \frac{c\mu^2}{2\sigma})y^2 \\ & - 2\beta y^3 + (\delta - h^2) \left[-\frac{\sigma_2^2}{2(y+1)^2} - \frac{\alpha - \sigma_2^2 - x}{y+1} + \frac{\beta y}{y+1} \right] \end{aligned} \quad (4.28)$$

This yields that there exist positive constants $h, H, \tilde{h}, \tilde{H}$ such that

$$\mathcal{L}U(x, y) \leq -\zeta, \quad (x, y) \notin D := \{(x, y) : h < x < H, \tilde{h} < y < \tilde{H}\}. \quad (4.29)$$

By [17, pp.106-122], $(x(t), y(t))$ is positive recurrent with respect to D . Then the desired assertion follows. \square

Moreover, by [16] and [17], we have the following ergodicity result.

Theorem 4.4 *Under the conditions of Theorem 4.2, the model (1.2) has a unique invariant probability measure π_2 with support \mathbb{R}_+^2 . Moreover,*

(i) *For any π_2 -integrable $f(x, y) : \mathbb{R}_+^2 \rightarrow \mathbb{R}$, we have*

$$\lim_{t \rightarrow \infty} \frac{1}{t} \int_0^t f(x(s), y(s)) ds = \int_{\mathbb{R}_+^2} f(x, y) \pi_2(dx, dy) \quad a.s. \quad \forall (x(0), y(0)) \in \mathbb{R}_+^2.$$

(ii) *Let $\|\cdot\|_{var}$ denote the total variation norm, for $(x, y) \in \mathbb{R}_+^2$, we have*

$$\lim_{t \rightarrow \infty} \|\mathbb{P}(t, (x, y), \cdot) - \pi_2(\cdot)\| = 0 \quad \forall (x, y) \in \mathbb{R}_+^2.$$

(iii) *For any $\varepsilon > 0$, there is $\zeta \in (0, 1)$ such that*

$$\liminf_{t \rightarrow \infty} \mathbb{P}\left(t, x, y, [\zeta, \zeta^{-1}] \times [\zeta, \zeta^{-1}]\right) > 1 - \varepsilon.$$

For a biological system the property (iii) of Theorem 4.2 is also called stochastic strong permanence.

5 Examples and numerical simulations

In this section, we mainly illustrate the effects of noise intensity on effector cells and tumor cells. We select the data in [19] and [30], see Table 4.1 below.

Table 4.1: The Significance and value of the parameters

parameter	Real value/unit	Biological significance
a	0.18 /day	the intrinsic growth rate of the TC
b	2.0×10^{-9} /day	Reciprocal of environmental capacity of TC
s	1.3×10^4 /piece \times day	the normal rate of inflow into the tumor site for EC
d	0.0412 /day	the coefficient of destruction and migration of EC
g	2.019×10^7 piece	the positive constant in response functional
q	0.1245 /day	$q = fK$, $K = \frac{k_1}{k_2 + k_3 + k_{-1}}$
r_1	2.422×10^{-10} /day \times piece	$r_1 = Kk_3$
r_2	1.101×10^{-7} day \times piece	$r_2 = Kk_2$

where f is the positive constant of response function, k_1 and k_{-1} describe the rates of binding of EC to TC and detachment of EC from TC without damaging cells, k_2 is the rate at which EC-TC interactions irreversibly program TC for lysis, and k_3 is the rate at which EC-TC interactions inactivate EC. The non-dimensional treatment of the equation is done by selecting the order of magnitude scales E_0 and T_0 for the E and T cell populations, respectively, where $E_0 = T_0 = 10^6$ cells [19]. Using the non-dimensionalization method in [19] yields coefficients in the model (1.2) as follows

$$\sigma = \frac{s}{r_2 E_0 T_0} = 0.1181, \quad \rho = \frac{q}{r_2 T_0} = 1.131, \quad \mu = \frac{r_1}{r_2} = 0.00311, \quad \delta = \frac{d}{r_2 T_0} = 0.3743,$$

$$\alpha = \frac{a}{r_2 T_0} = 1.636, \quad \eta = \frac{g}{T_0} = 20.19, \quad \beta = \frac{ab}{r_2} = 3.272 \times 10^{-3}, \quad x_0 = 5, \quad y_0 = 50.$$

In addition, applying the Milstein method in Higham [15], we obtain the discrete equation as follows:

$$\begin{cases} x_{k+1} = x_k + \left(\sigma + \frac{\rho x_k y_k}{\eta + y_k} - \mu x_k y_k - \delta x_k \right) \Delta t + \sigma_1 x_k \sqrt{\Delta t} \xi_k + \frac{\sigma_1^2 x_k^2}{2} (\xi_k^2 - 1) \Delta t, \\ y_{k+1} = y_k + \left(\alpha y_k - \beta y_k^2 - x_k y_k \right) \Delta t + \sigma_2 y_k \sqrt{\Delta t} \eta_k + \frac{\sigma_2^2 y_k^2}{2} (\eta_k^2 - 1) \Delta t, \end{cases} \quad (5.1)$$

where ξ_k, η_k ($k = 1, 2, \dots$) are two independent Gaussian random variables, and both obey the normal distribution with mean 0 and variance 1.

Example 5.1 Choose the noise intensities $\sigma_1 = 0.2$, $\sigma_2 = 2$ in the stochastic tumor-immune model (1.2). Then we have

$$2\alpha - \sigma_2^2 = -0.728 < 0.$$

Theorem 4.1 tell us that the density of tumor cells $y(t)$ is exponentially decreasing, see the right side of Figure 1. Meanwhile, Theorem 4.1 also shows that the distribution of effector

cells $x(t)$ weakly converges to the unique invariant probability measure $\pi_1(\cdot)$, the inverse gamma distribution with $a_3 = 19.715$ and $b_3 = 5.905$. To further illustrate the result of Theorem 4.1, we use the K-S test with a significance level of 0.05 to check if the stationary distribution of $x^{-1}(t)$ is the gamma distribution. At this level of significance, by Matlab we do confirm that the stationary distribution of $x^{-1}(t)$ is the Gamma distribution. And because $x^{-1}(t) \sim G(19.715, 5.905)$ is equivalent to $x(t) \sim IG(19.715, 5.905)$, we know that the stationary distribution of $x(t)$ is the inverse gamma distribution.

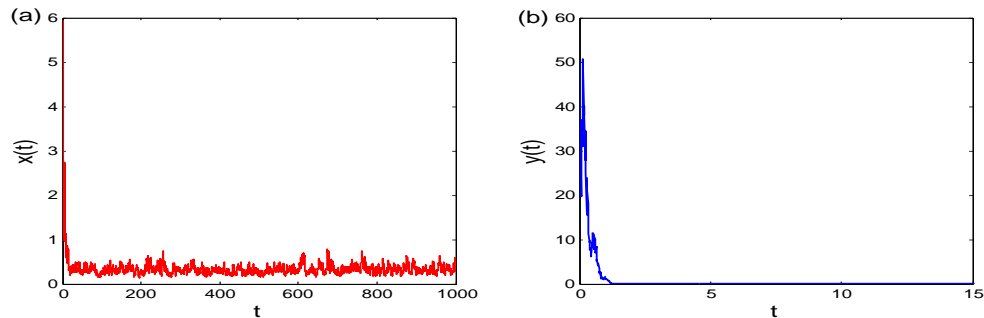


Figure 1: Example 5.1. For the stochastic tumor-immune model (1.2), the red solid line depicts the density of effector cells $x(t)$, the solid blue line depicts the density of tumor cells $y(t)$.

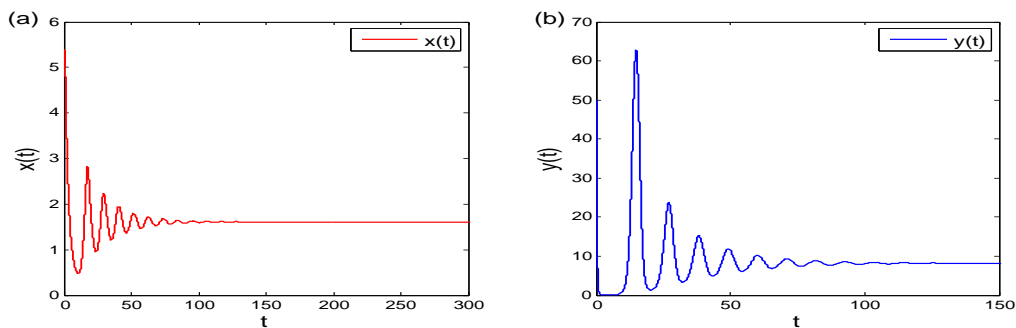


Figure 2: Example 5.1. For the deterministic tumor-immune model (1.1), the red solid line depicts the density of effector cells $x(t)$, the solid blue line depicts the density of tumor cells $y(t)$.

Furthermore, to more intuitively illustrate the result of Theorem 4.1, we plot the empirical density function of $x(t)$ and the density function of the inverse gamma distribution $IG(19.715, 5.905)$ in Figure 3. One observes obviously from the Figure 3 that as $t \rightarrow \infty$, the

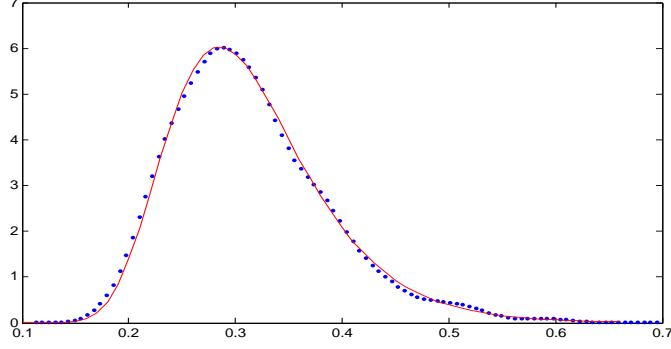


Figure 3: Example 5.1. The red solid line indicates the density function of the inverse gamma $IG(19.715, 5.905)$, the solid blue line indicates the empirical density function of the effector cell $x(t)$.

distribution of $x(t)$ weakly converges to $\pi_1(\cdot)$. Thus, this example illustrates the significance of the result of Theorem 4.1. On the other hand, we compare the simulations of the stochastic model with the deterministic for the same parameter values. Figure 2 depicts that the path of $y(t)$ in the deterministic model tends to a positive equilibrium with frequency vibration, namely, the tumor cells are not extinct. However, in Figure 2, one observes that when the noise intensity is large such that $2\alpha < \sigma_2^2$, the tumor cells are extinct. It is revealed that stochastic factors cannot be ignored, and their existence plays a key role in the permanence and extinction of the tumor cells.

Example 5.2 In the stochastic tumor-immune model (1.2), let $\sigma_2 = 0.25$, which implies that the stochastic environment has a weak effect on the intrinsic growth rate of tumor cells. At the same time, the binding rate of EC to TC will be decreased when the immune response of the effector cells to the tumor cells is weak or the tumor cells are less irritating to the effector cells. Therefore, in this example we reduce the binding rate k_1 of EC and TC in the literature [19], let $\rho = 0.613$. Compute

$$\delta - h^2 = 0.09089 > 0, \quad \alpha - \frac{\sigma_2^2}{2} - \frac{\sigma}{\delta - h^2} = 0.30539 > 0.$$

These imply that the conditions of Theorems 4.2 and 4.4 hold. By virtue of Theorem 4.2 and 4.4 the solution $(x(t), y(t))$ of the stochastic tumor-immune model (1.2) has a unique invariant probability measure π^* , and the system is stochastically permanent. Figure 4 depicts the trajectories of the effector cells $x(t)$ and the tumor cells $y(t)$ in (1.2). Figure 5 is the phase diagram with respect to the model (1.2). Figure 6 depicts the empirical density of

the invariant measure π^* of the stochastic model (1.2). Therefore, this example verifies the theoretical results of Theorems 4.2 and 4.4 well.

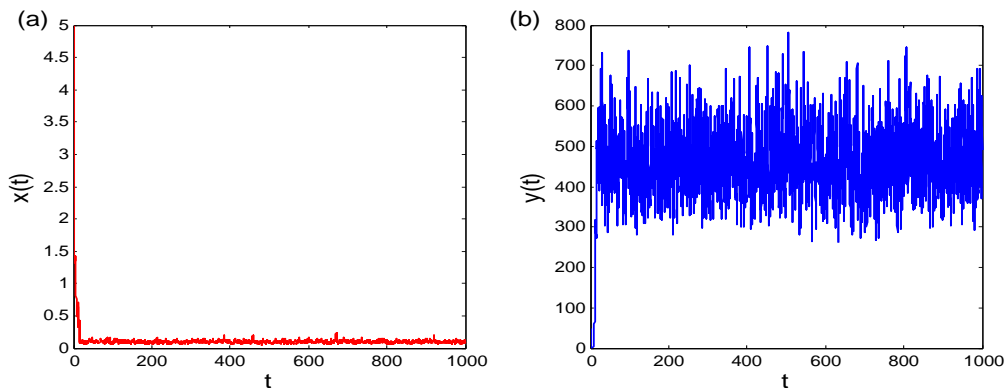


Figure 4: Example 5.2. For stochastic tumor-immune model (1.2), the red solid line indicates the effector cell $x(t)$, the solid blue line indicates the tumor cell $y(t)$.

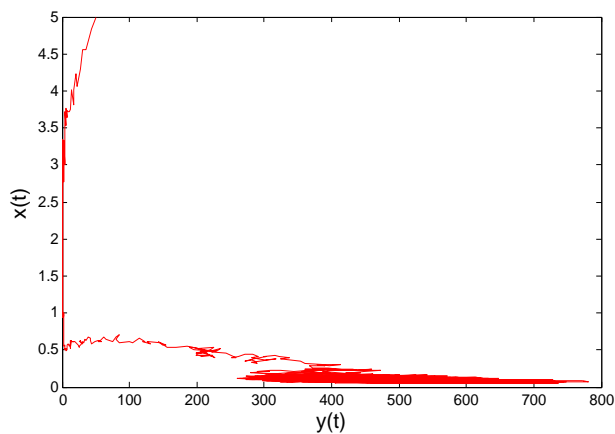


Figure 5: Example 5.2. The phase diagram of the stochastic tumor-immune model (1.2).

6 Concluding remarks

This paper mainly studies the dynamical behaviors of the tumor-immune model proposed by Kuznetsov and Taylor [19] perturbed by the environment noise. Firstly, we prove the existence and uniqueness of the global positive solution for the tumor-immune system by the method of stochastic Lyapunov analysis. Next, by constructing appropriate comparison equations, we obtain the asymptotic moment boundedness of the effector cells and the tumor

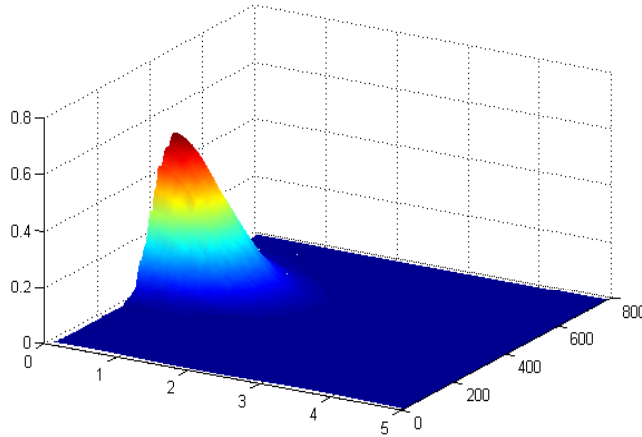


Figure 6: Example 5.2. The empirical density of the invariant measure π^* of the stochastic tumor-immune model (1.2).

cells. Regarded the boundary equation (4.12) as a bridge, it is pointed out that when tumor cells are subject to the strong noise, the density of the tumor cells decays to zero at an exponential rate while the density of effector cells tends to a stationary distribution. Furthermore, when the noise intensity of tumor cells is small relatively, by analyzing the upper and lower limits of the density of tumor cells and effector cells at time-average, we prove the existence and uniqueness of the stationary distribution of the stochastic tumor-immune model (1.2). Moreover, the ergodicity and the stochastic permanence is obtained . Finally, all of our main results are illustrated and verified by numerical simulations. Overall, the fact is revealed that the intensity of stochastic noise for tumor cells plays a key role in the permanence and extinction of tumor cells. As for strong noise, compared with the deterministic, the dynamical behaviors of the stochastic model are different, and even richer.

References

- [1] Adam J A, Bellomo N. A Survey of Models for Tumor-Immune System Dynamics. Birkhäuser Boston, 1997.
- [2] Albano G, Giorno V. A stochastic model in tumor growth. Journal of Theoretical Biology, 2006, 242(2): 329-366.
- [3] Araujo R P, McElwain D L. A history of the study of solid tumour growth: the contribution of mathematical modeling. Bulletin of Mathematical Biology, 2004, 66(5): 1039-1091.
- [4] Bao J, Shao J. Permanence and extinction of regime-switching predator-prey models. SIAM Journal on Applied Mathematics, 2016, 48(1): 725-739.
- [5] Bellomo N. Modeling complex living systems. A kinetic theory and stochastic game approach. Modeling and Simulation in Science, Engineering and Technology. Birkhäuser Bosten, 2008.

- [6] Burger R, Barton N H. The Mathematical Theory of Selection, Recombination, and Mutation. Wiley, New York, 2000.
- [7] DE Pillis L G, Radunskaya A E, Wiseman C L. A Validated Mathematical Model of Cell-Mediated Immune Response to Tumor Growth. *Cancer Research*, 2005, 65(17): 7950-7958.
- [8] Dieu N T, Nguyen D H, Du N H, et al. Classification of Asymptotic Behavior in A Stochastic SIR Model. *Mathematics*, 2015, 15(2): 1062-1084.
- [9] D’Onofrio A. A general framework for modeling tumor-immune system competition and immunotherapy: Mathematical analysis and biomedical inferences. *Physica D Nonlinear Phenomena*, 2005, 208(3-4): 220-235.
- [10] Du N H, Hai N D, Yin G G. Conditions for permanence and ergodicity of certain stochastic predator-prey models. *Journal of Applied Probability*, 2015, 53(1): 187-202.
- [11] Elliott R L, Blobe G C. Role of Transforming Growth Factor Beta in Human Cancer. *Journal of Clinical Oncology Official Journal of the American Society of Clinical Oncology*, 2005, 23(9): 2078-2093.
- [12] Ferrante L, Bompadre S, Possati L, et al. Parameter estimation in a Gompertzian stochastic model for tumor growth. *Biometrics*, 2000, 56(4): 1076-1081.
- [13] Garay R P, Lefever R. A kinetic approach to the immunology of cancer: stationary states properties of effector-target cell reactions. *Journal of Theoretical Biology*, 1978, 73(3): 417-438.
- [14] Goel N S, Richter-Dyn N. *Stochastic Models in Biology*. Academic Press, 1974.
- [15] Higham D J. An algorithmic introduction to numerical simulation of stochastic differential equations. *Society for Industrial and Applied Mathematics*, 2001, 43(3): 525-546.
- [16] Ichihara K, Kunita H. A classification of the second order degenerate elliptic operators and its probabilistic characterization. *Zeitschrift für Wahrscheinlichkeitstheorie und Verwandte Gebiete*, 1974, 30: 235-254.
- [17] Khasminskii R. *Stochastic Stability of Differential Equations*. Springer Berlin Heidelberg, 2012.
- [18] Komarova N L, Wodarz D, Angelis E, et al. *Selected Topics in Cancer Modeling: Genesis, Evolution, Immune Competition, and Therapy*. Birkhäuser Basel, 2008.
- [19] Kuznetsov V A, Makalkin I A, Taylor M A, et al. Nonlinear dynamics of immunogenic tumors: Parameter estimation and global bifurcation analysis. *Bulletin of Mathematical Biology*, 1994, 56(2): 295-321.
- [20] Li D, Cheng F. Threshold for extinction and survival in stochastic tumor immune system. *Communications in Nonlinear Science and Numerical Simulations*, 2017, 51: 1-12.
- [21] Mahasa K J, Ouifki R, Eladdadi A, et al. Mathematical Model of Tumor-Immune Surveillance. *Journal of Theoretical Biology*, 2016, 404: 312-330.
- [22] Mantovani A, Allavena P, Sica A. Tumour-associated macrophages as a prototypic type II polarised phagocyte population: role in tumour progression. *European Journal of Cancer*, 2004, 40(11): 1660-1667.
- [23] Mao X, Yuan C. *Stochastic differential equations with Markovian switching*. Imperial College Press, London, 2006.
- [24] Meyn S P, Tweedie R L. Stability of Markovian Processes III: Foster-Lyapunov criteria for continuous-time processes. *Advances in Applied Probability*, 1993, 25(3): 518-548.
- [25] Mukhopadhyay B, Bhattacharyya R. A Nonlinear Mathematical Model of Virus-Tumor-Immune System Interaction: Deterministic and Stochastic Analysis. *Stochastic Analysis and Applications*, 2009, 27(2): 409-429.
- [26] Nowak M A, May R M. *Virus dynamics: Mathematical Principles of Immunology and Virology*. Oxford University Press, Oxford, UK, 2000.

- [27] Owen M, Sherratt J. Modeling the macrophage invasion of tumors: Effects on growth and composition. *Mathematics Applied in Medicine and Biology*, 1998, 15: 165-185.
- [28] Perelson A S, Ge R W. Immunology for physicists. *Rev Mod Phys. Review of Modern Physics*, 1997, 69(4): 1219-1268.
- [29] Riccardo C, Dumitru O, Oana C. Review of Stochastic Stability and Analysis Tumor-Immune Systems. *Current Bioinformatics*, 2013, 8(4): 390-440
- [30] Siu H, Vitetta E S, May R D, et al. Tumor dormancy. I. Regression of BCL1 tumor and induction of a dormant tumor state in mice chimeric at the major histocompatibility complex. *Journal of Immunology*, 1986, 137(4): 1376.
- [31] Tan W Y, Chen C W. Cancer Stochastic Models. *Encyclopedia of Statistical Sciences*, 2006.
- [32] Villasana M, Radunskaya A. A delay differential equation model for tumor growth. *Journal of Mathematical Biology*, 2003, 47(3): 270-294.
- [33] Wu J T, Kirn D H, Wein L M. Analysis of a three-way race between tumor growth, a replication-competent virus and an immune response. *Bulletin of Mathematical Biology*, 2004, 66(4): 605-625.
- [34] Yafia R. Hopf bifurcation in differential equations with delay for tumor-immune system competition model. *SIAM Journal on Applied Mathematics*, 2007, 67(6):1693-1703.