Super-Massive Black Hole mass estimation from bright flares

Vladimír Karas,* Michal Bursa, Michal Dovčiak Astronomical Institute, Czech Academy of Sciences, Boční II 1401, CZ-14100 Prague, Czech Republic

Andreas Eckart,[†] Monika Valencia-S, Munawwar Khanduwala, & Michal Zajaček^{†‡}

I. Physikalisches Institut, Universität zu Köln,
Zülpicher Str. 77, D-50937 Cologne, Germany

Super-Massive Black Holes reside in galactic nuclei, where they exhibit episodic bright flares due to accretion events. Taking into account relativistic effects, namely, the boosting and lensing of X-ray flares, we further examine the possibility to constraint the mass of the SMBH from the predicted profiles of the observed light curves. To this end, we have studied four bright flares from Sagittarius A*, which exhibit an asymmetric shape consistent with a combination of two intrinsically separate peaks that occur with a specific time delay with respect to each other. We thus proposed that an interplay of relativistic effects could be responsible for the shape of the observed light curves and we tested the reliability of the method (Karssen et al. 2017, Mon. Not. R. Astron. Soc. 472, 4422; arXiv:1709.09896).

Keywords: Gravitation; Black Holes; Accretion; Galactic center

1. Introduction

Astrophysical black holes influence their cosmic environs by gravitational and electromagnetic effects. They are described by a small number of free parameters, namely, the mass and angular momentum. All evidence as well as theoretical arguments point to the fact that the effects of electric charge must be very small (at least in the steady-state limit), whereas the magnetic monopole and additional even more exotic parameters are thought to be negligible or they vanish completely to zero. A Several independent methods have been developed to measure the black hole mass as a primary parameter defining the black hole action on luminous matter in their neighborhood. A new method of mass determination from optical polarization of broad emission lines has been proposed to constrain SMBH mass in active galactic nuclei. An anameter in the energy shift of narrow spectral lines has been discussed widely. In a new method that is based on the assumption that a fast orbital motion of radiating X-ray flares can be detected in time variability of accreting black holes. In the state of the results of the same parameters are described by the parameters are thought to be negligible or they vanish completely to zero. In the state of the parameters are thought to be negligible or they vanish completely to zero. In the state of the parameters are thought to be negligible or they vanish completely to zero. In the state of the parameters are thought to be negligible or they vanish completely to zero.

^{*}E-mail: vladimir.karas@cuni.cz

[†]Also at Max-Planck-Institut für Radioastronomie, Bonn, Germany

[‡]New address: Center for Theoretical Physics, Polish Academy of Sciences, Warsaw, Poland

2. Bright flares from a source orbiting near a black hole

The time-scale of matter orbiting along r = const circular trajectory around Kerr black hole of mass M can be written

$$T_{\text{orb}}(r;a) \simeq 310(r^{\frac{3}{2}} + a)M_7 \text{ sec.}$$
 (1)

Hereafter we use dimensionless geometric units, where length is expressed in terms of gravitational radius, $R_g \equiv GM/c^2 \simeq 1.5 \times 10^{12} M_7$ cm and the spin parameter $-1 \leq a \leq 1$ (positive values for the prograde rotation with the black hole). The dimension-less angular momentum a adopts values in the range $-1 \leq a \leq 1$. Positive values correspond to co-rotating motion, while negative values describe counter-rotation (many papers assume that the accretion disc co-rotates, although such an assumption may not be necessarily true). Circular orbits of free particles are possible above the innermost stable circular orbit (ISCO a.k.a. marginally stable orbit). Gravitation governs the orbital motion near the horizon, and so the apparent variability associated with the motion can be scaled with the black hole mass.

The gravitational field is described by the metric of Kerr black hole ¹

$$ds^{2} = -\frac{\Delta}{\Sigma} \left(dt - a \sin^{2}\theta \, d\phi \right)^{2} + \frac{\Sigma}{\Lambda} \, dr^{2} + \Sigma \, d\theta^{2} + \frac{\sin^{2}\theta}{\Sigma} \left[a \, dt - \left(r^{2} + a^{2} \right) \, d\phi \right]^{2}$$
 (2)

in Boyer-Lindquist (spheroidal) coordinates t, r, θ , ϕ . The metric functions $\Delta(r)$ and $\Sigma(r,\theta)$ are known in an explicit form. The event horizon occurs at the roots of equation $\Delta(r)=0$; the outer solution is found given by $r=R_+=1+(1-a^2)^{1/2}$, which exists for |a|<1. Once the black hole rotates $(a\neq 0)$, particles and photons are pushed to co-rotate with the black hole due to frame-dragging effect. The co-rotation is obligatory within the ergosphere. Let us note that the Kerr spin parameter is limited to an equilibrium value by photon recapture from the disc $(a \simeq 0.998)$ and by magnetic torques. 17,18

The existence of ISCO is a remarkable feature of motion in strong gravity. ¹⁶ For a co-rotating equatorial disc,

$$R_{\rm ISCO} = 3 + z_2 - \left[(3 - z_1)(3 + z_1 + 2z_2) \right]^{\frac{1}{2}},$$
 (3)

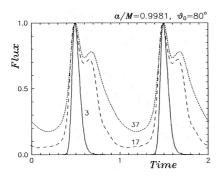
where $z_1 = 1 + \alpha_+ \alpha_- [\alpha_+ + \alpha_-]$, $\alpha_{\pm} = (1 \pm a)^{\frac{1}{3}}$, and $z_2 = (3a^2 + Z_1^2)^{\frac{1}{2}}$. The ISCO radius as function of spin spans the range of dimensionless radius from $R_{\rm ISCO} = 1$ (for a = 1, i.e. a maximally co-rotating Kerr black hole) to $R_{\rm ISCO} = 6$ (for a = 0, a static case of Schwarzschild black hole) to $R_{\rm ISCO} = 9$ (a = -1, case of maximum counter-rotation). The velocity of prograde Keplerian circular motion is

$$v^{(\phi)} = \Delta^{-1/2} \left(r^2 - 2ar^{1/2} + a^2 \right) \left(r^{3/2} + a \right)^{-1}$$
 (4)

with respect to locally non-rotating observers (LNRF). The corresponding angular velocity is $\Omega(r; a) = (r^{3/2} + a)^{-1}$. Finally, to derive the interval measured by

a distant observer, one needs to consider the Lorentz factor associated with the orbital motion,

$$\Gamma = \frac{\left(r^{3/2} + a\right)\Delta^{1/2}}{r^{1/4}\sqrt{r^{3/2} - 3r^{1/2} + 2a}\sqrt{r^3 + a^2r + 2a^2}}.$$
 (5)



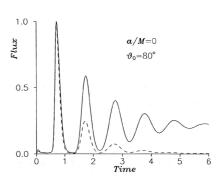


Fig. 1. Exemplary light curves of the signal from a spot orbiting on Keplerian circular trajectory near Kerr black hole. Effects of General Relativity have been taken into account, which allows us to constrain the parameters of the system. Left panel: radiation flux variation over a two revolutions. Parameters of the system are specified with the plot (radius of the orbits is given with each curve in units of the black hole gravitational radius, $R_g = GM/c^2$). Right panel: Two cases of tidally decaying spots due to differential rotation; (a) constant total emission from the spot (solid line) vs. (b) exponentially decaying intrinsic emission with time (dashed line), motivated by modelling the origin of the spot. Location of the spot is centered at $r = 6R_+$. ²¹

Geodesic motion is determined by three constants of motion: the total energy \mathcal{E} , the azimuthal component of angular momentum L_z , and Carter's constant Q. Null geodesics are relevant to describe propagation of photons, and for these the number of free constants can be reduced: $\xi = L_z/\mathcal{E}$, $\eta = Q/\mathcal{E}^2$. For photons propagating from the accretion disk towards a distant observer, the initial point is set at a given radius in the equatorial plane of the black hole, whereas the final point is at radial infinity, along the view angle of the observer. Relativistic effects become more prominent an high inclination angles. ^{12,19}

We employ geometrical optics and derive predicted light-curves from a source of light orbiting at a particular radius with the equatorial accretion disk. The equation for photon rays (null geodesics) relates an emission point $\mathcal{P}_0 = (r, \theta, \phi)_{\text{em}}$ near the black hole with the terminal point (α, β) in observer's detector plane at spatial infinity. 20,21 The rays can be integrated in terms of elliptic integrals,

$$\int_{R_{\text{em}}}^{R} \mathcal{R}(r')^{-1/2} dr' = \int_{\theta_{\text{em}}}^{\theta} \Theta(\theta')^{-1/2} d\theta = \int_{\phi_{\text{em}}}^{\phi} \mathcal{F}(\phi')^{-1} d\phi', \tag{6}$$

where

$$\mathcal{R}(r) = r^4 + (a^2 - \xi^2 - \eta)r^2 + 2[\eta + (\xi - a)^2]r - a^2\eta,\tag{7}$$

$$\Theta(\theta) = \eta + a^2 \cos^2 \theta - \xi^2 \cot^2 \theta, \tag{8}$$

$$\mathcal{F}(\phi) = [2ar + (\Sigma - 2r)\xi \csc^2 \theta]\Delta^{-1}, \tag{9}$$

$$\Delta(r) = r^2 - 2r + a^2, \quad \Sigma = r^2 + a^2 \cos^2 \theta,$$
 (10)

$$A(r,\theta) = (r^2 + a^2)^2 - \Delta(r)a^2 \sin^2 \theta.$$
 (11)

The two constants of motion of the photon motion satisfy

$$\xi = A^{1/2} \Sigma^{-1/2} E^{-1} \sin \theta \sin \alpha \sin \beta_{|\mathcal{P}_0|}, \tag{12}$$

$$\eta = \Delta^{-1}(r^2 + a^2 - a\xi)^2 - \Sigma E^{-2} \cos^2 \alpha - \xi^2 + 2a\xi - a^2|_{\mathcal{P}_0}$$
(13)

with $EA^{1/2} = \Sigma^{1/2}\Delta^{1/2} + 2ar\Sigma^{-1/2}\sin\theta\sin\alpha\sin\beta$. Finally, time coordinate can be integrated in the form

$$t = \int_{t_0}^{t} \frac{A(r,\theta) - 2ar\xi}{\Sigma(r,\theta)\,\Delta(r)} d\tau. \tag{14}$$

To show exemplary solutions of the above-given equations and to illustrate the main effects of General Relativity, we plot several model light curves of an orbiting spot in Fig. 2. The main parameters are the radial position of the center of the spot, view angle of a distant observer, and the Kerr parameter of the black hole. $^{21-23}$ One can distinguish two local maxima that dominate the light curve variation over the revolution of the spot: (i) the Doppler boosting peak near the phase ≈ 0.7 (on the approaching side of the trajectory with respect to the observer, with a certain time delay due to light-travel time), and (ii) the lensing peak near the phase 0.5 (due to light bending at the point of upper conjunction of the trajectory). Only one of the peaks may appear in some cases; the occurrence and the relative height of the two peaks depend on the model parameters. For spots on a close orbit around the black hole, the light rays are bent to the extent that the Doppler-peak follows immediately after the lensing peak, whereas for larger orbits the two peaks can be a quarter of an orbit apart from each other. We propose that the changing profile can be used to constrain the parameters of the system; in particular, this can allow us to determine the parameters of the central black hole. 14

Solving the above-given equations usually requires to perform several steps numerically. Alternatively, let us mention that a number of semi-analytical approximations have been formulated that allow us to examine selected aspects (e.g. extremal values of the redshift function from an orbiting spot). $^{24-26}$ These can provide simple and practical estimates that are useful in analyzing the redshifted narrow lines, however, the approximation approaches assume additional limitations that reduce the accuracy.

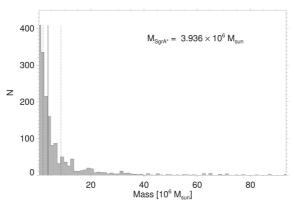


Fig. 2. Histogram of the predicted mass of Sgr A* supermassive black hole derived from a combination of the four flares taken into account. The most likely mass predicted by the method is the median value indicated by the solid vertical line; figure from Karssen et al. 2017. ¹⁴

3. The Method and Results

Karssen et al. (2017) studied the light curves of the four bright flares of Sagittarius A* (Sgr A*) in the center of the Milky Way. They allowed the mass of the black to vary as a free parameter and employed the model profiles to fit the most likely value. The flare time-scale in periods is matched with the actual duration of the observed flare in physical units, which provides a way to constrain the black hole mass. The quality and the volume of data for Sgr A* SMBH is the best, however, the same approach can be employed also with other bright objects. In particular, the method has been tested with the Seyfert I galaxy RE J1034+396. ¹⁴

The simulated light curves are normalized to the maximum flux of the light curve, which is set to be identical to the observed light curve. To conduct a time efficient fit of the models to the data, we introduce a time shift, a flux density scaling factor and a flux density offset. For each light curve the ratio is considered between the number of data points of the light curve which belong to the flaring period (defined by the requirement to on the flux to exceed 30 per cent of the maximum value) and the number of data points of the quiescent state. The main features of the flares are contained in the upper two-thirds of the flares. Every simulated light curve ratio is then compared to an observed one; quiescent state data points are removed from or added to the simulated data until the ratio is comparable.

By the fitting process the theoretical light curves are lined up with the observed ones and the conversion factor is determined between geometrized time units of a particular model and the physical time-scale of the observation. This relation depends on the mass of the black hole. By gauging the intrinsic clock of the black hole in its gravitational units to the clocks of the observations in seconds, the mass of the black hole can be estimated. Each fit of a particular simulated light curve to a particular observed flare then results in an estimate for M. The simulated data is multiplied by a factor because in general the best-fit shape of the light curves does

not depend on the initial normalization we inferred earlier. In Fig. 2 we show the resulting mass predicted from a combination of the four brightest Sgr A* flares by; the y-axis of the diagram represents the number of model results that have predicted the particular mass value. A peak in this diagram occurs where the most models predicting the corresponding value in the particular mass bin find the minimum of best-fit statistics. Let us note that the resulting distributions are not normal distributions, hence we use the medians as a measure for the most probable mass, as indicated by the vertical solid line in the graph.

4. Conclusions

The null geodesics were obtained by solving numerically the equations governing the photon propagation in Kerr spacetime. In this initial work we have not included additional complexities due to the intrinsic variation (decay) of the flares; such a generalization is postponed for a future study, however, the necessary methodology has been already developed; cf. the right panel in Fig. 2, where an exponentially fading signal of a tidally sheared spot has been studied.

We have outlined a method based on a comparison between the simulations with the bright X-ray flares from Sgr A*, which gives an estimate on the mass of the black hole. Let us emphasize that the result does not depend on the uncertainties about the object distance, which otherwise complicates approaches to the mass estimation by different methods. On the other hand, the hereby described method has other underlying assumptions and it can be applied only if the light curves of the flare events are dominated by the effects of relativistic motion of the source orbiting the black hole. This may be adequate for a limited sub-sample of targets; we have argued that the bright flares belong within the suitable category. For further details, see Karssen et al. (2017). ¹⁴

Acknowledgments

The authors acknowledge the Czech Science Foundation (GAČR) – German Research Foundation (DFG) collaboration project No. 19-01137J and the Czech Ministry of Education, Youth and Sports collaboration program Kontakt ref. LTAUSA 17095.

References

- 1. Misner C. W., Thorne K. S. and Wheeler J. A., *Gravitation* (Freeman, San Francisco, 1973).
- 2. Kovář J., Kopáček O., Karas V. and Stuchlák Z. Classical and Quantum Gravity 27, id. 135006 (2010).
- 3. Zajaček M., Tursunov A., Eckart A. and Britzen S. *Mon. Not. R. Astron. Soc.* **480**, 4408 (2018).

- Zajaček M., Tursunov A., Eckart A., Britzen S., et al., in Proc. of the Conference "FISICPAC-2018" (University of Sharjah, UAE), Journal of Physics: Conference Series, submitted; arXiv:1812.03574 (2019).
- 5. Kormendy J. and Richstone J., Ann. Rev. of Astron. and Astrophys. 33, 581 (1995).
- 6. Kormendy J. and Ho L., Ann. Rev. of Astron. and Astrophys. 51, 511 (2013).
- 7. Czerny B. and Nikolajuk M., *Memorie della Società Astronomica Italiana* 81, 281 (2010).
- 8. Afanasiev V. L. and Popović L. Č, Astrophysical Journal 800, id. L35 (2015).
- 9. Savić D., Goosmann R., Popović L. Č, Marin F. and Afanasiev V. L., *The Astrophysical Journal* **614**, id. A120 (2018).
- 10. Dovčiak M., Bianchi S., Guainazzi M., Karas V. and Matt G., Astronomy & Astrophysics 350, 745 (2004).
- 11. Pecháček T., Dovčiak M., Karas V. and Matt G., Astronomy & Astrophysics 441, 855 (2005).
- 12. Karas V. and Sochora V., The Astrophysical Journal 725, 1507 (2010).
- 13. Sochora V., Karas V., Svoboda J. and Dovčiak M., *Mon. Not. R. Astron. Soc.* **418, 276** (2011).
- 14. Karssen G. D., Bursa M., Eckart A., Valencia-S M., Dovčiak M., Karas V. and Horák, J., Mon. Not. R. Astron. Soc. 472 4422 (2017).
- 15. Eckart A., Parsa M., Mossoux E. and Shahzamanian B., et al., in *Proc.* of the Conference "Frontier Research in Astrophysics III" (Palermo, Italy); arXiv:1806.01096 (2018).
- 16. Bardeen J. M.; Press W. H. and Teukolsky S. A., *The Astrophysical Journal* 178, 347 (1972).
- 17. Thorne K. S., Astrophysical Journal **191** 507 (1974).
- 18. Krolik J. H.., Hawley J. F. and Hirose S., *The Astrophysical Journal* **622**, 1008 (2005).
- 19. Zakharov A. F. and Repin S. V., Astronomy and Astrophysics 406, 7-13 (2003).
- 20. Carter B., Physical Review 174, 1559 (1968).
- 21. Karas V., Vokrouhlický D. and Polnarev A. G., Mon. Not. R. Astron. Soc. 259, 569 (1992).
- 22. Dovčiak M., Karas V., Martocchia A., Matt G. and Yaqoob, T., in *Proceedings* of *RAGtime 4/5 Workshops on black holes and neutron stars*, eds. S. Hledík and Z. Stuchlík (Silesian University in Opava, Czech Republic), pp. 33–73 (2004).
- 23. Dovčiak M., Karas V., Martocchia A., Matt G. and Yaqoob, T., *The Astro*physical Journal Supplement Series **153**, 205 (2004).
- 24. Pecháček T., Dovčiak M., Karas V. and Matt, G., Astronomy & Astrophysics 441, 855 (2005).
- 25. Semerák O., The Astrophysical Journal 800, id. 77 (2015).
- 26. De Falco V., Falanga M. and Stella L., Astronomy & Astrophysics 595, id.A38 (2016).