

Will Gravitational Wave Sirens Determine the Hubble Constant?

Arman Shafieloo,^{1,2★} Ryan E. Keeley,^{1†} Eric V. Linder^{1,3,4‡}

¹*Korea Astronomy and Space Science Institute, Daejeon 34055, Korea*

²*University of Science and Technology, Yuseong-gu 217 Gajeong-ro, Daejeon 34113, Korea*

³*Berkeley Center for Cosmological Physics & Berkeley Lab, University of California, Berkeley, CA 94720, USA*

⁴*Energetic Cosmos Laboratory, Nazarbayev University, Astana, Kazakhstan 010000*

Accepted XXX. Received YYY; in original form ZZZ

ABSTRACT

Lack of knowledge about the background expansion history of the Universe from independent observations makes it problematic to obtain a precise and accurate estimation of the Hubble constant H_0 from gravitational wave standard sirens, even with electromagnetic counterpart redshifts. Simply fitting simultaneously for the matter density in a flat Λ CDM model can reduce the precision on H_0 from 1% to 5%, while not knowing the actual background expansion model of the universe (e.g. form of dark energy) can introduce substantial bias in estimation of the Hubble constant. When the statistical precision is at the level of 1% uncertainty on H_0 , biases in non- Λ CDM cosmologies that are consistent with current data could reach the 3σ level. To avoid model-dependent biases, statistical techniques that are appropriately agnostic about model assumptions need to be employed.

Key words: distance scale – gravitational waves – cosmological parameters – dark energy

1 INTRODUCTION

Gravitational waves emitted from inspiral and coalescence of binary compact objects can be used to measure a dimensional quantity – the time or frequency associated with the wave form. By modeling the expected wave form within general relativity these events can be standard sirens, measuring dimensional cosmic distances. Since most cosmic measurements involve dimensionless quantities (often ratios of distances), this makes standard siren distances potentially useful in a distinct way. In particular, they have been proposed to measure the absolute distance scale of the universe, or Hubble constant H_0 (Schutz 1986; Holz & Hughes 2005; Dalal et al. 2006). This is an exciting prospect.

Locally, at very low redshifts $z \lesssim 0.1$, the source distance is related linearly to the distance through the Hubble law, $d = H_0^{-1}z$. This means that the redshift to the source must also be determined, but it is not uniquely provided by the gravitational wave (GW) observations. The most straightforward way to obtain the redshift is to use GW systems with electromagnetic (EM) counterpart events (e.g. X-ray or optical flashes associated with the merger), where

the redshift comes from the EM measurement. (Crosscorrelation with redshift surveys is an alternative area of investigation, e.g. Zhang (2018); see Abbott et al. (2018) for a general review of GW detectors).

However, low redshift means a small volume in which events can occur, hence small numbers of observed GW+EM systems and poor precision on H_0 . Upcoming gravitational wave detectors – more sensitive runs of LIGO-Hanford and LIGO-Livingston (Aasi et al. 2015), Virgo (Acernese et al. 2015), and new interferometers in India and Japan (Iyer et al. 2011; Aso et al. 2013) – will be able to detect GW events expected to have EM counterparts (e.g. binary neutron stars) out to higher redshift, $z \approx 0.5$, with further generations including space based detectors such as LISA (Amaro-Seoane et al. 2013, 2017) reaching $z \approx 1$ or beyond. These will detect significantly more events, and some papers have held them out as the means to measure the Hubble constant to 1% or better precision (see, e.g., Chen et al. (2018)).

Obtaining a 1% measurement of H_0 from low redshift observables can be important for cosmology because of the discordance between the inference of H_0 from observations of the cosmic microwave background (CMB) (Planck Collaboration et al. 2018) and the value observed locally from calibrating the supernova (SN) distance ladder with Cepheids (Riess et al. 2016). An independent measurement of H_0 would offer keen insight into this tension (e.g. Feeney et al.

★ Email: shafieloo@kasi.re.kr

† E-mail: rkeeley@kasi.re.kr

‡ E-mail: evlinder@lbl.gov

(2018)). If H_0 from GW preferred the Planck value, then that might indicate an unaccounted for systematic with Cepheid calibrations of SN distances. If it agrees with the Cepheid+SN measurement, then that might lend more credence to the idea this discordance is explained by new physics.

At redshifts $z \gtrsim 0.1$, though, the distance does not depend solely on H_0 but on an integral over the expansion history $H(z)$, with all components of energy density in the universe – in particular matter and dark energy – contributing. Without knowledge of these components one cannot cleanly separate out the Hubble constant.

Astrophysical systematics such as binary orbit inclination effects, peculiar velocities, and signal to noise (Malmquist-like) biases can also affect the use of GW sirens to constrain H_0 (see, e.g., [Mortlock et al. \(2018\)](#)). For local sirens this could include coherent velocity flows (cf. [Hui & Greene \(2006\)](#); [Cooray & Caldwell \(2006\)](#)).

Our focus here is two-fold: investigation of the precision with which H_0 can be constrained in a background more general than Λ CDM – and indeed whose form may be unknown, and investigation of the accuracy, i.e. the bias suffered when the background is not accounted for correctly. [Chen et al. \(2018\)](#) have put forth the exciting prospect of 1-2% measurement of H_0 from GW but within a calculation assuming not only Λ CDM but a perfectly known matter density. While [Di Valentino et al. \(2018\)](#) have looked beyond a Λ CDM background, this was only for non-GW probes, implementing the GW data as purely a H_0 prior from [Chen et al. \(2018\)](#). [Du et al. \(2018\)](#) have included a full dynamical dark energy background, but for far future GW data sets of 1000 sirens out to $z = 5$ and in combination with other probes already giving strong cosmology constraints. Our approach is to examine the role of the background expansion model on both the precision and accuracy of H_0 determination from mid and moderately long term GW experiments.

In Sec. 2 we present the framework for the analysis, including the GW+EM datasets corresponding to next, and next next, generation GW experiments and our simulation methodology. Precision on H_0 is treated in Sec. 3, where we examine how it degrades with greater freedom for the expansion history: first including just the matter density and a cosmological constant, then allowing for dynamical dark energy with assumption of the standard w_0 - w_a time dependence. Accuracy is the focus in Sec. 4, where we show how assuming a Λ CDM cosmology can significantly bias the results in the regime of 1% precision. In Sec. 5 we conclude and discuss the statistical techniques needed to infer $H(z)$ without bias from high precision datasets.

2 MODEL ASSUMPTIONS AND DATA SIMULATIONS

As stated in the Introduction, GW standard sirens do not directly measure H_0 but rather measure luminosity distances D_L throughout the cosmic volume to which the detectors are sensitive. Each event has a cosmic redshift associated with it, which must be obtained from EM counterparts. The distance is then related to the cosmic expansion rate through

$$D_L(z) = (1+z) \frac{c}{H_0} \int_0^z \frac{dz'}{h(z')}, \quad (1)$$

where $h(z)$ is the Hubble rate scaled to the present value, $H(z)/H_0$, and a spatially flat universe is assumed. The assumptions about the background expansion model $h(z)$ have a direct impact on extraction of H_0 . Even under the assumption of flat Λ CDM the matter density must also be known: $h^2(z) = \Omega_m(1+z)^3 + 1 - \Omega_m$.

To be concrete about how uncertainties in the expansion history can affect model dependent inferences using GWs, we generate mock luminosity distance datasets from a given background cosmology. We consider two alternative possibilities: 1) a flat Λ CDM model with $\Omega_m = 0.3$ and $h \equiv h(z=0) = 0.69$, and 2) time varying dark energy with assumption of $w(z) = w_0 + w_a z/(1+z)$ which provides more flexibility to the expansion history.

For the latter we choose two models consistent with current data, specifically lying on the 68% confidence contour of the Pantheon supernovae plus Planck CMB plus SDSS BAO plus HST H_0 combined data fit of [Scolnic et al. \(2018\)](#).

To generate a realistic mock dataset of GW luminosity distances, we sample the event redshift distribution based on the assumption that the GW events have a constant rate per comoving volume. That is,

$$N(z) = \frac{dN}{dz} = \frac{dN}{dV_c} \frac{dV_c}{dz}, \quad (2)$$

where we assume dN/dV_c is constant and calculate dV_c/dz from our fiducial input cosmology.

We perform this sampling for two cases. One is a next generation case corresponding roughly to the ~2026 HLVJI array of Hanford and Livingston detectors of LIGO, and Virgo, KAGRA (Japan), and LIGO-India detectors. We use a maximum redshift $z = 0.5$ and draw 120 events from this distribution, with distance errors normally distributed with a 1σ precision of 13%, roughly following [Chen et al. \(2018\)](#).

The other is a next next generation case where we take the maximum redshift to be $z = 1.0$ and draw 600 events from the distribution, with 7% distance precision. One realization each of these samplings can be seen in Fig. 1.

Again we emphasize that any projection of the distance information from these redshifts to $H_0 = H(z=0)$ requires the assumption of an uncertain background model. Testing whether or not this model is true is of course one aim of any analysis of cosmological datasets, along with H_0 .

3 PRECISION VS COSMOLOGICAL MODEL

Combining multiple cosmological probes within a given model can give tight constraints on parameters, including H_0 . As a rough rule of thumb, note that the CMB already tightly constrains the combination $\Omega_m h^3$, to about 0.3% ([Planck Collaboration et al. 2018](#)), fairly independently of late time physics (though still power-law form of the primordial power spectrum is assumed). Thus $\delta h/h \approx (1/3)\delta\Omega_m/\Omega_m$ so a prior of 0.03 on Ω_m from large scale structure probes gives a 3% constraint on h . Adding other probes such as supernovae would tighten this further. Thus we want another, individual probe at the level of ~1% on h . Let us explore under what conditions GW sirens can provide this in themselves.

Table 1 shows the constraints on H_0 from next generation GW data, either alone or with external priors. For

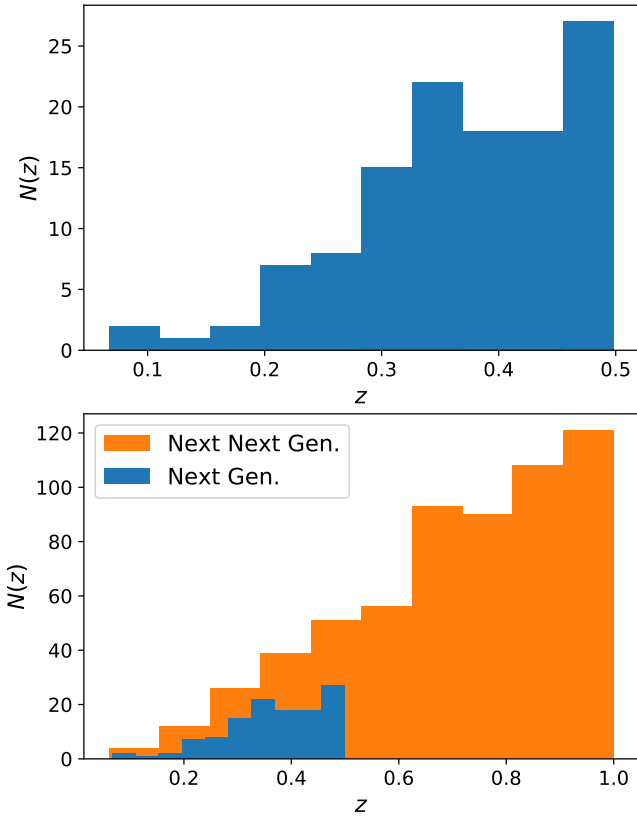


Figure 1. One realization of the redshift distribution of GW+EM events for the next generation case of 120 total events observed out to maximum redshift $z = 0.5$ (upper panel) and for the next next generation case of 600 total events observed out to maximum redshift of $z = 1.0$ (lower panel). The next generation events are overlaid on the lower panel for comparison.

Background	Prior	$\sigma(h)$	$\sigma(h)/h$
Λ CDM	none	0.036	5%
Λ CDM	$\sigma(\Omega_m) = 0.03$	0.010	1.4%
Λ CDM	fix Ω_m	0.0083	1.2%
$w_0-w_a^*$	none	0.039	6%
$w_0-w_a^*$	$\sigma(\Omega_m) = 0.03$	0.039	6%
$w_0-w_a^*$	fix Ω_m	0.039	6%

Table 1. Constraints on H_0 from the next generation GW+EM set are given under various backgrounds and priors. An asterisk denotes a broad prior of 1 on both w_0 and w_a , since the Fisher information approach is inaccurate for extended degeneracies. We see that GW siren constraints are sensitive to the input model.

this table alone, the numbers come from Fisher information computation; all other numbers in the article are from MCMC. They are in good agreement where they overlap. When the background is fixed to Λ CDM, and furthermore the matter density is perfectly known, then the uncertainty is $\sigma(h) = 0.0083$ or approximately 1.2%. When external information is used at the level of a prior on matter density of $\sigma(\Omega_m) = 0.03$ then the H_0 precision has a modest increase to 1.4%. However, such combination of probes can be done as well between non-GW probes (e.g. supernovae, strong lenses, large scale structure, CMB), so we should look at what GW

sirens themselves deliver. For GW alone, even with fixing the background to Λ CDM, the uncertainty is $\sigma(h) = 0.036$ or 5%. This will not allow them to make a statistically significant statement on the tension between the Planck value (which used the same assumption of Λ CDM) and the local distance ladder value.

To illustrate the effect of the matter density covariance with H_0 within the Λ CDM model, we perform a Monte Carlo simulation of next generation GW data. That is, we generate realizations of the data in a particular Λ CDM case with $\Omega_m = 0.3$ and $h = 0.69$, and fit for these two parameters under the assumption we know the background is Λ CDM. The 1D and 2D joint confidence contours appear in Fig. 2.

The covariance between Ω_m and h is clear, showing that – just as with other distance probes – external data to break parameter degeneracies is necessary. Only if Ω_m is well constrained does the uncertainty on h reduce to the 1-2% level (still under the assumption of Λ CDM). Of course, if the external data has systematics that shift the value of Ω_m , then the value of h derived from the GW plus this data will be biased.

Another, intuitive way of seeing the difficulty in GW sirens (or any cosmic distance) in determining cleanly H_0 is provided in Fig. 3. We plot realizations of the ratio of GW luminosity distances for Λ CDM cosmologies with parameters drawn from the posterior relative to the input cosmology. The size of the scatter at different redshifts indicates at which redshifts the distance is better constrained. Both the parameter covariances and the number of events at a given redshift enter into the scatter. Unfortunately, redshift zero and hence $D_L(z \ll 1) = H_0^{-1}z$ has large uncertainty. Thus we do not expect H_0 to be constrained near the 1% level when we are appropriately agnostic about the expansion history.

If we allow for standard w_0-w_a dynamical dark energy freedom in the background we see an even bleaker picture. Now, even with the matter density perfectly known, GW sirens deliver only $\sigma(h) = 0.039$, i.e. 6%. With Ω_m as a fit parameter the covariance increases the MCMC uncertainty on h , even in the next next generation case. The MCMC contours in the Ω_m-h plane are shown in Fig. 4. Thus the cosmological model assumed plays a critical role in the constraints from GW sirens at cosmic distances.

4 BIAS VS COSMOLOGICAL MODEL

Apart from the issue of precision on H_0 , if insufficient freedom is given to the background cosmology fit then the resulting value of H_0 (and Ω_m) will be biased. We explore the magnitude of this effect by choosing two alternative w_0-w_a model points on the 68% confidence contour of the current joint probe analysis in Scolnic et al. (2018) and generating GW data sets in these cosmologies. If these are then analyzed within the Λ CDM model, parameter biases ensue. The two cosmologies used are $(w_0, w_a) = (-0.90, -0.75)$ and $(-1.14, 0.35)$, with $\Omega_m = 0.3$, $h = 0.69$, and by construction are consistent with current combined data sets.

After generating our mock luminosity distance dataset from GW+EM observations, we then use MCMC sampling to infer the 1D parameter fits and 2D joint confidence contours for a Λ CDM model. This allows us to assess the bias induced by the incorrect background model assumption, and

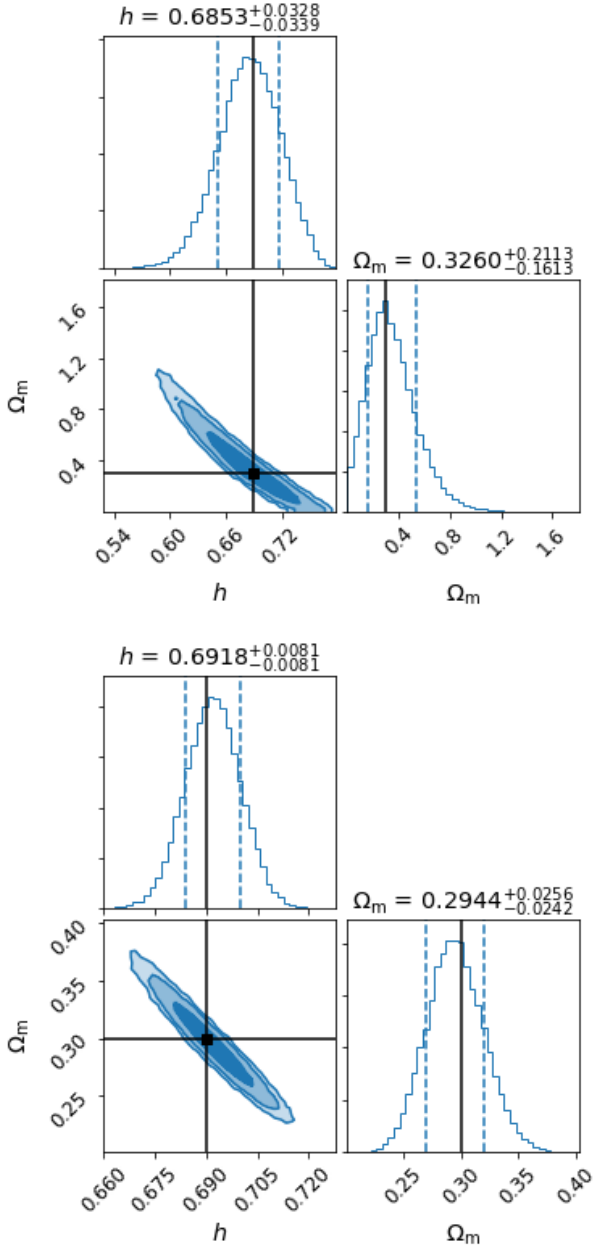


Figure 2. Forecast posterior for mock data generated from a Λ CDM cosmology for next generation (top) and next next generation (bottom) sensitivities. The 2D posterior for h and Ω_m shows the 68.3%, 95.4%, 99.7% confidence regions in increasingly lighter shades of blue. The 1D posteriors show the 68.3% confidence regions in dashed blue. The input values for Ω_m and h are indicated with solid black lines.

its significance relative to the statistical precision. The data quality will be particularly important for this last question: as the precision improves a given bias becomes more important. Therefore we study both next generation and next next generation GW data sets.

We present the results for the next generation case in Fig. 5. The precision obtained for the two input models is comparable, with $\sim 6\%$ uncertainty on H_0 and $\sim 50\%$ on Ω_m .

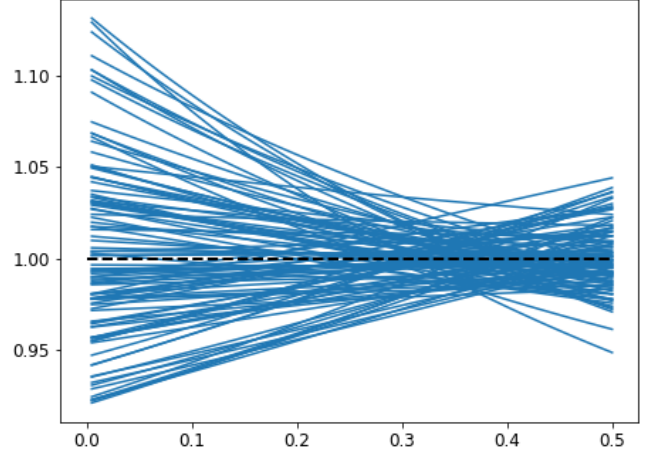


Figure 3. The distance uncertainty is shown as a scatter plot from a posterior predictive distribution sampling of the distances (relative to the input cosmology), for next generation GW data.

Clearly next generation GW alone will not give the desired constraint. The bias, due to misassuming Λ CDM, shifts the fit contours so that the true input values are at the edge of 68% confidence contour in each case.

Figure 6 repeats the analysis for the next next generation data case. The parameter precision is now strongly improved, to 1.1% on H_0 and 8% on Ω_m . However, the bias is much more severe, with the true values lying outside the 99.7% joint confidence contour, i.e. roughly 3σ bias (although the 1D values do not accurately show this tension). Note that knowing the actual value of matter density here from other observations could increase the bias in estimation of H_0 due to our wrong assumption of the background expansion model.

The biases are evident even in a simple constant w extension to Λ CDM. If we take $w = -1.10$ from the 68% confidence contour of the current joint data constraint of Scolnic et al. (2018), Fig. 7 shows the input values of (h, Ω_m) have been biased to outside the 99.7% joint confidence contour in the Λ CDM analysis (indeed to more than the equivalent of 5σ).

From Eq. 1 and Fig. 3 we can see that the bias must exist if the cosmological framework used in the fit does not cover the true cosmological model. For GW data to constrain primarily H_0 , then $h(z)$ should be indistinguishable from 1 at the level of the statistical precision. Similarly, if we go beyond H_0 to include Ω_m , then to fit these parameters without bias the $h(z)$ for the Λ CDM cosmology fit should be indistinguishable from the true (potentially non- Λ CDM) cosmology, again at the level of the statistical precision.

The direction and magnitude of the parameter biases is a combination of the data properties (e.g. redshift distribution), cosmological parameter covariances, and parameter values. We have verified the MCMC results through the analytic Fisher bias formalism (Knox et al. 1998; Linder 2006), which makes these dependencies more explicit. The bias on

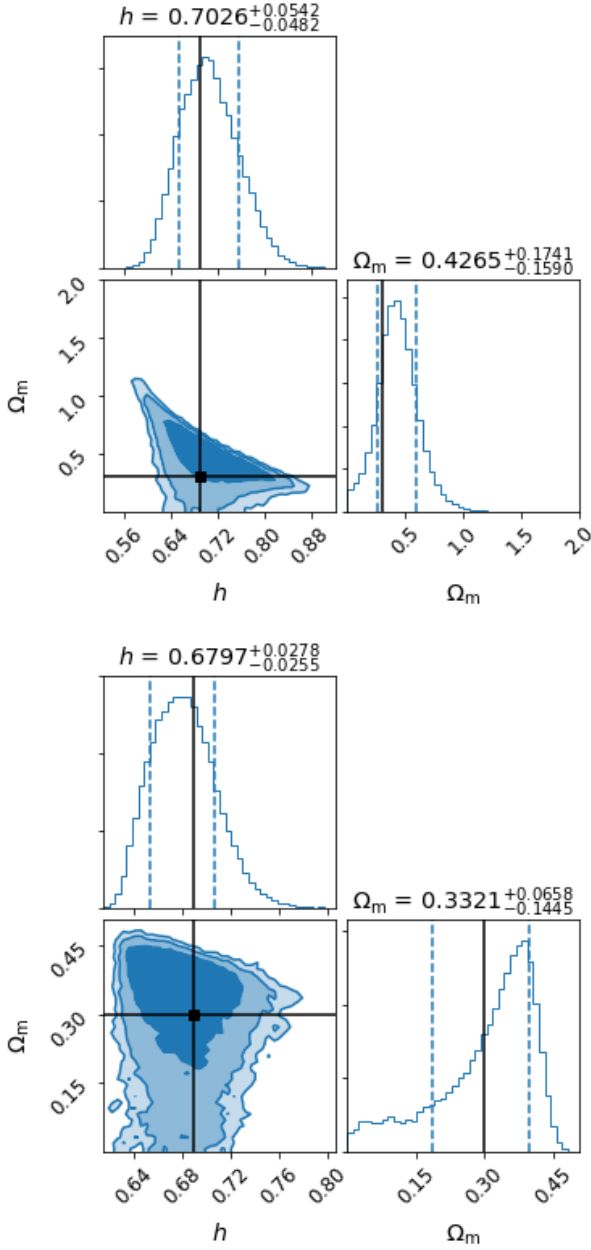


Figure 4. Forecast posterior for mock data generated from a Λ CDM cosmology, but marginalizing over w_0 and w_a in the MCMC fit, for next generation (top) and next next generation (bottom) sensitivities.

a parameter (such as h or Ω_m) is given by

$$\delta p_i = \left(F_{\text{sub}}^{-1}\right)_{ij} \sum_k \frac{\partial O_k}{\partial p_j} \frac{1}{\sigma_k^2} \Delta O_k \quad (3)$$

$$= \left(F_{\text{sub}}^{-1}\right)_{ij} \left[(1+w_0)F_{jw_0} + w_a F_{jw_a}\right], \quad (4)$$

where ΔO_k is the difference between the true distance and in the assumed model. Here the second line holds when the assumed cosmological model is a subset of a cosmological model with additional parameters, as Λ CDM is a subset of

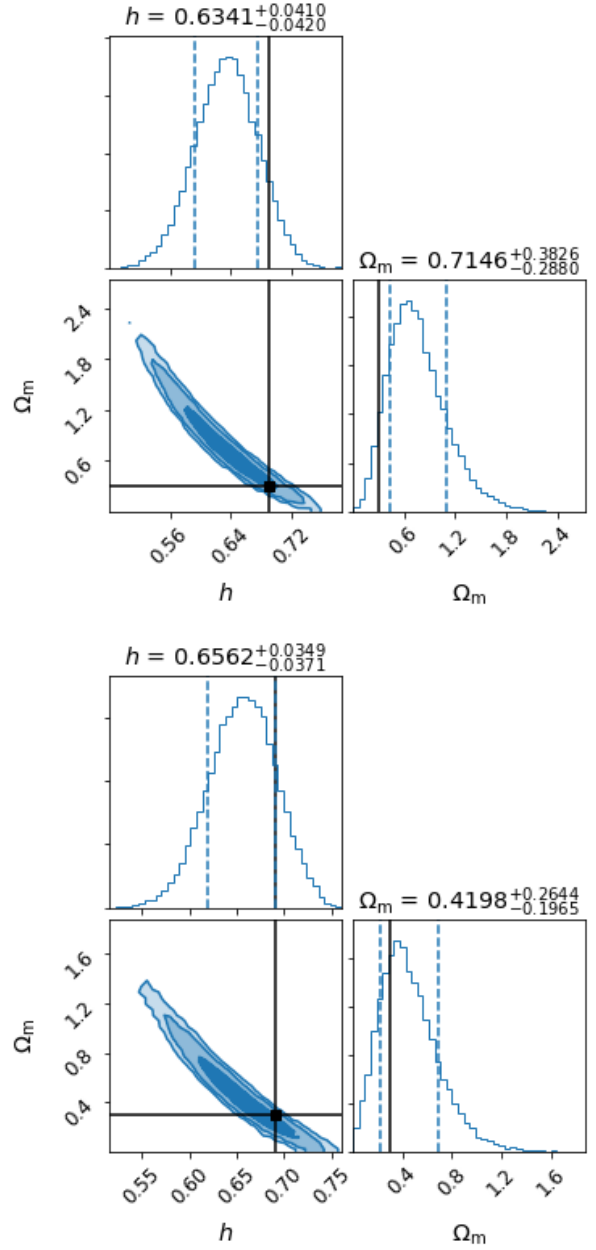


Figure 5. Forecast posteriors of the Λ CDM parameters for the next generation case, where the distances to the GW+EM events are generated from currently viable (w_0, w_a) cosmologies. The top panel is for $(w_0, w_a) = (-0.9, -0.75)$ and the bottom panel is for $(-1.14, 0.35)$.

a w_0 - w_a cosmology. This parameter bias estimation is in good agreement with the full Monte Carlo analysis we use.

5 DISCUSSIONS AND CONCLUSIONS

Gravitational wave sirens in conjunction with electromagnetic counterparts provide a new distance measure for the universe. New and improved detectors with better sensitivities and further redshift reach are exciting developments that will deliver abundant science from significant numbers

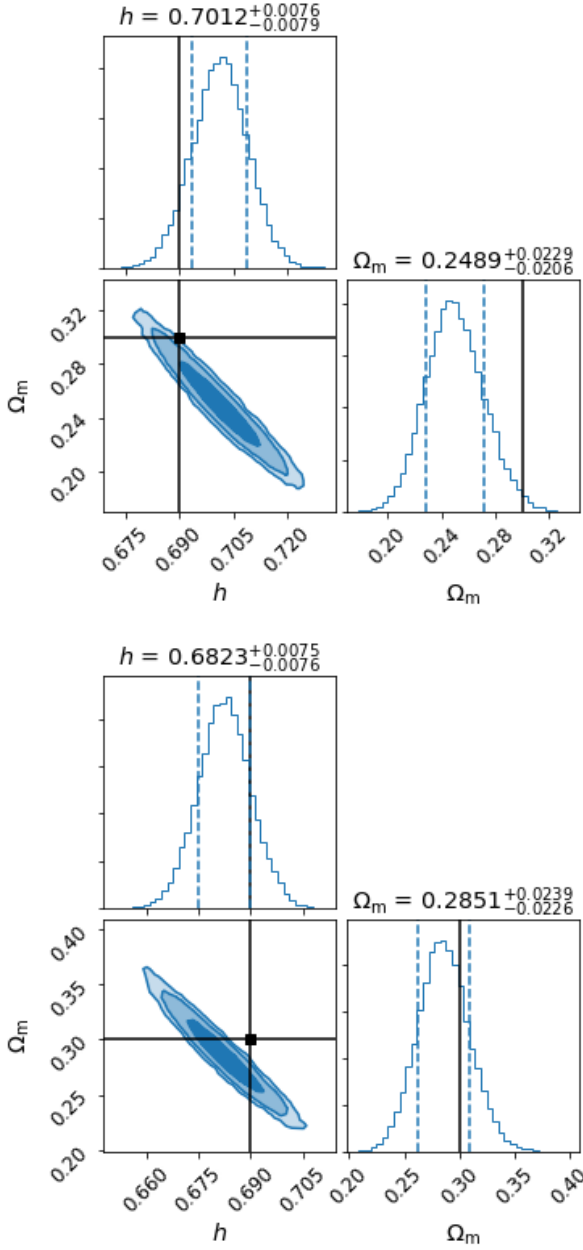


Figure 6. As Fig. 5 but for next next generation data.

of events. While GW provide an absolute distance measurement they are not a panacea – covariance between the evolution of the expansion $H(z)$ and the absolute scale today H_0 still exists.

We have quantified how assuming that the expansion history $H(z)$ is purely of the Λ CDM form to infer the value of H_0 from GW luminosity distance data will yield inaccurate results should the true cosmology be different than Λ CDM. This holds even if the deviation from Λ CDM cosmology is modest, within the 68% confidence level constraint from the current combination of data from several probes. Indeed we find that even a constant w model within the current 68% joint confidence contour can deliver almost a 5σ bias if inappropriately analyzed within Λ CDM. Fixing the

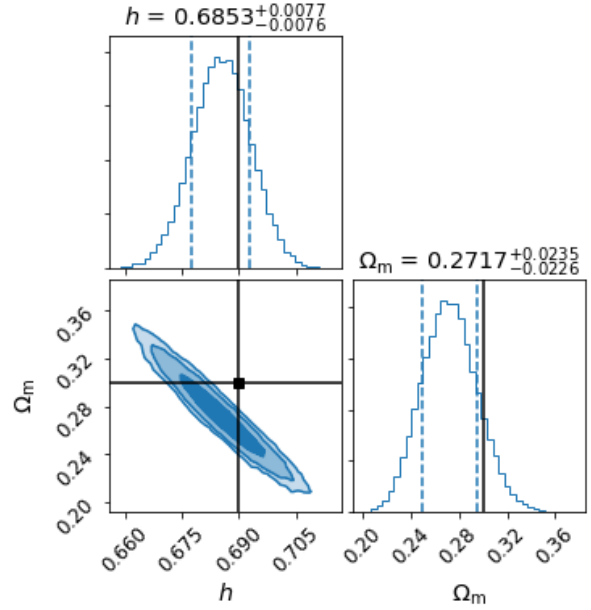


Figure 7. As Fig. 6 but for distances generated from a constant $w = -1.1$ cosmology.

value of the matter density Ω_m within Λ CDM, as is sometimes adopted in predicting 1% precision on H_0 from GW, is further problematic for accuracy.

Next generation GW events will probe deeper into the universe, so all the freedom that enters into $H(z)$, from the imperfectly known matter density Ω_m and dark energy properties, will both dilute the precision and open up the potential for bias as we try to project distances to the very low redshift behavior involving only the Hubble constant H_0 . Being properly agnostic about the expansion history translates into uncertainties in H_0 that are well above 1%. To quantify this, we carry out a Monte Carlo analysis simulating the GW+EM event distance data for next generation (roughly 2026) and next next generation experiments.

Next generation data reaches 1.2% precision on H_0 only if both Λ CDM is assumed and Ω_m is perfectly known, with a degradation to 1.4% if Λ CDM is assumed and an external prior on Ω_m is used. For GW themselves, the precision is 5% when restricted to Λ CDM. Allowing for uncertainty in the cosmological model by including dynamical dark energy such as with w_0 , w_a dilutes the precision to 7% – barely more constraining than the single local GW binary neutron star event already measured (Abbott et al. 2017a,b). Thus cosmic GW data can clearly not be implemented as a pure prior on H_0 .

This is in no way a failing of GW data. Any cosmic distance measurement has the same issues with covariances (and note strong lensing time delays involve H_0 in a similar way to GW), and potential biases if unduly restricted to the wrong expansion model.

The biases exist if fixing to the wrong Ω_m , the wrong constant w , or in general assuming a wrong model or form of dark energy. (Note that the w_0 – w_a form does fit the distances out to $z = 1$ to 0.1% in a wide variety of viable models (de Putter & Linder 2008).) In this work we show that for

the case of next next generation GW data we can have more than 3σ bias in estimation of H_0 while precision of the estimation can be very tight at 1.1%. One safe approach to advocate is to carry out the analysis with model independent reconstruction techniques.

If one could achieve substantial samples of GW+EM events at $z \lesssim 0.05$ then most of the parameter covariance vanishes and one does get purer determination of H_0 independent of background cosmological model (modulo issues of peculiar velocities and coherent flows). This would be an exciting prospect, though event rates are currently too uncertain to obtain a clear estimate of the H_0 leverage.

This paper has been typeset from a \LaTeX file prepared by the author.

ACKNOWLEDGEMENTS

We thank KIAS, where this project was discussed among the co-authors, and especially Stephen Appleby for hospitality. A.S. would like to acknowledge the support of the National Research Foundation of Korea (NRF- 2016R1C1B2016478). EL is supported in part by the Energetic Cosmos Laboratory and by the U.S. Department of Energy, Office of Science, Office of High Energy Physics, under Award DE-SC-0007867 and contract no. DE-AC02- 05CH11231.

REFERENCES

- Aasi J., et al., 2015, *Class. Quant. Grav.*, 32, 074001
 Abbott B. P., et al., 2017a, *Nature*, 551, 85
 Abbott B. P., et al., 2017b, *ApJ*, 848, L12
 Abbott B. P., et al., 2018, *Living Rev. Rel.*, 21, 3
 Acernese F., et al., 2015, *Class. Quant. Grav.*, 32, 024001
 Amaro-Seoane P., et al., 2013, GW Notes, 6, 4
 Amaro-Seoane P., et al., 2017, arXiv e-prints, p. [arXiv:1702.00786](https://arxiv.org/abs/1702.00786)
 Aso Y., Michimura Y., Somiya K., Ando M., Miyakawa O., Sekiguchi T., Tatsumi D., Yamamoto H., 2013, *Phys. Rev. D*, 88, 043007
 Chen H.-Y., Fishbach M., Holz D. E., 2018, *Nature*, 562, 545
 Cooray A., Caldwell R. R., 2006, *Phys. Rev. D*, 73, 103002
 Dalal N., Holz D. E., Hughes S. A., Jain B., 2006, *Phys. Rev. D*, 74, 063006
 Di Valentino E., Holz D. E., Melchiorri A., Renzi F., 2018, *Phys. Rev. D*, 98, 083523
 Du M., Yang W., Xu L., Pan S., Mota D. F., 2018, arXiv e-prints, p. [arXiv:1812.01440](https://arxiv.org/abs/1812.01440)
 Feeney S. M., Peiris H. V., Williamson A. R., Nissanke S. M., Mortlock D. J., Alsing J., Scolnic D., 2018, arXiv e-prints, p. [arXiv:1802.03404](https://arxiv.org/abs/1802.03404)
 Holz D. E., Hughes S. A., 2005, *ApJ*, 629, 15
 Hui L., Greene P. B., 2006, *Phys. Rev. D*, 73, 123526
 Iyer B., Souradeep T., Unnikrishnan C., Dhurandhar S., Raja S., Khumar A., Sengupta A., 2011, Proposal, pp <https://dcc.ligo.org/LIGO-M1100296/public>
 Knox L., Scoccimarro R., Dodelson S., 1998, *Phys. Rev. Lett.*, 81, 2004
 Linder E. V., 2006, *Astroparticle Physics*, 26, 102
 Mortlock D. J., Feeney S. M., Peiris H. V., Williamson A. R., Nissanke S. M., 2018, arXiv e-prints, p. [arXiv:1811.11723](https://arxiv.org/abs/1811.11723)
 Planck Collaboration et al., 2018, arXiv e-prints, p. [arXiv:1807.06209](https://arxiv.org/abs/1807.06209)
 Riess A. G., et al., 2016, *ApJ*, 826, 56
 Schutz B. F., 1986, *Nature*, 323, 310
 Scolnic D. M., et al., 2018, *ApJ*, 859, 101
 Zhang P., 2018, arXiv e-prints, p. [arXiv:1811.07136](https://arxiv.org/abs/1811.07136)
 de Putter R., Linder E. V., 2008, *JCAP*, 2008, 042