A faint halo star cluster discovered in the Blanco Imaging of the Southern Sky Survey

S. MAU,<sup>1,2</sup> A. DRLICA-WAGNER,<sup>3,1,4</sup> K. BECHTOL,<sup>5</sup> A. B. PACE,<sup>6</sup> T. LI,<sup>3</sup> M. SOARES-SANTOS,<sup>7</sup> N. KUROPATKIN,<sup>3</sup>

S. Allam,<sup>3</sup> D. Tucker,<sup>3</sup> L. Santana-Silva,<sup>8,9</sup> B. Yanny,<sup>3</sup> P. Jethwa,<sup>10</sup> A. Palmese,<sup>3</sup> K. Vivas,<sup>11</sup> C. Burgad,<sup>12</sup> and

H.-Y.  $CHEN^{13}$ 

(BLISS COLLABORATION)

<sup>1</sup>Kavli Institute for Cosmological Physics, University of Chicago, Chicago, IL 60637, USA

<sup>2</sup>Department of Astronomy and Astrophysics, The University of Chicago, Chicago, IL 60637, USA

<sup>3</sup>Fermi National Accelerator Laboratory, P. O. Box 500, Batavia, IL 60510, USA

<sup>4</sup>Department of Astronomy and Astrophysics, The University of Chicago, Chicago IL 60637, USA

<sup>5</sup>Department of Physics, University of Wisconsin, Madison, WI 53706, USA

<sup>6</sup>George P. and Cynthia Woods Mitchell Institute for Fundamental Physics and Astronomy, and Department of Physics and Astronomy, Texas A&M University, College Station, TX 77843, USA

<sup>7</sup>Department of Physics, Brandeis University, 415 South Street, Waltham, MA 02453, USA

<sup>8</sup> Valongo Observatory, Federal University of Rio de Janeiro, Ladeira Pedro Antonio, 43, Rio de Janeiro, CEP 20080-090, Brazil

<sup>9</sup>NASA Goddard Space Flight Center, Greenbelt, MD 20771, USA

<sup>10</sup>European Southern Observatory, Karl-Schwarzchild-Str. 2, D-85748, Garching, Germany

<sup>11</sup>Cerro Tololo Inter-American Observatory, National Optical Astronomy Observatory, Casilla 603, La Serena, Chile

<sup>12</sup>Department of Physics & Astronomy, Ohio University, Clippinger Lab, Athens, OH 45701, USA

<sup>13</sup>Black Hole Initiative, Harvard University, Cambridge, MA 02138, USA

# ABSTRACT

We present the discovery of a faint, resolved stellar system, BLISS J0321+0438 (BLISS 1), found in Dark Energy Camera data from the first observing run of the Blanco Imaging of the Southern Sky (BLISS) Survey. BLISS J0321+0438 (BLISS 1) is located at  $(\alpha_{2000}, \delta_{2000}) = (177:511, -41:772)$ with a heliocentric distance of  $D_{\odot} = 23.7^{+1.9}_{-1.0}$  kpc. It is a faint,  $M_V = 0.0^{+1.7}_{-0.7}$  mag, and compact,  $r_h = 4.1^{+1}_{-1}$  pc, system consistent with previously discovered faint halo star clusters. Using data from the second data release of the *Gaia* satellite, we measure a proper motion of  $(\mu_{\alpha} \cos \delta, \mu_{\delta}) = (-2.37 \pm 0.06, 0.16 \pm 0.04)$  mas/yr. Combining the available positional and velocity information with simulations of the accreted satellite population of the Large Magellanic Cloud (LMC), we find that it is unlikely that BLISS J0321+0438 (BLISS 1) originated with the LMC.

Keywords: star clusters: general – globular clusters: general – Galaxy: halo – Local Group

#### 1. INTRODUCTION

Resolved stellar systems offer a unique way to probe hierarchical structure formation at the outer reaches of the Milky Way halo (e.g., Bullock & Johnston 2005). The stellar populations of Milky Way satellites provide a statistical means to estimate ages, distances, and metallicities from photometry alone, while also providing a coherent tracer of the Milky Way's gravitational potential at large distances. Over the past several years, the search for dark-matter-dominated ultra-faint satellite galaxies has received much attention (e.g., McConnachie 2012; Bechtol et al. 2015; Koposov et al. 2015; Drlica-Wagner et al. 2015). Ultra-faint galaxies are characterized by their large physical sizes, relative to their low luminosities, and their large stellar velocity dispersions, relative to their small observed stellar masses. The discovery of ultra-faint galaxies has come hand-in-hand with the discovery of a class of ultra-faint halo star clusters (e.g., Fadely et al. 2011; Muñoz et al. 2012; Balbinot et al. 2013; Belokurov et al. 2014; Laevens et al. 2014; Kim et al. 2015; Laevens et al. 2015; Kim et al. 2016; Luque et al. 2016, 2017; Koposov et al. 2017; Luque et al. 2018; Torrealba et al. 2019). These clusters have physi-

sidneymau@uchicago.edu; kadrlica@fnal.gov

cal sizes consistent with the population of globular clusters (a few parsecs), but can have luminosities hundreds of times fainter  $(M_V \gtrsim -2.5)$ . It has been proposed that halo clusters were accreted onto the Milky Way through the disruption of infalling satellite galaxies (e.g., Searle & Zinn 1978; Gnedin & Ostriker 1997; Koposov et al. 2007; Forbes & Bridges 2010; Leaman et al. 2013; Massari et al. 2017). This scenario has received considerable observational support from the age, metallicity, and spatial distribution of these clusters (e.g., Zinn 1993; Da Costa & Armandroff 1995; Marín-Franch et al. 2009; Mackey & Gilmore 2004; Mackey et al. 2010; Dotter et al. 2010; Keller et al. 2011). The accretion scenario is further supported by the close resemblance between Milky Way halo clusters and the clusters of dwarf galaxies associated with the Milky Way (e.g., Smith et al. 1998; Johnson et al. 1999; Da Costa 2003; Wetzel et al. 2015; Yozin & Bekki 2015; Bianchini et al. 2017).

Over the last several years, there has been renewed interest in the possibility that a significant fraction of the Milky Way's ultra-faint satellites may have been accreted with the Large Magellanic Cloud (LMC; Deason et al. 2015; Jethwa et al. 2016). Proper motion measurements with *Gaia* have significantly increased the likelihood that several ultra-faint galaxies are associated with the LMC (e.g., Kallivayalil et al. 2018). Understanding the relationship between new ultra-faint systems and the LMC will help quantify the influence of the LMC on the Milky Way satellite population.

In this context, we report the discovery of a new faint outer-halo star cluster, BLISS J0321+0438 (BLISS 1), using multi-band imaging data from the Dark Energy Camera (DECam) as part of the Blanco Imaging of the Southern Sky (BLISS) survey. In Section 2 we describe the BLISS data and processing along with our use of *Gaia* data, while in Section 3 we describe our search for resolved stellar systems. The systemic and structural properties of BLISS J0321+0438 (BLISS 1) are reported in Section 4. In Section 5 we compare the measured properties of BLISS J0321+0438 (BLISS 1) to other known faint halo star clusters, and we conclude by discussing possible origins of this faint stellar system.

# 2. DATA

The BLISS survey is a multiband, multipurpose program that uses DECam (Flaugher et al. 2015) to image the southern sky in the g, r, i, and z bands.<sup>1</sup> BLISS processes all public DECam exposures with exposure time > 30 s in addition to performing devoted observations to fill gaps in the existing DECam sky coverage. The first BLISS observing campaign consisted of 11 nights in 2017A (Prop-ID: 2017A-0386). DECam exposures were reduced and processed by the Dark Energy Survey (DES) Data Management system using the same pipeline that was applied to the DES public data release (DES DR1; DES Collaboration 2018; Morganson et al. 2018). Astronomical source detection and photometry were performed on a per exposure basis using the PSFex and SExtractor routines (Bertin & Arnouts 1996; Bertin 2011). As part of this step, astrometric calibration was performed with SCAMP (Software for Calibrating AstroMetry and Photometry) (Bertin 2006) by matching objects to the 2MASS catalog (Skrutskie et al. 2006). The SExtractor source detection threshold was set to detect sources with  $S/N \gtrsim 5$ . The photometric fluxes and magnitudes used here refer to the SExtractor PSF model fit.

Photometric calibration was performed by matching stars to the APASS (Henden & Munari 2014) and 2MASS (Skrutskie et al. 2006) catalogs for each CCD (charge-coupled device) following the procedure described in Drlica-Wagner et al. (2016). Briefly, APASSmeasured magnitudes were transformed to the DES system before calibration, following the equations described in Appendix A4 of Drlica-Wagner et al. (2018):

$$g_{\text{DES}} = g_{\text{APASS}} - 0.0642(g_{\text{APASS}} - r_{\text{APASS}}) - 0.0239$$
  

$$r_{\text{DES}} = r_{\text{APASS}} - 0.1264(r_{\text{APASS}} - i_{\text{APASS}}) - 0.0098$$
  

$$i_{\text{DES}} = r_{\text{APASS}} - 0.4145(r_{\text{APASS}} - J_{2\text{MASS}} - 0.81) - 0.0391,$$

which have statistical root-mean-square errors per star of  $\sigma_g = 0.04 \text{ mag}$ ,  $\sigma_i = 0.04 \text{ mag}$ , and  $\sigma_r = 0.05 \text{ mag}$ . For a small number of CCDs where too few stars were matched, or the resulting zeropoint was a strong outlier with respect to the other CCDs in that exposure, zeropoints were instead derived from a simultaneous fit to all CCDs in the exposure. This calibration procedure is similar to that described by Koposov et al. (2015), and the relative photometric uncertainty in the derived zeropoints is estimated to be  $\sim 3\%$ . Extinction from interstellar dust was calculated for each object from a bilinear interpolation (in Galactic coordinates) of the extinction maps of Schlegel et al. (1998). To calculate reddening, we assumed  $R_V = 3.1$  and used a set of  $R_b = A_b/E(B-V)$  coefficients derived by DES for the g, r, and i bands:  $R_g = 3.185, R_r = 2.140, and$  $R_i = 1.571$  (DES Collaboration 2018).<sup>2</sup> All quoted magnitudes have been de-reddened using this procedure.

A multiband catalog of unique objects was assembled by performing a 1'' match for all objects detected in each of the individual exposures following the procedure

<sup>&</sup>lt;sup>1</sup> We note that the z-band data is not used in this analysis.

<sup>&</sup>lt;sup>2</sup> An update to the DECam standard bandpasses changed these coefficients by  $< 1 \mod 10^{10}$  mmag for DES DR1 (DES Collaboration 2018).

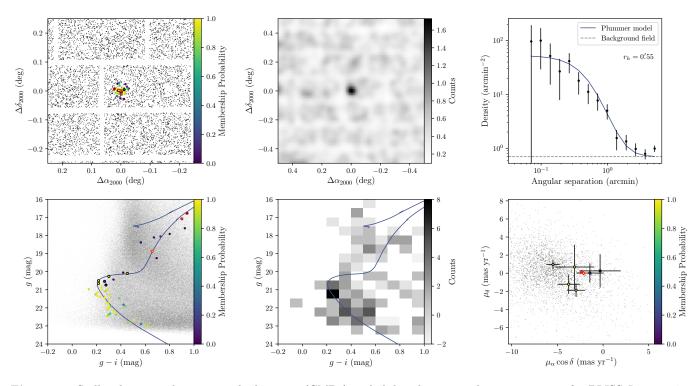


Figure 1. Stellar density, color-magnitude diagrams (CMDs), radial distribution, and proper motions for BLISS J0321+0438 (BLISS 1). Stars with g < 24.5 mag are colored by their best-fit ugali membership probability, p (Section 4); objects with p < 5% are shown in gray. Top left: spatial distribution of stars passing the isochrone filter. Top center: binned spatial distribution of stars passing the isochrone filter, smoothed by a Gaussian kernel with  $\sigma = 2'.2$ . Top right: radial distribution of isochrone-filtered stars with respect to the centroid of BLISS J0321+0438 (BLISS 1). The blue curve corresponds to the best-fit Plummer model, assuming spherical symmetry, with  $r_h = 0'.55$ . The dashed gray line represents the background field density. Bottom left: the CMD of stars within one half-light radius of the centroid; the blue curve corresponds to the best-fit isochrone. The distribution of background stars in the surrounding region is shown in gray. Bottom center: background-subtracted Hess diagram for stars within  $3r_h$  of the centroid of BLISS J0321+0438 (BLISS 1). The background is estimated from a concentric annulus with  $5r_h < r < 5.8r_h$ . The best-fit isochrone is overplotted in blue. Bottom right: Gaia proper motions for stars cross-matched with BLISS (Section 2). Color represents the ugali membership probability derived from the BLISS data. The proper motions of field stars are shown in gray.

described in Drlica-Wagner et al. (2015). In the region surrounding BLISS J0321+0438 (BLISS 1), the median  $10\sigma$  limiting depth of the BLISS catalog is  $g \sim 23.0$  mag and  $i \sim 21.8$  mag. We selected stellar objects based on the SPREAD\_MODEL quantity: |SPREAD\_MODEL\_G| < 0.003 + SPREADERR\_MODEL\_G. This selection has been shown to yield a stellar completeness of  $\sim 90\%$  to a magnitude of  $g \sim 23$  mag (Drlica-Wagner et al. 2015).

Our search for resolved stellar systems in the BLISS data uses g- and r-band photometry. However, BLISS J0321+0438 (BLISS 1) was identified in a region where the BLISS r-band data did not provide full coverage at consistent depth, leading us to use i instead of r for parameter fitting (i.e., in Section 4 and Figure 1). The i band is slightly shallower than the r band, but we gain full coverage in the region surrounding BLISS J0321+0438 (BLISS 1), allowing us to better estimate the distribution of field stars.

For our proper motion analysis, we spatially crossmatch stars in the BLISS catalog to objects in *Gaia* DR2 (Gaia Collaboration et al. 2018) using a matching radius of 0".5. We remove Milky Way foreground stars using a parallax cut of  $\varpi - 3\sigma_{\varpi} > 0$  (Pace & Li 2019). Defining  $u = (\texttt{astrometric_chi2_al}/(\texttt{astrometrc_n_good_obs_al} - 5))^{1/2}$ , we remove stars with bad astrometric fits of  $u > 1.2 \times \max\{1, \exp(-0.2(G-19.5))\}$  (Lindegren et al. 2018; Pace & Li 2019). We note that the cross-match with *Gaia* and the subsequent cuts based on *Gaia*-measured quantities are only applied when deriving the proper motion of BLISS J0321+0438 (BLISS 1) in Section 4.2.

# 3. SATELLITE SEARCH

We perform a matched-filter search for spatial overdensities of old, metal-poor stars in the BLISS data by applying an algorithm inspired by the binned stellar density map procedure described in Section 3.1 of Bechtol

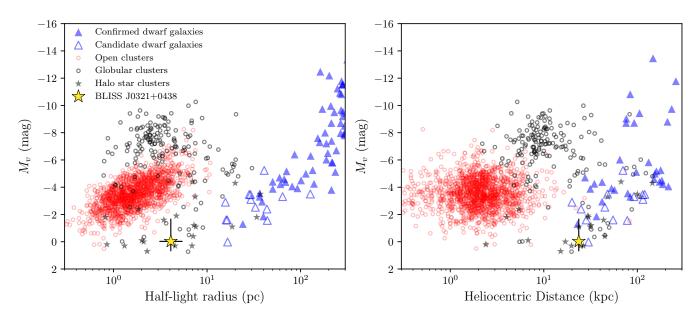


Figure 2. Physical size vs. absolute magnitude (left), and heliocentric distance vs. absolute magnitude (right) for resolved stellar systems in and around the Milky Way. Milky Way globular clusters are shown as black circles (Harris 1996), Milky Way open clusters are shown as red circles (Kharchenko et al. 2013), and recently discovered faint halo star clusters are shown as black stars. Local Group dwarf galaxies are shown as solid blue triangles, while candidate Milky Way satellite galaxies without firm classification are shown as open blue triangles (Torrealba et al. 2018, and references therein).

et al. (2015). We partition the sky into HEALPix pixels of nside=32 ( $\sim 3.4 \text{ deg}^2$ ) (Górski et al. 2005). Iterating through all HEALPix pixels, we select BLISS stellar catalogs in each HEALPix pixel and its eight nearest-neighbor HEALPix pixels. We apply quality cuts requiring that objects be detected in both q and r bands and are brighter than  $q = 24.5 \,\mathrm{mag}$  (WAVG\_MAG\_PSF\_G < 24.5). We filter the stellar catalogs according to a template PARSEC isochrone (Bressan et al. 2012) with age  $\tau = 12$  Gyr and metallicity Z = 0.0001. We scan this isochrone over a range of distance moduli from  $16 \le m - M \le 24.5$  in steps of 0.5 mag. At each distance modulus step, we select stars consistent with the template isochrone by requiring the color difference between each star and the template isochrone to be  $\Delta(g-r) < \sqrt{0.1^2 + \sigma_q^2 + \sigma_r^2},$ where  $\sigma_a$  and  $\sigma_r$  are the statistical uncertainties on the g- and r-band magnitudes, respectively. For each of these isochrone filters, we compute the characteristic density of the data in the region of interest and convolve the stellar field with a Gaussian kernel of 2' to find peaks relative to the mean field density of the HEALPix pixel. For each peak, we compute the characteristic local density in an annulus around the peak, fitting an aperture that yields the highest Poisson significance relative to the background. To fit these apertures, we vary the radius of an annulus about each peak, and compute the Poisson significance of objects inside, with respect to the expected model number from the local characteristic

density. We remove redundant peaks (i.e., spatially coincident peaks at different distance moduli) and compile a candidate list.

We make sets of diagnostic plots for all candidates with Poisson significance  $>5.5\sigma$  and examine each by eye. We compare this list of candidates against previously reported systems to identify new and unique objects. BLISS J0321+0438 (BLISS 1) is detected with a Poisson significance of  $>14\sigma$  and is the first significant candidate discovered in this search .

## 4. RESULTS

After identifying BLISS J0321+0438 (BLISS 1) as a statistically significant overdensity, we proceed to perform fits to the morphological, isochrone, and proper motion parameters of this system. We describe these fits in Section 4.1 and Section 4.2, and we present the results in Figure 1 and Table 1.

#### 4.1. Morphological and Isochrone Parameters

We fit the morphological and isochrone parameters of BLISS J0321+0438 (BLISS 1) using the maximum likelihood formulation implemented in ugali (Bechtol et al. 2015; Drlica-Wagner et al. 2015). We model the spatial distribution of stars with a Plummer profile and the CMD with a synthetic isochrone from Bressan et al. (2012). We simultaneously fit the longitude, latitude, extension, ellipticity, and position angle of the Plummer profile, and the age, metallicity, and distance mod-

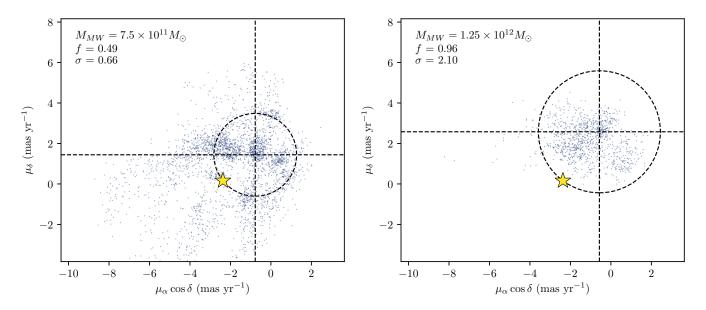


Figure 3. Proper motion distribution of simulated LMC satellite particles within 10 kpc of BLISS J0321+0438 (BLISS 1) from Jethwa et al. (2016). The proper motion of BLISS J0321+0438 (BLISS 1) is represented as a yellow star (uncertainty in the proper motion is dwarfed by the scale of the axes). The dashed lines indicate the mode of the simulated satellite distribution, while the dashed circle encloses points that are closer to the mode than is BLISS J0321+0438 (BLISS 1). The left panel assumes  $M_{\rm MW} = 7.5 \times 10^{11} \,\mathrm{M_{\odot}}$ , while the right panel assumes  $M_{\rm MW} = 1.25 \times 10^{12} \,\mathrm{M_{\odot}}$ . In both cases the LMC mass is set to  $M_{\rm LMC} = 2 \times 10^{11} \,\mathrm{M_{\odot}}$ .

ulus of the isochrone. We derive the posterior probability distribution using an affine invariant Markov Chain Monte Carlo (MCMC) ensemble sampler (i.e., emcee; Foreman-Mackey et al. 2013). The resulting best-fit parameters are shown in Table 1. Three-dimensional physical separations between BLISS J0321+0438 (BLISS 1) and the Galactic Center, LMC, and SMC are reported in Table 2. BLISS J0321+0438 (BLISS 1) is significantly detected in our likelihood analysis with a test statistic of TS = 206.7, corresponding to a Gaussian significance of 14.4 $\sigma$ . We find that BLISS J0321+0438 (BLISS 1) is an old ( $\tau = 9.2 \,\text{Gyr}$ ), compact ( $r_h = 0.58$ ) stellar system with a higher average systemic metallicity (Z = 0.0006) than most ultra-faint dwarf galaxies (McConnachie 2012, 2015 edition). In the left panels of Figure 1, we plot the spatial (top) and colormagnitude (bottom) distributions of stars in the region surrounding BLISS J0321+0438 (BLISS 1). Stars are colored according to their membership probability, as determined by the likelihood fit (stars with p < 5%are colored gray). The center panels further support the reality of this system by showing the binned spatial distribution of objects passing the isochrone filter of  $\Delta(g-i) < \sqrt{0.1^2 + \sigma_q^2 + \sigma_i^2}$ , where  $\sigma_g$  and  $\sigma_i$  are the statistical uncertainties on the q- and i-band magnitudes (top), and the background-subtracted Hess diagram of objects within  $3r_h$  of the best-fit centroid (bottom). The top right panel shows the radial distribution of objects

passing the isochrone filter with respect to the centroid of BLISS J0321+0438 (BLISS 1); the distribution is consistent with what we expect from the top left and top center panels and is well-modeled by a Plummer profile.

The physical parameters of BLISS J0321+0438 (BLISS 1) place it in a somewhat ambiguous region of parameter space. It is fainter than most classical globular clusters, more distant than most known open clusters, and more compact than ultra-faint satellite galaxies. As such, BLISS J0321+0438 (BLISS 1) appears to belong to a poorly defined group of old, metal-poor systems that resemble globular clusters, but are fainter than conventional globular clusters (Harris 1996, 2010 edition). Based on these properties, we tentatively classify BLISS J0321+0438 (BLISS 1) as an ultra-faint halo star cluster rather than an ultra-faint dwarf galaxy. Spectroscopy is necessary to confirm this classification through systemic velocity and metallicity dispersion measurements.

# 4.2. Proper Motion

We cross-match BLISS data with *Gaia* to search for correlated proper motion in the stars identified as highprobability members of BLISS J0321+0438 (BLISS 1). Because *Gaia* has a limiting magnitude of  $g \approx 21$  mag (Gaia Collaboration et al. 2018), we are only sensitive to the proper motions of the brighter members of BLISS J0321+0438 (BLISS 1) when cross-matching. We estimate the proper motion of BLISS J0321+0438 (BLISS 1) by applying the Gaussian mixture model analysis described in Section 2.2 of Pace & Li (2019) to all cross-matched stars. Briefly, the mixture model separates the likelihoods of the satellite and the Milky Way stars, decomposing each into a product of spatial and proper-motion likelihoods. Stars that are closer to the centroid of BLISS J0321+0438 (BLISS 1) are weighted more heavily by assuming the best-fit projected Plummer profile. This analysis yields a proper motion for BLISS J0321+0438 (BLISS 1) of  $(\mu_{\alpha} \cos \delta, \mu_{\delta}) = (-2.37^{+0.06}_{-0.06}, 0.16^{+0.04}_{-0.04}) \text{ mas yr}^{-1}$ .

The brightest red giant branch (RGB) stars are precisely measured by Gaia, and we find that their proper motions are tightly clustered (red points in the lower right panel of Figure 1). To cross-check the results of the more sophisticated mixture model, we use a simple MCMC to determine the average proper motion, including correlated uncertainties, of just the three candidate RGB members of BLISS J0321+0438 (BLISS 1; circled red in Figure 1). Doing this, we find  $(\mu_{\alpha} \cos \delta, \mu_{\delta}) =$  $(-2.36^{+0.06}_{-0.06}, 0.17^{+0.04}_{-0.05})$  mas yr<sup>-1</sup>. This simple crosscheck is in good agreement with the more comprehensive mixture model analysis, and we quote the mixture model result as our primary proper motion measurement. The correlated proper motions of the brightest likely-member stars lends confidence to the claim that BLISS J0321+0438 (BLISS 1) is a real satellite system.

### 5. DISCUSSION

BLISS J0321+0438 (BLISS 1) joins the rapidly growing list of ultra-faint halo star clusters discovered in recent years with the advent of DES, Pan-STARRS, *Gaia*, and other wide-area surveys. In Figure 2 we compare BLISS J0321+0438 (BLISS 1) to known satellite galaxies, globular clusters, and open clusters in the space of absolute magnitude versus physical halflight radius, and absolute magnitude versus heliocentric distance.<sup>3</sup> BLISS J0321+0438 (BLISS 1) is significantly fainter than classical globular clusters (Harris 1996, 2010 edition), more distant than most open clusters (Kharchenko et al. 2013), and more compact than recently discovered ultra-faint dwarf galaxies (e.g., Torrealba et al. 2018, and references therein). The size and luminosity of BLISS J0321+0438 (BLISS 1) make it similar to recently discovered faint halo clusters, such as Koposov 1 and 2 (Koposov et al. 2007), Kim 1 (Kim et al. 2015), Segue 3 (Fadely et al. 2011), Muñoz 1 (Muñoz et al. 2012), Kim 3 (Kim et al. 2016), and the nine objects discovered by Torrealba et al. (2019). These objects populate the "valley of ambiguity" (Gilmore et al. 2007) between compact star clusters and extended dwarf galaxies.

BLISS J0321+0438 (BLISS 1) resides in a region of the sky where the gravitational influence of the LMC is non-negligible. While BLISS J0321+0438 (BLISS 1) is currently located 40.5 kpc (53°.5 in projection) from the LMC, it is natural to consider whether BLISS J0321+0438 (BLISS 1) may have originated with the LMC before being tidally captured by the Milky Way during accretion of the LMC. We test this hypothesis by comparing with numerical simulations from Jethwa et al. (2016), which model the evolution of the LMC satellite population during infall. These simulations sample plausible ranges of LMC orbital histories and initial total masses for the Milky Way  $(M_{\rm MW})$ and LMC  $(M_{\rm LMC})$ . We estimate the statistical consistency between the proper motion of BLISS J0321+0438 (BLISS 1) and the simulated distribution of satellites within  $10 \,\mathrm{kpc}$  of its location (Figure 3). We calculate a *p*-value from the fraction of simulated satellites that are farther from the mode of the simulated proper motion distribution than BLISS J0321+0438 (BLISS 1) and convert this *p*-value to a Gaussian significance. We find that the distribution of simulated satellites within 10 kpc of BLISS J0321+0438 (BLISS 1) has a predicted heliocentric proper motion of  $(\mu_{\alpha} \cos \delta, \mu_{\delta}) = (-1.56, 2.61)$ mas yr<sup>-1</sup> for  $M_{\rm MW} = 7.5 \times 10^{11} \,\rm M_{\odot}$  (consistent with Eilers et al. 2019) and  $M_{\rm LMC} = 2 \times 10^{11} \,{\rm M_{\odot}}$  (consistent with Peñarrubia et al. 2016). The proper motion of BLISS J0321+0438 (BLISS 1) has p = 0.35 and is consistent with the simulated proper motion of the LMC debris at the level of  $0.66\sigma$ . For  $M_{\rm MW} = 1.25 \times 10^{12} \,{\rm M_{\odot}}$ (consistent with Watkins et al. 2019), the simulated distribution of satellites has a predicted heliocentric proper motion of  $(\mu_{\alpha} \cos \delta, \mu_{\delta}) = (-1.52, 3.51)$  mas yr<sup>-1</sup>. For this distribution, BLISS J0321+0438 (BLISS 1) has p = 0.03 and is consistent with the proper motion of the simulated satellites at the level of  $2.10\sigma$ .

As a visual cross-check, we convert the solar-reflexcorrected proper motions of BLISS J0321+0438 (BLISS 1) to the Magellanic Stream coordinate system (Nidever et al. 2008) and plot the relative velocity vector, along with similar vectors for several satellites with probable LMC origins (Kallivayalil et al. 2018), in the upper panel of Figure 4. The lower panel of Figure 4 shows the Galactocentric distance versus Magellanic Stream longi-

<sup>&</sup>lt;sup>3</sup> We follow the analysis of Torrealba et al. (2019) to derive values for open clusters in Kharchenko et al. (2013). Half-light radii are estimated as the radius at which the integrated King profile (Eq. 2 from Piskunov et al. 2007) is half the value integrated to the tidal radius. Luminosities are estimated by fitting an isochrone to member stars from the  $1\sigma$  membership probability group described in Piskunov et al. (2007).

tude. The proper motion of BLISS J0321+0438 (BLISS 1) is not preferentially aligned with the on-sky distribution of simulated LMC debris, nor is it aligned with the velocities of satellites with probable LMC origins. It is possible that BLISS J0321+0438 (BLISS 1) was instead accreted with another satellite galaxy progenitor that has already been tidally disrupted by the Milky Way. It is also possible that BLISS J0321+0438 (BLISS 1) has a common origin with other Milky Way open or globular clusters, and that it is merely an outlier in distance and luminosity.

The rapidly growing catalog of faint outer-halo star clusters (e.g., Fadely et al. 2011; Muñoz et al. 2012; Balbinot et al. 2013; Belokurov et al. 2014; Laevens et al. 2014, 2015; Kim et al. 2015, 2016; Luque et al. 2016, 2017, 2018; Koposov et al. 2017; Torrealba et al. 2019), emphasizes the incompleteness of current surveys. As deep, homogeneous sky coverage improves (i.e., with the Large Synoptic Survey Telescope (LSST)), it is likely that a much larger number of similar faint, small systems will be discovered. Characterizing these faint objects will become increasingly important for understanding the formation and origins of resolved stellar systems in the Milky Way halo.

## 6. ACKNOWLEDGMENTS

We thank Gabriel Torrealba for sharing the table of open star clusters with estimated parameters. S.M. is supported by the University of Chicago Provost's Scholar Award. This project is partially supported by the NASA Fermi Guest Investigator Program Cycle 9 No. 91201.

This project used data obtained with the Dark Energy Camera (DECam), which was constructed by the Dark Energy Survey (DES) collaboration. Funding for the DES Projects has been provided by the DOE and NSF (USA), MISE (Spain), STFC (UK), HEFCE (UK), NCSA (UIUC), KICP (U. Chicago), CCAPP (Ohio State), MIFPA (Texas A&M University), CNPQ, FAPERJ, FINEP (Brazil), MINECO (Spain), DFG (Germany), and the collaborating institutions in the Dark Energy Survey, which are Argonne Lab, UC Santa Cruz, University of Cambridge, CIEMAT-Madrid, University of Chicago, University College London, DES-Brazil Consortium, University of Edinburgh, ETH Zürich, Fermilab, University of Illinois, ICE (IEEC-CSIC), IFAE Barcelona, Lawrence Berkeley Lab, LMU München, and the associated Excellence Cluster Universe, University of Michigan, NOAO, University of Nottingham, Ohio State University, OzDES Membership Consortium University of Pennsylvania, University

**Table 1.** Observed and derived properties of BLISS J0321+0438 (BLISS 1).

$\begin{array}{c c c c c c c c c c c c c c c c c c c $			
$ \begin{array}{c ccccccccccccccccccccccccccccccccccc$	Parameter	Value	Units
$ \begin{array}{c ccccccccccccccccccccccccccccccccccc$	$\alpha_{2000}$	$177.510^{+0.003}_{-0.003}$	degree
$ \begin{array}{ccccccc} r_h & 0.58 \substack{+0.19 \\ -0.14} & \operatorname{arcmin} \\ r_{1/2} & 4.1 \substack{+1 \\ -1} & \mathrm{pc} \\ \epsilon & 0.06 & \dots \\ \mathbf{P.A.} & 101 \substack{+74 \\ -56} & \mathrm{degree} \\ m-M & 16.87 \substack{+0.17 \\ -0.09 \\ \pm 0.16} & \mathrm{cm} \\ \mathbf{D}_{\odot} & 23.7 +1.9 \\ -1.0 \\ -7 \\ 9.2 \substack{+1.6 \\ -0.08 \\ -1.0 \\ -0.8 \\ -1.0 \\ -0.08 \\ -1.0 \\ -0.01$	$\delta_{2000}$	$-41.772^{+0.002}_{-0.002}$	degree
$\begin{array}{ccccccc} r_{1/2} & 4.1^{+1}_{-1} & \mathrm{pc} \\ \epsilon & 0.06 & \dots \\ \mathrm{P.A.} & 101^{+74}_{-56} & \mathrm{degree} \\ m-M & 16.87^{+0.17}_{-0.09} \pm 0.1^{\mathrm{a}} & \dots \\ D_{\odot} & 23.7^{+1.9}_{-1.0} & \mathrm{kpc} \\ \tau & 9.2^{+1.6}_{-0.8} & \mathrm{Gyr} \\ \Sigma p_i & 58^{+16}_{-14} & \dots \\ \mathrm{TS} & 206.713 & \dots \\ \hline \mu_{\alpha} \cos \delta & -2.37^{+0.06}_{-0.04} & \mathrm{mas} \ \mathrm{yr}^{-1} \\ \mu_{\delta} & 0.16^{+0.04}_{-0.04} & \mathrm{mas} \ \mathrm{yr}^{-1} \\ \hline M_V & 0.0^{+1.7\mathrm{b}}_{-3.9} & \mathrm{mag} \\ M_{\star} & 143^{+34}_{-3.9} & \mathrm{M}_{\odot} \end{array}$	$a_h$		arcmin
$ \begin{array}{cccccccccccccccccccccccccccccccccccc$	$r_h$		arcmin
$\begin{array}{ccccccc} {\rm P.A.} & 101^{+74}_{-56} & {\rm degree} \\ \hline m-M & 16.87^{+0.17}_{-0.09}\pm 0.1^{\rm a} & \dots \\ D_{\odot} & 23.7^{+1.9}_{-1.0} & {\rm kpc} \\ \hline \tau & 9.2^{+1.6}_{-0.8} & {\rm Gyr} \\ \hline \Sigma p_i & 58^{+16}_{-14} & \dots \\ {\rm TS} & 206.713 & \dots \\ \hline \mu_{\alpha}\cos\delta & -2.37^{+0.06}_{-0.04} & {\rm mas\ yr^{-1}} \\ \hline \mu_{\delta} & 0.16^{+0.04}_{-0.04} & {\rm mas\ yr^{-1}} \\ \hline M_V & 0.0^{+1.7\rm b}_{-0.7} & {\rm mag} \\ M_{\star} & 143^{+34}_{-39} & {\rm M}_{\odot} \end{array}$	$r_{1/2}$	$4.1^{+1}_{-1}$	$\mathbf{pc}$
$ \begin{array}{cccccccccccccccccccccccccccccccccccc$	$\epsilon$	0.06	
$\begin{array}{cccccc} D_{\odot} & 23.7^{+1.9}_{-1.0} & \mathrm{kpc} \\ \tau & 9.2^{+1.6}_{-0.8} & \mathrm{Gyr} \\ \Sigma p_i & 58^{+16}_{-14} & \dots \\ \mathrm{TS} & 206.713 & \dots \\ \hline \mu_{\alpha}\cos\delta & -2.37^{+0.06}_{-0.04} & \mathrm{mas} \ \mathrm{yr}^{-1} \\ \mu_{\delta} & 0.16^{+0.04}_{-0.04} & \mathrm{mas} \ \mathrm{yr}^{-1} \\ \hline M_V & 0.0^{+1.7\mathrm{b}}_{-0.7} & \mathrm{mag} \\ M_{\star} & 143^{+34}_{-39} & \mathrm{M}_{\odot} \end{array}$	P.A.		degree
$ \begin{array}{ccccc} \tau & 9.2^{+1.6}_{-0.8} & \text{Gyr} \\ \sum p_i & 58^{+16}_{-14} & \dots \\ \text{TS} & 206.713 & \dots \\ \hline \mu_{\alpha}\cos\delta & -2.37^{+0.06}_{-0.04} & \max  \text{yr}^{-1} \\ \mu_{\delta} & 0.16^{+0.04}_{-0.04} & \max  \text{yr}^{-1} \\ \hline M_V & 0.0^{+1.7}_{-0.7} & \max \\ M_{\star} & 143^{+34}_{-39} & \text{M}_{\odot} \end{array} $	m - M	$16.87^{+0.17}_{-0.09} \pm 0.1^{\mathrm{a}}$	
$ \begin{array}{c cccc} \sum p_i & 58^{+16}_{-14} & \dots \\ \hline \mathrm{TS} & 206.713 & \dots \\ \hline \mu_{\alpha}\cos\delta & -2.37^{+0.06}_{-0.04} & \mathrm{mas}\ \mathrm{yr}^{-1} \\ \hline \mu_{\delta} & 0.16^{+0.04}_{-0.04} & \mathrm{mag} \\ \hline M_V & 0.0^{+1.7\mathrm{b}}_{-0.7} & \mathrm{mag} \\ M_{\star} & 143^{+34}_{-39} & \mathrm{M}_{\odot} \end{array} $	$D_{\odot}$		kpc
$\begin{tabular}{ c c c c c c c c c c c } \hline TS & 206.713 & \dots \\ \hline $\mu_{\alpha}\cos\delta$ & $-2.37^{+0.06}_{-0.06}$ & $mas yr^{-1}$ \\ \hline $\mu_{\delta}$ & $0.16^{+0.04}_{-0.04}$ & $mas yr^{-1}$ \\ \hline $M_V$ & $0.0^{+1.7b}_{-0.7}$ & $mag$ \\ \hline $M_{\star}$ & $143^{+34}_{-39}$ & $M_{\odot}$ \\ \hline \end{tabular}$	au		Gyr
$\begin{array}{c cccc} \mu_{\alpha}\cos\delta & -2.37^{+0.06}_{-0.06} & \max \ \mathrm{yr}^{-1} \\ \mu_{\delta} & 0.16^{+0.04}_{-0.04} & \max \ \mathrm{yr}^{-1} \\ \hline \\ M_{V} & 0.0^{+1.7}_{-0.7} & \max \\ M_{\star} & 143^{+34}_{-39} & \mathrm{M}_{\odot} \end{array}$	$\sum p_i$	$58^{+16}_{-14}$	
$\begin{tabular}{ c c c c c c } \hline $\mu_{\delta}$ & $0.16^{+0.04}_{-0.04}$ & $\rm mas~yr^{-1}$ \\ \hline $M_V$ & $0.0^{+1.7\rm b}_{-0.7}$ & $\rm mag$ \\ \hline $M_{\star}$ & $143^{+34}_{-39}$ & $\rm M_{\odot}$ \\ \hline \end{tabular}$	TS	206.713	
$ \begin{array}{ccc} M_V & 0.0^{+1.7\mathrm{b}}_{-0.7} & \mathrm{mag} \\ M_{\star} & 143^{+34}_{-39} & \mathrm{M}_{\odot} \end{array} $	$\mu_{\alpha}\cos\delta$	$-2.37\substack{+0.06\\-0.06}$	${ m mas \ yr^{-1}}$
$M_{\star}$ 143 <sup>+34</sup> <sub>-39</sub> M <sub>☉</sub>	$\mu_{\delta}$	$0.16\substack{+0.04 \\ -0.04}$	$mas yr^{-1}$
$M_{\star}$ 143 <sup>+34</sup> <sub>-39</sub> M <sub>☉</sub>	$M_V$	$0.0^{+1.7}_{-0.7}$ b	mag
$\mu$ 26.1 mag arcsec <sup>-2</sup>	$M_{\star}$		${ m M}_{\odot}$
,	$\mu$	26.1	$mag arcsec^{-2}$
[Fe/H] -1.4 dex	[Fe/H]	-1.4	dex
$E(B-V) \qquad 0.12 \qquad \dots$	E(B-V)	0.12	

- NOTE—Uncertainties were derived from the highest density interval containing the peak and 90% of the marginalized posterior distribution.
- $^a$  We assume a systematic uncertainty of  $\pm 0.1$  associated with isochrone modeling.
- $^{b}$  The uncertainty in  $M_{V}$  was calculated following Martin et al. (2008) and does not include uncertainty in the distance.

Table 2.Derived physical separation ofBLISS J0321+0438 (BLISS 1).

Parameter	Value	Units
$D_{\rm GC}$	22.3	$_{\rm kpc}$
$D_{\rm LMC}$	40.5	kpc
$D_{\rm SMC}$	56.1	kpc

NOTE—Three-dimensional physical separation between BLISS J0321+0438 (BLISS 1) and the Galactic Center, LMC, and SMC.

of Portsmouth, SLAC National Lab, Stanford University, University of Sussex, and Texas A&M University.

This work has made use of data from the European Space Agency (ESA) mission *Gaia* (https://www.cosmos.esa.int/gaia), processed by the *Gaia* Data Processing and Analysis Consortium (DPAC, https://www.cosmos.esa.int/web/gaia/dpac/consortium). Funding for the DPAC has been provided by national institu-

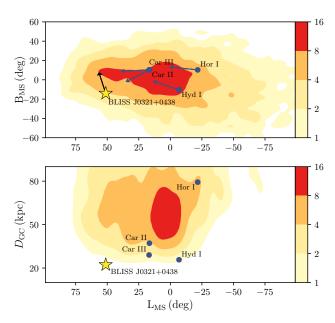


Figure 4. Normalized relative density of simulated LMC satellites from Jethwa et al. (2016). BLISS J0321+0438 (BLISS 1) is shown as a yellow star, and the four satellites of likely LMC origin (Hor I, Car II, Car III, and Hyd I; Kallivayalil et al. 2018) are shown as blue dots. The color scale corresponds to the normalized relative density of LMC satellites in arbitrary units. Upper: spatial position of BLISS J0321+0438 (BLISS 1) and the simulated LMC tidal debris. Arrows indicate the solar-reflex-corrected proper motions of BLISS J0321+0438 (BLISS 1) and the four satellites with likely LMC origins (no physical meaning is attributed to the magnitudes of these arrows). Note that Car II and Car III are nearly coincident but have different velocity vectors. Lower: Galactocentric distance vs. Magellanic Stream longitude. BLISS J0321+0438 (BLISS 1) is closer to the Galactic center than most of the simulated LMC tidal debris. In comparison, the four satellites with likely LMC origins are more consistent with the simulated distribution.

tions, in particular the institutions participating in the Gaia Multilateral Agreement.

Based on observations at Cerro Tololo Inter-American Observatory, National Optical Astronomy Observatory (2017A-0260; PI: Soares-Santos), which is operated by the Association of Universities for Research in Astronomy (AURA) under a cooperative agreement with the National Science Foundation.

This manuscript has been authored by Fermi Research Alliance, LLC under contract No. DE-AC02-07CH11359 with the U.S. Department of Energy, Office of Science, Office of High Energy Physics. The United States Government retains and the publisher, by accepting the article for publication, acknowledges that the United States Government retains a non-exclusive, paid-up, irrevocable, world-wide license to publish or reproduce the published form of this manuscript, or allow others to do so, for United States Government purposes.

# Facility: Blanco, Gaia.

Software: Matplotlib (Hunter 2007), numpy (Van Der Walt et al. 2011), scipy (Jones et al. 2001), astropy (Astropy Collaboration et al. 2013), HEALPix (Górski et al. 2005),<sup>4</sup> healpy,<sup>5</sup> fitsio,<sup>6</sup> emcee (Foreman-Mackey et al. 2013), ugali (Bechtol et al. 2015).<sup>7</sup>

#### REFERENCES

Astropy Collaboration, Robitaille, T. P., Tollerud, E. J.,

et al. 2013, A&A, 558, A33

Balbinot, E., Santiago, B. X., da Costa, L., et al. 2013,

ApJ, 767, 101.

http://stacks.iop.org/0004-637X/767/i=2/a=101

Bechtol, K., Drlica-Wagner, A., Balbinot, E., et al. 2015,

ApJ, 807, 50

- <sup>4</sup> http://healpix.sourceforge.net
- <sup>5</sup> https://github.com/healpy/healpy
- <sup>6</sup> https://github.com/esheldon/fitsio
- <sup>7</sup> https://github.com/DarkEnergySurvey/ugali

- Belokurov, V., Irwin, M. J., Koposov, S. E., et al. 2014, MNRAS, 441, 2124
- Bertin, E. 2006, in Astronomical Society of the Pacific Conference Series, Vol. 351, Astronomical Data Analysis Software and Systems XV, ed. C. Gabriel, C. Arviset, D. Ponz, & S. Enrique, 112
- Bertin, E. 2011, in Astronomical Society of the Pacific Conference Series, Vol. 442, Astronomical Data Analysis Software and Systems XX, ed. I. N. Evans,
  A. Accomazzi, D. J. Mink, & A. H. Rots, 435
- Bertin, E., & Arnouts, S. 1996, A&AS, 117, 393
- Bianchini, P., Sills, A., & Miholics, M. 2017, Monthly Notices of the Royal Astronomical Society, 471, 1181. https://dx.doi.org/10.1093/mnras/stx1680

- Bressan, A., Marigo, P., Girardi, L., et al. 2012, MNRAS, 427, 127
- Bullock, J. S., & Johnston, K. V. 2005, ApJ, 635, 931

Da Costa, G. S. 2003, in Astronomical Society of the Pacific Conference Series, Vol. 296, New Horizons in Globular Cluster Astronomy, ed. G. Piotto, G. Meylan, S. G. Djorgovski, & M. Riello, 545

- Da Costa, G. S., & Armandroff, T. E. 1995, AJ, 109, 2533
- Deason, A. J., Wetzel, A. R., Garrison-Kimmel, S., & Belokurov, V. 2015, MNRAS, 453, 3568
- DES Collaboration. 2018, ApJS, 239, 18
- Dotter, A., Sarajedini, A., Anderson, J., et al. 2010, ApJ, 708, 698

Drlica-Wagner, A., Bechtol, K., Allam, S., et al. 2016, ApJL, 833, L5

- Drlica-Wagner, A., Bechtol, K., Rykoff, E. S., et al. 2015, ApJ, 813, 109
- Drlica-Wagner, A., Sevilla-Noarbe, I., Rykoff, E. S., et al. 2018, ApJS, 235, 33
- Eilers, A.-C., Hogg, D. W., Rix, H.-W., & Ness, M. 2019, ApJ, 871, 120
- Fadely, R., Willman, B., Geha, M., et al. 2011, AJ, 142, 88
- Flaugher, B., Diehl, H. T., Honscheid, K., et al. 2015, AJ, 150, 150
- Forbes, D. A., & Bridges, T. 2010, Monthly Notices of the Royal Astronomical Society, 404, 1203.

http://dx.doi.org/10.1111/j.1365-2966.2010.16373.x

- Foreman-Mackey, D., Hogg, D. W., Lang, D., & Goodman, J. 2013, PASP, 125, 306
- Gaia Collaboration, Brown, A. G. A., Vallenari, A., et al. 2018, A&A, 616, A1
- Gilmore, G., Wilkinson, M. I., Wyse, R. F. G., et al. 2007, ApJ, 663, 948
- Gnedin, O. Y., & Ostriker, J. P. 1997, ApJ, 474, 223
- Górski, K. M., Hivon, E., Banday, A. J., et al. 2005, ApJ, 622, 759
- Harris, W. E. 1996, AJ, 112, 1487
- Henden, A., & Munari, U. 2014, Contributions of the Astronomical Observatory Skalnate Pleso, 43, 518
- Hunter, J. D. 2007, Computing In Science & Engineering, 9, 90
- Jethwa, P., Erkal, D., & Belokurov, V. 2016, MNRAS, 461, 2212
- Johnson, J. A., Bolte, M., Stetson, P. B., Hesser, J. E., & Somerville, R. S. 1999, ApJ, 527, 199
- Jones, E., Oliphant, T., Peterson, P., et al. 2001, SciPy: Open source scientific tools for Python, , . http://www.scipy.org/
- Kallivayalil, N., Sales, L., Zivick, P., et al. 2018, ApJ, 867, 19

- Keller, S. C., Mackey, D., & Costa, G. S. D. 2011, The Astrophysical Journal, 744, 57. https: //doi.org/10.1088%2F0004-637x%2F744%2F1%2F57
- Kharchenko, N. V., Piskunov, A. E., Schilbach, E., et al. 2013, A&A, 558, A53
- Kim, D., Jerjen, H., Mackey, D., Da Costa, G. S., & Milone, A. P. 2016, ApJ, 820, 119
- Kim, D., Jerjen, H., Milone, A. P., Mackey, D., & Da Costa, G. S. 2015, ApJ, 803, 63
- Koposov, S., de Jong, J. T. A., Belokurov, V., et al. 2007, ApJ, 669, 337
- Koposov, S. E., Belokurov, V., & Torrealba, G. 2017, MNRAS, 470, 2702
- Koposov, S. E., Belokurov, V., Torrealba, G., & Evans, N. W. 2015, ApJ, 805, 130
- Laevens, B. P. M., Martin, N. F., Sesar, B., et al. 2014, ApJL, 786, L3
- Laevens, B. P. M., Martin, N. F., Bernard, E. J., et al. 2015, ApJ, 813, 44
- Leaman, R., VandenBerg, D. A., & Mendel, J. T. 2013, MNRAS, 436, 122
- Lindegren, L., Hernández, J., Bombrun, A., et al. 2018, A&A, 616, A2
- Luque, E., Pieres, A., Santiago, B., Yanny, B., et al. 2017, MNRAS, 468, 97
- Luque, E., Queiroz, A., Santiago, B., Pieres, A., et al. 2016, MNRAS, 458, 603
- Luque, E., Santiago, B., Pieres, A., Marshall, J. L., et al. 2018, MNRAS, 478, 2006
- Mackey, A. D., & Gilmore, G. F. 2004, MNRAS, 355, 504
- Mackey, A. D., Huxor, A. P., Ferguson, A. M. N., et al. 2010, ApJ, 717, L11
- Marín-Franch, A., Aparicio, A., Piotto, G., et al. 2009, ApJ, 694, 1498
- Martin, N. F., de Jong, J. T. A., & Rix, H.-W. 2008, ApJ, 684, 1075
- Massari, D., Posti, L., Helmi, A., Fiorentino, G., & Tolstoy, E. 2017, A&A, 598, L9
- McConnachie, A. W. 2012, AJ, 144, 4
- Morganson, E., Gruendl, R. A., Menanteau, F., et al. 2018, PASP, 130, 074501
- Muñoz, R. R., Geha, M., Côté, P., et al. 2012, ApJL, 753, L15
- Nidever, D. L., Majewski, S. R., & Butler Burton, W. 2008, ApJ, 679, 432
- Pace, A. B., & Li, T. S. 2019, ApJ, 875, 77

Peñarrubia, J., Gómez, F. A., Besla, G., Erkal, D., & Ma, Y.-Z. 2016, Monthly Notices of the Royal Astronomical Society: Letters, 456, L54.

http://dx.doi.org/10.1093/mnrasl/slv160

10

- Piskunov, A. E., Schilbach, E., Kharchenko, N. V., Röser, S., & Scholz, R.-D. 2007, A&A, 468, 151
- Schlegel, D. J., Finkbeiner, D. P., & Davis, M. 1998, ApJ, 500, 525
- Searle, L., & Zinn, R. 1978, ApJ, 225, 357
- Skrutskie, M. F., Cutri, R. M., Stiening, R., et al. 2006, AJ, 131, 1163
- Smith, E. O., Rich, R. M., & Neill, J. D. 1998, AJ, 115, 2369
- Torrealba, G., Belokurov, V., & Koposov, S. E. 2019, MNRAS, 484, 2181

- Torrealba, G., Belokurov, V., Koposov, S. E., et al. 2018, arXiv e-prints, arXiv:1811.04082
- Van Der Walt, S., Colbert, S. C., & Varoquaux, G. 2011, Computing in Science & Engineering, 13, 22
- Watkins, L. L., van der Marel, R. P., Sohn, S. T., & Evans, N. W. 2019, ApJ, 873, 118
- Wetzel, A. R., Deason, A. J., & Garrison-Kimmel, S. 2015, ApJ, 807, 49
- Yozin, C., & Bekki, K. 2015, MNRAS, 453, 2302
- Zinn, R. 1993, in Astronomical Society of the Pacific Conference Series, Vol. 48, The Globular Cluster-Galaxy Connection, ed. G. H. Smith & J. P. Brodie, 38