A Neural Multi-Task Learning Framework to Jointly Model Medical Named Entity Recognition and Normalization

Sendong Zhao*, Ting Liu[‡], Sicheng Zhao[†], Fei Wang*

* Weill Cornell Medical College, Cornell University, USA

[†] Department of Electrical Engineering and Computer Sciences, University of California Berkeley, USA
[‡] Research Center for Social Computing and Information Retrieval, Harbin Institute of Technology, China {sez4001,few2001}@med.cornell.edu, schzhao@gmail.com, tliu@ir.hit.edu.cn

Abstract

State-of-the-art studies have demonstrated the superiority of joint modeling over pipeline implementation for medical named entity recognition and normalization due to the mutual benefits between the two processes. To exploit these benefits in a more sophisticated way, we propose a novel deep neural multi-task learning framework with explicit feedback strategies to jointly model recognition and normalization. On one hand, our method benefits from the general representations of both tasks provided by multi-task learning. On the other hand, our method successfully converts hierarchical tasks into a parallel multi-task setting while maintaining the mutual supports between tasks. Both of these aspects improve the model performance. Experimental results demonstrate that our method performs significantly better than state-of-theart approaches on two publicly available medical literature datasets.

Introduction

Due to the large amount of electronically-available medical publications stored in databases such as PubMed, there has been an increasing interest in applying text mining and information extraction to the medical literature. Those techniques can generate tremendous benefits for both medical research and applications. Among the medical literature mining tasks, medical named entity recognition and normalization are the most fundamental tasks.

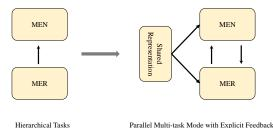
The goal of medical named entity recognition and normalization is to find the boundaries of mentioning from the medical text and map them onto a controlled vocabulary. State-of-the-art studies have demonstrated the superiority of joint modeling of medical named entity recognition and normalization compared to the pipeline implementation due to mutual benefits between them. There are two main limitations of pipeline models: (1) errors from the recognition tagging cascade into normalization errors, and (2) recognition and normalization are mutually useful to each other, but pipeline models cannot utilize these potential benefits. Joint modeling recognition and normalization can naturally alleviate these limitations and achieve better performance. For example, Leaman and Lu (2016) leveraged a joint scoring function for medical named entity recognition and normalization. Lou et al. (2017) proposed a transition-based model to jointly perform medical named entity recognition and normalization, casting the output construction process into an incremental state transition process. However, these existing joint modeling methods (1) rely heavily on handcrafted features and task specific resources thus fail to encode complicated and general features such as characterlevel and semantic-level features; (2) use simplistic ways to jointly model medical named entity recognition and normalization, which cannot provide essential mutual supports between these two.

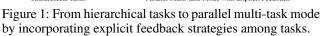
To improve the joint modeling medical named entity recognition and normalization (MER and MEN), we propose a novel deep neural multi-task learning (MTL) framework with two explicit feedback strategies, which can make use of the mutual benefits between recognition and normalization in a more advanced and intelligent way. First, our method benefits from general representations of both tasks provided by multi-task learning, which enjoys a regularization effect (Collobert et al. 2011; Ruder 2017) that leads to more general representations to help both tasks. Specifically, it minimizes over-fitting to any specific tasks, thus makes the learned representations universal across tasks. Second, our method can successfully convert hierarchical tasks into a parallel multi-task setting while maintaining mutual supports between tasks. Although the general concept of deep neural multi-task learning is not new, the innovation of our method is that it incorporates both the feedback strategies from the low-level task to the high-level task and vice versa, as shown in Figure 1. These two feedback strategies exploit the output of entity recognition to improve entity normalization and vice versa. In addition, our method uses Bi-LSTM to boost the sequential modeling of text and CNN to encode clues hidden in character-level features such as Zolmitriptan, Zomig and Zomigon.

We evaluate our models across two corpora (the BioCreative V Chemical Disease Relation (BC5CDR) task corpus (Li et al. 2016) and the NCBI Disease corpus (Doan, Leaman, and Lu 2014)) of medical articles and outperform the state-of-the-art study by up to 4.53% F1 on medical named entity recognition and 5.61% F1 on medical named entity normalization.

Contribution. To make use of the mutual benefits in a more sophisticated way, we propose a novel deep neural multi-

Copyright © 2019, Association for the Advancement of Artificial Intelligence (www.aaai.org). All rights reserved.





task learning framework with explicit feedback strategies to jointly model named medical entity recognition and normalization. This method incorporates both the feedback strategies from the low-level task to the high-level task and vice versa, which makes it possible to convert hierarchical tasks, i.e. MER and MEN, into parallel multi-task mode while maintaining mutual supports between tasks.

Related Work

MER and MEN. Several existing studies typically run a medical named entity recognition model to extract entity names first, then run a medical named entity normalization model to link extracted names to a controlled vocabulary (Doan and Xu 2010; Sahu and Anand 2016). Such decoupled approaches used pipeline models to implement MER and MEN separately, leading to errors cascade and absence of mutual benefits. There has been a line of research on joint modeling MER and MEN, which has demonstrated the superiority over pipeline implementation. For example, semi-CRF has been used for joint entity recognition and disambiguation (Luo et al. 2015). Leaman and Lu (2016) leverage a joint scoring function for MER and MEN. Leaman, Wei, and Lu (2015) developed a chemical named entity recognizer and normalizer created by combining two independent machine learning models in an ensemble. Lou et al. (2017) propose a transition-based model to jointly perform disease named entity recognition and normalization.

Methodology of NER. Traditional approaches to NER include handcrafted features for Maximum Entropy models (Curran and Clark 2003), Conditional Random Fields (McCallum and Li 2003), and Hidden Markov Models (Klein et al. 2003). State-of-the-art neural NER techniques use a combination of pre-trained word embeddings and character embeddings derived from a convolutional neural network (CNN) layer or bidirectional long short-term memory (Bi-LSTM) layer. These features are passed to a Bi-LSTM layer, which may be followed by a CRF layer (Lample et al. 2016; Ma and Hovy 2016; Chiu and Nichols 2016). Strubell et al. (2017) proposed a faster alternative to Bi-LSTMs for NER: Iterated Dilated Convolutional Neural Networks (ID-CNNs), which have better capacity than traditional CNNs for large context and structured prediction.

Neural Multi-Task Learning. Multi-Task Learning is a learning paradigm in machine learning and its aim is to leverage useful information contained in multiple related tasks to help improve the generalization performance of all the tasks. It has been used successfully across many tasks of NLP (Collobert et al. 2011). In the context of deep learning for NLP, the most notable work was proposed by Collobert and Weston (2008), which aims at solving multiple NLP tasks within one framework by sharing common word embeddings. In recent years, the idea of neural deep multi-task learning becomes popular to sequence-to-sequence problems with LSTM (Dong et al. 2015; Luong et al. 2016; Liu et al. 2016; Augenstein and Søgaard 2017). There are also a few studies which make use of multi-task learning for biomedical named entity recognition, such as cross-type biomedical named entity recognition (Wang et al. 2018) and multiple independent tasks modeling with MER involved (Crichton et al. 2017).

Problem Definition

This section gives formal definitions of the two tasks to be investigated: MER and MEN.

Medical Named Entity Recognition

The medical named entity recognition (MER) task is to find the boundaries of mentions from medical text. It differs from general NER in several ways. A large number of synonyms and alternate spellings of an entity cause explosion of word vocabulary sizes and reduce the efficiency of dictionary of medicine. Entities often consist of long sequences of tokens, making harder to detect boundaries exactly. It is very common to refer to entities also by abbreviations, sometimes non-standard and defined inside the text. Polysemy or ambiguity is pronounced: proteins (normally class GENE) are also chemical components and depending on the context occasionally should be classified as class CHEMICAL; tokens that are sometimes of class SPECIES can be part of a longer entity of class DISEASE referring to the disease caused by the organism or the specialization of disease on the patient species. In this work, we follow the setup of the shared subtasks of BioCreative (Wei et al. 2015). Given a sentence s, i.e., a word sequence $w_1, ..., w_n$, each word is annotated with a predicated MER tag (e.g., "B-DISEASE"). Therefore, we consider MER as a sequence-labeling task.

Medical Named Entity Normalization

Medical named entity normalization (MEN) is to map obtained medical named entities into a controlled vocabulary. It is usually considered as a follow-up task of MER because MEN is usually conducted on the output of MER. In other words, MER and MEN are usually considered as hierarchical tasks in previous studies. In this paper, we consider MEN and MER as parallel tasks. MEN takes the same input with MER and have different output, i.e., for each word sequence $w_1, ..., w_n$, MEN outputs a sequence of tags from a different tag set. Therefore, we also consider MEN as a sequencelabeling task with the same input with MER.

MER and MEN are not independent. MER and MEN are essentially hierarchical tasks but their outputs potentially have mutual enhancement effects for each other. Specifically, the output of MER, such as "B-DISEASE", is a clear signal indicating the beginning of a disease entity, making MEN to map the code of a disease. Conversely, the output of MEN, such as "D054549-P" which is a disease code tag, is very helpful to recognize it as a part of a disease named entity.

Our Method

Medical named entity recognition and normalization (MER and MEN) are hierarchical tasks and their outputs potentially have mutual benefits for each other as well. Specifically, the output of MER, such as "B-DISEASE", is a clear signal indicating the beginning of a disease entity, leading to reducing the searching space of MEN and vice versa. Therefore, we propose to incorporate two explicit feedback strategies into multi-task learning framework to model mutual enhancement effects between tasks ¹. In addition, we exploit Bi-LSTM to power the sequential modeling of the text and CNN to encode clues hidden in character-level features such as **Zo**lmitriptan, **Zomig** and **Zomigon**.

Notation. We use $\mathbf{x}_{1:n}$ to denote a sequence of n vectors $\mathbf{x}_1, ..., \mathbf{x}_n$. $F_{\theta}(\cdot)$ is a Bi-LSTM parameterized with parameters θ . We use $F_L(\cdot)$ as a forward LSTM and $F_R(\cdot)$ as a backward LSTM with specific sets of parameters θ_L and θ_R . $MER(w_{1:n}, i)$ is the function to represent medical named entity recognition taking word sequence $w_{1:n}$ and index i as input and output the corresponding named entity tag y_{MER}^i . $MEN(w_{1:n}, i)$ is the function to represent medical named entity normalization taking word sequence $w_{1:n}$ and index i as input and output the corresponding controlled vocabulary tag y^i_{MEN} . We use \circ to denote a vector concatenation operation. U and V are matrices to map the feedback of one task to the other. In this paper, we denote scalars by lowercase letters, such as x; vectors by boldface lowercase letters, such as x; and matrices by boldface uppercase letters, such as X.

CNN for Character-level Representation

Previous studies (Chiu and Nichols 2016) have shown that CNN is an effective approach to extract morphological information (like the prefix or suffix of a word) from characters of words and encode it into neural representations. Figure 2 shows the CNN we use to extract character-level representation of a given word. The CNN is similar to the one in Chiu and Nichols (2016) except that we use only character embeddings as the inputs to CNN, without character type features. A dropout layer is applied before character embeddings are fed into CNN.

Sequence-labeling with Bi-LSTM

The extracted features of each word, including pre-trained word embeddings from Word2Vec and character-level word representation from CNN, are fed into a forward LSTM and a backward LSTM. The output of each network at each time step is decoded by a linear layer and a log-softmax layer into log-probabilities for each tag category. These two vectors are then simply added together to produce the final output.

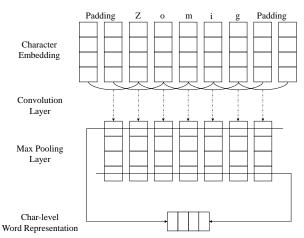


Figure 2: The CNN layer for extracting character-level word representation of word *Zomig* (another name of the DRUG *Zolmitriptan* and *Zomigon*). Dashed arrows indicate a dropout layer applied before character embeddings are fed into CNN.

We view LSTM as a parameterized function $F_{\theta}(\mathbf{x}_{1:n})$ mapping a sequence of n input vectors $\mathbf{x}_{1:n}$, $\mathbf{x}_i \in \mathbb{R}^{d_{in}}$ to output n vectors $\mathbf{h}_{1:n}$, $\mathbf{h}_i \in \mathbb{R}^{d_{out}}$. A Bi-LSTM is composed of two LSTMs, denoted as functions F_L and F_R . One reading the sequence in its regular order, and the other reading it in reverse. Concretely, given a sequence $\mathbf{x}_{1:n}$ and a desired index i, the function $F_{\theta}(\mathbf{x}_{1:n}, i)$ is defined as:

$$\begin{aligned} F_{\theta}(\mathbf{x}_{1:n}, i) &= \mathbf{v}_{i} = \mathbf{h}_{L,i} \circ \mathbf{h}_{R,i} \\ \mathbf{h}_{L,i} &= F_{L}(\mathbf{x}_{1}, \mathbf{x}_{2}, ..., \mathbf{x}_{i}) \\ \mathbf{h}_{R,i} &= F_{R}(\mathbf{x}_{n}, \mathbf{x}_{n-1}, ..., \mathbf{x}_{i}) \end{aligned}$$

The vector $\mathbf{v}_i = F_{\theta}(\mathbf{x}_{1:n}, i)$ is then a representation of the *i*th item in $\mathbf{x}_{1:n}$, taking into account both the entire history $\mathbf{x}_{1:i}$ and the entire future $\mathbf{x}_{i:n}$. Finally, in a deep Bi-LSTM, both F_L and F_R are k-layer LSTMs, and $F_{\theta}^{\ell}(\mathbf{x}_{1:n}, i) = \mathbf{v}_i = \mathbf{h}_{L,i}^{\ell} \circ \mathbf{h}_{R,i}^{\ell}$.

In a sequence tagging task, we are given an input $w_1, ..., w_n$ and need to predict an output $y_1, ..., y_n$, $y_i \in \mathbf{y}_{1:|L|}^i$, where L is a label set of interest; i.e., in a medical named entity recognition task, L is the named entity tag set, and y_i is the named entity tag for word w_i such as "B-DISEASE".

If we take the inputs $\mathbf{x}_{1:n}$ to represent a sequence of sentence words $w_1, ..., w_n$, we can think of $\mathbf{v}_i = F_{\theta}(\mathbf{x}_{1:n}, i)$ as inducing an infinite window around a focus word w_i . We can then use \mathbf{v}_i as an input to a multi-class classification function $f(\mathbf{v}_i)$, to assign a tag \hat{y}_i to each input location *i*. The tagger is greedy: the tagging decisions are independent of each other. Alternatively, we can also feed the output vectors of Bi-LSTM to the CRF layer to jointly decode the best tag sequence. Note that dropout layers are applied on both the input and output vectors of Bi-LSTM.

¹Our code is at GitHub (https://github.com/SendongZhao/Multi-Task-Learning-for-MER-and-MEN).

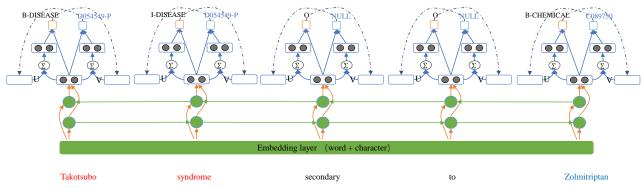


Figure 3: The main architecture of our neural multi-task learning model with two explicit feedback strategies for MER and MEN. The character embedding is computed by CNN in Figure 2. Then the character representation vector is concatenated with the word embedding before feeding into the Bi-LSTM. Dashed arrows from the left to the right is the feedback from MER to MEN. Dashed arrows from the right to the left is the feedback from MEN to MER. Orange arrows indicate dropout layers applied on both the input and output vectors of Bi-LSTM.

For a k-layer Bi-LSTM tagger for MER and MEN we get:

$$\begin{split} MER(w_{1:n}, i) &= y_{MER}^{i} = \arg \max \mathbf{y}_{MER}^{i} \\ &= f_{MER}(\mathbf{v}_{i}^{k}) \\ MEN(w_{1:n}, i) &= y_{MEN}^{i} = \arg \max \mathbf{y}_{MEN}^{i} \\ \mathbf{v}_{i}^{k} &= F_{\theta}^{k}(\mathbf{x}_{1:n}, i) \\ \mathbf{x}_{1:n}^{k} &= E(w_{1}), E(w_{2}), ..., E(w_{n}) \end{split}$$

where E as an embedding function mapping each word in the vocabulary into a d-dimensional vector, \mathbf{y}_{MER}^i is the log-probabilities vector with the length of MER tag space, y_{MER}^i is the output tag of MER, \mathbf{y}_{MEN}^i is the log-probabilities vector with the length of MEN tag space, y_{MEN}^i is the output tag of MEN, and \mathbf{v}_i^k is the output of the *k*th Bi-LSTM layer as defined above. All the parameters are trained separately for MER and MEN because we model MER and MEN as different sequence labeling tasks.

Multi-task Mode with Explicit Feedback Strategies

The dependencies between MER and MEN inspire us to explore their potential mutual benefits. In order to make the most of the mutual benefits between MER and MEN, we propose to feed the above mentioned Bi-LSTM and its variants into multi-task learning framework with two explicit feedback strategies, as shown in Figure 3. This method (1) is able to convert hierarchical tasks into parallel multi-task mode while maintaining mutual supports between tasks; (2) benefits from general representations of both tasks provided by multi-task learning; (3) is effective in determining boundaries of medical named entities through explicit feedback strategies thus improves the performance of both MER and MEN.

We experiment with a multi-task learning architecture based on stacked Bi-LSTM, CNNs and CRF. Multi-task learning can be seen as a way of regularizing model induction by sharing representations with other inductions. We use stacked Bi-LSTM-CNNs-CRF with task supervision from multiple tasks, sharing Bi-LSTM-CNNs layers among the tasks. MER and MEN are hierarchical tasks and their outputs potentially have mutual benefits for each other as well. It means MEN can take MER results as input, while the results of MEN can be also useful for MER. However, MER and MEN can be implemented independently as different sequence tagging tasks. Therefore, we 1) follow the popular strategy of multi-task learning to share representations between MER and MEN; and 2) propose to use mutual feedback between MER and MEN, i.e., the result of MER is fed into the MEN as part of the input and the result of MEN is fed into the MER as part of the input. The multitask learning with two explicit feedback strategies for MER and MEN is defined as:

$$\begin{split} MER(w_{1:n},i) &= y_{MER}^{i} = \arg\max\mathbf{y}_{MER}^{i} \\ &= f_{MER}(\mathbf{v}_{i}^{MER}) \\ MEN(w_{1:n},i) &= y_{MEN}^{i} = \arg\max\mathbf{y}_{MEN}^{i} \\ &= f_{MEN}(\mathbf{v}_{i}^{MEN}) \\ \mathbf{v}_{i}^{MER} &= \mathbf{v}_{i}^{k} \circ (\mathbf{v}_{i}^{k} + \mathbf{y}_{MEN}^{i}\mathbf{U}) \\ \mathbf{v}_{i}^{MEN} &= \mathbf{v}_{i}^{k} \circ (\mathbf{v}_{i}^{k} + \mathbf{y}_{MEN}^{i}\mathbf{U}) \\ \mathbf{v}_{i}^{k} &= F_{\theta}^{k}(\mathbf{x}_{1:n},i) \\ \mathbf{x}_{1:n} &= E(w_{1}), E(w_{2}), ..., E(w_{n}) \end{split}$$

where $f_{MER}(\mathbf{v}_i^{MER})$ is the MER multi-class classification function and $f_{MEN}(\mathbf{v}_i^{MEN})$ the MEN multi-class classification function. \mathbf{v}_i^{MER} is the input of MER multiclass classification function, which combines the output of the shared stacked Bi-LSTM-CNNs and the explicit feedback from MEN. \mathbf{v}_i^{MEN} is the input of MEN multiclass classification function, which combines the output of the shared Bi-LSTM-CNNs and the explicit feedback from MER. U is the matrix to map the feedback from MEN to MER, V maps the feedback from MER to MEN. You can consider $(\mathbf{v}_i^k + \mathbf{y}_{MER}^i \mathbf{V})$ as a modification according to the feedback from MER, which could make \mathbf{v}_i^k a better vector to get the correct label, the same as $\mathbf{v}_i^k + \mathbf{y}_{MEN}^i \mathbf{U}$.

In the multi-task learning setting, we have two prediction tasks over the same input vocabulary space. These two prediction tasks share k-layer Bi-LSTM-CNNs (i.e., hard parameter sharing). Each task has its own output vocabulary (a task-specific tag set), but all of them map the length n input sequence into a length n output tag sequence.

The Multi-task training protocol. We assume to separate training set into T different subsets corresponding to T different tasks. We label T different subsets as $D_1, ..., D_T$, where each D_t contains pairs of input-output sequences $(w_{1:n}, y_{1:n}^t), w_i \in W, y_i^t \in L^t$. The input sets of words W is shared across tasks, but the output sets (tag set) L^t are task dependent.

At each step in the training process we choose a random task t, followed by a random training instance $(w_{1:n}, y_{1:n}^t) \in$ D_t . We use the tagger of task t to predict the labels \hat{y}_i^t , suffer a loss with respect to the true labels y_i^t and update the output log-probabilities vector \mathbf{y}_i^t of $w_{1:n}$ as well as the model parameters. If we choose MER at the very first step, we take the feedback from MEN as a log-probabilities vector with the initialization of each element having the same value $\frac{1}{|L^t|}$ and vice versa, where $|L^t|$ is the length of the tag set of task t. Notice that a task t (eg. MER and MEN in this paper) is associated with the stacked Bi-LSTM-CNNs. The update for a sample from task t affects the parameters of f_t and the shared k-layer functions $F_{\theta}^1, ..., F_{\theta}^k$, but not the parameters of $f_{t'\neq t}$. This asynchronous training protocol makes it possible to implement our model in distributed way. We tried a synchronized way of training as well but did not lead to any difference in results.

Experiments

Datasets

We evaluate the performance of the MTL models on two corpora: BC5CDR task corpus (Li et al. 2016) and the NCBI Disease corpus (Doan, Leaman, and Lu 2014). The BC5CDR corpus contains 1500 PubMed abstracts, which are equally partitioned into three sections for training, development and test, respectively. A disease mention in each abstract is manually annotated with the concept identifier to which it refers to a controlled vocabulary. The NCBI Disease corpus consists of 793 PubMed abstracts, which are also separated into training (593), development (100) and test (100) subsets. The NCBI Disease corpus is annotated with disease mentions, using concept identifiers from either MeSH or OMIM. Table 1 gives the statistics of the two corpora. Due to the limit of the vocabulary of chemical, we only consider mapping disease mentions to a controlled vocabulary of diseases. To map disease mentions to MeSH/OMIM concepts (IDs), we use the Comparative Toxicogenomics Database (CTD) MEDIC disease vocabulary, which consists of 9700 unique diseases described by more than 67 000 terms (including synonyms).

Pre-trained word embeddings

We initialized the word embedding matrix with four types of publicly available pre-trained word embeddings respectively. The first is Word2Vec 50-dimensional embeddings trained on the PubMed abstracts together with all the full-text articles from PubMed Central (PMC) (Pyysalo et al. 2013). The second is GloVe 100-dimensional embeddings trained on 6 billion words from Wikipedia and web text (Pennington, Socher, and Manning 2014). The third is Senna 50-dimensional embeddings trained on Wikipedia and Reuters RCV-1 corpus (Collobert et al. 2011). The fourth is the randomly initialized 100dimensional embeddings which are uniformly sampled from range $\left[-\sqrt{\frac{3}{dim}}, +\sqrt{\frac{3}{dim}}\right]$, where *dim* is the dimension of embeddings (He et al. 2015).

Evaluation Metrics and Settings

We perform experiments for both medical named entity recognition and medical named entity normalization. We utilize the evaluation kit^2 for evaluating model performances. Metrics measured are concept-level precision, recall and F1.

Our single- and multi-task networks are 3-layer, Bi-LSTM-CNNs with pre-trained word embeddings. For the neural multi-task learning model, we follow the training procedure outlined in Section . We use the word embeddings setup in Section . Character embeddings are initialized with uniform samples from $\left[-\sqrt{\frac{3}{dim}}, +\sqrt{\frac{3}{dim}}\right]$, where we set dim = 30. We follow (Søgaard and Goldberg 2016) in using the same dimension for the hidden layers. We use a dropout rate of 0.5 and train these architectures with momentum SGD with the initial learning rate of 0.001 and momentum of 0.9 for 20 epochs.

Main Results

The first part of Table 2 illustrates the results of 5 previous top-performance systems for (medical) named entity recognition and normalization. Among these previous studies, LeadMine and IDCNN are pipeline models, while Dnorm, TaggerOne, and Transition-based Model are joint models. From the first part, it is clear that the joint models perform better than the pipeline models on both corpora. The second part of the table presents comparisons of Bi-LSTM and its variants for MER and MEN. Adding CRF layer on both Bi-LSTM and Bi-LSTM-CNNs can not bring significant improvements. It might because the most of entity mentions in our data sets are single-word entities, i.e., entity with one word. CNN layer for char-level representation causes significant improvements on Bi-LSTM and its variants for both MER and MEN. Bi-LSTM-CNNs and Bi-LSTM-CNNs-CRF significantly outperform Bi-LSTM and Bi-LSTM-CRF respectively, showing that character-level word representations are important for both recognition and normalization. The improvents rely on two clues, 1) different medical entities usually have the same prefix and suffix, such as acetate, acetone, antritis and pharyngitis. Modeling such characterlevel information can benefit recognition; 2) different names which refer to the same medical entity usually share the same character fragments, such as Zolmitriptan, Zomig and Zomigon. Modeling such character-level information can benefit normalization.

From the third part of Table 2, we can see that MTL framework with Bi-LSTM and its variants significantly

²http://www.biocreative.org/tasks/biocreative-v/track-3-cdr

Corpus # of Articles		Entity Types and Counts			
Corpus	# Of Afficies	# of Disease Mentions	# of Chemical Mention	# of Concepts	
BC5CDR	1,500	12,852	15,935	5,818	
NCBI	793	6,881	0	1,049	

Method	N	NCBI		BC5CDR	
Method	Recognition	Normalization	Recognition	Normalization	
LeadMine (Lowe, OBoyle, and Sayle 2015)	-	-	-	0.8612	
Dnorm (Leaman, Islamaj Doan, and Lu 2013)	0.7980	0.7820	-	0.8064	
TaggerOne (Leaman and Lu 2016)	0.8290	0.8070	0.8260	0.8370	
Transition-based Model (Lou et al. 2017)	0.8205	0.8262	0.8382	0.8562	
IDCNN (Strubell et al. 2017)	0.7983	0.7425	0.8011	0.8107	
Bi-LSTM	0.8075	0.7934	0.8060	0.8136	
Bi-LSTM-CRF	0.8077	0.7933	0.8062	0.8136	
Bi-LSTM-CNNs	0.8246	0.8059	0.8464	0.8447	
Bi-LSTM-CNNs-CRF	0.8248	0.8061	0.8466	0.8449	
MTL					
+Bi-LSTM	0.8532		0.8321	0.8440	
+Bi-LSTM-CRF	0.8532	0.8436	0.8321	0.8442	
+Bi-LSTM-CNNs	0.8647	0.8693	0.8632	0.8720	
+Bi-LSTM-CNNs-CRF	0.8648	0.8693	0.8632	0.8722	
MTL-MEN_feedback					
+Bi-LSTM	0.8574		0.8419 -	0.8530	
+Bi-LSTM-CRF	0.8575	0.8542	0.8420	0.8532	
+Bi-LSTM-CNNs	0.8653	0.8706	0.8642	0.8813	
+Bi-LSTM-CNNs-CRF	0.8654	0.8709	0.8645	0.8813	
MTL-MER_feedback					
+Bi-LSTM	0.8637	0.8608	0.8474 -	0.8576	
+Bi-LSTM-CRF	0.8638	0.8609	0.8477	0.8576	
+Bi-LSTM-CNNs	0.8723	0.8731	0.8736	0.8821	
+Bi-LSTM-CNNs-CRF	0.8725	0.8733	0.8739	0.8822	
MTL-MEN&MER_feedback					
+Bi-LSTM	- 0.8699	0.8657	- 0.8538	0.8645	
+Bi-LSTM-CRF	0.8699	0.8658	0.8539	0.8647	
+Bi-LSTM-CNNs	0.8743	0.8823	0.8762	0.8917	
+Bi-LSTM-CNNs-CRF	0.8743	0.8823	0.8763	0.8917	

Table 1: Overall statistics of BC5CDR and the NCBI.

Table 2: F1 score of medical named entity recognition and normalization on two corpora.

outperforms the pipeline use of Bi-LSTM and its variants, which indicates the contribution of general representations of MER and MEN provided by MTL. The fourth part and fifth part of Table 2 present the improvements by incorporating the feedback from MEN and the feedback from MER. Both feedback strategies can improve the performance of MER and MEN on both corpora, but the feedback from MER performs better. It makes sense because the original order of task hierarchy is from MER to MEN. Therefore, it is very natural that MEN needs more supports from MER than MER needs from MEN. The last part of Table 2 presents the results of Bi-LSTM and its variants in the MTL framework with both feedback of MEN and MER. This feedback-based MTL framework achieves the best result on each Bi-LSTM based models, indicating it is the best MTL framework on Bi-LSTM based models for MER and MEN.

Effect of Dropout

Table 3 compares the results with and without dropout layers for training sets. All other hyper-parameters and features remain the same as our best model in Table 2. We observe slightly improvements for the two tasks on both corpora. It confirms the function of dropout in reducing over-fitting reported by Srivastava et al. (2014).

	NCBI		BC5CDR	
	MER	MEN	MER	MEN
No	0.8669	0.8713	0.8722	0.8821
Yes	0.8743	0.8823	0.8763	0.8917

Table 3: Results with and without dropout on two tasks (F1 score for both MER and MEN).

Influence of Word Embeddings

As mentioned in Section , in order to test the importance of pre-trained word embeddings, we performed experiments with different sets of publicly published word embeddings, as well as a random sampling method, to initialize our model. Table 4 gives the performance of three different word embeddings, as well as the randomly sampled one. According to the results in Table 4, models using pretrained word embeddings achieve a significant improvement as opposed to the ones using random embeddings. Both MER and MEN rely heavily on pre-trained embeddings. This is consistent with results of previous work (Huang, Xu, and Yu 2015; Chiu and Nichols 2016).

Embedding	Dimension	NCBI		BC5CDR		
		Recognition	Normalization	Recognition	Normalization	
Random	100	0.7532	0.7746	0.7665	0.7725	
Senna	50	0.7944	0.8016	0.7911	0.7966	
GloVe	100	0.7963	0.8042	0.8009	0.8062	
Word2Vec	50	0.8743	0.8823	0.8763	0.8917	

Table 4: Results with different choices of word embeddings on the two tasks (F1 score).

For different pre-trained embeddings Word2Vec 50 dimensional embeddings achieve best results on both tasks. This is different from the results reported by (Ma and Hovy 2016), where Glove achieved significantly better performance on NER than Word2Vec embedding. Senna 50-dimensional embeddings obtain similar performance with Glove on MER and MEN, also significant behind Word2Vec. One possible reason that Word2Vec is significantly better than the other two embeddings on MER and MEN is using domain related text for training embeddings. Word2Vec embeddings were trained on PubMed abstracts and the full-text articles. The other two embeddings which were trained on other domain text, leading to vocabulary mismatch of entities.

Boundary Inconsistency Error Analysis

Since we model MER and MEN as different sequence labeling tasks, the result of MER likely have different boundary with the result of MEN. Table 5 compares the ratios of boundary inconsistency of MER and MEN on each test set of both corpora. It is clear that our proposed MTL framework with two feedback strategies on MER and MEN can significantly alleviate the boundary inconsistency of MER and MEN thus improve the performance.

	NCBI	BC5CDR
Bi-LSTM-CNNs-CRF	0.0635	0.0563
MTL +Bi-LSTM-CNNs-CRF	0.0412	0.0383
MTL-MEN&MER_feedback +Bi-LSTM-CNNs-CRF	0.0134	0.0114

Table 5: Ratios of the boundary inconsistency of MER and MEN on two test sets.

OOV Entities Error Analysis

To better understand the behavior of our model, we perform error analysis on Out-of-Vocabulary words (OOV). Specifically, we partition each data set into four subsets in-vocabulary words (IV), out-of-training-vocabulary words (OOTV), out-of-embedding-vocabulary words (OOEV) and out-of-both-vocabulary words (OOBV). A word is considered IV if it appears in both the training and embedding vocabulary, while OOBV if neither. OOTV words are the ones do not appear in training set but in embedding vocabulary, while OOEV are the ones do not appear in embedding vocabulary but in training set. An entity is considered as OOBV if there exists at lease one word not in training set and at least one word not in embedding vocabulary, and the other three subsets can be done in similar manner. Table 6 presents the statistics of the partition on each corpus. The embedding we used is pre-trained 50dimensional embeddings in (Pyysalo et al. 2013), the same as Section .

	NCBI	BC5CDR
IV	987	5,421
OOTV	33	127
OOEV	16	33
OOBV	10	142

Table 6: Statistics of the partition on each test set. It lists the number of unique entities.

Table 7 illustrates the performance of our best model on different subsets of entities. The largest improvements appear on the IV and OOTV subsets of both the two corpora on both tasks. This demonstrates that by feeding into multitask learning framework with explicit feedback, our model is more powerful on entities that appear in pre-trained embedding sets, which shows the superiority of our model to make better use of pre-trained word embeddings and deal with entities which do not appear in training set.

	NCBI		BC5CDR			
	MER	MEN	MER	MEN		
	Bi-LSTM-CNNs-CRF					
ĪV	0.8451	0.8254	0.8738	0.8677		
OOTV	0.8046	0.8094	0.8279	0.8354		
OOEV	0.7776	0.8064	0.7835	0.7821		
OOBV	0.7221	0.7354	0.6937	0.7223		
MTL-MEN&MER_feedback+Bi-LSTM-CNNs-CRF						
ĪV	0.8931	0.9017	0.9042	0.9136		
OOTV	0.8667	0.8753	0.8661	0.8832		
OOEV	0.8053	0.8132	0.8163	0.82217		
OOBV	0.7668	0.7713	0.7345	0.7804		

Table 7: Comparison of performance of our model on different subsets of entities (F1 score).

Conclusion

We study the practical valuable task of MER and MEN. They are fundamental tasks in medical literature mining because many developments in this area are related to these two tasks. Previous state-of-the-art studies have demonstrated that the mutual benefits between medical named entity recognition and normalization are very useful. To make use of the mutual benefits in a more advanced and intelligent way, we proposed a novel deep neural multi-task learning framework with two explicit feedback strategies to jointly model MER and MEN. Our method can convert hierarchical tasks, i.e., MER and MEN, into parallel multitask mode while maintaining mutual supports between tasks. Experimental results indicate that our model outperforms previous state-of-the-art studies.

Acknowledgments

We thank anonymous reviewers for their insightful comments and suggestions. This work is supported by NSF IIS-1716432 and IIS-1750326.

References

- [Augenstein and Søgaard 2017] Augenstein, I., and Søgaard, A. 2017. Multi-task learning of keyphrase boundary classification. In *Proc. of 55th ACL*, 341–346.
- [Chiu and Nichols 2016] Chiu, J., and Nichols, E. 2016. Named entity recognition with bidirectional lstm-cnns. *TACL* 4:357–370.
- [Collobert and Weston 2008] Collobert, R., and Weston, J. 2008. A unified architecture for natural language processing: deep neural networks with multitask learning. In *Proc. of 25th ICML*, 160–167.
- [Collobert et al. 2011] Collobert, R.; Weston, J.; Bottou, L.; Karlen, M.; Kavukcuoglu, K.; and Kuksa, P. 2011. Natural language processing (almost) from scratch. *JMLR* 12:2493–2537.
- [Crichton et al. 2017] Crichton, G.; Pyysalo, S.; Chiu, B.; and Korhonen, A. 2017. A neural network multi-task learning approach to biomedical named entity recognition. *BMC Bioinformatics* 18(1):368.
- [Curran and Clark 2003] Curran, J., and Clark, S. 2003. Language independent ner using a maximum entropy tagger. In *Proc. of NAACL-HLT-2003*, 164–167.
- [Doan and Xu 2010] Doan, S., and Xu, H. 2010. Recognizing medication related entities in hospital discharge summaries using support vector machine. In *Proc. of COLING-2010*, 259–266.
- [Doan, Leaman, and Lu 2014] Doan, R. I.; Leaman, R.; and Lu, Z. 2014. Ncbi disease corpus: A resource for disease name recognition and concept normalization. *Journal of Biomedical Informatics* 47(2):1.
- [Dong et al. 2015] Dong, D.; Wu, H.; He, W.; Yu, D.; and Wang, H. 2015. Multi-task learning for multiple language translation. In *Proc. of 53rd ACL*, 1723–1732.
- [He et al. 2015] He, K.; Zhang, X.; Ren, S.; and Sun, J. 2015. Delving deep into rectifiers: Surpassing human-level performance on imagenet classification. In *Proc. of ICCV-2015*, 1026–1034. Washington, DC, USA: IEEE Computer Society.
- [Huang, Xu, and Yu 2015] Huang, Z.; Xu, W.; and Yu, K. 2015. Bidirectional LSTM-CRF models for sequence tagging. *CoRR* abs/1508.01991.
- [Klein et al. 2003] Klein, D.; Smarr, J.; Nguyen, H.; and Manning, C. D. 2003. Named entity recognition with character-level models. In *Proc. of NAACL-HLT-2003*, 180– 183.
- [Lample et al. 2016] Lample, G.; Ballesteros, M.; Subramanian, S.; Kawakami, K.; and Dyer, C. 2016. Neural architectures for named entity recognition. In *Proc. of NAACL-HLT-2016*, 260–270.

[Leaman and Lu 2016] Leaman, R., and Lu, Z. 2016. Taggerone: joint named entity recognition and normalization with semi-markov models. *Bioinformatics* 32(18):2839.

- [Leaman, Islamaj Doan, and Lu 2013] Leaman, R.; Islamaj Doan, R.; and Lu, Z. 2013. Dnorm: disease name normalization with pairwise learning to rank. *Bioinformatics* 29(22):2909–2917.
- [Leaman, Wei, and Lu 2015] Leaman, R.; Wei, C. H.; and Lu, Z. 2015. tmchem: a high performance approach for chemical named entity recognition and normalization. *Journal of Cheminformatics* 7(S1):S3.
- [Li et al. 2016] Li, J.; Sun, Y.; Johnson, R. J.; Sciaky, D.; Wei, C. H.; Leaman, R.; Davis, A. P.; Mattingly, C. J.; Wiegers, T. C.; and Lu, Z. 2016. Biocreative v cdr task corpus: a resource for chemical disease relation extraction. *Database: The Journal of Biological Databases and Curation* 2016:baw068.
- [Liu et al. 2016] Liu, Y.; Li, S.; Zhang, X.; and Sui, Z. 2016. Implicit discourse relation classification via multitask neural networks. In *Proc. of 30th AAAI*, 2750–2756.
- [Lou et al. 2017] Lou, Y.; Zhang, Y.; Qian, T.; Li, F.; Xiong, S.; and Ji, D. 2017. A transition-based joint model for disease named entity recognition and normalization. *Bioinformatics* 33(15):2363.
- [Lowe, OBoyle, and Sayle 2015] Lowe, D. M.; OBoyle, N. M.; and Sayle, R. A. 2015. Leadmine: Disease identification and concept mapping using wikipedia. In *the Fifth BioCreative Challenge Evaluation Workshop*.
- [Luo et al. 2015] Luo, G.; Huang, X.; Lin, C. Y.; and Nie, Z. 2015. Joint entity recognition and disambiguation. In *Proc. of EMNLP-2015*, 879–888.
- [Luong et al. 2016] Luong, M.-T.; Le, Q. V.; Sutskever, I.; Vinyals, O.; and Kaiser, L. 2016. Multi-task sequence to sequence learning. In *Proc. of ICLR-2016*.
- [Ma and Hovy 2016] Ma, X., and Hovy, E. H. 2016. Endto-end sequence labeling via bi-directional lstm-cnns-crf. In *Proc. of 54th ACL*, 1064–1074.
- [McCallum and Li 2003] McCallum, A., and Li, W. 2003. Early results for named entity recognition with conditional random fields, feature induction and web-enhanced lexicons. In *Proc. of NAACL-HLT-2003*, 188–191.
- [Pennington, Socher, and Manning 2014] Pennington, J.; Socher, R.; and Manning, C. 2014. Glove: Global vectors for word representation. In *Proc. of EMNLP-2004*, 1532–1543.
- [Pyysalo et al. 2013] Pyysalo, S.; Ginter, F.; Moen, H.; Salakoski, T.; and Ananiadou, S. 2013. Distributional semantics resources for biomedical text processing. In *Proc. of Languages in Biology and Medicine*, 39–44.
- [Ruder 2017] Ruder, S. 2017. An overview of multi-task learning in deep neural networks. *CoRR* abs/1706.05098.
- [Sahu and Anand 2016] Sahu, S., and Anand, A. 2016. Recurrent neural network models for disease name recognition using domain invariant features. In *Proc. of 54th ACL*, 2216– 2225.

- [Søgaard and Goldberg 2016] Søgaard, A., and Goldberg, Y. 2016. Deep multi-task learning with low level tasks supervised at lower layers. In *Proc. of 54th ACL*, 231–235.
- [Srivastava et al. 2014] Srivastava, N.; Hinton, G.; Krizhevsky, A.; Sutskever, I.; and Salakhutdinov, R. 2014. Dropout: a simple way to prevent neural networks from overfitting. *JMLR* 15(1):1929–1958.
- [Strubell et al. 2017] Strubell, E.; Verga, P.; Belanger, D.; and McCallum, A. 2017. Fast and accurate entity recognition with iterated dilated convolutions. In *Proc. of EMNLP-2017*, 2670–2680.
- [Wang et al. 2018] Wang, X.; Zhang, Y.; Ren, X.; Zhang, Y.; Zitnik, M.; Shang, J.; Langlotz, C.; and Han, J. 2018. Crosstype biomedical named entity recognition with deep multitask learning. *CoRR* abs/1801.09851.
- [Wei et al. 2015] Wei, C. H.; Peng, Y.; Leaman, R.; Davis, A. P.; Mattingly, C. J.; Li, J.; Wiegers, T. C.; and Lu, Z. 2015. Overview of the biocreative v chemical disease relation (cdr) task. In *Biocreative Challenge Evaluation Workshop*, 154–166.