Blended smoothing splines on Riemannian manifolds

Pierre-Yves Gousenbourger*, Estelle Massart* and P.-A. Absil*

* Université catholique de Louvain - ICTEAM Institute, B-1348 Louvain-la-Neuve, Belgium

Abstract – We present a method to compute a fitting curve B to a set of data points d_0, \ldots, d_m lying on a manifold \mathcal{M} . That curve is obtained by blending together Euclidean Bézier curves obtained on different tangent spaces. The method guarantees several properties among which B is \mathcal{C}^1 and is the natural cubic smoothing spline when \mathcal{M} is the Euclidean space. We show examples on the sphere S^2 as a proof of concept.¹

1 Introduction

We address the problem of curve fitting on a Riemannian manifold \mathcal{M} . From a set of data points $d_0, \ldots, d_m \in \mathcal{M}$ associated with times t_0, \ldots, t_m on a given time-interval [0, n], we seek a \mathcal{C}^1 curve $\mathbf{B} : [0, n] \to \mathcal{M}$ that is "sufficiently straight", while approximating "sufficiently well" the data points at the given times.

Curve fitting on manifold appears in several applications where denoising or resampling time-dependent data is required. For instance, in Arnould *et al.* [2], the evolution of an organ is observed by interpolating several contours of a tumoral tissue on a shape manifold. Regression is also of interest in problems where 3D rigid rotations of objects are involved, as in motion planning of rigid bodies or in computer graphics [9]. In that case, the manifold would be the special orthogonal group SO(3).

A widely used strategy to address the fitting problem in general is to encapsulate the fitting and straightness constraints in a single optimization problem

$$\min_{\gamma \in \Gamma} E_{\lambda}(\gamma) \coloneqq \int_{t_0}^{t_m} \left\| \frac{\mathrm{D}^2 \gamma(t)}{\mathrm{d}t^2} \right\|_{\gamma(t)}^2 \mathrm{d}t + \lambda \sum_{i=0}^m \mathrm{d}^2(\gamma(t_i), d_i),$$
(1)

where Γ is an admissible set of curves γ on \mathcal{M} , $\frac{D^2}{dt^2}$ is the (Levi-Civita) second covariant derivative, $\|\cdot\|_{\gamma(t)}$ is the Riemannian metric at $\gamma(t)$, and $d(\cdot, \cdot)$ is the Riemannian distance. The parameter λ permits to strike the balance between the regularizer $\int_{t_0}^{t_m} \|\frac{D^2\gamma(t)}{dt^2}\|_{\gamma(t)}^2 dt$ and the fitting term $\sum_{i=0}^m d^2(\gamma(t_i), d_i)$. This problem has been tackled in different ways in the past

This problem has been tackled in different ways in the past few years. We cite for instance Samir *et al.* [10] that approached the solution of problem (1) with a manifold-valued steepest-descent method on an infinite dimensional Sobolev space equipped with the Palais-metric. In Boumal *et al.* [3], the search space is reduced to the product manifold \mathcal{M}^M , as the curve **B** is discretized in M points, and the covariant derivative from (1) is approached with finite differences on manifolds. A technique for regression based on unwrapping and unrolling has been recently proposed by Kim *et al.* [7]. Finally, we mention Lin *et al.* [8], who proposed a polynomial regression technique based on projections on tangent spaces.

The limit case when $\lambda \to \infty$ concerns interpolation. We cite here several works that solve this problem by means of Bézier curves [2, 1]. In those works, the search space Γ is reduced

 $\mathbf{B}(t)$ Figure 1: The curve $\mathbf{B}(t)$ is made of natural cubic splines computed on different tangent spaces. The cubic splines can be obtained equivalently as Bézier curves, using a technique close to [2]. They are then blended together with

to composite cubic Bézier splines **B** and the optimality of (1) is guaranteed only when $\mathcal{M} = \mathbb{R}^r$. However, the main advantages of these methods are twofold: (*i*) the search space is drastically reduced to the so-called *control points* of **B** (see, e.g., [5] for an overview on Bézier curves); (*ii*) they are very simple to implement on any Riemannian manifold, as only two objects are required: the Riemannian exponential and the Riemannian logarithm, while most of the other techniques require a gradient or heavy computations of parallel transportation.

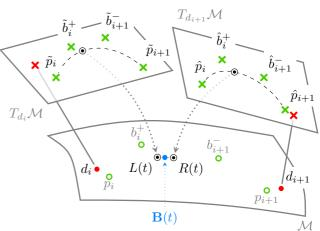
Our method aims to extend these works to fitting, and is extensively described in [6] for the case where m = n. We build several polynomial pieces by solving the problem (1) on carefully chosen tangent spaces, and then blend together these curves in such a way that **B** (*i*) is differentiable, (*ii*) is the natural cubic smoothing spline when \mathcal{M} is a Euclidean space, (*iii*) interpolates the data points if m = n when $\lambda \to \infty$. Furthermore, we assess that the method is easy-to-use, as (*iv*) it only requires the knowledge of the Riemannian exponential and the Riemannian logarithm on \mathcal{M} ; (*v*) the curve can be stored with only $\mathcal{O}(n)$ tangent vectors; and, finally, (*vi*) given this representation, computing $\gamma(t)$ at $t \in [0, n]$ only requires $\mathcal{O}(1)$ exponential and logarithm evaluations.

We present here the above-mentioned method and give results for fitting on the sphere S^2 . We refer to [6] for more details and for the proof of the six properties.

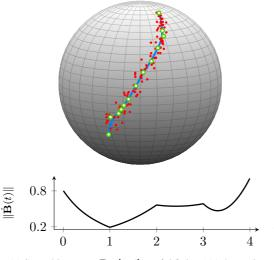
2 Method

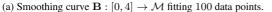
carefully chosen weights.

Framework. Consider a Riemannian manifold \mathcal{M} and a set of m + 1 data points $d_0, \ldots, d_m \in \mathcal{M}$ associated with parameters t_0, \ldots, t_m over an interval [0, n]. Our method relies on computations on tangent spaces. For this, we define the points $d(i), i = 0, \ldots, n$, where $d(i) = d_{k_i}$ is the data point whose associated parameter t_{k_i} is the closest to t = i. We denote $T_{d(i)}\mathcal{M}$ its associated tangent space. Consider finally the search space Γ from (1) reduced to the space of \mathcal{C}^1 composite



¹ This work was supported by the Fonds de la Recherche Scientifique – FNRS and the Fonds Wetenschappelijk Onderzoek – Vlaanderen under EOS Project no 30468160 and by "Communauté française de Belgique - Actions de Recherche Concertées". It also uses the toolbox Manopt [4].





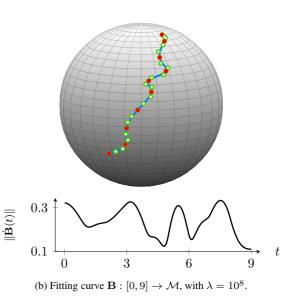


Figure 2: The data points (red dots) are fitted by a C^1 composite blended spline $\mathbf{B}(t)$ (blue). The blended spline is here represented as a Bézier curve conducted by its control points (green circles).

curves

$$\mathbf{B}: [0,n] \to \mathcal{M}: f_i(t-i), \ i = |t|,$$

where the functions $f_i : [i, i + 1] \rightarrow \mathcal{M}$ are called *blended* functions. They are given by

$$f_i(t-i) = \operatorname{av}[(L_i(t), R_i(t)), (1-w(t), w(t))],$$

for i = 0, ..., n and where av[(x, y), (1 - a, a)] is a Riemaniann weighted mean. The fitting technique we present here consists in computing the functions $L_i(t)$, $R_i(t)$ and choosing the weight function w(t) such that the six above-mentioned properties are met.

Optimal curves. The functions $L_i(t)$ and $R_i(t)$ are obtained as follows. We note $\tilde{x} = \text{Log}_{d(i)}(x)$ and $\hat{x} = \text{Log}_{d(i+1)}(x)$, the representation of the point $x \in \mathcal{M}$ in the tangent spaces at d(i) and d(i + 1) respectively. We define $L_i(t) = \text{Exp}_{d(i)}(\tilde{\mathbf{B}}(t))$ and $R_i(t) = \text{Exp}_{d(i+1)}(\hat{\mathbf{B}}(t))$, where $\tilde{\mathbf{B}}(t)$ is the natural cubic spline fitting the data points $\tilde{d}_0, \ldots, \tilde{d}_m$ on $T_{d(i)}\mathcal{M}$, and accordingly for $\hat{\mathbf{B}}(t)$. Note that $\tilde{\mathbf{B}}(t)$ (resp. $\hat{\mathbf{B}}(t)$) are therefore solutions of (1) on the corresponding tangent space.

Riemannian averaging. Finally, the choice of the weight function w(t) is of high importance in order to meet the differentiability property. The weight function must thus be chosen such that $L_i(0) = f_i(0)$, $R_i(1) = f_i(1)$, $\dot{L}_i(0) = \dot{f}_i(0)$ and $\dot{R}_i(1) = \dot{f}_i(1)$. This is obtained for w(1) = 1, and w(0) = w'(0) = w'(1) = 0. Among all the possible weight functions, we choose $w(t) = 3t^2 - 2t^3$.

The blending method is represented in Figure 1.

3 Results

We show two examples on S². Figure 2a presents a smoothing curve fitting 100 noisy points at times $t_i \in [0, 4]$ with $\lambda = 100$. Figure 2b shows the fitting curve obtained for 10 data points at times $t_i = i$, i = 0, ..., 9, for $\lambda = 10^8$. We observe in both cases that the curve is C^1 (property (*ii*)) and that the data points are interpolated (property (*iii*)) when $\lambda \to \infty$. Property (*i*) is obtained by construction. Properties (*iv-vi*) are shown and proved in [6]. Additionnal examples on the special orthogonal group SO(3) or on the manifold of positive semidefinite matrices of size p and rank q, $S_+(p, q)$, are also provided in [6].

References

- P.-A. Absil, P.-Y. Gousenbourger, P. Striewski, B. Wirth. "Differentiable piecewise-Bézier surfaces on Riemannian manifolds", SIAM Journal on Imaging Sciences 9(4), 1788–1828 (2016).
- [2] A. Arnould, P.-Y. Gousenbourger, C. Samir, P.-A. Absil, M. Canis. "Fitting Smooth Paths on Riemannian Manifolds: Endometrial Surface Reconstruction and Preoperative MRI-Based Navigation", In F.Nielsen and F.Barbaresco, editors, GSI2015, Springer International Publishing, 491–498, 2015.
- [3] N. Boumal, P.-A. Absil "A discrete regression method on manifolds and its application to data on SO(n)", IFAC Proceedings Volumes, **18**(1), 2284–2289, 2011.
- [4] N. Boumal, B. Mishra, P.-A. Absil and R Sepulchre. "Manopt, a Matlab toolbox for optimization on manifolds", Journal of Machine Learning Research, 15(1), 1455–1459, 2014.
- [5] G.E. Farin, "Curves and Surfaces for CAGD", Morgan Kaufmann editor, Academic Press, fifth edition, 2002.
- [6] P.-Y. Gousenbourger, E. Massart, P.-A. Absil, "Data fitting on manifolds with composite Bézier-like curves and blended cubic splines", 2018. Preprint: https://sites.uclouvain.be/absil/2018.04.
- [7] K.-R. Kim, I.L. Dryden, H. Le, "Smoothing splines on Riemannian manifolds, with applications to 3D shape space", aXiv:1801.04978, 2018.
- [8] L. Lin, B. St. Thomas, H. Zhu, D.B. Dunson, "Extrinsic Local Regression on Manifold-Valued Data", Journal of the American Statistical Association, Taylor&Francis, **112**(519), 1261–1273, 2017.
- [9] J. Park, "Interpolation and tracking of rigid body orientations", ICCAS, 668–673, 2010.
- [10] C. Samir, P.-A. Absil, A. Srivastava, E. Klassen, "A Gradient-Descent Method for Curve Fitting on Riemannian Manifolds", Foundations of Computational Mathematics, Springer New York, **12**(1), 49–73, 2012.