Preprint

Fluctuation Theory of Mixture

ADVANCES IN THERMODYNAMICS

Fluctuation Theory

of Mixtures

EDITED BY rico Matteoli and C. Ali Mansoor

Advances in Thermodynamics Volume 2, Pages 175-209 E. Matteoli and G.A. Mansoori (Ed's) Taylor & Francis Pub. Co. June 1990

> ISBN-10: 0844816302 ISBN-13: 978-0844816302

Relations between and Estimations of Fluctuation Integrals and Direct Correlation Function Integrals

Luciano Lepori and Enrico Matteoli Istituto di Chimica Quantistica ed Energetica Molecolare del CNR, Pisa, Italy and Esam Z. Hamad and G.Ali Mansoori University of Illinois at Chicago (MIC 063), Chicago, IL 60607-7052 USA

ABSTRACT

New relations among the mixture direct correlation function integrals (or fluctuation integrals) in terms of concentration variables are developed. These relations indicate that, for example, for a binary mixture only one of the three direct correlation function integrals (or one of the three fluctuation integrals) is independent. Different closure expressions for mixture cross direct correlation function integrals are suggested and they are joined with the exact relations to calculate all the direct correlation function integrals in a mixture.

The results indicate the possibility of introduction of simple closure expressions relating unlike- and like-interaction direct correlation integrals. It is demonstrated that the relation between the direct correlation integrals of hard-sphere mixtures can be satisfactorily represented by a simple geometric mean closure. For Lennard-Jones

mixtures with the same intermolecular energy parameters ($\varepsilon_{12}/\varepsilon_{22}=1$) simple geometric mean closure is sufficient for the relation between the direct correlation function integrals so far as values of $\sigma_{12}/\sigma_{22}<1$, while the weighted arithmetic mean closure is necessary for $\sigma_{12}/\sigma_{22}>1$. Generally, a weighted arithmetic mean closure is sufficient in order to represent the relation between the direct correlation function integrals of real (simple or complex) mixtures.

INTRODUCTION

The knowledge about fluctuation integrals and their relations in mixtures is important in the development of mixture theories of complex molecules (Hamad, et al. 1989; Lepori and Matteoli 1988; Matteoli and Lepori 1984). Studies on concentration fluctuations in mixtures have resulted in numerous advances in the fundamental understanding of behavior of mixtures at, and away from, equilibrium (Gibbs, 1873; Landau and Lifshitz 1980). Definition of properties of mixtures in terms of concentration fluctuations has always been a viable empirical and theoretical route for analysis, correlation and prediction of mixture properties (Hamad, et al. 1987; Kirkwood and Buff 1951; Mansoori and Ely 1985). The engineering concept of "local compositions" is recently linked to the statistical mechanical theory of concentration fluctuations (Mansoori and Ely 1985). Combination of the conformal solution theory and concentration fluctuation theory have resulted in new equation of state mixing rules which have found special utility for analysis and prediction of equilibrium behavior of asymmetric mixtures of interest in such processes as supercritical fluid extraction, retrograde condensation, and miscible flood enhanced oil recovery techniques.

Among the concentration fluctuation theories of statistical mechanics the Kirkwood-Buff solution theory is the one which is developed specifically for mixtures at equilibrium (Kirkwood and Buff 1951). Obtaining thermodynamic properties from this theory requires knowledge of the fluctuation integrals, G_{ii}, or the direct correlation function integrals, C_{ii}. Evaluating these integrals from microscopic information such as the intermolecular potential energy has not been easy. This is because our knowledge about the intermolecular potential energy functions of real fluids is incomplete and the present techniques for calculating these integrals from potential energy functions are not accurate enough (McQuarrie 1975). Also the relations presented in the first chapter of the present monograph, although exact, can not be used, as they are, to obtain mixture properties. This is because there are too many such integrals, G_{ii} 's or C_{ii} 's, for a mixture to deal with. In this paper new and exact relations between direct correlation function integrals are reported. Also, since the direct correlation function integrals have simple shapes and short ranges we report here the use of simple combining rules (closures), which are relations between unlike and like interaction direct correlation integrals, for calculation of such integrals and reduction of their number.

THEORY OF CALCULATING C_{ii}'S

In what follows we present the technique for calculating C_{ij} 's and G_{ij} 's for binary mixtures. Extension of this technique to multicomponent mixtures is straightforward. To derive the relations among the C_{ij} integrals we use the mathematical fact that the mixed second derivatives of a function of two variables are equal at all points where the derivatives are continuous. Let us consider the mole fractions x_i , total pressure P, and the absolute temperature T as the independent variables in a mixture in one phase. Then, for the chemical potential, μ_i , of component i in a binary mixture one has (Hamad, et al. 1989):

$$(\partial^2 \mu_i / \partial x_1 \partial P)_T = (\partial^2 \mu_i / \partial P \partial x_1)_T \qquad i = 1,2$$
(1)

The derivative on the right-hand side of the above equation is equal to $(\partial \underline{Y}_i / \partial x_i)_{TP}$

L. Lepori, et al.

¹⁷⁶ Relations between and Estimations of Fluctuation Integrals and Direct Correlation Function Integrals *Fluctuation Theory of Mixture, E. Matteoli and G.A. Mansoori (Ed's), Adv. Therm. 2, Taylor & Francis, pp.175-209, 1990*

becomes

$$(\partial^2 \mu_i / \partial x_1 \partial P)_T = (\partial \overline{\gamma}_i / \partial x_1)_{T,P}$$

 $i = 1,2$

Substituting the expressions for the partial molar volume and the chemical potential with respect to the direct correlation function integrals C_{ii} (see Chapter 1),

$$\rho \overline{\mathbf{v}}_{i} = \left(1 - \rho \sum_{j=1}^{2} x_{j} C_{ij}\right) / \left(1 - \rho \sum_{j=1}^{2} \sum_{k=1}^{2} x_{j} x_{k} C_{jk}\right)$$

$$x_{1} [\partial \mu_{1} / \partial x_{1}]_{P,T} = kT \frac{1 - x_{1} \rho C_{11} - x_{2} \rho C_{22} + x_{1} x_{2} \rho^{2} (C_{11} C_{22} - C_{12}^{2})}{1 - \sum x_{i} x_{i} \rho C_{ij}}$$
(3)
(3)

in Eq. (2) gives the following two equations:

$$kT\partial \{ [1-x_1\rho C_{11}-x_2\rho C_{22}+x_1x_2\rho^2(C_{11}C_{22}-C_{12}^2)] / [1-\Sigma \Sigma x_i x_j \rho C_{ij}] \} / \partial p$$

$$= x_1 \partial \{ [1-x_1\rho C_{11}-x_2\rho C_{12}] / [\rho(1-\Sigma \Sigma x_i x_j \rho C_{ij})] \} / \partial x_1$$

and

These two equations constitute two independent expressions relating C_{11} , C_{22} and C_{12} in a binary mixture. In principle Eq.s (5) and (6), together with another expression relating C_{12} to C_{11} and C_{22} , can be used to solve for the three quantities C_{11} , C_{22} and C_{12} .

An Alternative Derivation: Consider a system which is described by the following set of independent variables {T, ρ_1 , ρ_2 , ..., ρ_n }, where T is the absolute temperature, $\rho_i = N_i / V$, N_i is the number of molecules i in the system, V is the system volume, and n is the number of components in the mixture. In the grand canonical ensemble the following expression for $\partial \mu_i / \partial \rho_j$ is derived (O'Connell 1971; Landau and Lifshitz 1980)

$$\left[\partial \mu_{i} / \partial \rho_{j}\right]_{T,\rho_{i}} = kT \left\{ \delta_{ij} / \rho_{i} - C_{ij} \right\}$$

where ρ_i ' stands for the set $\rho_1, \rho_2, \ldots, \rho_n$ variables excluding ρ_j ,

$$C_{ij} = \int c_{ij}(r) dr$$

L. Lepori, et al.

Relations between and Estimations of Fluctuation Integrals and Direct Correlation Function Integrals Fluctuation Theory of Mixture, E. Matteoli and G.A. Mansoori (Ed's), Adv. Therm. 2, Taylor & Francis, pp.175-209, 1990

5

(8)

(7)

177

(2)

(5)

and $c_{ij}(r)$ is the direct correlation function of species i and j. Using Eq. (7) exact relations can be derived among the direct correlation function integrals, C_{ij} , by differentiating this equation with respect to ρ_i and equating the mixed second derivatives of the chemical potentials (Hamad, et al. 1989). For example, for a binary mixture with T, ρ_1 , ρ_2 as the independent variables one can write:

$$\partial C_{12} / \partial \rho_1 = \partial C_{11} / \partial \rho_2 \tag{9}$$

and

$$\partial C_{12} / \partial \rho_2 = \partial C_{22} / \partial \rho_1 \tag{10}$$

The above two equations are exact relating C_{11} , C_{22} , and C_{12} . In order to solve these equations for C_{11} , C_{22} , and C_{12} one needs a closure relation among C_{11} , C_{22} , and C_{12} to solve for the three direct correlation function integrals. In the next section a number of closure expressions for C_{12} are considered and the direct correlation integrals are solved for the hard-sphere fluid mixture, the Lennard-Jones fluid mixture, and real mixtures consisting of simple and complex molecules.

CHOICE OF THE C₁₂ CLOSURE

Simultaneous solution of Eq.s (5) and (6) for C_{11} , C_{22} and C_{12} is not possible without another expression relating C_{12} to C_{11} and C_{22} so that

$$C_{12} = C_{12} (C_{11}, C_{22}; T, p, x_1, x_2, \dots, x_{n-1})$$
(11-1)

Similarly, simultaneous solution of Eq.s (9) and (10) for C_{11} , C_{22} and C_{12} is not possible without another expression relating C_{12} to C_{11} and C_{22} so that

$$C_{12} = C_{12} (C_{11}, C_{22}; T, \rho_1, \rho_2, \dots, \rho_n)$$
(11-2)

We choose to call Eq (11-1), or (11-2), the C_{12} closure. The exact C_{12} closure expression is not presently available. There exist variety of ways of assuming the closure for the direct correlation function integrals. With an appropriate choice for the functional form of the closure expression, Eq.s (5, 6, 11-1), or Eq.s (9, 10, 11-2), can be solved simultaneously for C_{11} , C_{22} and C_{12} . Then the fluctuation integrals G_{11} , G_{22} and G_{12} can be derived from C_{11} , C_{22} and C_{12} using the following equations (Pearson and Rushbrooke 1957; O'Connell 1971, 1981).

$$\rho G_{11} = \frac{\rho C_{11} - (1 - x_1)\rho^2 (C_{11}C_{22} - C_{12}^2)}{1 - x_1 \rho C_{11} - x_2 \rho C_{22} + x_1 x_2 \rho^2 (C_{11}C_{22} - C_{12}^2)}$$
(12)

L. Lepori, et al.

Relations between and Estimations of Fluctuation Integrals and Direct Correlation Function Integrals Fluctuation Theory of Mixture, E. Matteoli and G.A. Mansoori (Ed's), Adv. Therm. 2, Taylor & Francis, pp.175-209, 1990

$$\rho G_{22} = \frac{\rho C_{22} - (1 - x_2)\rho^2 (C_{11}C_{22} - C_{12}^2)}{1 - x_1\rho C_{11} - x_2\rho C_{22} + x_1x_2\rho^2 (C_{11}C_{22} - C_{12}^2)}$$
(13)

$$\rho G_{12} = \frac{\rho C_{12}}{1 - x_1\rho C_{11} - x_2\rho C_{22} + x_1x_2\rho^2 (C_{11}C_{22} - C_{12}^2)}$$
(14)

Before making any assumption about the mathematical expression of the C_{ij} closure it is helpful to study the behavior of certain known direct correlation function integrals.

The direct correlation functions for a mixture of hard-spheres have been obtained from the Percus-Yevick approximation (Lebowitz 1964). The direct correlation function integrals were then calculated from Lebowitz's work (Hamad 1988). It was found that for a binary mixture of hard-spheres C_{12} always lies in between C_{11} and C_{22} . This suggests that C_{12} can be approximated by some kind of an average of C_{11} and C_{22}

Another source of information about the mathematical form of the C_{ij} closure is based on the fact that the virial expansion of the direct correlation function integral can be written in the following form (Hamad 1988)

$$C_{ij} = -(2B^{(2)}_{ij} + 3\sum_{k=1}^{n} B^{(3)}_{ijk}\rho_{k} + 4\sum_{k=k=1}^{n} B^{(4)}_{ijk,k}\rho_{k}\rho_{k} + \dots)$$
(15)

where $B^{(2)}_{ij}$, $B^{(3)}_{ijk}$ and $B^{(4)}_{ijk\ell}$ are the second, third and fourth virial coefficients, respectively. From this equation we can conclude,

Limit
$$C_{ij} = -2 B^{(2)}_{ij}(T)$$
 as $\rho ---> 0$, (16)

where $B^{(2)}_{ij}(T)$ is the second virial coefficient of the pair i and j. At low densities the sign of C_{ij} is opposite of that of the second virial coefficient, $B^{(2)}_{ij}$. It is well known that, while the second virial coefficient of hard-sphere fluids is always positive, the second virial coefficient of real fluids can be positive or negative depending on the temperature. This implies that C_{11} , C_{22} and C_{12} of real mixtures can have positive or negative signs.

Considering the above facts we can assume C_{12} is an average of C_{11} , C_{22} . Then, some of the possible expressions which may be chosen for Eq. (11) are as the following:

<u>1) Arithmetic mean closure</u>: By postulating that C_{12} is an arithmetic mean of C_{11} and C_{22} one may write

L. Lepori, et al.

 $C_{12} = (C_{11} + C_{22})/2$

Eq. (17) implies that the mixture under consideration is an ideal solution (Hamad 1988). Instead of Eq. (17) one may write the following weighted arithmetic mean C_{12} closure for non-ideal solutions (Hamad, et al. 1989)

$$C_{12} = \alpha_{21}C_{11} + \alpha_{12}C_{22} \tag{18}$$

Parameters α_{21} and α_{12} are adjustable interaction parameters which have to be determined for the interacting species under consideration. By joining Eq.s (16) and (18) and choosing $\alpha_{21}\alpha_{12}=1/4$ (for the sake of simplicity) we can derive the following limiting expression for α_{21} with respect to the second virial coefficients.

$$\alpha_{21} = B_{12}/B_{11} \pm \left[(B_{12}/B_{11})^2 - B_{22}/B_{11} \right]^{1/2}$$
(16-1)

As it is demonstrated by Hamad and Mansoori (1989) the choice of $\alpha_{21}\alpha_{12}=1/4$ allows us to derive analytic expressions for chemical potentials of components in the mixture.

<u>2) Geometric mean closure</u>: This closure is suggested based on a relation among the contact values of the direct correlation functions in a mixture of one-dimensional hard-rods. It is shown that the contact c_{ii} values are related by (Lebowitz 1964)

$$c_{12}^{2}(\sigma_{12}) = c_{11}(\sigma_{11}) \ c_{22}(\sigma_{22}) \tag{19}$$

where σ_{ij} is the distance of closest approach between centers of particles i and j, and $\sigma_{ij} = (\sigma_{ii} + \sigma_{jj})/2$. For the direct correlation integrals of a mixture of hard-spheres a relation similar to Eq. (19) may be assumed (Hamad, et al. 1989)

$$C_{12}^{2} = C_{11}C_{22} \tag{20}$$

In this equation C_{12} is assumed to be the geometric mean of C_{11} and C_{22} . For molecules other than hard-spheres Eq. (20) may be replaced with the following expression:

$$C_{12}^{2} = \beta C_{11} C_{22}, \tag{21}$$

where β is an adjustable interaction parameter.

3) A combined arithmetic and geometric mean closure: In the above mentioned closures parameters α_{21} , α_{12} , and β are adjustable parameters. In order to make the closure more versatile (with more adjustable parameters) one may combine the

¹⁸⁰ L. Lepori, et al. Relations between and Estimations of Fluctuation Integrals and Direct Correlation Function Integrals Fluctuation Theory of Mixture, E. Matteoli and G.A. Mansoori (Ed's), Adv. Therm. 2, Taylor & Francis, pp.175-209, 1990

arithmetic and geometric means in order to produce the following closure

$$C_{12} = \alpha_{21}C_{11} + \alpha_{12}C_{22} \pm (\beta C_{11}C_{22})^{1/2},$$
(22)

However, as it will be demonstrated later for all the binary mixtures studied here, either of the geometric or arithmetic mean closures are sufficient enough to represent C_{12} with respect to C_{11} and C_{22} . It is also possible to come up with variety of other C_{12} closure expressions. However, the above mentioned C_{12} closures are the simplest possible relations that one may suggest. The simplicity of these closures makes it easy to use them in calculating the G_{ii} and C_{ii} integrals.

TEST OF C_{12} CLOSURES

1) <u>hard-Sphere Mixture</u>: The validity of the proposed closures can be tested by comparing the fluctuation integrals or direct correlation function integrals calculated by the present technique with their exact values. For this purpose we first consider a model fluid mixture (hard-sphere mixture) for which accurate direct correlation function integrals are already available. The Percus-Yevick theory (Percus and Yevick 1958) gives quite accurate expressions for the hard-sphere mixture direct correlation function integrals (Lebowitz 1964). In Table 1 the C_{12}/C_{11} values calculated by the Percus-Yevick theory are compared with the result of geometric mean closure, Eq. (20) and the arithmetic mean closure, Eq. (17) for a binary equimolar mixture of hard-spheres with $\sigma_{11}/\sigma_{22}=1.5$.

<u>Table 1.</u>Values of C_{12}/C_{11} for an equimolar hard-sphere mixture (σ_{11}/σ_{22} =1.5) calculated according to simple geometric mean (SGM), Eq. (20), and weighted arithmetic mean (WAM), Eq. (18), closures and compared with the Percus-Yevick (P-Y) theory (Hamad and Mansoori 1989).

$(\pi/6)\rho\sigma_{22}^{3}$	P-Y	SGM	% Dev.	WAM	% Dev.
0.05	0.5265	0.5047	4 .1	0.5243	0.4
0.10	0.4806	0.4677	2.7	0.4772	0.7
0.20	0.4066	0.4034	0.8	0.4039	0.7
0.30	0.3530	0.3526	0.1	0.3537	-0.2
0.40	0.3141	0.3142	0.02	0.3202	-1.9
0.50	0.2844	0.2844	0.0	0.2969	-4.4

For the weighted arithmetic mean closure, $\alpha_{21}\alpha_{12}=1/4$ is chosen. At $\sigma_{11}/\sigma_{22}=1.5$, the negative sign in Eq. (16-1) gives $\alpha_{21}=0.1911$. See Hamad and Mansoori (1989).

This table shows clearly that both geometric and arithmetic mean closures are accurate enough for hard-sphere mixture. However, the geometric mean closure is more accurate at high densities while the weighted arithmetic mean closure is more

accurate at low densities.

2) <u>Real Mixtures</u>: Data on fluctuation integrals are available for variety of binary mixtures (Matteoli and Lepori, 1984; Lepori and Matteoli, 1988). Such data can be introduced into inverted Eqs. (12)-(14) to calculate C_{ij} and then used for the test of different closure expressions. The validity of C_{12} closures can be tested for real mixtures by plotting C_{12}/C_{11} data versus C_{22}/C_{11} data and studying the slope of the resulting curve. Figures 1 and 2 show the plot of C_{12}/C_{11} versus C_{22}/C_{11} for four different binary mixtures. The linearity of these plots suggests that the weighted arithmetic mean closure, Eq. (18), is quite sufficient for real mixtures. As a further

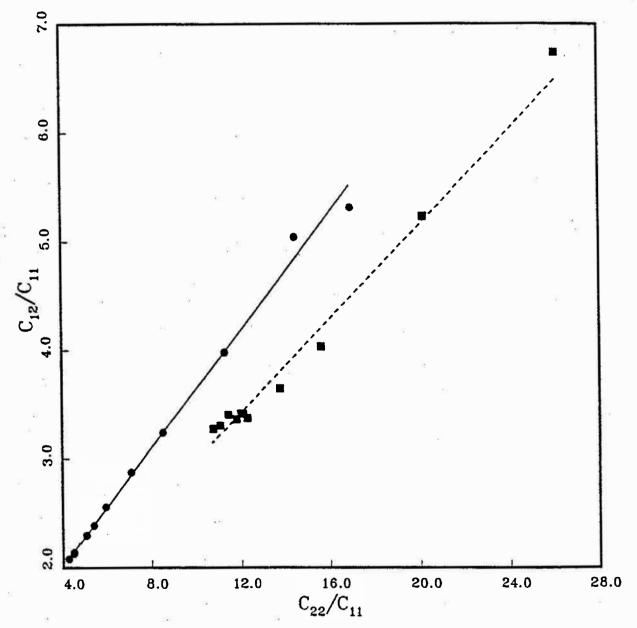
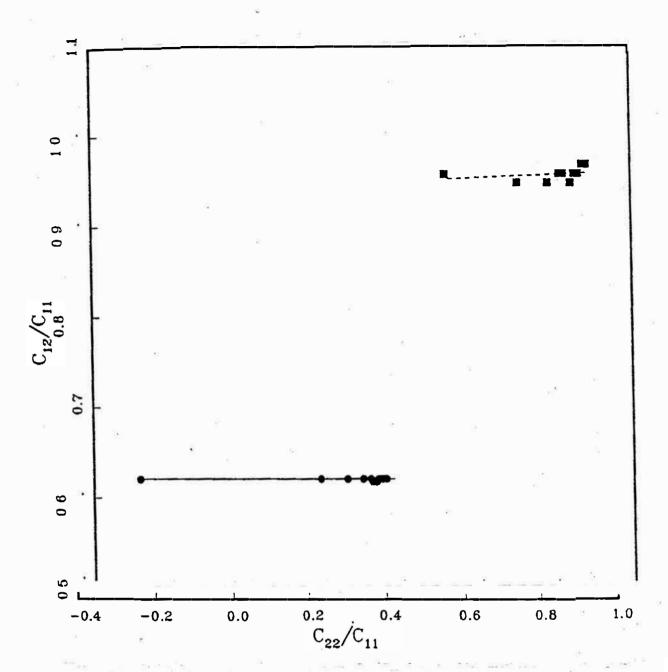
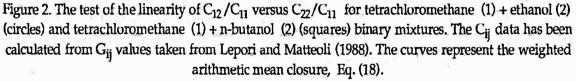


Figure 1. The test of the linearity of C_{12}/C_{11} versus C_{22}/C_{11} for water(1) + methanol(2) (circles) and water (1) + aminoethanol (2) (squares) binary mixtures. The C_{ij} data has been calculated from G_{ij} values taken from Matteoli and Lepori (1984). The curves represent the weighted arithmetic mean closure, Eq. (18).

L. Lepori, et al.





Relations between and Estimations of Fluctuation Integrals and Direct Correlation Function Integrals Fluctuation Theory of Mixture, E. Matteoli and G.A. Mansoori (Ed's), Adv. Therm. 2, Taylor & Francis, pp.175-209, 1990

183

System	Temperature	S	Max Dev.	x ₁ at
		X100	[%]	Max Dev.
water+methanol	0.0	2.1	7.7	0.0
20 B9	25.	1.9	7.5	0.0
ee 11	60.	2.2	-2.6	0.4
water+ethanol	25.	14.5	22.	0.0
17 99	50.	3.2	4.1	0.1
11 17	90.	4.1	6.7	0.1
water+propanol	25.	2.7	7.4	0.0
water+tert-butanol	25.	1.5	-4.6	1.0
water+acetonitrile	30.	2.3	-11.	1.0
water+acetone	25.	1.9	-4.4	1.0
water+dimethylsulfoxide	25.	5.9	-8.7	0.0
water+tetrahydrofuran	25.	4.3	-8.8	1.0
water+1,4-dioxane	25.	4.0	-5.9	1.0
water+2-aminoethanol	25.	6.9	-6.2	1.0
CCl4+methanol	25.	0.32	-2.4	0.0
CCl4+ethanol	25.	0.28	-2.1	0.0
CCl4+propanol	25.	0.12	-1.3	0.0
CCl4+n-butanol	25.	0.12	-1.2	0.0
CCl4+tetrahydrofuran	25.	0.0004	.005	0.9
CCl4+1,4-dioxane	25.	0.00003	0.003	0.0
CY-hexane+diethylether	25.	0.014	-0.4	1.0
CY-hexane+dipropylether	25	0.030	-0.6	0.0
CY-hexane+dibuthylether	25.	0.002	0.2	0.0
CY-hexane+ethylbutylether	25.	0.020	-0.5	0.0
CY-hexane+dimethoxymethar		0.24	-2.1	1.0
CY-hexane+diethoxymethane	25.	0.0005	-0.02	1.0
CY-hexane+diethoxyethane	25.	0.19	-1.8	0.0
CY-hexane+diglyme	25.	0.16	1.0	1.0

<u>Table 2.</u> The deviations of real fluid direct correlation integrals from the relation $C_{12} = \alpha_{21}C_{11} + \alpha_{12}C_{22}$

In this table, $S = \sum \{ (C_{12,pred} C_{12,exp}) / (C_{12,exp})^2 \text{ and } (C_{12,pred} C_{12,exp}) / (C_{12,exp}) / (C_{12,exp}) \}$ X100.

Experimental C_{ij} values were evaluated from experimental G_{ij} 's using inverted Eq's (12)-(14). G_{ij} 's were taken from Matteoli and Lepori (1984), Lepori and Matteoli (1988),or calculated using activity coefficient data (Lepori, et al. 1988). Density data were taken from Berti, et al., (1988) and isothermal compressibility data were taken from Brostow and Maynadier (1979) and Handbook of Chemistry and Physics (1989).

The maximum deviation for all studied systems is about 22%. This large error happens where the C_{ij} goes to zero and crosses the horizontal axis. Since some of the data has uncertainties up to 30-40% (Lepori and Matteoli, 1988), the present results demonstrate that the weighted arithmetic mean closure is a good closure approximation for real mixtures.

L. Lepori, et al.

CACULATION OF MIXTURE Cij'S FORM PURE FLUID DATA

To avoid having to solve numerically the nonlinear partial differential equations, Eq.s (5 & 6) or (9 & 10), one can make use of the fact that for liquids at low to moderate pressures the direct correlation function integrals are week functions of pressure. Under this assumption, for example Eq.s (5) and (6) will give:

$$(1 - x_1 \rho C_{11} - x_2 \rho C_{12}) / (\rho - \rho^2 \sum_{k} \sum_{j=1}^{k} x_j x_k C_{jk}) = v_1$$
(23)

$$(1 - x_1 \rho C_{12} - x_2 v C_{22}) / (\rho - \rho^2 \sum_{k} \sum_{j=1}^{n} x_j x_k C_{jk}) = v_2$$
(24)

where v_1 and v_2 are the molar volumes of pure components 1 and 2, respectively. Comparisons of Eq.s (23) and (24) with Eq. (3) imply that the partial molar volumes are set equal to the pure component volumes at all concentrations. This is a result of assuming that C_{ij} 's are pressure-independent. This approximation, which is also made in lattice models of liquid mixtures, does not have a pronounced effect on the C_{ij} 's as will be seen later. Joining Eq.s (23) and (24) with the equation for the isothermal compressibility,

$$(\rho k T \kappa_T)^{-1} = 1 - \rho \sum_{i=1}^2 \sum_{j=1}^2 x_i x_j C_{ij}$$
(25)

gives:

$$x_1 \rho C_{11} + x_2 \rho C_{12} = 1 + W[(v_1/v_2)x_1 + x_2]$$
(26)

$$x_1 \rho C_{12} + x_2 \rho C_{22} = 1 + W[x_1 + (v_2/v_1)x_2]$$
(27)

where

$$W = - \left[kT (x_1 \kappa_{T_1} / v_2 + x_2 \kappa_{T_2} / v_1) \right]^{-1}$$
(28)

and κ_{T_1} and κ_{T_2} are the isothermal compressibilities of the pure components 1 and 2, respectively. The direct correlation integrals, C_{ij} 's, in a binary mixture can now be solved for by combining Eq.s (18), (26) and (27) with the following result:

$$\rho C_{11} = \frac{W(1 - \alpha_{12}v_2/v_1)x_2^2 + Wx_1(\alpha_{12}x_1 + x_2)v_1/v_2 + (1 - \alpha_{12})x_2 + \alpha_{12}x_1}{\alpha_{21}x_2^2 + x_1x_2 + \alpha_{12}x_1^2}$$
(29)

$$\rho C_{22} = \frac{W(1 - \alpha_{21}v_1/v_2)x_1^2 + Wx_2(\alpha_{21}x_2 + x_1)v_2/v_1 + (1 - \alpha_{21})x_1 + \alpha_{21}x_2}{\alpha_{21}x_2^2 + x_1x_2 + \alpha_{12}x_1^2}$$
(30)

L. Lepori, et al.

With the availability of pure fluid thermodynamic data and interaction parameters α_{21} and α_{12} Eqs (29-31) can be used for calculation of mixture direct correlation function integrals.

RESULTS AND DISCUSSION

The C_{12} closures discussed in the previous sections can be used to predict the properties of hard-sphere mixtures, Lennard-Jones mixtures and real mixtures using pure fluid properties (Hamad, et al. 1989; Hamad and Mansoori 1989).

For hard-spheres the Carnahan-Starling (1969) equation of state is used to describe the behavior of the pure hard-sphere fluid. In Table 3 the chemical potential predictions using the two simple C_{12} closures, Eq.s (17) and (20), are compared to the Mansoori et al. (1971) hard-sphere mixture equation, which is known to reproduce the computer simulation data accurately.

<u>Table 3</u> The variation of the chemical potential of component 1 in a mixture of hard-spheres (σ_{11}/σ_{22} =1.5, $\rho\sigma_{22}^3$ =0.25) with composition based on different closures and compared with the MCSL (Mansoori, et al. 1971) equation of state (Hamad and Mansoori 1989).

	μ_{lr}/kT					
, ^1	MCSL	×.	$\overline{C_{12}} = (C_{11}C_{22})^{1/2}$	%Dev.	$C_{12} = \alpha_{21} C_{11} + \alpha_{12} C_{22}$	%Dev.
0.177	3.60		3.49	2.9	3.56	1.1
0.340	4.49		4.40	2.0	4.44	1.1
0.491 `	5.53		5.46	1.3	5.47	1.1
0.631	6.73		6.67	0.8	6.67	0.9
0.761	8.12		8.09	0.4	8.07	0.6
0.883	9.75		9.74	0.2	9.72	0.3

For the weighted arithmetic mean closure $\alpha_{21}\alpha_{12}=1/4$. is chosen. At $\sigma_{11}/\sigma_{22}=1.5$ and the negative sign in Eq. (16-1) gives $\alpha_{21}=0.1911$. See Hamad and Mansoori (1989).

The chemical potential calculations reported in this table are for component 1 of a binary mixture with $\sigma_{11}/\sigma_{22}=1.5$ and $\rho\sigma_{22}^3=0.25$. The dimensionless density $\rho\sigma_{22}^3=0.25$ corresponds to 95% of the solidification density of component 1. Accor-186

ding to Table 3, for prediction of the hard-sphere mixture chemical potentials either of the two simple C_{12} closures, Eq.s (17) or (20), are quite sufficient. Similar results are also obtained for the chemical potential of component 2, and at other conditions which will not be reported here.

The hard-sphere intermolecular potential energy function is purely repulsive. To test the proposed closure models for mixtures of molecules with intermolecular potentials which possess, both, attractive and repulsive parts, the Lennard-Jones potential model is considered here. The chemical potential of a mixture of Lennard-Jones fluids at infinite dilution is predicted here and it is compared with the available computer simulation data. The necessary pure component Lennard-Jones fluid data is calculated using the Nicolas et al. (1979) Lennard-Jones fluid equation of state. The chemical potential predictions are compared to the infinite dilution simulation data of Shing (1982) in Table 4.

<u>Table 4 .The</u> chemical potential at infinite dilution of Lennard-Jones mixture. ($kT/\epsilon_{22} = 1.2, \rho \sigma_{22}^{3} = 0.7$). (Hamad and Mansoori, 1989).

$(\sigma_{12}/\sigma_{22})^3$	$\varepsilon_{12}/\varepsilon_{22}$	µ∞ _{1r} /kT				
	- <u>1</u> 27 - <u>72</u>	Simulation Data	$C_{12} = (C_{11}C_{22})^{1/2}$	$C_{12} = \alpha_{21}C_{11} + \alpha_{12}C_{22}$		
0.3	1.0	-1.30	-1.75			
0.5	1.0	-1.63	-1.80	-1.29		
0.75	1.0	-1.83	-1.86	-1.92		
1.0	1.0	-1.93	-1.99	-1.99		
1.5	1.0	-1.87	-2.26	-1.65		
2.0	1.0	-1.55	-2.58	-1.52		

In this table, the simulation data are taken from Shing (1982), and Shing et al. (1988).

According to this table for molecules with the same intermolecular energy parameters, $\varepsilon_{12}/\varepsilon_{22}=1$, the weighted arithmetic mean closure shows better agreement with the simulation data at $\sigma_{12}/\sigma_{22}>1$. Geometric mean closure shows better agreement with the simulation data at $\sigma_{12}/\sigma_{22}<1$.

A critical test of the present technique for calculating C_{ij} and G_{ij} integrals is its application to real mixtures. We already have demonstrated that the weighted arithmetic mean closure is sufficient to correlate the direct correlation function integrals of real mixtures (see Table 2). Eqs (5), (6), and (18) are joined together to fit the experimental C_{ij} data by optimizing parameters α_{21} and α_{12} . The experimental C_{ij} integrals for real mixtures are calculated from experimental G_{ij} integrals (Matteoli and Lepori, 1984; Lepori and Matteoli, 1988; Lepori, et al., 1988; Berti, et al., 1989; and Hamad, et al., 1989) inverting Eqs (12) - (14).

In Figures 3 - 13 the C_{11} , C_{22} and C_{12} integrals resulting from this fit are reported for twenty two different binary mixtures and they are compared with the experimental C_{11} , C_{22} and C_{12} data.

According to Figures 3 - 13, the weighted arithmetic mean closure, Eq. (18), is quite sufficient for application to real mixtures. Table 2 lists the results of fitting Equation (18) to twenty-eight binary mixtures that include the twenty-two systems reported in Figures 3-13 and comprise a wide variety of non-polar, polar, and associating compounds. In Table 2 the sum of squares of the deviations, the maximum percentage deviation and the mole fraction of component 1 at the maximum deviation are also reported. According to this table, the maximum deviation for all the systems studied is 22% (water + ethanol mixture at 25 C), and usually it occurs at the infinite dilution region of one of the two components of the binary mixture (far right column in Table 2). Keeping in mind that some of the C_{ij} data have uncertainty of up to 30 - 40% (Lepori and Matteoli 1988) we conclude that Eq. (18) is an excellent closure for the relation between C_{12} , C_{11} , and C_{22} . All the results reported in this table are at constant temperature and at low pressures. It should be pointed out that parameters α_{21} and α_{12} are expected to be dependent on temperature and, to a lower degree, to pressure.

Figures 14-19 represent comparisons of G_{ij} values calculated using the present technique (Eqs. 28-31 and 12-14) and the experimental values for water + organic and tetrachloromethane (TCM) + organic mixtures. The experimental G_{ij} values were taken from Matteoli and Lepori (1984) for the aqueous systems and from Lepori and Matteoli (1988) for mixtures containing TCM. The agreement between the experimental and calculated data ranges from excellent as in the case of TCM+dioxane, to poor as in the case of water+dioxane. The largest deviations are seen at the extrema (maxima or minima) of every curve where the experimental uncertainties are highest at these locations. Overall, according to these figures the calculated G_{ij} integrals are in good agreement with the experimental values.

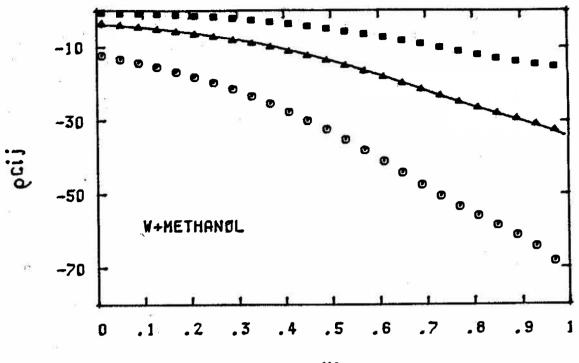
Table 5 shows the values of the molar volumes and the isothermal compressibilities of the pure components used in Eq.s (29)-(31).

Parameters α_{21} and α_{12} for different binary mixtures are calculated and they are reported in Table 6. These parameters are obtained by minimizing the following objective function

$$O.F. = \sum |G_{11}/G_{11,ex}-1| + |G_{12}/G_{12,ex}-1| + |G_{22}/G_{22,ex}-1|$$
(32)

where $G_{ij,ex}$ is the experimental G_{ij} and the summation runs over all the experimental points.

¹⁸⁸ Relations between and Estimations of Fluctuation Integrals and Direct Correlation Function Integrals Fluctuation Theory of Mixture, E. Matteoli and G.A. Mansoori (Ed's), Adv. Therm. 2, Taylor & Francis, pp.175-209, 1990



X1

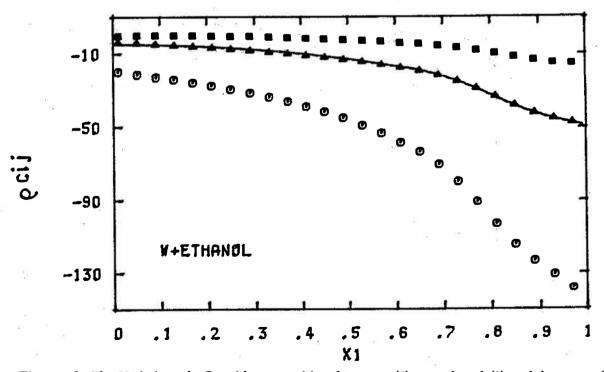
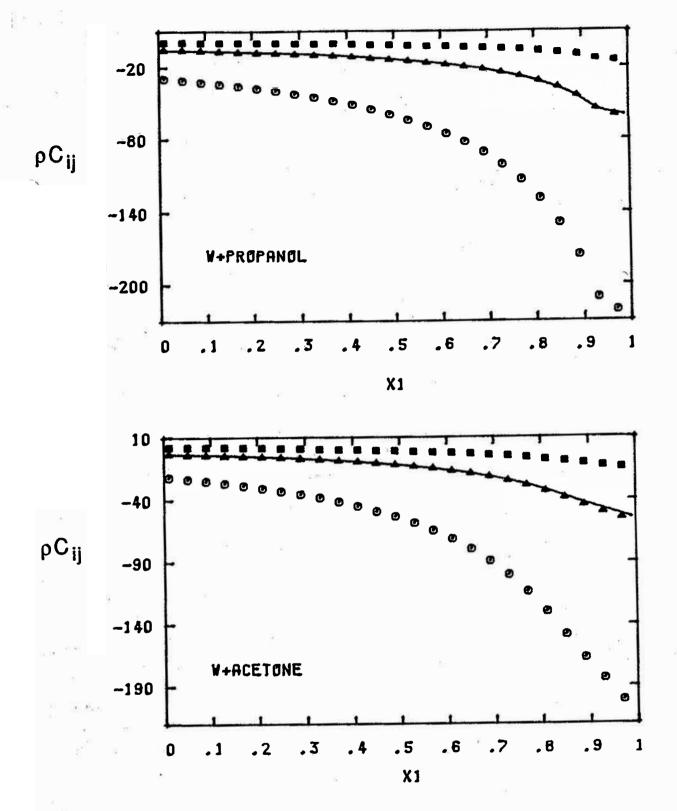
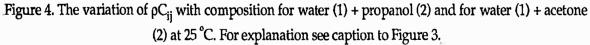


Figure 3. The Variation of ρC_{ij} with composition for water (1) + methanol (2) and for water (1) + ethanol (2) at 25 °C. The points represent experimental ρC_{12} (triangle), ρC_{11} (square), and ρC_{22} (circle) as calculated from data reported by Matteoli and Lepori (1984), Lepori and Matteoli (1988), Lepori, et al. (1988), Berti, et al. (1989) and Hamad, et al. (1989). The solid curve (_____) represents the ρC_{12} prediction by the present theory using weighted arithmetic-mean C_{12} closure.

L. Lepori, et al.

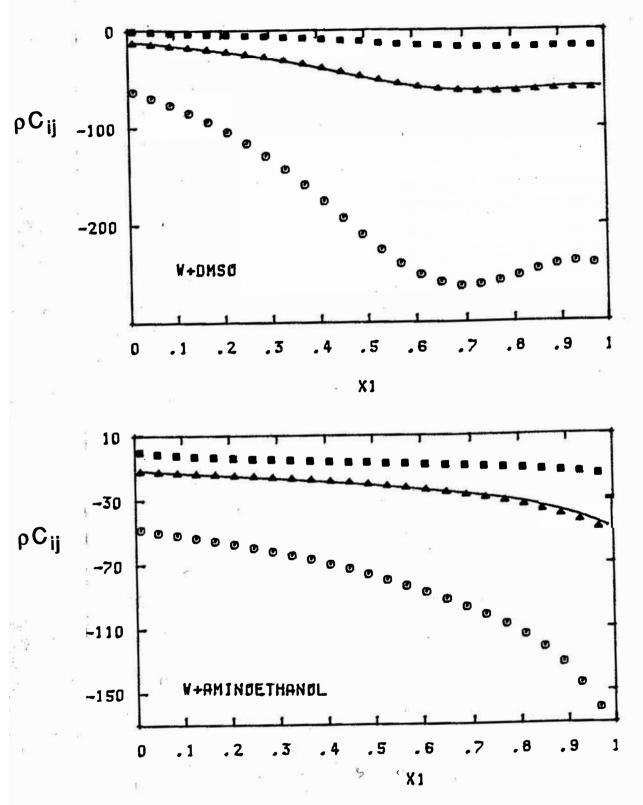
Relations between and Estimations of Fluctuation Integrals and Direct Correlation Function Integrals Fluctuation Theory of Mixture, E. Matteoli and G.A. Mansoori (Ed's), Adv. Therm. 2, Taylor & Francis, pp.175-209, 1990 189

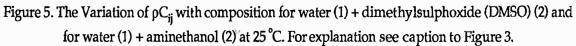




Relations between and Estimations of Fluctuation Integrals and Direct Correlation Function Integrals Fluctuation Theory of Mixture, E. Matteoli and G.A. Mansoori (Ed's), Adv. Therm. 2, Taylor & Francis, pp.175-209, 1990

190





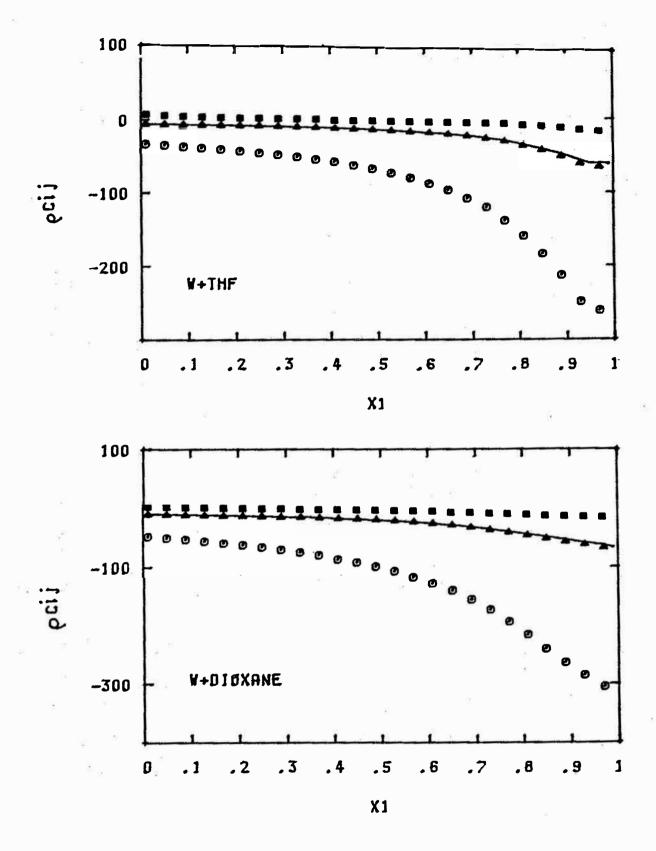


Figure 6. The Variation of ρC_{ij} with composition for water (1) + tetrahydrofuran (THF) (2) and for water (1) + dioxane (2) at 25 °C. For explanation see caption to Figure 3.

L. Lepori, *et al.* Relations between and Estimations of Fluctuation Integrals and Direct Correlation Function Integrals Fluctuation Theory of Mixture, E. Matteoli and G.A. Mansoori (Ed's), Adv. Therm. 2, Taylor & Francis, pp. 175-209, 1990

*19*2

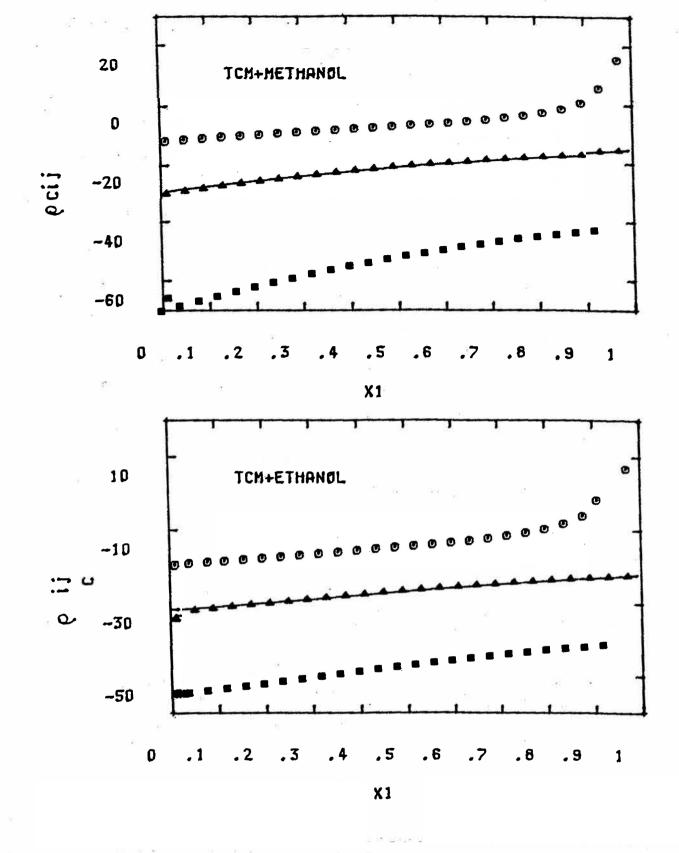
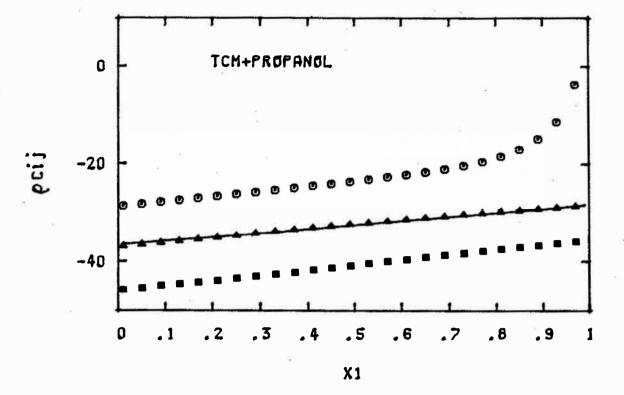


Figure 7. The Variation of ρC_{ij} with composition for tetrachloromethane (TCM) (1) + methanol (2) and for TCM (1) + ethanol (2) at 25 °C. For explanation see caption to Figure 3.



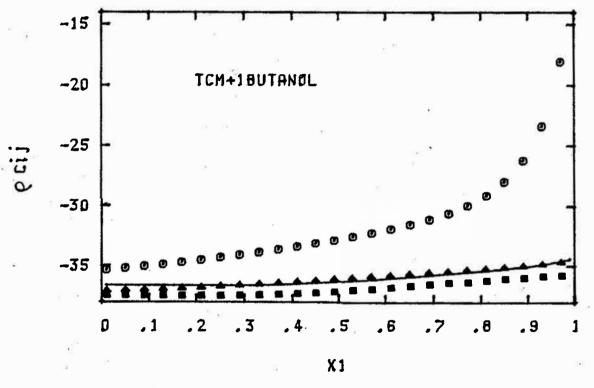
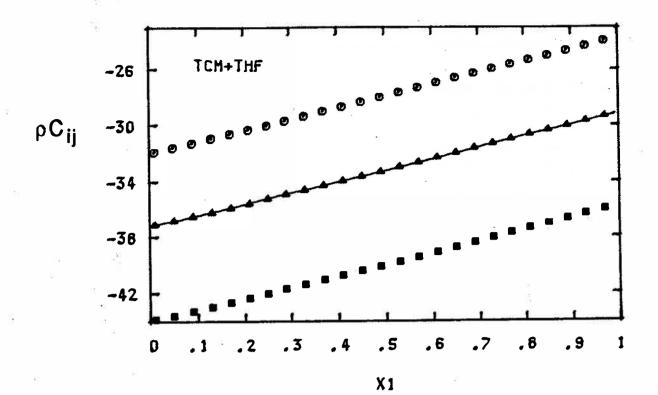


Figure 8. The Variation of ρC_{ij} with composition for TCM (1) + propanol (2) and for TCM (1) + 1butanol (2) at 25 °C. For explanation see caption to Figure 3.

L. Lepori, et al.



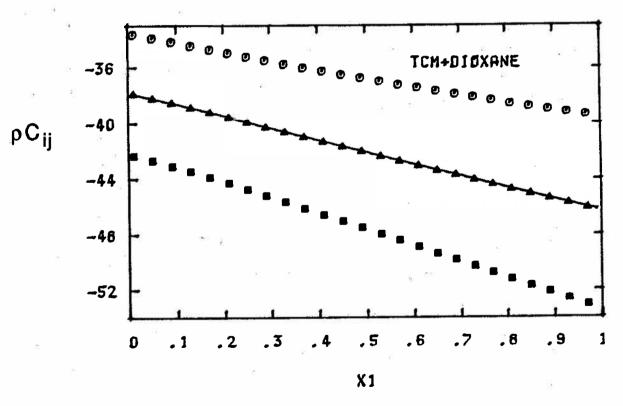


Figure 9. The Variation of ρC_{ij} with composition for TCM (1) + THF (2) and for TCM (1) + dioxane (2) at 25 °C. For explanation see caption to Figure 3.

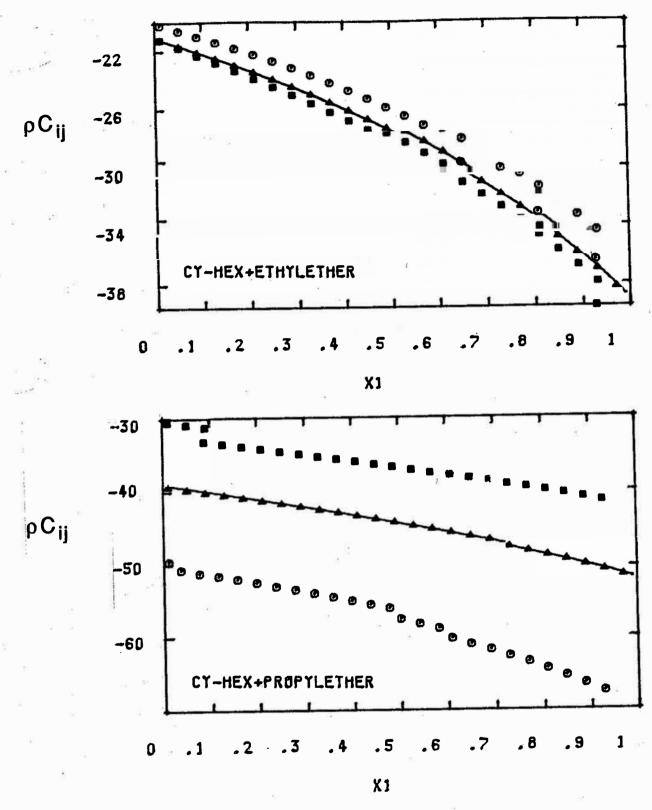
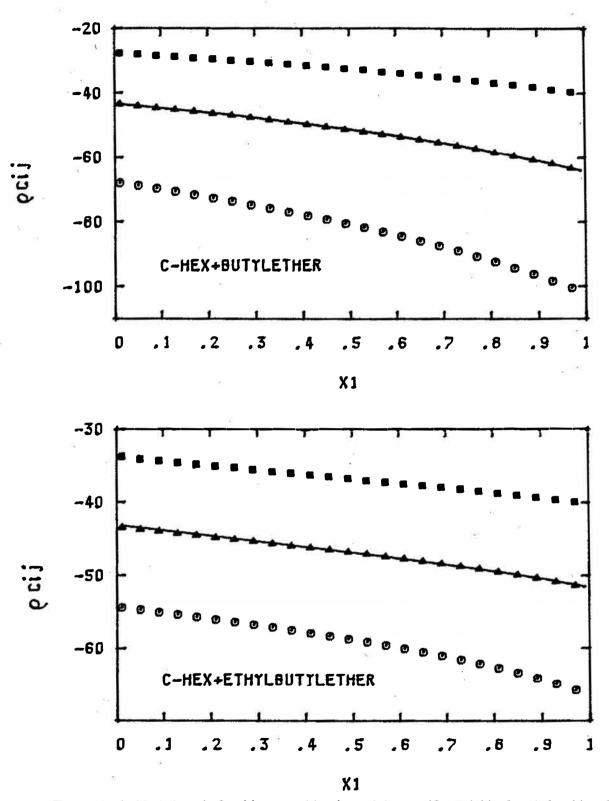
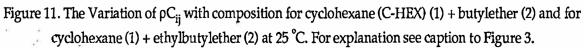


Figure 10. The Variation of ρC_{ii} with composition for cyclohexane (C-HEX) (1) + ethylether (2) and for cyclohexane (1) + propylether (2) at 25 °C. For explanation see caption to Figure 3.





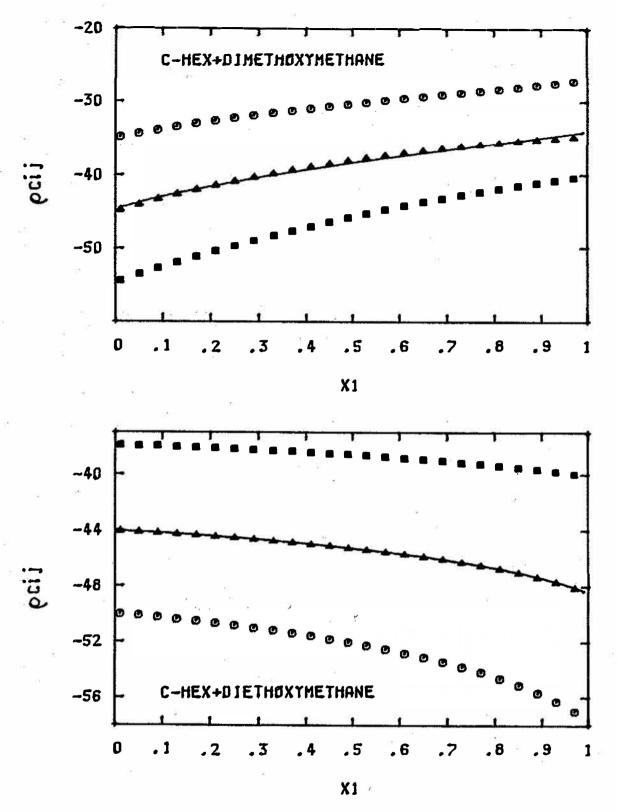


Figure 12. The Variation of ρC_{ij} with composition for cyclohexane (C-HEX) (1) + dimethoxymethane (2) and for cyclohexane (1) + diethoxymethane (2) at 25 °C. For explanation see caption to Figure 3.

L. Lepori, et al.

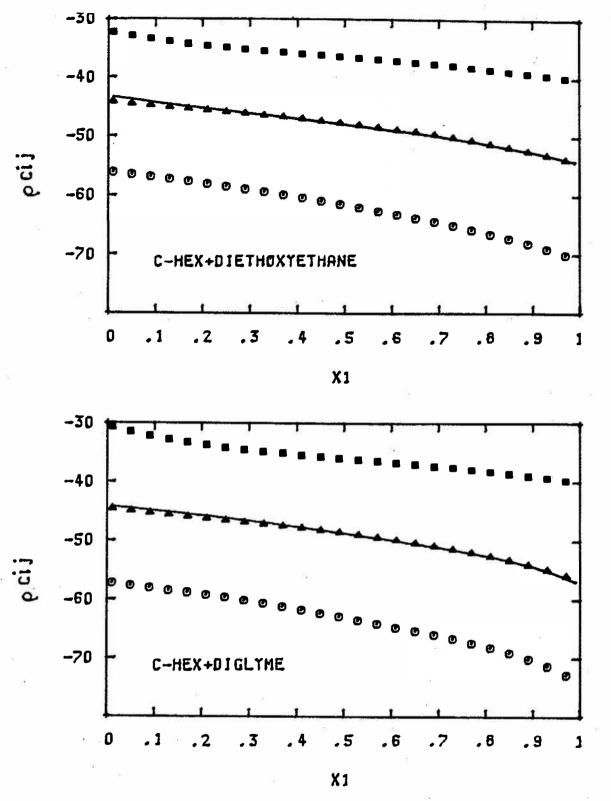


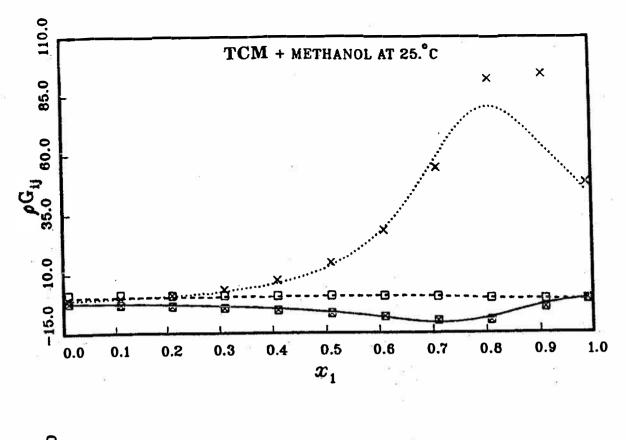
Figure 13. The Variation of ρC_{ij} with composition for cyclohexane (C-HEX) (1) + diethoxyethane (2) and for cyclohexane (1) + diethylenglycoldimethylether (diglyme) (2) at 25 °C. For explanation see caption to Figure 3.

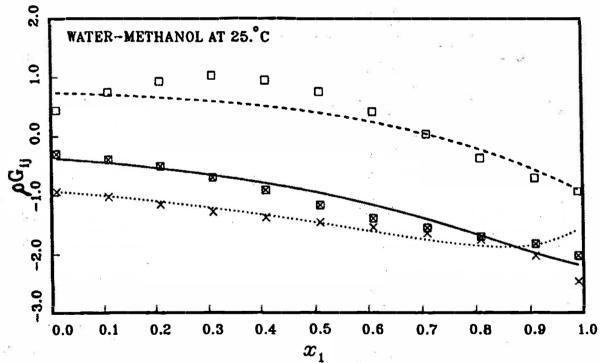
liquid	v _i [cm ³ mol ⁻¹]	т [°С]	к _т [10 ⁻⁴ MPa ⁻¹]	
water	18.07	0.0	5.01	
		25	4.43	
		50	4.40	
		60	4.43	
		90	4.68	
tetrachloromethane	96.50	25	10.67	
methanol	40.73	0.0	10.62	
		25	12.52	
		60	15.70	
ethanol	58.68	25	12.7	
		50	13.7	
		90	18.0	
propanol	75.14	25	10.2	
n-butanol	91.53	25	10.2	
tert-butanol	94.88	25	12.0	
THF	91.53	25	10.2	
DMSO	70.94	25	4.60	
1,4-dioxane	85.25	25	7.20	
2-aminoethanol	60.01	25	5.0	
acetone	74.05	25	12.39	
acetonitrile	52.25	30	11.1	

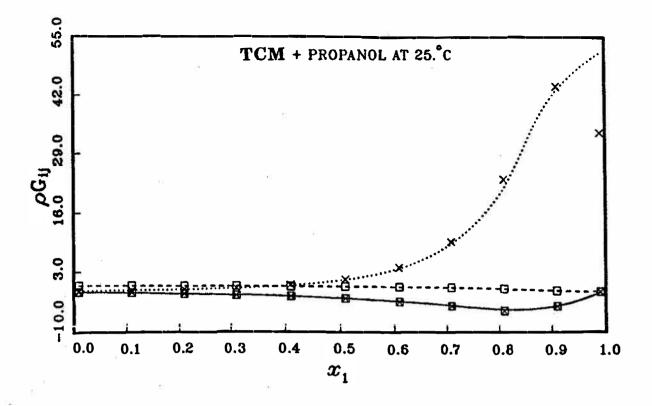
<u>Table 5.Molar</u> volumes and isothermal compressibilities of the pure liquids used in this report.

Data obtained as reported in Matteoli and Lepori (1984) o taken from Brostow and Maynadier (1979) or Weast et al, (1989).

For the systems water+alcohol, both α_{21} and α_{12} decrease with increasing the alcohol chain length, at the same temperature. The opposite trend is seen for the α_{21} and no trend for α_{12} of the TCM+alcohol systems. The parameter α_{21} and α_{12} show monotonic variation with temperature for water+methanol, but not for water + ethanol.







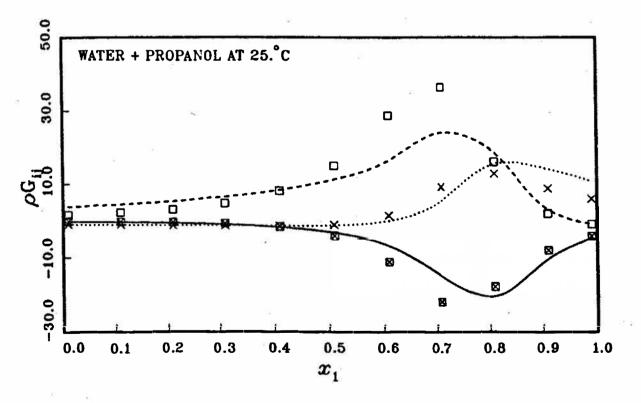


Figure 15. The Variation of ρG_{ij} with composition for tetrachloromethane (TCM) (1) + propanol (2) and for water (1) + propanol (2) at 25 °C. For explanation see caption to Figure 14.

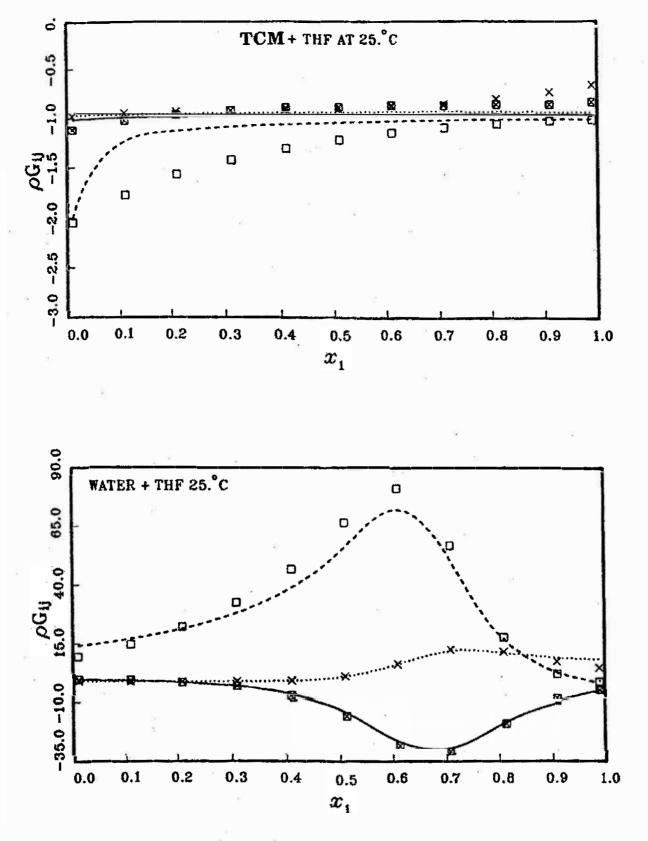
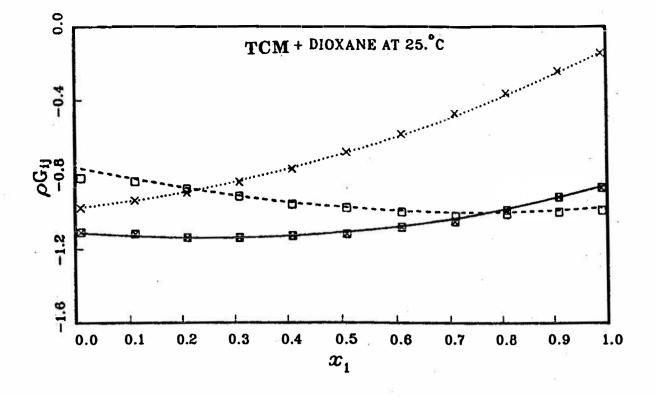


Figure 16. The Variation of ρG_{ij} with composition for tetrachloromethane (TCM) (1) + tetrahydrofuran (THF) (2) and for water (1) + TFF (2) at 25 °C. For explanation see caption to Figure 14.



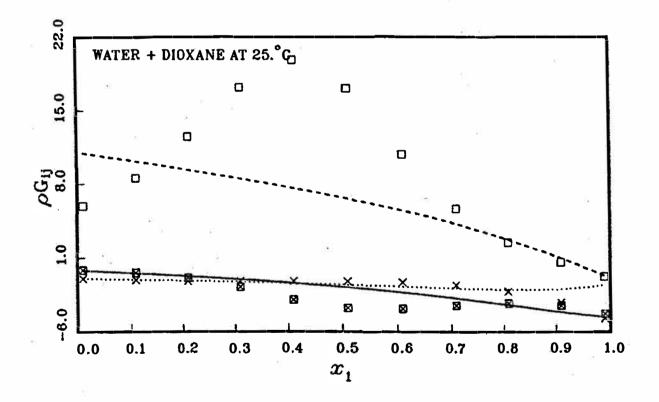
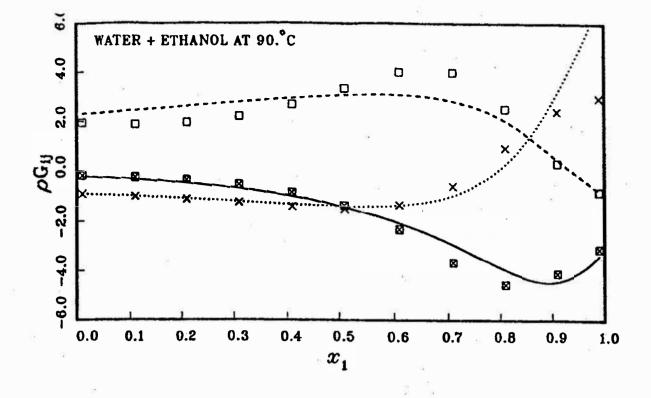
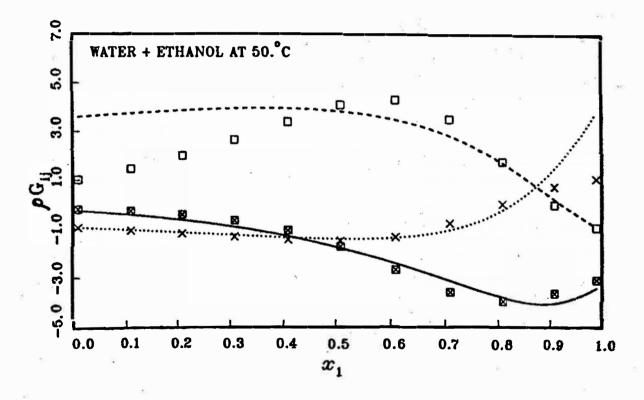
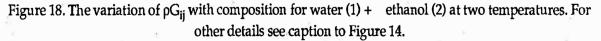
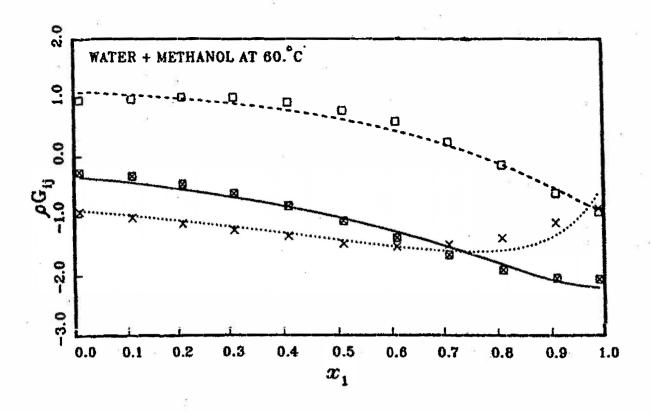


Figure 17. The Variation of ρG_{ij} with composition for tetrachloromethane (TCM) (1) + Dioxane (2) and for water (1) + Dioxane (2) at 25 °C. For explanation see caption to Figure 14.









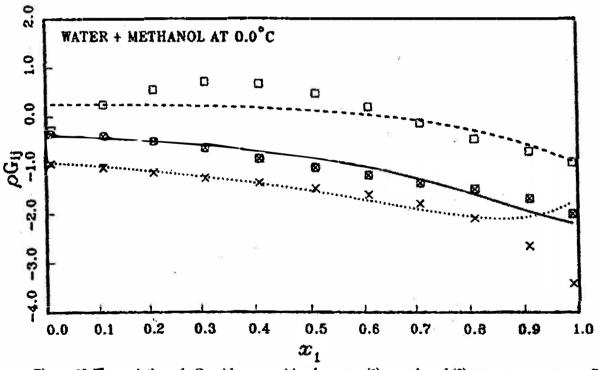


Figure 19. The variation of ρG_{ij} with composition for water (1) + methanol (2) at two temperatures. For other details see caption to Figure 14.

		water + o	organic		TCM + organic		
organic	T[°C]						
compound	80 111	α_{21}	a ₁₂		α_{21}	α_{12}	
methanol	0	0.7633	0.3008			· · · · · · · · · · · · · · · · · · ·	
38	25	0.4691	0.3577		0.4322	0.0253	
1 f	60	0.3890	0.3790		-	-	
3			9 . 				
ethanol	25	0.4672	0.2727		0.6161	0.0349	
98	50	0.2268	0.3015		.	-	
tt .	90	0.3494	0.3007		Η.	-	
propanol	25	0.2657	0.2382		0.7892	0.0196	
n-butanol	25	-	3	¥.	0.9317	0.0521	
tert-butanol	25	0.2436	0.1891	а х	84.) ##0	-	
THF	25	0.0749	0.2282		0.0182	1.0348	
DMSO	25	2.4922	0.0932		-	-	
1,4-dioxane	25	0.0774	0.2105	ie n	0.6348	0.3241	
2-aminoethanol	25	1.1289	0.1912		- -	- 2	
acetone	25	0.1203	0.2427			æ	
acetonitrile	30	0.1885	0.3537		-	 .	

<u>Laure b.</u> values of the interaction-parameters α_{21} and α_{12} .

CONCLUSION

The relations between the direct correlation function (or fluctuation) integrals reported here, Eq.s (5) & (6) when T, p, and x_1 are the independent variables and Eq.s (9) & (10) when T, p_1 , and p_2 are the independent variables, are mathematically exact. The choice of a closure expression relating the cross direct correlation integral to the other two integrals in a binary mixture allows us to calculate these integrals simply and analytically using only the pure fluid thermodynamic data. It is demonstrated here that simple geometric and arithmetic mean closures are satisfactory for simple model fluids. It is also demonstrated that a weighted

L. Lepori, et al.

arithmetic mean closure expression is sufficient to represent the relation between the cross direct correlation integral to the other correlation integrals of binary real mixtures. Success of this theory in its application to variety of mixtures comprising of components with polar and associating intermolecular potential energies is indicative of its promise as a strong technique for prediction of properties of complex mixtures of practical interest. In the report by Hamad and Mansoori in the present monograph, applicability of this theory for prediction of phase behavior of complex mixtures is demonstrated.

ACKNOWLEDGMENT: This research is supported by the NATO Advanced Study Program.

REFERENCES

- Berti, P., L. Lepori and E. Matteoli. 1989. Excess volumes of cyclohexane + a linear ether. <u>Fluid Phase Equilib. 44</u>: 285-294.
- Brostow, W. and P. Maynadier. 1979. Temperature dependence of the isothermal compressibility of liquids. <u>High Temp. Sci. 11</u>: 7-21.
- Carnahan, N.F. and K.E. Starling. 1969. Rigid sphere equation of state. <u>J. Chem.</u> <u>Phys. 51</u>: 635-638.
- Gibbs, J.W. 1948. Elementary principles in statistical mechanics. In <u>The Collected</u> <u>Works of J. Willard Gibbs</u>, Vol. II, New Haven: Yale University Press.
- Hamad, E.Z., G.A. Mansoori, and J.F. Ely. 1987. Conformality of the Kirkwood-Buff solution theory of statistical mechanics. J. Chem. Phys. 86: 1478-1484.
- Hamad, E.Z. 1988. Statistical Mechanical Modeling of Complex Mixtures: Distribution Function Approach. <u>PhD Thesis</u>, University of Illinois, Chicago, IL.
- Hamad, E.Z., G.A. Mansoori, E. Matteoli and L. Lepori. 1989. Relations among concentration fluctuation integrals in mixtures (theory and experiments). <u>Z.</u> Phys. Chem. Neue Folge. 162: 27-45.
- Hamad, E.Z. and G.A. Mansoori. (to appear) 1989. Model calculations of thermodynamic mixture properties from direct correlation integrals. <u>Z. Phys.</u> <u>Chem. Neue Folge</u>.
- Kirkwood, J.G. and F.P. Buff. 1951. The statistical mechanical theory of solutions: I. <u>I. Chem. Phys. 19:</u> 774-777.
- Landau, L. and E. M. Lifshitz. 1980. <u>Course of Theoretical Physics</u>. Vol. 5, Part 1, Oxford: Pergamon Press.
- Lebowitz, J.L. 1964. Exact solution of generalized Percus-Yevick equation for a mixture of hard spheres. <u>Phys. Rev. A 133</u>: 895-899.
- Lepori, L. and E. Matteoli. 1988. Solute-solute-solvent interactions studied through the Kirkwood-Buff theory. 3. Effect of the pressure on G_{ij} for some aqueous and non aqueous mixtures. <u>J. Phys. Chem. 92</u>: 6997-7001.
- Lepori, L., E. Matteoli and B. Marongiu. 1988. Isothermal liquid-vapor equilibria of mixtures containing organic compounds. 3. Excess Gibbs free energies of Cyclohexane + a linear ether. <u>Fluid Phase Equilib. 42</u>: 229-240.

- Mansoori, G. A., N. F. Carnahan, K. E. Starling and T.W. Leland, 1971. Equilibrium thermodynamic properties of mixtures of hard spheres. <u>J. Chem. Phys. 54</u>: 1523-1525.
- Mansoori, G.A. and J.F. Ely. 1985. Statistical mechanical theory of local compositions. Fluid Phase Equilib. 22: 253-275.
- Matteoli, E. and L. Lepori. 1984. Solute-solute interactions in water. II. An analysis through the Kirkwood-Buff integrals for 14 organic solutes. <u>J. Chem. Phys. 80</u>: 2856-2863.
- McQuarrie, D.A. 1975. Statistical Mechanics. New York: Harper and Row.
- Nicolas, J.J., K.E. Gubbins, W.B. Street, and D.J. Tildesley. 1979. Equation of state for Lennard-Jones fluid. <u>Mol. Phys. 37</u>: 1429-1454.
- O'Connell, J.P. 1971. Thermodynamic properties of solutions based on correlation functions. <u>Mol. Phys. 20</u>: 27-33; 1981. Thermodynamic properties of solutions and the theory of fluctuations. <u>Fluid Phase Equilib. 6</u>: 21-38.
- Pearson F.J. and G. S. Rushbrooke. 1957. On the theory od binary fluid mixtures. <u>Proc. Roy. Soc. Edinburgh</u>, Sec A, A64, 305-317.
- Percus, J.K. and G.J. Yevick. 1958. Analysis of classical statistical mechanics by means of collective coordinates. <u>Phys. Rev. 110</u>: 1-13.
- Shing, K.S. 1982. Chemical Potential of Dense Fluid Mixtures from Computer Simulation. <u>Ph. D. Thesis</u>, Cornell University.
- Shing, K.S., K.E. Gubbins and K. Lucas. 1988. Henry constants in non-ideal fluid mixtures: computer simulation and theory. <u>Mol. Phys. 65</u>: 1235-1252.
- Weast R.C., M.J. Astle and Boca Raton 1989. <u>Handbook of Chemistry and Physics</u>, eds., Florida: CRC Press, Inc.