Symmetry-protected hierarchy of anomalous multipole topological band gaps in nonsymmorphic metacrystals

Xiujuan Zhang1*, Zhi-Kang Lin2*, Hai-Xiao Wang2,3*, Zhan Xiong2, Yuan Tian1, Ming-Hui Lu1,4†, Yan-Feng Chen1,4† & Jian-Hua Jiang2†

National Laboratory of Solid State Microstructures, & Department of Materials Science and Engineering, Nanjing University, Nanjing 210093, China

² School of Physical Science and Technology, & Collaborative Innovation Center of Suzhou Nano Science and Technology, Soochow University, 1 Shizi Street, Suzhou 215006, China ³ School of Physical Science and Technology, Guangxi Normal University, Guilin 541004, China

3Collaborative Innovation Center of Advanced Microstructures, Nanjing University, Nanjing 210093, China

^{*} These authors contributed equally to this work.

[†] Corresponding authors: jianhuajiang@suda.edu.cn, luminghui@nju.edu.cn, and yfchen@nju.edu.cn

Abstract

Symmetry and topology are two fundamental aspects of many quantum states of matter. Recently, new topological materials, higher-order topological insulators, were discovered, featuring, e.g., bulk-edge-corner correspondence that goes beyond the conventional topological paradigms. Here, we discover experimentally that the nonsymmorphic p4g acoustic metacrystals host a symmetry-protected hierarchy of topological multipoles: the lowest band gap has a quantized Wannier dipole and can mimic the quantum spin Hall effect, while the second band gap exhibits quadrupole topology with anomalous Wannier bands. Such a topological hierarchy allows us to observe experimentally distinct, multiplexing topological phenomena and to reveal a topological transition triggered by the geometry-transition from the p4g group to the C_{4v} group which demonstrates elegantly the fundamental interplay between symmetry and topology. Our study demonstrates an instance that classical systems with controllable geometry can serve as powerful simulators for the discovery of novel topological states of matter and their phase transitions.

Introduction

Symmetry and topology are two fundamental paradigms in the classification of matters. The fundamental interplay and relation between symmetry and topology have been intriguing for physicists for decades, since the discovery of the quantum Hall effects. Historically, the first model demonstrating the beautiful relation between symmetry and topology is the Su-Schrieffer-Heeger model 1 which shows that quantized dipole polarization of an insulator with chiral symmetry has nontrivial consequences on the edges 2 and serves as a fundamental example of charge fractionalization due to symmetry and topological principles 3.

In quantum mechanics, the bulk dipole polarization of a crystalline insulator is quantified through the Berry phase of the filled Bloch bands 4,5. In the Bloch-Wannier representation, such a dipole polarization is calibrated by the displacement of the Wannier center with respect to the center of the unit-cell. When generalized to two-dimensional (2D) and three-dimensional (3D) insulators, such quantum description of the dipole polarization can be connected, respectively, to the Hall conductance and magneto-electric polarizability which characterize the topological responses of the 2D quantum Hall insulators and the 3D time-reversal invariant topological insulators, respectively 6-8. Recently, quadrupole and octupole topological insulators were proposed 8,9, which extend band topology from dipole polarization to quadrupole and octupole

polarizations in the Bloch-Wannier representation. For instance, a 2D quadrupole topological insulator (QTI) 8-12 supports gapped edge states with quantized edge polarizations and in-gap corner states at the edge-terminating corners, demonstrating the higher-order band topology 8-23. A hallmark of the quadrupole topology is that, counter-intuitively, the corner charge is not an addictive function of the edge polarizations but determined solely by the bulk quadrupole topology. As a consequence, each corner hosts only one localized mode with a fractional charge of $\frac{1}{2}$, despite that the polarizations of the edges terminated at the corner add up to a trivial corner charge of 0 8,9.

The emergence of quadrupole topology in a crystalline insulator requires a few fundamental conditions. In the literature 8-12,23, these conditions are: (i) a pair of mirror symmetries that quantize the Wannier dipole and Wannier quadrupole and make the former vanishing, and (ii) at least two occupied bands for the realization of cancelling dipole moments. The QTI proposed in Ref. 8 is based on a square-lattice tight-binding model with π -flux per plaquette, which needs both positive and negative nearest-neighbor couplings. Such requirements impose challenges for experimental realizations. Up till now, only a few physical systems have realized the QTI phase 10-12. The 3D octupole topological insulator is even more challenging to be realized due to its complex tight-binding configurations.

In this article, using 3D-printed acoustic metamaterials with controllable geometry, we demonstrate a new pathway toward topological multipoles. We use a symmetry-based approach to achieve such a goal, where the p4g crystalline symmetry plays an essential role. We find that 2D sonic crystals (SCs) with the p4g crystalline symmetry can realize a symmetry-protected hierarchy of topological Wannier multipoles without fine-tuning (in fact, even without the guidance from any tight-binding model). In our SCs, the lowest acoustic band gap has a quantized Wannier dipole (denoted as the "dipole topological band gap" in Fig. 1a), while the second band gap has an anomalous Wannier quadrupole (denoted as the "quadrupole topological band gap" in Fig. 1a) which cannot be described by any existing theoretical model (but can be verified using Wannier bands and various other characteristics, see Supplementary Notes 1-4). In the literature, the topological Wannier dipole and Wannier quadrupole are quantized by the mirror symmetries. Counterintuitively, here, these topological Wannier multipoles are quantized without mirror symmetry but by the nonsymmorphic glide symmetries. Moreover, the anomalous quadrupole topology can be annihilated when the symmetry of the SC is tuned from the nonsymmorphic p4g group to the C_{4v} point group by

controlling the geometry of the acoustic metacrystal. The quadrupole band topology vanishes exactly at the symmetry transition point, which thus illustrates directly the fundamental interplay between symmetry and topology. We observe for the first time the symmetry-protected hierarchy of topological multipoles in acoustic metacrystals by changing the acoustic frequency, which allows multiplexing topological phenomena as benefited by the fact that there is no fermionic band-filling in acoustic systems.

Results

Acoustic metacrystals

The square-lattice SC (lattice constant a = 2 cm) has four arch-shaped scatterers in each unit-cell which are made of photosensitive resin (bulk modulus 2765 MPa, mass density 1.3 g/cm³, serving as "hard walls" for acoustic waves). The SC is fabricated using the commercial 3D-printing technology (see Materials and Methods). The geometries of the four scatterers are identical and are characterized by the arch height h, the arm length l and the arm width w, which can be tuned to tailor the acoustic bands and their topology (Fig. 1a). Those scatterers are arranged in such a way that the SC has two orthogonal glide symmetries, $G_x = \{m_x | \tau_y\}$ and $G_y = \{m_y | \tau_x\}$ where $m_x \coloneqq x \to \frac{a}{2} - x$, $m_y \coloneqq y \to \frac{a}{2} - y$, $\tau_y \coloneqq y \to y + \frac{a}{2}$ and $\tau_x \coloneqq$ $x \to x + \frac{a}{2}$ with a being the lattice constant. With the inversion (i.e., parity) and the C_4 rotation symmetries, the system has a nonsymmorphic space group of p4g. Plastic cladding boards above and below the SC structure lead to a quasi-2D acoustic system, with acoustic dispersions very close to the 2D limit for the low-lying bands (see Supplementary Note 5 for supporting data). The acoustic bands (Fig. 1b) are obtained by solving the acoustic wave equation, $\nabla^2 P = \frac{\rho}{\kappa} \frac{\partial^2}{\partial t^2} P$ (ρ and κ are the mass density and bulk modulus, respectively) for the acoustic pressure P, using a commercial finite-element software (see Materials and Methods). With excellent controllability and versatile measurement methods, macroscopic SCs have manifested themselves as an appealing platform for the study of topological phenomena in classical waves 25-36. Here, we exploit such advantages for the discovery of the symmetryprotected hierarchy of topological multipoles.

Symmetries and their consequences

At this point, it is important to point out a number of nontrivial consequences of the p4g

symmetry. First, the glide symmetries result in band-sticking effects at Brillouin zone (BZ) boundaries 37-40, leading to double degeneracy for all Bloch bands on the MX and MY lines in the BZ (Fig. 1b). This can be elucidated by introducing the anti-unitary operators $\Theta_i \equiv$ $G_i \mathcal{T}$ (i = x, y) with \mathcal{T} being the time-reversal operator. As shown in Refs. [37-40], it is straightforward to show that $\Theta_x^2 \Psi_{n,\mathbf{k}} = -\Psi_{n,\mathbf{k}}$ for $k_x = \pi/a$, and $\Theta_y^2 \Psi_{n,\mathbf{k}} = -\Psi_{n,\mathbf{k}}$ for $k_y = \pi/a$ π/a , for any acoustic Bloch wavefunction $\Psi_{n,\mathbf{k}}$ (here n and **k** are the band index and wavevector, respectively). As an analog to the Kramers theorem, these properties lead to double degeneracy at the Brillouin zone boundaries (i.e., the MX and MY lines). In this way, the glide symmetries "glue" the first and second (the third and fourth) bands together. Second, in a p4g crystal, the dipole moment is quantized as $\mathbf{p} = (\frac{1}{2}, \frac{1}{2})$, if there are an odd number of bands with parity-inversion between the Γ and X points, whereas $\mathbf{p} = (0,0)$, if there are an even number of such bands 9. From Fig. 1b, we conclude that the first acoustic band gap has a quantized dipole moment of $\mathbf{p} = (\frac{1}{2}, \frac{1}{2})$, while the second acoustic band gap has a cancelled, vanishing dipole moment. Such a vanishing dipole moment is necessary for the emergence of the quadrupole topological insulator. We prove in the Supplementary Notes 1-2 that the quadrupole topological index is quantized by the glide symmetries, revealing the picture of symmetry-protected band topology. The resultant anomalous QTI requires at least four bands below the topological band gap and thus a Wannier representation larger than that of the conventional QTIs which have only two bands below the quadrupole topological band gap. These characteristics are distinctive for the anomalous QTIs protected by the glide symmetries 40.

Wannier bands for the second band gap

We use the Wannier bands 8,9 to characterize the quadrupole topology. The Wannier bands are, e.g., the k_y dependence of the Wannier centers $v_x^{(n)}$ (n=1,2,3,4) which are obtained through the Berry phases ϕ_n of the first four acoustic bands associated with the Wilson-loop in the BZ (k_x runs from 0 to 2π , for each k_y), following the relation $v_x^{(n)} = \phi_n/2\pi$ (see Supplementary Note 3 for calculation details). Therefore, the Wannier bands are modulo 1 quantities, since the Berry phases ϕ_n are modulo 2π quantities. In our nonsymmorphic SCs, the Wannier bands are gapped and non-degenerate with two Wannier bands below (above) the

polarization gap at $v_x=0$, labeled as "1" and "2" ("3" and "4") in Fig. 1c. The two Wannier bands below the polarization gap can form two different sectors: the "sum" sector which corresponds to the sum of the two Wannier bands (labeled as "1+2" in Figs. 1d and 1e), and the "difference" sector for the difference between them (labeled as "1-2" in Figs. 1d and 1e). Similarly, the sum and difference sectors can be defined for the two Wannier bands above the polarization gap (labeled as "4+3" and "4-3" in Figs. 1d and 1e). Interestingly, the difference sector has gapped Wannier bands (see "1-2" and "4-3" in Figs. 1d and 1e) and quantized nested Wannier bands, thus yielding a nontrivial quadrupole topological index $q_{xy}=\frac{1}{2}$ (see Supplementary Notes 1 and 3 for details and the rigorous proof). In contrast, the sum sector has gapless Wannier bands and yields quantized, canceling dipole moments (note that the dipole moments in 1 + 2 and 3 + 4 sectors cancel with each other). These features signify a novel anomalous QTI protected by the p4g crystalline group, which has not yet been discovered. The intriguing nature of this anomalous QTI (Wannier bands and nested Wannier bands as well as their evolution and transitions, bulk-edge-corner correspondence and other properties) is elaborated detailedly in Supplementary Notes 1-10.

Interplay between symmetry and topology

To illustrate the relation between symmetry and topology in our acoustic metacrystals, we study the topological phase transition for the second acoustic gap which is solely triggered by tuning the geometry of the metacrystal. As shown in Fig. 2a, the continuous geometry transition is as follows: first decrease the arch height h of the arch-shaped scatterers to 0 (indicated by the first three structures), then reduce the arm-length l of the scatterers (indicated by the fourth structure), and finally increase the arm-width w of the scatterers (indicated by the fifth structure). During this transformation, at h=0, the symmetry of the SC undergoes a transition from the nonsymmorphic p4g group symmetry to symmorphic C_{4v} point group symmetry. We find that the topological transition for the second band gap takes place exactly at such a geometry transition (indicated by the third structure), which elegantly reveals the fundamental interplay between symmetry and topology.

The local density of states for the corner, edge and bulk regions (illustrated in the inset of Fig. 2b) can be used to reveal the spectral features of the topological transition accompanying the geometry transformation. The calculated density of states (see Supplementary Note 6 for calculation details) are presented in Figs. 2b-2f, corresponding to the five structures illustrated

in Fig. 2a. It is seen from Figs. 2b and 2c that the p4g SCs exhibit distinguishable features of the quadrupole topological band gap: the emergence of gapped edge states in the bulk band gap and the sharp peak of corner states within the edge gap. At the transition from the p4g nonsymmorphic symmetry to the C_{4v} point group symmetry, the bulk band gap closes and the corner states merge into the bulk spectrum (see Fig. 2d). For the gapless case (Fig. 2e), there is no spectral feature of the corner states. In the structure with the trivial band gap (Fig. 2f), the edge density of states does not exhibit a spectral gap, and no corner state is found. Moreover, outside the bulk band gap, the ratio between the corner, edge and bulk densities of states is around 0.1:0.6:1 which is the ratio between the areas of the corner, edge and bulk regions. Within the bulk band gap, the ratio between the corner and edge states is about the ratio between the areas of the corner and edge regions. These observations indicate that the corner and edge densities of states outside the bulk band gap are due to the extended bulk states, while the corner density of states within the bulk band gap is associated with edge states spreading into the corner regions. The above spectral features verify that the second acoustic band gaps of the C_{4v} SCs do not support corner states, and thus indicate their distinct band topology compared with the p4g SCs. Furthermore, as shown in the Supplementary Note 6 the topological transition is also characterized by the close of the Wannier gap as well as the band structure signatures (including both calculation and comparable experimental results). These results confirm the topological transition from the quadrupole topological band gap to the trivial band gap.

Quadrupole topological edge and corner states

We now study the anomalous quadrupole topology by directly measuring the resultant edge and corner states in the second band gap. We first measure the edge states induced by the quadrupole topology. Unlike electronic states in tight-binding models, here the acoustic waves propagate in the air regions among the plastic scatterers in our SCs. To ensure a physical edge, we introduce an air channel of width 0.25a between the SC and the hard-wall boundary made of photosensitive resin. This method is commonly used in the study of topological edge states in sonic crystals 24, 32, 33, 36. The width of such an air-channel is so narrow that the waveguide effect of the air channel (which can appear only for frequencies larger than 34 kHz) is excluded for the emergence of the edge states. In fact, the edge and corner states emerge for other widths of the air-channel as well. For instance, for the SC in Fig. 1a the edge and corner states emerge for the air-channel of width ranging from 0.2a to 0.5a. This demonstrates that the emergence

of the corner states is insensitive to the width of the air-channel. However, the width of the air-channel does affect the frequency of the corner states. We determine the width of the air-channel to ensure that the corner states merge into the bulk bands precisely at the topological transition point. In this way, the geometry effect of the air-channel on the topological phenomena is minimized.

The experimental dispersions of the edge states are derived from the Fourier transformations of the measured frequency-dependent acoustic pressure profiles along the edge (see Materials and Methods). The obtained edge dispersions agree fairly well with the calculation, demonstrating the emergence of gapped edge states due to quadrupole topology (Fig. 3a). In these measurements, the acoustic pressure profiles for the edge states are detected under the acoustic excitation from a point-like source located at the middle of the edge (Fig. 3b). The simulated acoustic pressure profile with a point source excitation under the same conditions is presented in Fig. 3c for comparison. Although the acoustic energy loss is ignored in the simulation, the measured dispersion of the edge states still agrees well with the simulation results, demonstrating that the effect of acoustic energy dissipation is rather small in our experiments. The robustness of the edge states against disorder is studied via numerical simulations in the Supplementary Note 7. Interestingly, we find that the edge states carry finite orbital angular momenta (OAM), which are manifested in two complementary ways: the phase and energy-flow distributions of the acoustic pressure fields. The phase distributions exhibit phase singularities and phase vortices, indicating finite OAM. The two edge states (labeled by the red and blue dots in Fig. 3a), which are time-reversal partners, have opposite phase winding properties, indicating opposite OAM. In addition, the distributions of the energy-flow of the acoustic pressure fields (see Materials and Methods) also indicate the finite, opposite OAM for those edge states. Figure 3a also shows that the quadrupole topological gap ranges from 10.9 kHz to 15.7 kHz, reaching a gap-to-mid-gap ratio of 37%. Besides, the edge band gap ranges from 12.5 kHz to 15.3 kHz, with a band gap ratio of 20%. These giant topological gaps lead to very strong wave confinement and enhanced wave intensity for the edge and corner states.

We then measure the corner states in a box-shaped, finite-sized structure where the SC is surrounded by hard-wall boundaries (see the inset of Fig. 4a). The calculated acoustic spectrum near the edge band gap is shown in Fig. 4a. Four degenerate acoustic modes, with each of them localized at one of the four corners, emerge in the edge band gap (Figs. 4b and 4c), which is an important feature of the quadrupole topology 8, 9. The robustness of the corner states against

disorder is studied detailedly in the Supplementary Note 7.

To confirm the coexistence of the bulk, edge and corner states in our acoustic system, we measure the frequency-resolved acoustic responses for three different types of pump-probe configurations. We denote these pump-probe configurations as the bulk-probe, edge-probe and corner-probe, separately. They are illustrated and explained in details in Fig. 4 (see the inset of Fig. 4b). The measured transmission spectra for those pump-probe configurations are shown in Fig. 4b, where we normalize the data to set the peaks of the three curves to unity. The peak of the corner-probe lies within the spectral gap of the edge-probe, while the peaks of the edgeprobe lie in the spectral gap of the bulk-probe. These spectral features, which are consistent with the calculated acoustic spectrum in Fig. 4a, agree well with the simulation of the pumpprobe transmission in the Supplementary Note 8, even though we do not include the dissipation in the simulation. Such consistency demonstrates again that the acoustic dissipation is very small in the second acoustic band gap. All those results unambiguously reveal the coexistence of the bulk, edge and corner states as dictated by the multi-dimensional bulk-edge-corner correspondence. In addition, the peak responses of the edge- and corner-probes are much stronger than the peak bulk-response, reflecting the enhancement of the acoustic field intensity at the edges and corners due to the emergence of the edge and corner states. Bearing in mind that the second band gap has vanishing dipole polarization, those experimental observations are regarded as the key features of the nontrivial quadrupole band topology 8,9 in our SC. Furthermore, we also measure the acoustic pressure profile for one corner at the peak frequency of the corner-probe. The measured acoustic pressure profile (Fig. 4c) agrees well with the theoretical acoustic pressure profile obtained from the eigen-mode calculation (Fig. 4d). Note that only one corner is measured, since the four corners are connected by the C_4 rotation symmetry and are thus equivalent (see Fig. 4d). Figure 4 shows only the absolute value of the acoustic wavefunction, while the real-parts of the corner wavefunctions from both experiments and simulation are shown in the Supplementary Note 9. Together with the pump-probe spectra, those measurements confirm that there is only one localized mode at each corner within the edge band gap, which is another important feature of the quadrupole topological insulator 8, 9. Note that the measured transmission spectra in Fig. 4b exhibit a small frequency blue-shift, compared with the calculated acoustic spectrum in the 2D limit in Fig. 4a, which can be associated with the small fabrication imprecision (about ± 0.1 mm) and the quasi-2D nature of the experimental system.

Simulating quantum spin Hall effect in the first band gap

We now show that the lowest acoustic band gap (i.e., the dipole topological gap) can mimic the quantum spin Hall effect (QSHE) and realize acoustic helical edge states. The double degeneracy at the BZ boundary induced by the glide symmetries provides an instrumental for mimicking pseudo-spin degeneracy in acoustic systems which have no internal spin (polarization) degree of freedom. As shown later, the acoustic pseudospins are emulated by the OAM of acoustic waves. Following the band-inversion picture in the Bernevig-Hughes-Zhang model for QSHE 41, the nontrivial topology of the quantum spin Hall insulator is characterized by the parity inversion at the high-symmetry points in the BZ. In our SCs, the band-inversion can be controlled by rotating the scatterers around the center of each quarter of the unit-cell (see the inset in Fig. 5a for the definition of the rotation angle θ). Differing from Fig. 2, here, the rotation of the scatterers leads to a symmetry transition from the p4g group to the pgg group.

The parity eigenvalues of the lowest two acoustic bands at the Γ , X, Y and M points are shown in Figs. 5a and 5b. The parities at the high-symmetry points in the Brillouin zone are used to determine the topological properties of the lowest band gap 6.7. We notice that the parity eigenvalues at the Γ point do not change with the rotation angle. Besides, the X (Y) point always has double degeneracy between two bands with opposite parities. The band-inversion with parity switch can take place only at the M point, as shown in Fig. 5a. Such band-inversion happens when the rotation angles is an integer of 90°, where the odd- and even-parity bands become degenerate (Figs. 5a and 5b). Note that the flat dispersion along the Γ X and MY directions at the rotation angle $\theta = 90^{\circ}$ are due to the fact that the scatterers overlap with each other and form connected "hard-walls" along the y direction and forbids wave propagation along the x direction, making the dispersion along k_x flat. This feature, which disappear for smaller scatterers, is not essential for the QSHE as shown in the Supplementary Note 11.

Fig. 5a gives the topological phase diagram for the first acoustic band gap: For the rotation angle between 90° and 180° , the band-inversion at the M point gives rise to nontrivial band topology (i.e., the acoustic QSHE); In contrast, for the rotation angles between 0° and 90° , the parities at the Γ and M points are the same, indicating trivial band topology. The former is regarded as the topological phase because the Γ and M points have opposite parities 6, 7 for $90^{\circ} < \theta < 180^{\circ}$. Since the system always has the C_2 symmetry, the topological phase diagram has a periodicity of 180° . We further employ a Hamiltonian analysis of the acoustic bands near

the M point using the $\mathbf{k} \cdot \mathbf{p}$ method, which reveals that the above two phases are similar to the QSHE and trivial phases in the Bernevig-Hughes-Zhang model 42, respectively (see Supplementary Note 12). An alternative topological theory for the first band gap based on the concept of topological crystalline insulators is presented in the Supplementary Note 13.

The helical edge states emerge in the lowest acoustic band gap at the boundary between the SCs with distinct topology (i.e., QSHE and normal band gap), as shown in Fig. 5c. The calculated and measured (using the same method as in Fig. 3) dispersions of the acoustic edge states are consistent with each other. It is noticed that the dispersions of the edge states are not well-captured for the low-frequency part. The reason is that the decreased group velocity of the edge states in the low-frequency section leads to longer propagation time and stronger propagation loss and thus yields reduced fidelity of the recorded real-space acoustic pressure profiles and the dispersions obtained from the Fourier-transformation of these profiles. The gapless nature of the acoustic helical edge states is guaranteed by the glide symmetry on the edge which protects the double degeneracy at the $k_y = \pi/a$ point (see Supplementary Note 14 for details) 21. The robustness of the edge states is elaborated via numerical simulations in the Supplementary Note 15. The pseudospin-momentum-locking feature of the edge states is illustrated in Fig. 5d, where both the phase vortices and the rotating energy-flow in the acoustic pressure profiles indicate the finite OAM of the edge states. The acoustic OAM emulate the pseudospins in the acoustic helical edge states and time-reversed states have opposite pseudospins. Besides, simulation also confirms that the edge states support one-way transport when excited by acoustic sources with finite OAM (i.e., pseudospin-selective excitations, see Supplementary Note 16).

Discussion

Beside its significance in fundamental science, the discovery of symmetry-protected hierarchy of topological multipoles in nonsymmorphic metacrystals also sheds light on material science. Since our symmetry-based approach can realize multipole topological band gaps without engineering to a target tight-binding model, it greatly reduces the difficulties and opens more possibilities in realizing multipole topological phenomena and in exploiting such phenomena for the practical applications, such as integrated topological waveguides (edge states) and cavities (corner states). Multiplexing topological phenomena in the two topological band gaps can considerably increase the capacity of topologically-protected information processing in a single chip. With the additional advantage that the topological band gaps can

be very large, our symmetry-based approach provides an appealing pathway toward multipole topological insulators which can be generalized to other physical systems (e.g., photonic systems). In addition, our study establishes a bridge between subwavelength metamaterials (artificial functional materials that are useful for a broad range of applications) and topological multipole moments without relying on tight-binding pictures which are often absent in such metamaterials. When generalized to 3D systems, our symmetry-based approach may offer a possible route towards octupole topological insulators, a novel topological state of matter yet to be discovered.

Materials and Methods

Experiments

Our SCs consist of arch-shaped scatterers made of photosensitive resin (modulus 2765 MPa, density 1.3 g cm⁻³). A stereo lithography apparatus (with a fabrication tolerance of roughly 0.1 mm) is utilized to fabricate the samples. The vertical height of the sample is 1 cm. Two boards made of photosensitive resin are used for cladding from the top and the bottom of the sample to form quasi-2D acoustic systems for the frequency range of interest (i.e., less than 20 kHz). The measured edge-state dispersions are obtained by the following procedure. We first scan the acoustic pressure field distribution along the edge for mono-frequency excitations. An acoustic transducer is placed under the sample to generate acoustic waves, which are further guided into the sample through an open channel (with a diameter of 4 mm) at the bottom of the waveguide. The channel is located at the center of the edge (marked by the red star in Fig. 3B). An acoustic detector (B&K-4939 1/4-inch microphone), whose position can be controlled by an automatic stage, is used to probe the spatial dependence of the acoustic pressure from a circular open window (with a diameter slightly larger than the detector) on the top of the cladding layer. The data are collected and analyzed by a DAQ card (NI PCI-6251). The measured acoustic pressure profiles at different frequencies are then Fourier-transformed to obtain the edge-state dispersions. The Fourier transformation is implemented by using the Matlab built-in function fft. The transmission measurements are performed using a similar setup, but with fixed positions of the source and the detector when the frequency is varied.

In the experimental measurements, the upper board of the waveguide (which is attached to an automatic stage) is required to be able to move freely, but without affecting the stabled samples, in order to record the acoustic pressure filed data. To accomplish this goal, we leave

a tiny air gap (about 1 mm) between the upper board and the samples below it. This treatment might affect our measurements and could be another reason (additional to the fabrication imperfection) that the measurements are slightly deviated from the simulations on frequencies. Additionally, the condition for the environment atmosphere that varies upon weather change might also affect the sound speed and the air mass density and is the third reason to the frequency shift between the experiments and the simulations.

The transmission spectra presented in Fig. 4b are normalized by the maximum of each measurement (i.e., the bulk-probe, edge-probe and corner-probe, respectively), so that they can be plotted at the same quantitative scale. The original, unnormalized transmission spectra are presented separately in the Supplementary Note 8. We find that the corner-probe yields a much stronger signal, more than 80 times stronger than the bulk-probe, indicating very strong enhancement of the acoustic wave intensity due to the strongly localized, subwavelength corner mode.

Simulation

Numerical simulations are performed using a commercial finite-element simulation software (COMSOL MULTIPHYSICS) via the acoustic module. The resin objects are treated as hard boundaries. In the eigen-value calculations, the Floquet periodic boundaries are implemented. The projected band structures of the ribbon-like supercells and the band spectrum of the box-shaped supercell are calculated by setting the truncation boundaries as hard boundaries. For the simulated acoustic-pressure distributions of the edge and corner states, the frequency-domain study is performed. A point source, located at the center of the edge (near the corner), is utilized to excite the edge (corner) states. The energy flow is calculated through the time-averaged Poynting vector of the acoustic fields, following $S = -(4\pi\rho f)^{-1}|P|^2\nabla\varphi$, where ρ is the density of air, f is the eigen-frequency, and |P| and φ are the amplitude and the phase of the acoustic pressure profile, respectively.

Acknowledgements

X.J.Z, Y.T, M.H.L and Y.F.C are supported by the National Natural Science Foundation of China (Grant No. 51902151, No. 11625418 and No. 51732006), the National Key R&D Program of China (2017YFA0303702, 2018YFA0306200), and the Natural Science Foundation of Jiangsu Province (Grant No. BK20190284). Z.K.L, H.X.W and J.H.J are supported by the Jiangsu Province Specially-Appointed Professor Funding and the National

Natural Science Foundation of China (Grant No. 11675116 and No. 11904060). J.H.J thanks Arun Paramekanti, Hae-Young Kee and Gil Young Cho for helpful discussions. He also thanks Sajeev John and the University of Toronto for hospitality where this work is finalized.

Author contributions

J.H.J. conceived the idea and initiated the project. J.H.J, Y.F.C and M.H.L guided the research. J.H.J, Z.K.L and H.X.W established the theory. Z.K.L, X.J.Z, X.Z and H.X.W performed the numerical calculations and simulations. X.J.Z and Y.T achieved the experimental set-up and measurements. X.J.Z, J.H.J and M.H.L performed data-analysis. All the authors contributed to the discussions of the results and the manuscript preparation. J.H.J, X.J.Z, Z.K.L and M.H.L wrote the manuscript and the Supplementary Information.

Competing Interests

The authors declare that they have no competing financial interests.

Data availability

All data are available in the manuscript and the Supplementary Information. Additional information is available from the corresponding authors through proper request.

Code availability

We use the commercial software COMSOL MULTIPHYSICS to perform the simulation and calculations. Request to the details can be addressed to the corresponding authors.

References

- 1. Su, W. P., Schrieffer, J. R. & Heeger, A. J. Solitons in polyacetylene. *Phys. Rev. Lett.* **42**, 1698-1701 (1979).
- 2. Zak, J. Berry's phase for energy bands in solids. Phys. Rev. Lett. 62, 2747-2750 (1989).
- 3. Jackiw, R. & Rebbi, C. Solitons with fermion number 1/2. *Phys. Rev. D* **13**, 3398-3409 (1976).
- 4. Resta, R. Macroscopic polarization in crystalline dielectrics: the geometric phase approach. *Rev. Mod. Phys.* **66**, 899-915 (1994).

- 5. Resta, R. Quantum-mechanical position operator in extended systems. *Phys. Rev. Lett.* **80**, 1800-1803 (1998).
- 6. Hasan, M. Z. & Kane, C. L. Colloquium: Topological insulators. *Rev. Mod. Phys.* **82**, 3045-3067 (2010).
- 7. Qi, X.-L. & Zhang, S.-C. Topological insulators and superconductors. *Rev. Mod. Phys.* 83, 1057-1110 (2011).
- 8. Benalcazar, W. A., Bernevig, B. A. & Hughes, T. L. Quantized electric multipole insulators. *Science* **357**, 61-66 (2017).
- 9. Benalcazar, W. A., Bernevig, B. A. & Hughes, T. L. Electric multipole moments, topological multipole moment pumping, and chiral hinge states in crystalline insulators. *Phys. Rev. B* **96**, 245115 (2017).
- 10. Serra-Garcia, M. et al. Observation of a phononic quadrupole topological insulator. *Nature* **555**, 342-345 (2018).
- 11. Peterson, C. W., Benalcazar, W. A., Hughes, T. L. & Bahl, G. A quantized mircowave quadrupole insulator with topological protected corner states. *Nature* **555**, 346-350 (2018).
- 12. Imhof, S. et al. Topolectrical circuit realization of topological corner states. *Nat. Phys.* 14, 925-929 (2018).
- 13. Noh, J. et al. Topological protection of photonic mid-gap defect modes. *Nat. Photon.* **12**, 408-415 (2018).
- 14. Schindler, F. et al. Higher-order topological insulators. Sci. Adv. 4, eaat0346 (2018).
- 15. Langbehn, J., Peng, Y., Trifunovic, L., von Oppen, F. & Brouwer, P. W. Reflection-symmetric second-order topological insulators and superconductors. *Phys. Rev. Lett.* **119**, 246401 (2017).
- 16. Song, Z. D., Fang, Z. & Fang, C. (d-2)-dimensional edge states of rotation symmetry protected topological states. *Phys. Rev. Lett.* **119**, 246402 (2017).
- 17. Ezawa, M. Higher-order topological insulators and semimetals on the breathing Kagome and pyrochlore lattices. *Phys. Rev. Lett.* **120**, 026801 (2018).

- 18. Schindler, F. et al. Higher-order topology in bismuth. Nat. Phys. 14, 918-924 (2018).
- 19. Xue, H., Yang, Y., Gao, F., Chong, Y. & Zhang, B. Acoustic higher-order topological insulator on a kagome lattice. *Nat. Mater.* **18**, 108-112 (2019).
- 20. Ni, X., Weiner, M., Alu´, A. & Khanikaev, A. B. Observation of higher-order topological acoustic states protected by generalized chiral symmetry. *Nat. Mater.* **18,** 113-120 (2019).
- 21. Zhang, X. et al. Second-order topology and multidimensional topological transitions in sonic crystals. *Nat. Phys.* **15**, 582-588 (2019).
- 22. Khalaf, E. Higher-order topological insulators and superconductors protected by inversion symmetry. *Phys. Rev. B* **97**, 205136 (2018).
- 23. Franca, S., van den Brink, J. & Fulga, I. C. An anomalous higher-order topological insulator. *Phys. Rev. B* **98**, 201114 (2018).
- 24. Ma, G., Xiao, M. & Chan, C. T. Topological phases in acoustic and mechanical systems. *Nature Reviews Physics* **1**, 281-294 (2019).
- 25. Chen, Z. G. et al. Accidental degeneracy of double Dirac cones in a phononic crystal. *Sci. Rep.* **4**, 4613 (2014).
- 26. Yang, Z. J., Gao, F., Shi, X. H., Lin, X., Gao, Z., Chong, Y. D. & Zhang, B. L. Topological acoustics. *Phys. Rev. Lett.* **114**, 114301 (2015).
- 27. Xiao, M. et al. Geometric phase and band inversion in periodic acoustic systems. *Nat. Phys.* **11**, 240-244 (2015).
- 28. He, C., Ni, X. Ge, H., Sun, X. C., Chen, Y.-B., Lu, M.-H., Liu, X.-P. & Chen, Y.-F. Acoustic topological insulator and robust one-way sound transport. *Nat. Phys.* **12**, 1124-1129 (2016).
- 29. Lu, J., Qiu, C., Ye, L., Fan, X., Ke, M., Zhang, F., Liu, Z. Observation of topological valley transport of sound in sonic crystals. *Nat. Phys.* **13**, 369-374 (2017).
- 30. Xiao, M., Chen, W. J., He, W. Y. & Chan, C. T. Synthetic gauge flux and Weyl points in acoustic systems. *Nat. Phys.* **11**, 920-924 (2015).
- 31. Peng, Y. G., Qin, C. Z., Zhao, D. G., Shen, Y. X., Xu, X. Y., Bao, M., Jia, H. & Zhu, X. F.

- Experimental demonstration of anomalous Floquet topological insulator for sound. *Nat. Commun.* **7**, 13368 (2016).
- 32. Li, F. et al. Weyl points and Fermi arcs in a chiral phononic crystal. *Nat. Phys.* **14**, 30-34 (2017).
- 33. He, H. et al. Topological negative refraction of surface acoustic waves in a Weyl phononic crystal. *Nature* **560**, 61-64 (2018).
- 34. Wen, X., Qiu, C., Qi, Y., Ye, L., Ke, M., Zhang, F. & Liu, Z. Acoustic Landau quantization and quantum-Hall-like edge states. *Nat. Phys.* **15**, 352-356 (2019).
- 35. Peri, V., Serra-Garcia, M., Ilan, R. & Huber, S. D. Axial-field-induced chiral channels in an acoustic Weyl system. *Nat. Phys.* **15**, 357-361 (2019).
- 36. Yang, Y. et al. Topological triply degenerate point with double Fermi arcs. *Nat. Phys.* **15**, 645–649 (2019).
- 37. Parameswaran, S. A., Turner, A. M., Arovas, D. P. & Vishwanath, A. Topological order and absence of band insulators at integer filling in non-symmorphic crystals. *Nat. Phys.* **9**, 299-303 (2013).
- 38. Wang, H.-X., Chen, Y., Hang, Z. H., Kee, H.-Y. & Jiang, J.-H. Type-II Dirac photons. *npj Quantum Mater.* **2**, 54 (2017).
- 39. Lin, J. Y., Hu, N. C., Chen, Y. J., Lee, C. H. & Zhang, X. Line nodes, Dirac points and Lifshitz transition in 2D nonsymmorphic photonic crystals. *Phys. Rev. B* **96**, 075438 (2017).
- 40. Lin, Z.-K., Wang, H.-X., Lu, M.-H. & Jiang, J.-H. Nonsymmorphic topological quadrupole insulator in sonic crystals. Preprint at https://arxiv.org/abs/1903.05997 (2019).
- 41. Bernevig, B. A., Hughes, T. L., & Zhang, S.-C. Quantum spin Hall effect and topological phase transition in HgTe quantum wells. *Science* **314**, 1757-1761 (2006).
- 42. Fu, L. & Kane, C. L. Topological insulators with inversion symmetry. *Phys. Rev. B* **76**, 045302 (2007).

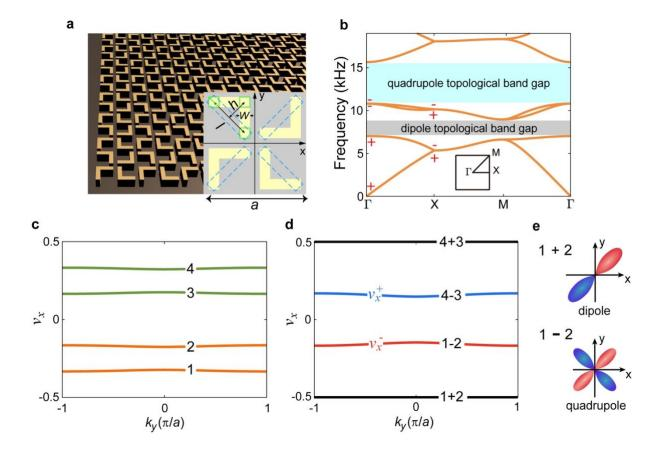


Figure 1 | Symmetry-protected hierarchy of anomalous topological multipoles in nonsymmorphic sonic crystals a, A bird's-eye view of the 2D nonsymmorphic sonic crystal confined by plastic boards from below and above (not shown). Inset illustrates the unit-cell structure with four arch-shaped scatterers made of photosensitive resin using commercial 3D-printing technology. b, Acoustic bands and the hierarchy of multipole topological band gaps. The dipole and (anomalous) quadrupole are quantized and protected by the glide symmetries in the p4g group. Inset: Brillouin zone. Symbols +/- represent even/odd parity, respectively, at the Γ and X points in the Brillouin zone. c, Gapped and nondegenerate Wannier bands for the anomalous quadrupole topological gap. d, Wannier bands for the sum ("1+2" and "4+3") and difference ("1-2" and "4-3") sectors. e, Schematic illustration of the linear combinations of the Wannier orbits in different sectors ("1+2" and "1-2"), which yields the anomalous quadrupole topology. Unit-cell geometry parameters are h = 0.21a, l = 0.42a, w = 0.1a and a = 2 cm.

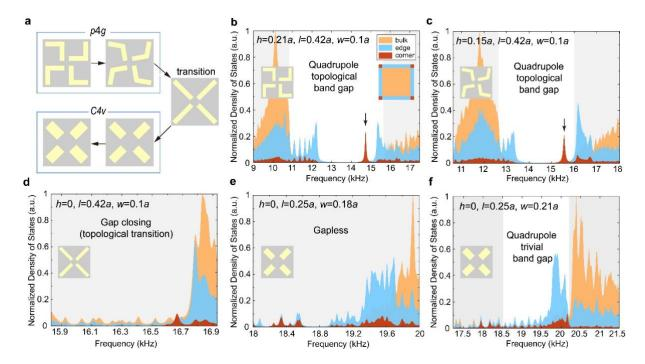
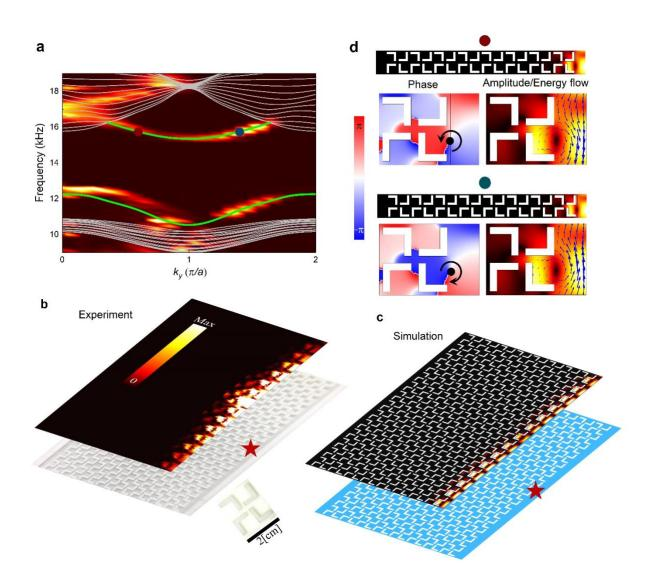


Figure 2 | Topological phase transitions in the second band gap. a, Topological phase transitions induced by continuously tuning the geometry (indicated by the arrows): first decrease the arch height h to 0 (the first three structures), then reduce the length l (the fourth structure), and finally increase the width w (the fifth structure). The first two structures have p4g symmetry, while the others have C_{4v} symmetry. Geometry parameters are given in each figure. b-f, Calculated local density-of-states for the corner, edge and bulk regions. The densities-of-states are normalized so that the peak values in the figures are 1. Here a.u. stands for arbitrary units. The corner, edge and bulk regions are sketched in the inset of b. The calculations are performed on a box-shaped finite structure consisting of 10×10 sonic crystal unit-cells enclosed by hard-wall boundaries. An air channel of width 0.25a separates the sonic crystal and the hard-wall boundaries to ensure the physical edges and corners for the acoustic waves.



 $Figure \ 3\ |\ Gapped\ topological\ edge\ states\ induced\ by\ anomalous\ quadrupole\ in\ the\ second$

band gap. a, Measured (hot color) and calculated (green) dispersions of the acoustic edge states. Gray curves represent calculated acoustic bulk bands. **b** and **c**, Top: measured and simulated acoustic pressure profiles of the edge states launched by a point-like source (indicated by the red stars), respectively; Below: photo of the fabricated sample and the illustration of the structure, respectively. Inset in **b**: photo of a unit-cell. **d**, Acoustic pressure profiles for the two edge states marked by the red and blue dots in **a**, with phase, amplitude and Poynting vectors (blue arrows) shown near the edge. Phase vortex centers and phase winding directions are marked by the black dots and arrows, respectively. The edge is formed between the sonic crystal and the hard-wall boundary made of photosensitive resin. Unit-cell geometry parameters are the same as in Fig. 1.

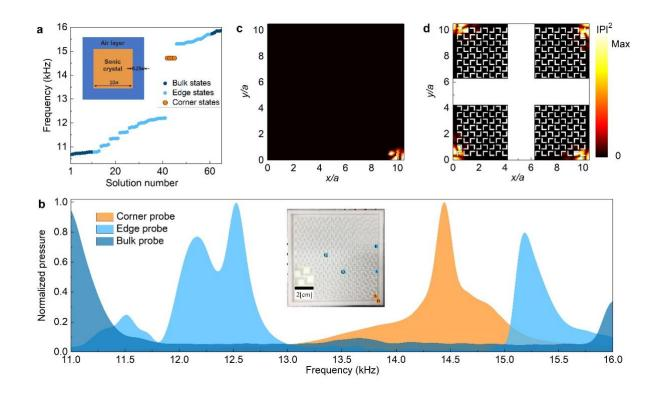


Figure 4 | Topological corner and edge states in the second band gap due to the anomalous quadrupole. a, Calculated acoustic spectrum for a box-shaped finite structure consisting of 10×10 sonic crystal unit-cells enclosed by hard-wall boundaries with an air channel of width 0.25a separating them. b, Frequency-resolved transmission spectra for three pump-probe configurations: bulk-probe, edge-probe and corner-probe. Inset: photo of the sample with a zoom-in photo of the unit-cell. Source ("S") and detector ("D") for each pump-probe configuration (including the bulk-, edge- and corner-probes) are marked in the inset using the same color as that of the corresponding transmission curve. c and d, Measured and simulated acoustic pressure profiles of the corner states, respectively. Four degenerate corner states (related by the C4 rotation) are shown in d, while only one of them is measured in c. Unit-cell geometry parameters are the same as in Fig. 1.

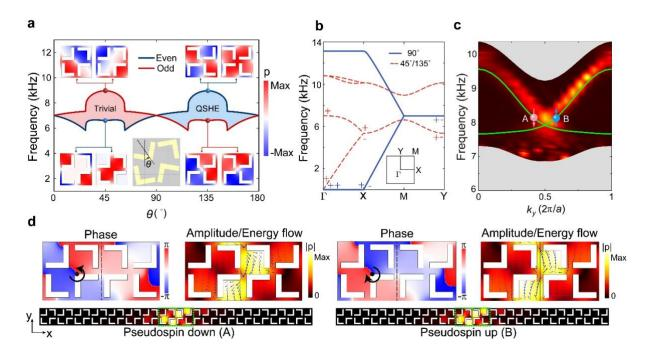


Figure 5 | Acoustic quantum spin Hall effect and helical edge states in the lowest band gap. a, Evolution of the bulk bands and parities at the M point (including two doublets of even and odd parities) by tuning the rotation angle of the scatterers θ (defined in the inset). Acoustic pressure profiles of the doublets at the four marked points are shown as the insets. The parity-inversion indicates that the blue region mimics the quantum spin Hall insulator in acoustic systems, while the red region corresponds to trivial band gaps. b, Acoustic bands for $\theta = 90^{\circ}$, 45° and 135° . The symbols +/- represent, respectively, the even/odd parity for the Γ , X and Y points for the lowest two bands. c, Measured (hot color) and calculated (green) dispersions of helical edge states in the lowest band gap at the boundary between two sonic crystals with different θ 's, 45° and 135° . The gray regions denote the bulk bands. d, Acoustic pressure profiles for two edge states marked by the red and blue dots in c, with amplitude (hot color), Poynting vectors (blue arrows) and phase profiles shown near the boundary (the green-box regions at the bottom panel). Geometry parameters (except the rotation angle θ) are the same as in Fig. 1.