# A Variational Inference based Detection Method for Repetition Coded Generalized Spatial Modulation

Jinho Choi

Abstract—In this paper, we consider a simple coding scheme for spatial modulation (SM), where the same set of active transmit antennas is repeatedly used over consecutive multiple transmissions. Based on a Gaussian approximation, an approximate maximum likelihood (ML) detection problem is formulated to detect the indices of active transmit antennas. We show that the solution to the approximate ML detection problem can achieve a full coding gain. Furthermore, we develop a low-complexity iterative algorithm to solve the problem with low complexity based on a well-known machine learning approach, i.e., variational inference. Simulation results show that the proposed algorithm can have a near ML performance. A salient feature of the proposed algorithm is that its complexity is independent of the number of active transmit antennas, whereas an exhaustive search for the ML problem requires a complexity that grows exponentially with the number of active transmit antennas.

Index Terms—Spatial Modulation; Index Modulation; Repeated Transmit Diversity; Variational Inference

#### I. INTRODUCTION

In wireless communications, multiple-input multiple-output (MIMO) systems play a crucial role in improving the spectral efficiency by exploiting multiple antennas [1], [2] and have been actively considered for cellular systems, e.g., long-term evolution (LTE) [3] and fifth generation (5G) systems [4].

There have been various transmission schemes over MIMO channels that have different advantages and characteristics due to the fundamental tradeoff between diversity and multiplexing gain of MIMO channels [5]. In [6], a simple but efficient approach to exploit the spatial multiplexing gain of MIMO channels is proposed without channel state information (CSI) at the transmitter. This approach, which is called spatial modulation (SM), considers multiple transmit antennas as additional constellation points and uses one transmit antenna at a time, which requires a single radio frequency (RF) chain. As a result, although there can be a number of transmit antennas, the transmitter' cost can be low. In [7], the optimal detection for SM is studied with performance analysis. In [8] [9], it is shown that the complexity of the maximum likelihood (ML) detection involving joint detection of the transmit antenna index and of the transmitted symbol can be low if a square-quadrature amplitude modulation (QAM) or phase shift keying (PSK) is employed. With multiple RF chains, SM can be further generalized where more than one transmit antenna can be active at a time as an index modulation (IM) scheme in the space domain [10]-[13]. The resulting SM is called generalized SM. Throughout the paper, we consider generalized SM and call it SM for convenience (i.e., SM implies GSM in this paper).

Since the detection performance of active transmit antennas in SM is limited, various transmit diversity schemes or channel coding approaches are considered. For example, in [14]–[16], various designs for trellis coded SM (TCSM) are considered with channel coding for SM, and in [17], [18], space-time block coding is applied to SM. Spatial and temporal modulation schemes based on space-time block coding are studied for a high diversity gain and a low error rate in [19], [20]. Since SM is an IM scheme, certain transmit diversity techniques used for other IM schemes such as orthogonal frequency division multiplexing (OFDM) with IM [21] can be applied. Among them, we can consider a simple but effective approach studied in [22], where the same set of active indices is repeatedly used over consecutive multiple transmissions in order to provide a coding gain in detecting active indices.

In this paper, we apply the transmit scheme considered in [22] to SM. Throughout the paper, under the assumption of perfect CSI at a receiver, in order to detect the indices of active transmit antennas with low computational complexity, we propose an iterative algorithm based on a well-known machine learning approach, i.e., variational inference [23], [24]. The proposed iterative algorithm is to find an approximate solution to an ML detection problem that is formulated using a Gaussian approximation. Thanks to the Gaussian approximation, it is possible to find low-complexity updating rules for the proposed iterative algorithm and the resulting computational complexity becomes independent of the number of active transmit antennas. This feature is attractive since the optimal ML approach has a computational complexity that grows exponentially with the number of active transmit antennas.

It is noteworthy that an ML approach is also studied in [25], [26]. In particular, as in [25], we focus on the detection of active transmit antennas assuming that the data symbols of active antennas are Gaussian (which is a Gaussian approximation). However, in this paper, the activity of each transmit antenna is modeled by an independent Bernoulli random variable to avoid an exhaustive search using the variational inference for the detection of active antennas. On the other hand, an exhaustive search for the detection of active antennas is considered in [25], [26].

The main contributions of the paper are two-fold. First, we propose a transmit coding scheme for SM to allow a reliable detection of IM bits and show that a full transmit coding gain can be achieved by deriving an approximate expression for the probability of index error. Secondly, in order to lower the computational complexity of the detection, we consider

The author is with the School of Information Technology, Deakin University, Burwood, VIC 3125, Australia (e-mail: jinho.choi@deakin.edu.au).

a two-step approach and propose a low-complexity iterative algorithm for the first step based on variational inference. The resulting approach can also provide an approximate solution to the ML problem in [25], [26] with the complexity that grows linearly with the number of transmit antennas and is independent of the number of active transmit antennas. On the other hand, the complexity of the approaches in [25], [26] grows exponentially with the number of active transmit antennas.

The rest of the paper is organized as follows. Section II presents a system model for SM with a transmit coding scheme. Based on a Gaussian approximation, we formulate an approximate ML problem to detect the indices of active transmit antennas in Section III. In Section IV, we apply variational inference to the approximate ML problem and develop an iterative algorithm. A performance analysis is carried out in Section V to find the probability of index error of the approximate ML problem. We present simulation results in Section VI and conclude the paper with some remarks in Section VII.

*Notation*: Matrices and vectors are denoted by upper- and lower-case boldface letters, respectively. The superscripts T and H denote the transpose and complex conjugate, respectively. The *p*-norm of a vector **a** is denoted by  $||\mathbf{a}||_p$  (If p = 2, the norm is denoted by  $||\mathbf{a}||$  without the subscript). The support of a vector is denoted by  $\sup p(\mathbf{x})$  (which is the index set of the non-zero elements of  $\mathbf{x}$ ).  $\mathbb{E}[\cdot]$  and  $\operatorname{Var}(\cdot)$  denote the statistical expectation and variance, respectively.  $\mathcal{CN}(\mathbf{a}, \mathbf{R})$  represents the distribution of circularly symmetric complex Gaussian (CSCG) random vectors with mean vector **a** and covariance matrix **R**.

#### **II. SYSTEM MODEL**

Suppose that there are L transmit and N receive antennas and denote by **H** the MIMO channel matrix of size  $N \times L$ . Let  $s_l$  denote the signal to be transmitted through the *l*th transmit antenna. The received signal vector is given by

$$\mathbf{y} = \mathbf{H}\mathbf{s} + \mathbf{n},\tag{1}$$

where  $\mathbf{s} = [s_1 \ \dots \ s_L]^{\mathrm{T}}$  is the symbol vector and  $\mathbf{n} \sim$  $\mathcal{CN}(0, N_0 \mathbf{I})$  is the background noise. In SM [12], there are a few RF chains, say K, and only K symbols are non-zero, while the other symbols are zero. For convenience, the transmit antennas corresponding to non-zero symbols are referred to as active transmit antennas and K is referred to as the number of active transmit antennas. Clearly,  $K \leq L$ . In addition, let  $\mathcal{I}$  denote the set of the indices of active transmit antennas, while the indices of active transmit antennas are referred to as active indices for convenience. In addition, a non-zero symbol,  $|s_l| > 0$ , is called data modulation (DM) symbol. Denote by  $\mathcal S$  the alphabet of DM symbols. The mean and variance of a non-zero DM symbol, i.e.,  $|s_l| > 0$ , are assumed to be 0 and  $\sigma_s^2$ , respectively. For equally likely DM symbols, we have  $\sigma_s^2 = \mathbb{E}[|s|^2] = \frac{1}{|S|} \sum_{s \in S} |s|^2$ . While DM symbols can represent information bits, which are referred to as DM bits, as in conventional modulation schemes, the index set of nonzero symbols or the indices of active transmit antennas can also represent information bits that are referred to IM bits. The number of IM bits is given by  $B_{im} = \lfloor \log_2 {L \choose K} \rfloor$ .

In general, provided that the set of active indices is correctly decided, the detection of DM symbols can be reliably performed using various MIMO detectors for a sufficiently small K [27], [28]. On the other hand, the detection performance of active indices or IM bits can be relatively poor (especially, when L > N) for low and moderate signal-to-noise ratio (SNR) [16]. To avoid this problem, we can consider a modification of SM with multiple symbol vectors based on the approach in [22]. Suppose that a slot consists of M consecutive symbol vectors, where M is referred to as the slot length. For each symbol vector in a slot, different DM bits are transmitted, while the IM bits are fixed. In this case, the *m*th received signal vector can be given by

$$\mathbf{y}_m = \mathbf{H}\mathbf{s}_m + \mathbf{n}_m, \ m = 1, \dots, M, \tag{2}$$

where  $\mathbf{s}_m$  is the *m*th symbol vector and  $\mathbf{n}_m \sim \mathcal{CN}(0, N_0 \mathbf{I})$  is the background noise. Since the same IM bits are transmitted, we have

$$\mathcal{I} = \operatorname{supp}(\mathbf{s}_m), \ m = 1, \dots, M.$$
(3)

The resulting SM with repeated uses of the same set of active indices is referred to as repetition coding SM (RCSM) in this paper. The total number of bits per slot that can be transmitted by RCSM becomes  $B_{\text{total}} = MK \log_2 |\mathcal{S}| + \lfloor \log_2 {L \choose K} \rfloor$ , where  $|\mathcal{S}|$  is assumed to be a power of 2, and the number of bits per symbol becomes

$$B_{\text{sym}} = K \log_2 |\mathcal{S}| + \frac{\lfloor \log_2 {\binom{L}{K}} \rfloor}{M}.$$
 (4)

Clearly, the spectral efficiency decreases with M. However, we expect to have a higher coding gain for a large M, which results in a more reliable detection for IM bits.

#### **III. ML APPROACH TO INDEX DETECTION**

In this section, we consider an ML detection approach for IM bits or active indices in RCSM. Throughout the paper, we assume that the receiver has perfect CSI.

Prior to the discussion of an ML approach to detect the set of active indices, we consider a simple low-complexity detection method based on the correlators. The detection of active indices is similar to the detection of the spreading codes that are used by multiple users in the context of code division multiple access (CDMA). Assuming that each column of H as a spreading code, the energy of the correlator can be used to decide whether or not the corresponding transmit antenna is active. To this end, the energy of the *l*th correlator can be defined as  $\rho_l = \sum_{m=1}^{M} |\mathbf{h}_l^{\mathrm{H}} \mathbf{y}_m|^2$ , where  $\mathbf{h}_l$  denotes the *l*th column vector of H. Denote by  $\hat{l}(k)$  the index corresponding to the *k*th largest energy of the correlator output. Then, the set of active indices can be estimated as

$$\hat{\mathcal{I}}_{\text{corr}} = \{\hat{l}(1), \dots, \hat{l}(K)\}.$$
(5)

This approach could provide a reasonably good performance if the  $\mathbf{h}_l$ 's are orthogonal or  $N \gg K$ . The computational complexity of the correlator based detector is O(LN). If N is not sufficiently large, the correlator based detector cannot provide a good performance. Thus, we may need to consider an optimal approach [7], [12]. For convenience, let

$$x_l = \begin{cases} 1, & \text{if } |s_{m,l}| > 0\\ 0, & \text{if } |s_{m,l}| = 0, \end{cases}$$

where  $s_{m,l}$  represents the *l*th element of  $\mathbf{s}_m$ . Let  $\mathbf{x} = [x_1 \dots x_L]^T$ , which is referred to as the index vector. In addition, define

$$\mathcal{X}_{K} = \{ \mathbf{x} \mid ||\mathbf{x}||_{0} = K, \ x_{l} \in \{0, 1\} \}.$$
 (6)

The ML detection problem can be formulated as

$$\{\hat{\mathbf{s}}_{m}, \mathbf{x}\} = \operatorname*{argmax}_{\mathbf{x} \in \mathcal{X}_{K}, [\mathbf{s}_{m}]_{\mathbf{x}} \in \mathcal{S}^{K}} f(\mathbf{y} \mid \{\mathbf{s}_{m}\}, \mathbf{x})$$
$$= \operatorname*{argmax}_{\mathbf{x} \in \mathcal{X}_{K}} \max_{[\mathbf{s}_{m}]_{\mathbf{x}} \in \mathcal{S}^{K}} f(\mathbf{y} \mid \{\mathbf{s}_{m}\}, \mathbf{x}),$$
(7)

where  $f(\mathbf{y} | \{\mathbf{s}_m\}, \mathbf{x})$  is the likelihood function of  $\{\mathbf{s}_m\}$  and  $\mathbf{x}$  for given  $\mathbf{y} = [\mathbf{y}_1^T \dots \mathbf{y}_M^T]^T$  and  $[\mathbf{s}]_{\mathbf{x}}$  represents the subvector of  $\mathbf{s}$  obtained by taking the elements corresponding to the non-zero elements of  $\mathbf{x}$ . Unfortunately, the complexity to solve (7) is prohibitively high. To lower the complexity, we may consider a suboptimal two-step approach. In the first step, we detect the support of  $\mathbf{s}_m$ , i.e.,  $\mathcal{I}$ . Once an estimate of  $\mathcal{I}$  is available, the detection of the non-zero elements of  $\mathbf{s}_m$  are carried out in the second step. Since the second step is the conventional MIMO detection, throughout the paper, we mainly focus on the first step, which is referred to as the support or index detection.

For the first step, we can consider the ML detection of  $\mathcal{I}$  or x for given y as follows:

$$\hat{\mathbf{x}} = \operatorname*{argmax}_{\mathbf{x} \in \mathcal{X}_K} f(\mathbf{y} \,|\, \mathbf{x}), \tag{8}$$

where

$$f(\mathbf{y} \mid \mathbf{x}) = \prod_{m=1}^{M} \sum_{\mathbf{s}_{m}} f(\mathbf{y}_{m} \mid \mathbf{s}_{m}, \mathbf{x}) \operatorname{Pr}(\mathbf{s}_{m} \mid \mathbf{x}).$$
(9)

The likelihood function of  $\mathbf{x}$  in (9) is a Gaussian mixture. Thus, the computational complexity to find the likelihood function of  $\mathbf{x}$  for given  $\mathbf{y}$  in (9) can be high due to the summation over  $\mathbf{s}_m$ . To avoid this problem, we resort to an approximation.

For given  $\mathbf{x}, \mathbf{s}_m$  can also be expressed as

$$\mathbf{s}_m = \mathbf{D}_m \mathbf{x},\tag{10}$$

where  $\mathbf{D}_m = \operatorname{diag}(d_{m,1}, \ldots, d_{m,L})$  is a diagonal matrix. Clearly,  $d_{m,l} = s_{m,l}$  if  $x_l = 1$ . Otherwise,  $d_{m,l}$  can be any non-zero element in S. Let us employ an Gaussian approximation where the  $d_{m,l}$ 's are assumed to be CSCG random variables with zero-mean and variance  $\sigma_s^2$ . Furthermore, for convenience, we assume that  $\sigma_s^2 = 1$ , while  $N_0$  becomes  $\gamma^{-1}$ , where  $\gamma$  represents the SNR, which is given by  $\gamma = \frac{\mathbb{E}[|s|^2]}{N_0}$ . Based on the Gaussian approximation, for given x and **H**, we have

$$\mathbf{y}_{m} | \mathbf{x} \sim f(\mathbf{y}_{m} | \mathbf{x}) \approx f_{\text{ga}}(\mathbf{y}_{m} | \mathbf{x})$$
$$= \mathcal{CN}(\mathbf{0}, \mathbf{H}\mathbf{R}_{\mathbf{x}}\mathbf{H}^{\text{H}} + \gamma^{-1}\mathbf{I}), \quad (11)$$

where

$$\mathbf{R}_{\mathbf{x}} = \operatorname{diag}(x_1, \dots, x_L). \tag{12}$$

Then, the index detection based on the approximate likelihood function in (11) can be carried out as follows:

$$\hat{\mathbf{x}}_{\text{ga}} = \underset{\mathbf{x}\in\mathcal{X}_{K}}{\operatorname{argmax}} \prod_{m=1}^{M} f_{\text{ga}}(\mathbf{y}_{m} \,|\, \mathbf{x})$$
$$= \underset{\mathbf{x}\in\mathcal{X}_{K}}{\operatorname{argmin}} \sum_{m=1}^{M} \mathbf{y}_{m}^{\text{H}} \mathbf{V}(\mathbf{x}) \mathbf{y}_{m} + M\phi(\mathbf{x}), \qquad (13)$$

where  $\mathbf{V}(\mathbf{x}) = (\mathbf{H}\mathbf{R}_{\mathbf{x}}\mathbf{H}^{\mathrm{H}} + \gamma^{-1}\mathbf{I})^{-1}$  and  $\phi(\mathbf{x}) = \ln \det(\mathbf{H}\mathbf{R}_{\mathbf{x}}\mathbf{H}^{\mathrm{H}} + \gamma^{-1}\mathbf{I})$ . The detection problem in (13) is also considered (with M = 1) in [25], [26].

In RCSM, we expect to have a coding gain of M in detecting the set of active indices,  $\mathcal{I}$ , or x. However, in (13), since the approximate ML formulation is considered to lower the complexity, it is not clear whether or not the detection based on (13) can exploit a full coding gain. Fortunately, as will be shown in Section V, the solution to (13) can achieve a full transmit coding gain, M.

Thanks to the Gaussian approximation, the complexity to find the likelihood for given  $\mathbf{x}$  can be low compared to that in (9). However, the approximate ML formulation in (13) requires a complexity that is proportional to  $|\mathcal{X}_K|$  if an exhaustive search is used. In the next section, we apply a well-known machine learning approach to find an approximate solution to (13) with low complexity.

# IV. APPLICATION OF VARIATIONAL INFERENCE FOR INDEX DETECTION

In this section, we consider a variational inference approach [23], [24] for the index detection to solve (13) with low complexity, where a soft-decision of  $\mathbf{x}$  (rather than a hard-decision) is considered.

#### A. Variational Inference based Detection

We assume that the elements of x are independent random variables in (13), which are seen as the latent variables. In particular, we consider the following assumption.

A0) The  $x_l$ 's are independent binary random variables and denote by  $q_l$  the probability that  $x_l = 1$ , i.e.,  $q_l = \Pr(x_l = 1)$ , which is referred to as the variational probability.

In the context of variational inference [23], [24], [29], the estimation of x becomes the following optimization problem:

$$\mathbf{q}^{*} = \operatorname*{argmin}_{\mathbf{q} \in \mathcal{Q}} \operatorname{KL}\left(\mathbf{q} || \operatorname{Pr}(\mathbf{x} | \mathbf{y})\right), \tag{14}$$

where Q represents the collection of all the possible distributions of  $\mathbf{q} = [q_1 \dots q_L]^T$ ,  $\Pr(\mathbf{x} | \mathbf{y})$  is the a posteriori probability of  $\mathbf{x}$ , and  $\operatorname{KL}(\cdot)$  is the Kullback-Leibler (KL) divergence [30]. Then, from  $\mathbf{q}^*$ , the estimate of  $\mathbf{x}$  can be found as

$$\hat{x}_l = \begin{cases} 1, \text{ if } q_l^* \text{ is one of the } K \text{ largest values of } \mathbf{q}^* \\ 0, \text{ o.w.} \end{cases}$$
(15)

As shown in [24], the minimization of the KL divergence in (14) is equivalent to the maximization of the evidence lower bound (ELBO), which is given by

$$\text{ELBO}(\mathbf{q}) = \mathbb{E}[\ln f(\mathbf{y}, \mathbf{x})] - \mathbb{E}[\ln \Pr(\mathbf{x})], \quad (16)$$

where the expectation is carried out over  $\mathbf{x}$  under the assumption of **A0**. Let  $\mathbf{x}_{-l} = [x_1 \ \dots \ x_{l-1} \ x_{l+1} \ \dots \ x_L]^{\mathrm{T}}$ . Then, for given  $\mathbf{x}_{-l}$ , it can be shown that

$$q_l \propto \exp\left(\mathbb{E}_{-l}[\ln f(x_l \,|\, \mathbf{x}_{-l}, \mathbf{y})]\right),\tag{17}$$

where the expectation, denoted by  $\mathbb{E}_{-l}$ , is carried out over  $\mathbf{x}_{-l}$ . The coordinate ascent variational inference (CAVI) algorithm [23], [24] is to update  $q_l$ , l = 1, ..., L, with fixing the other variational distributions,  $\mathbf{q}_{-l}$ , through iterations.

To perform the CAVI algorithm, we need to find  $Pr(x_l | \mathbf{y}, \mathbf{x}_{-l})$  or  $\ln Pr(x_l | \mathbf{y}, \mathbf{x}_{-l})$ . It can be shown that

$$\ln \Pr(x_l \mid \mathbf{y}, \mathbf{x}_{-l}) = \ln \frac{f(\mathbf{x}, \mathbf{y})}{f(\mathbf{y}, \mathbf{x}_{-l})} = \ln \frac{f(\mathbf{x}, \mathbf{y})}{\sum_{x_l} f(\mathbf{y}, \mathbf{x})}$$
$$= \ln f(\mathbf{x}, \mathbf{y}) + \text{const.}$$
$$= \ln f(\mathbf{y} \mid \mathbf{x}_{-l}, x_l) + \text{const.},$$
(18)

where the third equality is due to the fact that  $\sum_{x_l} f(\mathbf{y}, \mathbf{x})$ does not depend on  $x_l$  (and can be treated as a constant) and the fourth equality is due to the assumption that  $\Pr(\mathbf{x})$  is the same for all  $\mathbf{x} \in \mathcal{X}_K$ . Thus, for the updating in (17), we can carry out the expectation over  $\mathbf{x}_{-l}$  as follows:

$$\mathbb{E}_{-l}[\ln \Pr(x_l \mid \mathbf{y}, \mathbf{x}_{-l})] = \mathbb{E}_{-l}[\ln f(\mathbf{y} \mid \mathbf{x}_{-l}, x_l)] + C_1$$
  

$$\approx -\sum_{\substack{m=1 \ -M} \mathbb{E}_{-l}[\mathbf{V}(\mathbf{x})]\mathbf{y}_m$$
  

$$-M\mathbb{E}_{-l}[\phi(\mathbf{x})] + C_2, \quad (19)$$

where the approximation is due to the Gaussian approximation as in (13), and  $C_1$  and  $C_2$  are constants.

As shown in (19), we need to obtain  $\mathbb{E}_{-l}[\mathbf{V}(\mathbf{x})]$  and  $\mathbb{E}_{-l}[\phi(\mathbf{x})]$  as closed-form expressions to perform (17). Unfortunately, it is not easy to find closed-form expressions. However, we can find tight bounds in the following lemma.

Lemma 1. Under the assumption of A0, we have

$$\mathbb{E}_{-l}[\mathbf{V}(\mathbf{x})] \succeq \mathbf{R}_{l}(x_{l})^{-1}$$
$$\mathbb{E}_{-l}[\phi(\mathbf{x})] \le \ln \det \mathbf{R}_{l}(x_{l}), \qquad (20)$$

where  $\mathbf{R}_l(x_l) = \mathbf{h}_l \mathbf{h}_l^H x_l + \sum_{t \neq l} \mathbf{h}_t \mathbf{h}_t^H q_t + \gamma^{-1} \mathbf{I}$  and  $\mathbf{A} \succeq \mathbf{B}$ implies that  $\mathbf{A} - \mathbf{B}$  is positive semidefinite. The inequalities in (20) are tight if  $q_t \to 0$  or 1 for  $t \in \{1, \dots, l-1, l+1, \dots, L\}$ .

Proof: See Appendix A.

For the CAVI algorithm with the approximations in (20), let

$$\mathbf{R}_{l}^{(i)}(x_{l}) = \mathbf{h}_{l}\mathbf{h}_{l}^{\mathrm{H}}x_{l} + \sum_{t < l}\mathbf{h}_{t}\mathbf{h}_{t}^{\mathrm{H}}q_{t}^{(i)}$$
$$+ \sum_{t > l}\mathbf{h}_{t}\mathbf{h}_{t}^{\mathrm{H}}q_{t}^{(i-1)} + \gamma^{-1}\mathbf{I}, \qquad (21)$$

where the superscript (i) represents the *i*th iteration (i.e., *i* is used for the iteration index). Then, the term on the right-hand side (RHS) in (17) can be approximated by

$$\chi_{l}^{(i)}(x_{l}) = e^{-\sum_{m=1}^{M} \mathbf{y}_{m}^{H} \mathbf{R}_{l}^{(i)}(x_{l})^{-1} \mathbf{y}_{m} - M \ln \det(\mathbf{R}_{l}^{(i)}(x_{l}))},$$
  
$$x_{l} \in \{0, 1\},$$
(22)

which is an estimate of  $e^{\mathbb{E}_{-l}[\ln f(x_l | \mathbf{x}_{-l}, \mathbf{y})]}$  in (17) with the approximations in (20). For the normalization, let  $\bar{\chi}_l^{(i)} = \frac{\chi_l^{(i)}(1)}{\chi_l^{(i)}(0) + \chi_l^{(i)}(1)}$ . Then, the updating rule for the CAVI algorithm can be given by

$$q_l^{(i)} = (1 - \mu)q_l^{(i-1)} + \mu\bar{\chi}_l^{(i)}, \ l = 1, \dots, L,$$
(23)

where  $\mu \in [0, 1]$  is the step-size. In each iteration, the updating is carried out in the ascending order, i.e., from l = 1 to L.

After a number of iterations, we can decide the set of active indices with the  $x_l$ 's corresponding to the K largest values of  $q_l^{(N_{\text{run}})}$ , where  $N_{\text{run}}$  denotes the number of iterations of the CAVI algorithm. The corresponding set of estimated active indices is denoted by  $\hat{\mathcal{I}}_{\text{cavi}}$ .

#### B. Low-Complexity Updating Rules

From (22), we can see that the computational complexity of the CAVI algorithm depends on the complexity to perform the matrix inversion (i.e,  $\mathbf{R}_l^{(i)}(x_l)^{-1}$ ) and the determinant (i.e,  $\det(\mathbf{R}_l^{(i)}(x_l))$ ). Since the size of  $\mathbf{R}_l^{(i)}(x_l)$  is  $N \times N$ , the complexity might be prohibitively high if N is large. However, from (21), we can see that

$$\mathbf{R}_{l+1}^{(i)}(x_{l+1}) = \mathbf{h}_{l+1}\mathbf{h}_{l+1}^{\mathrm{H}}(x_{l+1} - q_{l+1}^{(i-1)}) + \mathbf{R}_{l}^{(i)}(q_{l}^{(i)}).$$
(24)

Thus, using the matrix inversion lemma [31], we have

$$\mathbf{R}_{l+1}^{(i)}(x_{l+1})^{-1} = \mathbf{R}_{l}^{(i)}(q_{l}^{(i)})^{-1} -\nu_{l+1}^{(i)}(x_{l+1})\mathbf{R}_{l}^{(i)}(q_{l}^{(i)})^{-1}\mathbf{h}_{l+1}\mathbf{h}_{l+1}^{\mathrm{H}}\mathbf{R}_{l}^{(i)}(q_{l}^{(i)})^{-1},$$
(25)

for  $x_{l+1} \in \{0, 1\}$ , where

$$\nu_{l+1}^{(i)}(x_{l+1}) = \frac{x_{l+1} - q_{l+1}^{(i-1)}}{1 + (x_{l+1} - q_{l+1}^{(i-1)})\mathbf{h}_{l+1}^{\mathbf{H}}\mathbf{R}_{l}^{(i)}(q_{l}^{(i)})^{-1}\mathbf{h}_{l+1}}.$$

Provided that  $\mathbf{R}_{l}^{(i)}(q_{l}^{(i)})^{-1}$  is available, according to (25), the complexity to find  $\mathbf{R}_{l+1}^{(i)}(x_{l+1})^{-1}$  is mainly due to  $\mathbf{R}_{l}^{(i)}(q_{l}^{(i)})^{-1}\mathbf{h}_{l+1}$ , which becomes  $O(N^{2})$  in terms of the number of multiplications. In addition, per iteration, there might be L updates for  $\{q_{l}\}$ . Thus, the computational complexity per iteration becomes  $O(LN^{2})$ .

Note that using the matrix determinant lemma [31], from (24), the term  $\ln \det(\mathbf{R}_l^{(i)}(x_l))$  in (22) can be updated as follows:

$$\ln \det(\mathbf{R}_{l+1}^{(i)}(x_{l+1})) = \ln \det(\mathbf{R}_{l}^{(i)}(q_{l}^{(i)})) + \ln(1 + (x_{l+1} - q_{l+1}^{(i-1)})\mathbf{h}_{l+1}^{\mathrm{H}}\mathbf{R}_{l}^{(i)}(q_{l}^{(i)})^{-1}\mathbf{h}_{l+1}).$$
(26)

Since  $\mathbf{R}_{l}^{(i)}(q_{l}^{(i)})^{-1}\mathbf{h}_{l+1}$  is available in finding  $\mathbf{R}_{l+1}^{(i)}(x_{l+1})^{-1}$  as shown in (25), there is no significant additional computational complexity to update the term  $\ln \det(\mathbf{R}_{l}^{(i)}(x_{l}))$ . Thus, the computational complexity per iteration remains  $O(LN^{2})$ .

In summary, the computational complexity of the CAVI algorithm is independent of the number of active transmit antennas, K, while it grows linearly with the number of transmit antennas, L, and quadratically with the number of receive antennas, N. Note that the complexity of the ML approach in (13) or the approach in [25], [26] is  $O(|\mathcal{X}_K|) =$  $O(\binom{L}{K})$ , which grows exponentially with K (for a fixed L). In particular, when  $K \ll L$ , we can show that  $\binom{L}{K} \approx \frac{L^{K}}{K!}$ . Although the complexity for a given x can be an order of  $O(K^3)$  as shown [26], the overall complexity is  $O(K^3L^K)$ for  $K \ll L$ . Thus, if K > 3, the complexity of the ML approach in [25], [26] or that in (13) is much higher than that of the CAVI algorithm<sup>1</sup> in this paper, while the performance of the CAVI algorithm is worse than that in [25], [26], because it provides an approximate solution to the ML problem in (13) (or that in [25], [26]).

#### V. PERFORMANCE ANALYSIS

In this section, we consider the performance of the ML detection in (13) based on the pairwise error probability (PEP) analysis, which can result in an approximate probability of index error, i.e., the probability that the estimated set of active indices is not the same as the true set. Based on the analysis in this section, we are able not only to show that the solution to the approximate ML formulation in (13) can achieve a full coding gain, but also to compare the performance of the CAVI algorithm with the ML performance (which will be shown in Section VI).

For tractable analysis, we consider the following assumptions.

- A1) For DM symbols, a constant modulus modulation scheme (e.g., 4-QAM) is employed. i.e.,  $|s_{m,l}| = 1, l \in \mathcal{I}$ .
- A2) The elements of **H** are independent and identically distributed (i.i.d.) with zero-mean and finite variance. In particular, we assume that  $H_{n,l} \sim C\mathcal{N}(0, 1/N)$ .

Based on the PEP analysis [32], the probability of index error is upper-bounded as

$$P_{ie} = \Pr(\hat{\mathcal{I}} \neq \mathcal{I}) = \Pr(\hat{\mathbf{x}} \neq \mathbf{x})$$

$$\leq \sum_{\mathbf{x} \in \mathcal{X}_K} \sum_{\mathbf{x}' \in \mathcal{X}_K, \mathbf{x}' \neq \mathbf{x}} P(\mathbf{x} \rightarrow \mathbf{x}') \Pr(\mathbf{x})$$

$$= \frac{1}{|\mathcal{X}_K|} \sum_{\mathbf{x} \in \mathcal{X}_K} \sum_{\mathbf{x}' \in \mathcal{X}_K, \mathbf{x}' \neq \mathbf{x}} P(\mathbf{x} \rightarrow \mathbf{x}'), \quad (27)$$

where  $\hat{\mathcal{I}}$  represents the estimated index set and  $P(\mathbf{x} \to \mathbf{x}')$ is the PEP, i.e., the probability that  $\mathbf{x}'$  is decoded when  $\mathbf{x}$ is the correct index vector (assuming that there are only two possible index vectors,  $\mathbf{x}$  and  $\mathbf{x}'$ ). To find the PEP, let  $\mathbf{y} = [\mathbf{y}_1^{\mathrm{H}} \dots \mathbf{y}_M^{\mathrm{H}}]^{\mathrm{H}}$ ,  $\boldsymbol{\Delta} = \mathbf{V}(\mathbf{x}) - \mathbf{V}(\mathbf{x}')$ , and  $\mathcal{L}(\mathbf{x}) =$   $\ln \prod_{m=1}^{M} f(\mathbf{y}_m | \mathbf{x})$ . When the ML detection in (13) is considered, the PEP is given by

$$P(\mathbf{x} \to \mathbf{x}') = \Pr(\mathcal{L}(\mathbf{x}) < \mathcal{L}(\mathbf{x}') | \mathbf{x})$$
$$= \Pr\left(\sum_{m} \mathbf{y}_{m}^{\mathrm{H}} \Delta \mathbf{y}_{m} > d(\mathbf{x}, \mathbf{x}') | \mathbf{x}\right), \quad (28)$$

where

Ì

(

$$d(\mathbf{x}, \mathbf{x}') = M(\phi(\mathbf{x}') - \phi(\mathbf{x})).$$
<sup>(29)</sup>

For tractable analysis in finding the probability of index error, we only consider the case that the Hamming distance between  $\mathbf{x}$  and  $\mathbf{x}'$  is a minimum<sup>2</sup>. Since  $|\operatorname{supp}(\mathbf{x})| = |\operatorname{supp}(\mathbf{x}')| = K$ , the minimum Hamming distance between  $\mathbf{x}$ and  $\mathbf{x}'$  is 2 and

$$supp(\mathbf{e}) = \{l_1, l_2\},$$
 (30)

where  $\mathbf{e} = \mathbf{x}' - \mathbf{x}$  and  $l_1 \neq l_2, l_1, l_2 \in \{1, \dots, L\}$ . For convenience, we assume that

$$l_1 = 1 \in \operatorname{supp}(\mathbf{x}) \text{ and } l_2 = 2 \in \operatorname{supp}(\mathbf{x}').$$
 (31)

For given  $\mathbf{x}$ , let  $\bar{\mathcal{X}}(\mathbf{x}) = {\mathbf{x}' | d_H(\mathbf{x}', \mathbf{x}) = 2, \mathbf{x}' \in \mathcal{X}_K}$ , where  $d_H(\mathbf{x}', \mathbf{x})$  represents the Hamming distance between  $\mathbf{x}'$ and  $\mathbf{x}$ . Since the PEP associated with the two index vectors that have the Hamming distance larger than the minimum might be sufficiently low, the following approximation might be reasonable:  $\sum_{\mathbf{x}' \in \mathcal{X}_K, \mathbf{x}' \neq \mathbf{x}} P(\mathbf{x} \to \mathbf{x}') \approx \sum_{\mathbf{x}' \in \bar{\mathcal{X}}(\mathbf{x})} P(\mathbf{x} \to \mathbf{x}')$ , and from (27), we can have the following approximate probability of index error:

$$P_{\rm ie} \approx \frac{1}{|\mathcal{X}_K|} \sum_{\mathbf{x} \in \mathcal{X}_K} \sum_{\mathbf{x}' \in \bar{\mathcal{X}}(\mathbf{x})} P(\mathbf{x} \to \mathbf{x}').$$
(32)

In general, since the conditional probability density function (pdf) of  $y_m$  for given x is a Gaussian mixture as shown in (9), it is difficult to obtain a closed-form expression for the PEP. Thus, with  $l_1 = 1$ , we may need to consider the following Gaussian approximation for the interference-plus-noise:

$$\mathbf{y}_m = \mathbf{h}_1 s_{m,1} + \mathbf{e}_m, \ s_{m,1} \in \mathcal{S}, \ m = 1, \dots, M,$$
 (33)

where  $\mathbf{e}_m \sim \mathcal{CN}(\mathbf{0}, \mathbf{D})$ , which is the sum of the other active DM signals and the background noise. Here,  $\mathbf{D} = \bar{\mathbf{H}}\bar{\mathbf{H}}^{\mathrm{H}} + \gamma^{-1}\mathbf{I}$ . The approximation in (33) can be reasonable if the sum of active DM signals is well approximated by a Gaussian random variable or the noise term in  $\mathbf{e}_m$  is dominant.

**Lemma 2.** Consider  $\mathbf{x}$  and  $\mathbf{x}'$  with a Hamming distance of 2. With (30) and (31), under the assumption of A1, let  $\mathbf{V}(\mathbf{x})^{-1} = \mathbf{D} + \mathbf{h}_1 \mathbf{h}_1^H$  and  $\mathbf{V}(\mathbf{x}')^{-1} = \mathbf{D} + \mathbf{h}_2 \mathbf{h}_2^H$ . Here,  $\mathbf{\bar{H}}$  is the submatrix of  $\mathbf{H}$  with the column vectors corresponding to the indices of  $\operatorname{supp}(\mathbf{x}) \cap \operatorname{supp}(\mathbf{x}')$ . Then, for given  $\mathbf{x}$ , based

<sup>&</sup>lt;sup>1</sup>As shown in Section VI, the CAVI algorithm requires several iterations to converge (less than 10 iterations). Thus, its complexity is  $O(N_{\rm run}LN^2)$ , where  $N_{\rm run} < 10$ . Here,  $N_{\rm run}$  represents the number of iterations.

<sup>&</sup>lt;sup>2</sup>In the high SNR regime, the PEP associated with a Hamming distance larger than the minimum Hamming distance becomes negligible compared to the PEP associated with the minimum Hamming distance. Thus, a good approximate probability of index error can be obtained by considering only the PEPs associated with the minimum Hamming distance.

on the Gaussian approximation for the interference-plus-noise in (33), an upper-bound on the conditional PEP is given by

$$\Pr\left(\sum_{m=1}^{M} \mathbf{y}_{m}^{\mathrm{H}} \boldsymbol{\Delta} \mathbf{y}_{m} > d \,|\, \mathbf{h}_{1}, \mathbf{h}_{2}, \mathbf{D}\right)$$
  
$$\leq e^{-\lambda d} \left(\kappa(\lambda) \exp\left(-\gamma_{\mathrm{pep}}(\lambda)\right)\right)^{M}, \qquad (34)$$

where  $\lambda \geq 0$  and

$$\kappa(\lambda) = \frac{(\alpha_1 + 1)(\alpha_2 + 1)\theta_2(\lambda)}{\lambda(\alpha_1 + 1 + \lambda(\alpha_1 + \theta_2(\lambda)|\beta|^2))}$$
  
$$\gamma_{\text{pep}}(\lambda) = \alpha_1 - \frac{(\alpha_1 + 1)(\alpha_1 + \theta_2(\lambda)|\beta|^2)}{\alpha_1 + 1 + \lambda(\alpha_1 + \theta_2(\lambda)|\beta|^2)}.$$
 (35)

Here,  $\gamma_{\text{pep}}(\lambda)$  represents the PEP-SNR (i.e., the effective SNR for PEP), and  $\alpha_l = \mathbf{h}_l^{\text{H}} \mathbf{D}^{-1} \mathbf{h}_l$ ,  $\beta = \mathbf{h}_1^{\text{H}} \mathbf{D}^{-1} \mathbf{h}_2$ , and  $\theta_l(\lambda) = \frac{\lambda}{1+\alpha_l-\alpha_l\lambda}$ .

Proof: See Appendix B.

In (35), we can observe that the coding gain in detecting  $\mathcal{I}$  is up to M due to M independent data symbols,  $\{s_{m,1}\}$ . To see this clearly, we consider an example with K = 1 (i.e., only one antenna is active). In this case,  $\mathbf{y}_m$  becomes

$$\mathbf{y}_m = \mathbf{h}_l s_{m,l} + \mathbf{n}_m, \ l \in \{1, \dots, L\}, \ m = 1, \dots, M,$$

where  $\mathbf{h}_l \in \mathcal{H} = {\mathbf{h}_1, \dots, \mathbf{h}_L}$  becomes the signal and the  $s_{m,l}$ 's are M independent random weights (like the fading coefficients) multiplied to the signal,  $\mathbf{h}_l$ . Here,  $\mathcal{H}$  can be seen as the signal constellation. Thus, in detecting  $\mathbf{h}_l \in \mathcal{H}$ , the coding gain can be up to M as shown in (35).

With (30) and (31), since

$$\phi(\mathbf{x}) = \ln \det(\mathbf{D} + \mathbf{h}_1 \mathbf{h}_1^{\mathrm{H}}) \text{ and } \phi(\mathbf{x}') = \ln \det(\mathbf{D} + \mathbf{h}_2 \mathbf{h}_2^{\mathrm{H}}),$$
(36)

from (29), we have

$$d(\mathbf{x}, \mathbf{x}') = M \ln \frac{1 + \alpha_2}{1 + \alpha_1}.$$
(37)

Thus, with  $d = M \ln \frac{1+\alpha_2}{1+\alpha_1}$ , the (average) PEP in (28) can be obtained by taking the expectation of the conditional PEP in (35) with respect to  $\mathbf{h}_1$ ,  $\mathbf{h}_2$ , and  $\mathbf{D}$ . Unfortunately, this expectation cannot be carried out unless the joint pdf of  $\alpha_l$ and  $\beta$  is available. Even if the joint pdf is available, a closedform expression for the expectation may not be easy to find. Thus, we may only consider asymptotic cases.

As in [33] and [34], for a large N with fixed  $\eta$ , where  $\eta = \frac{Q}{N}$ , we expect that  $\alpha_l$  converges to a constant, i.e.,

$$\alpha_l \to \bar{\alpha} = \gamma_{\rm mmse}(\gamma, \eta),$$
(38)

where  $\gamma_{\text{mmse}}(\gamma, \eta)$  is the asymptotic SINR of the minimum mean squared error (MMSE) receiver. Under the assumption of A2, a closed form expression for  $\gamma_{\text{mmse}}(\gamma, \eta)$  can be found in [33, Eq. (9)]. In this case, we have  $d(\mathbf{x}, \mathbf{x}') = 0$  from (37).

**Lemma 3.** For a sufficiently large N with fixed  $\eta$ , the asymptotic PEP-SNR is approximated as follows:

$$\gamma_{\rm pep}(\lambda) \approx \tilde{\gamma}_{\rm pep}(\lambda) = \bar{\alpha} - \frac{\left(\bar{\alpha} + 1\right) \left(\bar{\alpha} + \frac{\bar{\omega}\theta_2(\lambda)}{N}\right)}{\bar{\alpha} + 1 + \lambda \left(\bar{\alpha} + \frac{\bar{\omega}\bar{\theta}_2(\lambda)}{N}\right)}, \quad (39)$$

where

$$\bar{\omega} = \frac{\gamma_{\text{mmse}}(\gamma(2+\gamma),\eta)}{2\gamma^{-1}+1} \text{ and } \bar{\theta}_l(\lambda) = \frac{\lambda}{1+\bar{\alpha}-\bar{\alpha}\lambda}.$$

Proof: See Appendix C.

For a large N with fixed  $\eta$ , the asymptotic PEP-SNR and the asymptotic  $\kappa(\lambda)$ , which is denoted by  $\tilde{\kappa}(\lambda)$ , are not dependent on the realizations of  $\mathbf{h}_1$ ,  $\mathbf{h}_2$ , and  $\mathbf{D}$ . Thus, the asymptotic conditional PEP becomes the asymptotic PEP, which can be approximated as follows from (34):

$$P(\mathbf{x} \to \mathbf{x}') \approx \tilde{P}_2(\lambda) = (\tilde{\kappa}(\lambda) \exp\left(-\tilde{\gamma}_{\text{pep}}(\lambda)\right))^M.$$
 (40)

The parameter  $\lambda$  can be optimized for a tight bound as follows:

$$\lambda^* = \operatorname*{argmax}_{0 < \lambda < \bar{\lambda}} \tilde{\gamma}_{\mathrm{pep}}(\lambda) - \ln \tilde{\kappa}(\lambda), \tag{41}$$

where  $\bar{\lambda} = \frac{\bar{\alpha}+1}{\bar{\alpha}}$ . Thus,  $\tilde{P}_2(\lambda^*)$  is a tight approximate PEP. Finally, since  $\tilde{P}_2(\lambda^*)$  does not depend on x and x' and  $|\bar{\mathcal{X}}(\mathbf{x})| = L - Q$ , from (32) and (40), an approximate probability of index error can be given by

$$P_{\rm ie} \approx (L-Q)P_2(\lambda^*)$$
  
=  $(L-Q)\tilde{\kappa}(\lambda^*)^M \exp\left(-M\tilde{\gamma}_{\rm pep}(\lambda^*)\right).$  (42)

Consequently, in (42), we can observe that although (13) is an approximate ML formulation for the index detection (based on the Gaussian approximation), its solution can achieve a full coding gain in RCSM.

Note that (42) is an approximation and would be reasonable for a large system (i.e., a large N with fixed  $\eta$ ). If N is not sufficiently large, the expectation of the conditional PEP in (34) with respect to  $\mathbf{h}_1$ ,  $\mathbf{h}_2$ , and  $\mathbf{D}$  is to be carried out to obtain the average PEP. Thus, (42) may not be reasonable for a small system (i.e., when N is small). In particular, as shown in (34), the conditional probability of index error is proportional to  $e^{-M\gamma_{\text{pep}}}$ . Thus, the average PEP becomes proportional to  $\mathbb{E}[e^{-M\gamma_{\text{pep}}}]$ , while we consider  $e^{-M\mathbb{E}[\gamma_{\text{pep}}]}$  in (42), which might be correct in the asymptotic case where  $N \to \infty$  with fixed  $\eta$  as mentioned earlier. However, for a finite N, (42) leads to an underestimate for a high SNR (with a finite N) due to Jensen's inequality.

#### VI. SIMULATION RESULTS

In this section, we present simulation results to see the performance of the CAVI algorithm for the index detection in RCSM. For simulations, we consider the assumptions of A1 and A2 with 4-QAM (except for Fig. 5 (b)).

For comparisons, we consider the ML performance (i.e., the performance of the ML detection with Gaussian approximation in (13)) using simulation results as well as the approximate probability of index error in (42). We expect that the CAVI algorithm can provide a near ML performance so that it can be used as a low-complexity approach to find an approximate ML solution. By comparing the ML performance with the approximate probability of index error in (42), we can also confirm that the coding gain of RCSM, which is M. In addition, we consider the correlator based detector as a (very) low-complexity solution.

Since the CAVI algorithm is an iterative algorithm, its performance depends on the number of iterations. In Fig. 1, we present the variational probability,  $q_l^{(i)}$ , for each iteration when N = L = 10, K = 3, M = 2,  $\gamma = 10$  dB, and  $(\mu, N_{\rm run}) = (0.5, 12)$ . The initial probabilities of  $q_l^{(0)}$  are set to 1/L. The set of active indices is  $\mathcal{I} = \{2, 6, 10\}$ . It is shown that the CAVI algorithm can provide large variational probabilities for  $l \in \mathcal{I}$  after a certain number of iterations. As a result, we can expect the correct result for the index detection after convergence.

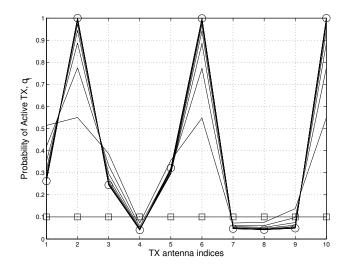


Fig. 1. The convergence behavior of  $q_l^{(i)}$  for the CAVI algorithm when  $N = L = 10, K = 3, M = 2, \gamma = 10$  dB, and  $(\mu, N_{run}) = (0.5, 12)$ . The initial variational probabilities of  $q_l^{(0)}$  are set to 1/L, which are represented by  $\Box$  markers. The final variational probabilities are represented by  $\circ$  markers.

Fig. 2 shows the probability of index error as a function of the step-size,  $\mu$ , when N = 10, L = 20, K = 2, M = 4,  $\gamma = 10$  dB, and  $N_{\rm run} = 10$ . We can see that the performance is improved by increasing  $\mu$ . However, when  $\mu \ge 0.4$ , there is no performance improvement. We also show the performance of the correlator based detector with the dashed line in Fig. 2. Clearly, the CAVI algorithm can perform better than the correlator based detector as it can provide an approximate ML solution (at the cost of a higher computational complexity than that of the correlator based detector).

The impact of the number of iterations,  $N_{\rm run}$ , on the performance is shown in Fig. 3 when N = 10, L = 20, K = 2, M = 4,  $\gamma = 10$  dB, and  $\mu \in \{0.2, 0.5\}$ . It is clearly shown that the performance can be improved by more iterations, while 10 iterations (i.e.,  $N_{\rm run} = 10$ ) might be sufficient for convergence.

The performances of the correlator based detector, the ML detector with Gaussian approximation [25] (i.e., (13)), and the CAVI algorithm are shown for different values of SNR in Fig. 4. Since the ML detector and CAVI algorithm are to jointly detect active indices, it does not significantly suffer from the interference from the signals from the other active transmit antennas (at a high SNR). On the other hand, in the correlator based detector, although the noise is negligible (at a high SNR), its performance is still degraded by the interference. Thus, as shown in Fig. 4, the performance gap

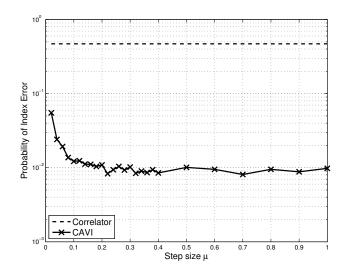


Fig. 2. The probability of index error of the CAVI algorithm as a function of the step size,  $\mu$ , when N = 10, L = 20, K = 2, M = 4,  $\gamma = 10$  dB, and  $N_{\rm run} = 10$ .

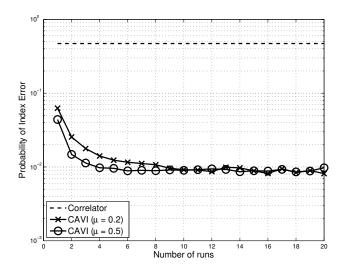


Fig. 3. The probability of index error of the CAVI algorithm as a function of the number of runs, when N = 10, L = 20, K = 2, M = 4,  $\gamma = 10$  dB, and  $\mu \in \{0.2, 0.5\}$ .

between the CAVI algorithm and the correlator based detector becomes wider as the SNR increases, while the performance of the CAVI algorithm is slightly degraded from that of the ML detector in (13). We can also see that (42) might be reasonable for a large system (as shown in Fig. 4 (b)), while at a high SNR (42) becomes an underestimate of the probability of index error as mentioned earlier.

As shown in (42), the slot length, M, becomes the coding gain. Thus, we expect that the probability of index error decreases exponentially with M, which can be confirmed by the simulation results in Fig. 5 (a). That is, we can see that the probability of index error of the ML detector and the asymptotic PEP-bound in (42) (that are shown by the solid line with  $\circ$  markers and the dashed line with  $\Box$  markers, respectively) agree with each other in Fig. 5 (a). We can also observe that the performance of the CAVI algorithm is slightly

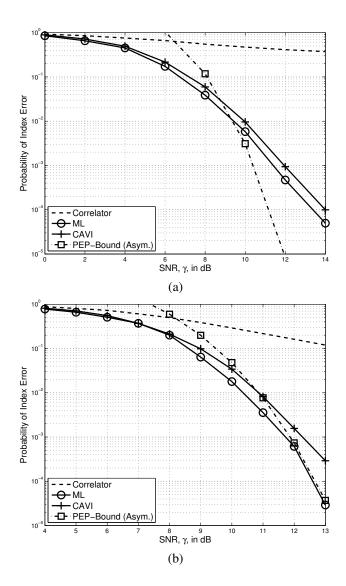


Fig. 4. The probabilities of index error of the correlator based detector, ML detector (with Gaussian approximation in (13)), and CAVI algorithm with  $(\mu, N_{\rm run}) = (0.5, 12)$  for various values of SNRs: (a) N = 10, L = 20, K = 2, and M = 4; (b) N = 40, L = 20, K = 4, and M = 2.

worse than that of the ML detector, which means the CAVI algorithm can have a near ML performance (of the detection in (13)).

In Fig. 5 (b), we also present simulation results with 16-QAM. Compared with the performances with 4-QAM, the performances with 16-QAM are degraded in both the correlator based detector and the CAVI algorithm. From this, we expect to have a trade-off between the spectral efficiency and the detection performance (in terms of the probability of index error). Since the performance analysis in Section V is carried out under the assumption of A1 (e.g., 4-QAM), we need to extend the analysis with non-constant modulus modulation schemes to clearly quantify the performance degradation by 16-QAM, which might be a further research topic in the future.

Fig. 6 (a) shows the the probabilities of index error of the correlator based detector and CAVI algorithm for different values of transmit antennas, L, where we can see that the

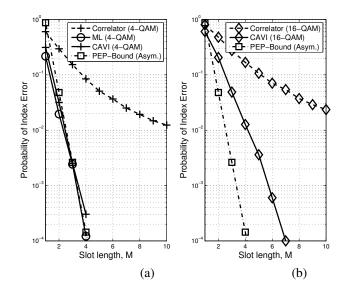


Fig. 5. The probabilities of index error of the correlator based detector, the ML detector (with Gaussian approximation in (13)), and CAVI algorithm with  $(\mu, N_{\text{run}}) = (0.5, 12)$  for various slot lengths, M, when N = 40, L = 20, K = 4, and SNR = 10 dB: (a) 4-QAM; (b) 16-QAM.

probability of index error increases with L. We also see that the probability of index error increases with K in Fig. 6 (b). Clearly, from Fig. 6 (a) and (b), we see a trade-off between the spectral efficiency and the detection performance via L or K, because the number of IM bits increases with both L and K (as shown in (4)).

In general, we expect that the performance of index detection can be improved by increasing the number of receive antennas, N, which can be confirmed by the simulation results in Fig. 7. It is interesting to note that the performance gap between the CAVI algorithm and the correlator based detector becomes narrower as N increases. For fixed L and K, when N increases, the interference can be better suppressed in the correlator based detector. However, if N is not too large, it might be necessary to carefully deal with the interference and any joint detection approach (e.g., the CAVI algorithm) might be required for a reasonable performance.

The computational complexity of the CAVI algorithm was discussed in Subsection IV-B, where we show that the complexity order is  $O(N_{\rm run}N^2L)$ . The computational complexity of the ML detection in (13) is also shown for comparisons. As mentioned earlier, the ML detection in (13) with M = 1 is considered in [25], [26]. To see the computational complexity, we use "tic" and "toc" commands in MATLAB and show the results in Fig. 8 as functions of key parameters when  $(\mu, N_{\rm run}) = (0.5, 10)$  and SNR = 10 dB. Since the complexity is independent of the number of active transmit antennas, K, the computing time is almost invariant with respect to K in Fig. 8 (a), while we can observe that the computing time grows quadratically with the number of receive antennas, N, and linearly with the number of transmit antennas, L, in Fig. 8 (b) and (c), respectively. From Fig. 8, we can also confirm that due to the exhaustive search for the ML detection in (13), in general, the complexity of the ML detection is much higher than that of the CAVI algorithm (except that K is sufficiently



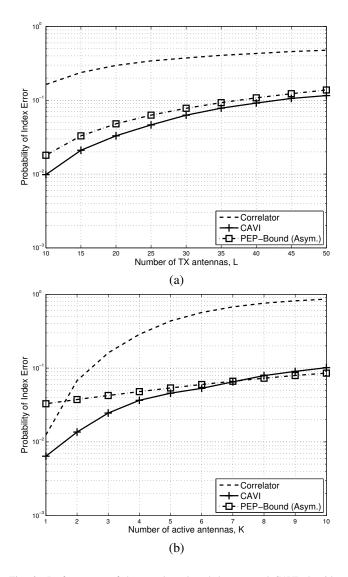


Fig. 6. Performances of the correlator based detector and CAVI algorithm with  $(\mu, N_{\rm run}) = (0.5, 12)$  when N = 40, M = 2, and SNR = 10 dB: (a) the probabilities of index error as functions of different values of transmit antennas, L (with K = 4); (b) the probabilities of index error as functions of different values of active transmit antennas, K (with L = 20).

small, i.e.,  $K \leq 2$  as mentioned earlier). Thus, the CAVI algorithm can be seen as a low-complexity approach to the ML detection in (13) and [25], [26] with negligible performance degradation (as shown in Figs. 4 and 5).

#### VII. CONCLUDING REMARKS

In this paper, we considered a simple transmit coding scheme for SM, namely RCSM, and studied the index detection problem using the Gaussian approximation, which led to an approximate ML formulation for the index detection. Based on the derived approximate closed-form expression for the probability of index error, we showed that the solution to the approximate ML formulation can still have a full coding gain. Since an exhaustive search to find the solution to the ML problem required a prohibitively high complexity, which grows exponentially with the number of active transmit antennas, we applied a variational inference approach, which is a well-

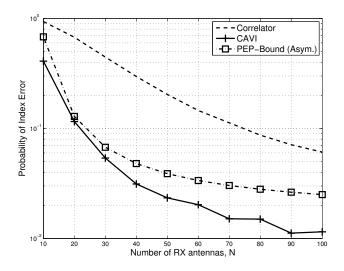


Fig. 7. The probabilities of index error of the correlator based detector and CAVI algorithm with  $(\mu, N_{\rm run}) = (0.5, 12)$  for different values of receive antennas, N, when L = 20, K = 4, M = 2, and SNR = 10 dB.

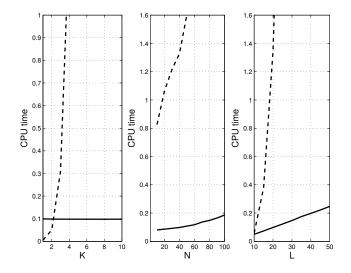


Fig. 8. The computational complexity of the CAVI algorithm (shown by the solid lines) and the ML detector in (13) (shown by the dashed lines) as functions of key parameters when SNR = 10 dB and  $(\mu, N_{\rm run}) = (0.5, 10)$  for the CAVI algorithm: (a) the number of active transmit antennas, K (with N = 40 and L = 20); (b) the number of receive antennas, N (with K = 4 and L = 20); (c) the number of transmit antennas, L (with N = 40 and K = 4).

known machine learning approach, and derived an iterative algorithm. The resulting iterative algorithm has a low complexity thanks to the Gaussian approximation. In particular, it was shown that the complexity of the proposed algorithm is independent of the number of active transmit antennas. From simulation results and the approximate closed-form expression, we also saw that the proposed iterative algorithm can achieve a near ML performance, which demonstrates the benefit of machine learning algorithms to the signal detection in SM.

# Appendix A

# Proof of Lemma 1

Consider the expectation of  $\mathbf{V}(x)$  over  $x_t$ , which is given by

$$\mathbb{E}_{t}[\mathbf{V}(\mathbf{x})] = \mathbb{E}_{t}\left[\left(\mathbf{h}_{t}\mathbf{h}_{t}^{\mathrm{H}}x_{t} + \mathbf{A}_{t}\right)^{-1}\right]$$
$$= \mathbf{A}_{t}^{-1} - \mathbb{E}_{t}\left[\frac{x_{t}}{1 + x_{t}\mathbf{h}_{t}^{\mathrm{H}}\mathbf{A}_{t}^{-1}\mathbf{h}_{t}}\right]\mathbf{A}_{t}^{-1}\mathbf{h}_{t}\mathbf{h}_{t}^{\mathrm{H}}\mathbf{A}_{t}^{-1}, (43)$$

where  $\mathbf{A}_t = \sum_{p \neq t} \mathbf{h}_p \mathbf{h}_p^{\mathrm{H}} x_p + \gamma^{-1} \mathbf{I}$  and the second equality is due to the matrix inversion lemma [31]. Since  $\Pr(x_t = 1) = q_t$  and  $\Pr(x_t = 0) = 1 - q_t$ , it can be shown that

$$\mathbb{E}_t \left[ \frac{x_t}{1 + x_t \mathbf{h}_t^{\mathrm{H}} \mathbf{A}_t^{-1} \mathbf{h}_t} \right] = \frac{q_t}{1 + \mathbf{h}_t^{\mathrm{H}} \mathbf{A}_t^{-1} \mathbf{h}_t} \le \frac{q_t}{1 + q_t \mathbf{h}_t^{\mathrm{H}} \mathbf{A}_t^{-1} \mathbf{h}_t},$$
(44)

which results in  $\mathbb{E}_t[\mathbf{V}(\mathbf{x})] \succeq (\mathbf{h}_t \mathbf{h}_t^{\mathrm{H}} q_t + \mathbf{A}_t)^{-1}$ . Therefore, if the expectation is carried out over  $t \in \{1, \ldots, l-1, l+1, \ldots, L\}$ , we can have the following result:

$$\mathbb{E}_{-l}[\mathbf{V}(\mathbf{x})] \succeq \left(\mathbf{h}_l \mathbf{h}_l^{\mathrm{H}} x_l + \sum_{t \neq l} \mathbf{h}_t \mathbf{h}_t^{\mathrm{H}} q_t + \gamma^{-1} \mathbf{I}\right)^{-1}$$

which proves the first equation in (20).

According to the matrix determinant lemma [31], we have

$$\mathbb{E}_{t}[\phi(\mathbf{x})] = \mathbb{E}_{t} \left[ \ln \det \left( \sum_{p=1}^{L} \mathbf{h}_{p} \mathbf{h}_{p}^{\mathrm{H}} x_{p} + \gamma^{-1} \mathbf{I} \right) \right]$$
$$= \mathbb{E}_{t}[\ln(1 + x_{t} \mathbf{h}_{t}^{\mathrm{H}} \mathbf{A}_{t}^{-1} \mathbf{h}_{t})] + \ln \det(\mathbf{A}_{t})$$
$$\leq \ln(1 + q_{t} \mathbf{h}_{t}^{\mathrm{H}} \mathbf{A}_{t}^{-1} \mathbf{h}_{t}) + \ln \det(\mathbf{A}_{t})$$
$$= \ln \det \left( \mathbf{h}_{t} \mathbf{h}_{t}^{\mathrm{H}} q_{t} + \sum_{p \neq t}^{L} \mathbf{h}_{p} \mathbf{h}_{p}^{\mathrm{H}} x_{p} + \gamma^{-1} \mathbf{I} \right)$$
(45)

where the inequality is due to Jensen's inequality.

In order to see the inequalities in (20) are tight as  $q_t \to 0$ or 1 for  $t \in \{1, \ldots, l-1, l+1, \ldots, L\}$ , consider (44). It can be shown that

$$\frac{q_t}{1+q_t\mathbf{h}_t^{\mathrm{H}}\mathbf{A}_t^{-1}\mathbf{h}_t} - \frac{q_t}{1+\mathbf{h}_t^{\mathrm{H}}\mathbf{A}_t^{-1}\mathbf{h}_t} = \frac{q_t(1-q_t)d_t}{(1+q_td_t)(1+d_t)},$$

where  $d_t = \mathbf{h}_t^{\mathrm{H}} \mathbf{A}_t^{-1} \mathbf{h}_t$ . Thus, as  $q_t$  approaches 0 or 1, the inequality in (44) becomes tight. As a result, the first inequality in (20) becomes tight. Similarly, we can also show that the inequality in (45) is tight if  $q_t$  approaches 0 or 1. Thus, the second inequality in (20) becomes tight for  $q_t \to 0$  or 1.

### APPENDIX B Proof of Lemma 2

Using the Chernoff bound [30], it can be shown that

$$\Pr\left(\sum_{m=1}^{M} \mathbf{y}_{m}^{\mathrm{H}} \boldsymbol{\Delta} \mathbf{y}_{m} > d \mid \mathbf{h}_{1}, \mathbf{h}_{2}, \mathbf{D}\right)$$

$$\leq e^{-\lambda d} \mathbb{E}\left[e^{\lambda \sum_{m=1}^{M} \mathbf{y}_{m}^{\mathrm{H}} \boldsymbol{\Delta} \mathbf{y}_{m}} \mid \mathbf{h}_{1}, \mathbf{h}_{2}, \mathbf{D}\right]$$

$$= e^{-\lambda d} \prod_{m=1}^{M} \mathbb{E}\left[e^{\lambda \mathbf{y}_{m}^{\mathrm{H}} \boldsymbol{\Delta} \mathbf{y}_{m}} \mid \mathbf{h}_{1}, \mathbf{h}_{2}, \mathbf{D}\right], \quad (46)$$

where  $\lambda > 0$ . Let  $\hat{\mathbf{y}}_m = s_{m,1}^* \mathbf{y}_m$ . From (33), under the assumption of A1 and the Gaussian approximation for the interference-plus-noise in (33), we can show that  $\hat{\mathbf{y}}_m = \mathbf{h}_1 + s_{m,1}^* \mathbf{e}_m$ , where  $s_{m,1}^* \mathbf{e}_m \sim \mathcal{CN}(\mathbf{0}, \mathbf{D})$ . Then, since  $\mathbf{y}_m^{\mathrm{H}} \Delta \mathbf{y}_m = \hat{\mathbf{y}}_m^{\mathrm{H}} \Delta \hat{\mathbf{y}}_m$ , after some manipulations, we have

$$\mathbb{E}\left[e^{\lambda \mathbf{y}_{m}^{\mathrm{H}} \Delta \mathbf{y}_{m}} \mid \mathbf{h}_{1}, \mathbf{h}_{2}, \mathbf{D}\right]$$

$$= \frac{1}{\pi^{N} \mathrm{det}(\mathbf{D})} \int e^{\lambda \hat{\mathbf{y}}_{m}^{\mathrm{H}} \Delta \hat{\mathbf{y}}_{m}} e^{-(\hat{\mathbf{y}}_{m} - \mathbf{h}_{1})^{\mathrm{H}} \mathbf{D}^{-1}(\hat{\mathbf{y}}_{m} - \mathbf{h}_{1})} d\mathbf{y}_{m}$$

$$= \frac{\mathrm{det}(\mathbf{W}^{-1})}{\mathrm{det}(\mathbf{D})} \exp\left(-\mathbf{h}_{1}^{\mathrm{H}}(\mathbf{D}^{-1} - \mathbf{D}^{-1}\mathbf{W}^{-1}\mathbf{D}^{-1})\mathbf{h}_{1}\right), (47)$$

where  $\mathbf{W} = \mathbf{D}^{-1} - \lambda \boldsymbol{\Delta}$ . Using the matrix inversion lemma, we can show that

$$\boldsymbol{\Delta} = \mathbf{D}^{-1} (\tau_2 \mathbf{h}_2 \mathbf{h}_2^{\mathrm{H}} - \tau_1 \mathbf{h}_1 \mathbf{h}_1^{\mathrm{H}}) \mathbf{D}^{-1}, \qquad (48)$$

where  $\tau_l = \frac{1}{1+\alpha_l}$ . According to (47),  $\kappa(\lambda)$  is given by

$$\kappa(\lambda) = \frac{\det(\mathbf{W}^{-1})}{\det(\mathbf{D})} = \frac{1}{\det(\mathbf{I} - \lambda \mathbf{D} \boldsymbol{\Delta})}.$$
 (49)

Using the matrix determinant lemma [31], we have

$$\det(\mathbf{I} - \lambda \mathbf{D} \boldsymbol{\Delta}) = \det(\mathbf{B})(1 + \lambda \tau_1 \mathbf{h}_1^{\mathrm{H}} \mathbf{D}^{-1} \mathbf{B}^{-1} \mathbf{h}_1), \quad (50)$$

where  $\mathbf{B} = \mathbf{I} - \lambda \tau_2 \mathbf{h}_2 \mathbf{h}_2^{\mathrm{H}}$ . Using the matrix determinant lemma, it can be shown that

$$\det(\mathbf{B}) = 1 - \lambda \tau_2 \alpha_2 = \frac{\lambda}{(1 + \alpha_2)\theta_2(\lambda)}.$$
 (51)

Applying the matrix inversion lemma, it can be shown that

$$\mathbf{B}^{-1} = \mathbf{I} + \frac{\lambda \tau_2}{1 - \lambda \tau_2 \alpha_2} \mathbf{h}_2 \mathbf{h}_2^{\mathrm{H}} \mathbf{D}^{-1}$$

From this, we have

$$\lambda \tau_1 \mathbf{h}_1^{\mathrm{H}} \mathbf{D}^{-1} \mathbf{B}^{-1} \mathbf{h}_1 = \lambda \tau_1 \left( \alpha_1 + \theta_2(\lambda) |\beta|^2 \right)$$
(52)

Substituting (51) and (52) into (50), it can be shown that

$$\det(\mathbf{I} - \lambda \mathbf{D} \boldsymbol{\Delta}) = \frac{\lambda}{(\alpha_2 + 1)\theta_2(\lambda)} \left( 1 + \frac{\lambda(\alpha_1 + \theta_2(\lambda)|\beta|^2)}{\alpha_1 + 1} \right).$$
(53)

Substituting (53) into (49), we can show the first equation in (35).

Since 
$$\mathbf{W} = \mathbf{D}^{-1}(\mathbf{D} - \lambda \mathbf{D} \Delta \mathbf{D})\mathbf{D}^{-1}$$
, it can be shown that  
 $\mathbf{h}_{1}^{\mathrm{H}}(\mathbf{D}^{-1} - \mathbf{D}^{-1}\mathbf{W}^{-1}\mathbf{D}^{-1})\mathbf{h}_{1}$   
 $= \alpha_{1} - \mathbf{h}_{1}^{\mathrm{H}}(\mathbf{D} - \lambda \mathbf{D} \Delta \mathbf{D})^{-1}\mathbf{h}_{1}.$  (54)

Substituting (48) into (54) and using the matrix inversion lemma, we have

$$\mathbf{h}_{1}^{\mathrm{H}}(\mathbf{D}^{-1} - \mathbf{D}^{-1}\mathbf{W}^{-1}\mathbf{D}^{-1})\mathbf{h}_{1} = \alpha_{1} - \frac{c_{1}}{1 + \lambda\tau_{2}c_{1}}, \quad (55)$$

where

$$c_1 = \mathbf{h}_1^{\mathrm{H}} (\mathbf{D} - \lambda \tau_2 \mathbf{h}_2 \mathbf{h}_2)^{-1} \mathbf{h}_1$$
  
=  $\alpha_1 + \frac{\lambda \tau_2}{1 - \lambda \tau_2 \alpha_2} |\mathbf{h}_1^{\mathrm{H}} \mathbf{D}^{-1} \mathbf{h}_2|^2 = \alpha_1 + \theta_2(\lambda) |\beta|^2$  (56)

since  $\theta_2(\lambda) = \frac{\lambda \tau_2}{1 - \lambda \tau_2 \alpha_2}$ . Substituting (56) into (55), we have

$$\gamma_{\text{pep}}(\lambda) = \mathbf{h}_{1}^{\text{H}}(\mathbf{D}^{-1} - \mathbf{D}^{-1}\mathbf{W}^{-1}\mathbf{D}^{-1})\mathbf{h}_{1}$$
$$= \alpha_{1} - \frac{(\alpha_{1}+1)(\alpha_{1}+\theta_{2}(\lambda)|\beta|^{2})}{\alpha_{1}+1+\lambda(\alpha_{1}+\theta_{2}(\lambda)|\beta|^{2})}, \quad (57)$$

which is the second equation in (35).

# APPENDIX C Proof of Lemma 3

In (35), for large N and L with fixed  $\eta = Q/N$ ,  $\alpha_l$  and  $|\beta|^2$  approach  $\bar{\alpha} = \mathbb{E}[\alpha_l]$  and  $\mathbb{E}[|\beta|^2]$ , respectively. Thus, the asymptotic PEP-SNR can be obtained by replacing  $\alpha_l$  and  $|\beta|^2$  with  $\bar{\alpha}$ , which is given in (38) and  $\mathbb{E}[|\beta|^2]$ , respectively.

For asymptotic  $|\beta|^2$ , from [34], we have

$$\begin{aligned} |\beta|^2 &\to \mathbb{E}[|\beta|^2] \\ &= \mathbb{E}[\mathbf{h}_1^{\mathrm{H}} \mathbf{D}^{-1} \mathbf{h}_2 \mathbf{h}_2^{\mathrm{H}} \mathbf{D}^{-1} \mathbf{h}_1] = \mathbb{E}[\mathbf{h}_1^{\mathrm{H}} \mathbf{D}^{-1} \mathbb{E}[\mathbf{h}_2 \mathbf{h}_2^{\mathrm{H}}] \mathbf{D}^{-1} \mathbf{h}_1] \\ &= \frac{1}{N} \mathbb{E}[\mathbf{h}_1^{\mathrm{H}} \mathbf{D}^{-2} \mathbf{h}_1] = \frac{1}{N} \left( \frac{\mathbb{E}[\operatorname{tr}(\mathbf{D}^{-2})]}{N} \right). \end{aligned}$$
(58)

It can be shown that

$$\begin{split} \mathbf{D}^2 &= (\gamma^{-1}\mathbf{I} + \bar{\mathbf{H}}\bar{\mathbf{H}}^{\mathrm{H}})^2 = \gamma^{-2}\mathbf{I} + 2\gamma^{-1}\bar{\mathbf{H}}\bar{\mathbf{H}}^{\mathrm{H}} + \bar{\mathbf{H}}\bar{\mathbf{H}}^{\mathrm{H}}\bar{\mathbf{H}}\bar{\mathbf{H}}^{\mathrm{H}} \\ &\approx \gamma^{-2}\mathbf{I} + 2\gamma^{-1}\bar{\mathbf{H}}\bar{\mathbf{H}}^{\mathrm{H}} + \bar{\mathbf{H}}\bar{\mathbf{H}}^{\mathrm{H}} \\ &= (2\gamma^{-1} + 1)\left(\frac{1}{\gamma^2 + 2\gamma}\mathbf{I} + \bar{\mathbf{H}}\bar{\mathbf{H}}^{\mathrm{H}}\right), \end{split}$$

where the approximation is due to  $\mathbf{H}^{\mathrm{H}}\mathbf{H} \approx \mathbf{I}$  for a large N and fixed  $\eta = \frac{Q}{N}$ . Then, it can be shown that

$$\frac{\mathbb{E}[\operatorname{tr}(\mathbf{D}^{-2})]}{N} \approx \frac{\mathbb{E}\left[\left(\frac{1}{\gamma^{2}+2\gamma}\mathbf{I} + \bar{\mathbf{H}}\bar{\mathbf{H}}^{\mathrm{H}}\right)^{-1}\right]}{2\gamma^{-1}+1} = \frac{\gamma_{\mathrm{mmse}}\left(\gamma(2+\gamma),\eta\right)}{2\gamma^{-1}+1} = \bar{\omega}.$$
(59)

From this, we have  $\mathbb{E}[|\beta|^2] \approx \frac{\bar{\omega}}{N}$ , which is substituted into the PEP-SNR expression in (35). Then, we can obtain (39).

#### REFERENCES

- I. Telatar, "Capacity of multiple-antenna gaussian channels," *Europ. Trans. Telecommun.*, vol. 10, pp. 585–595, Nov. 1999.
- [2] G. J. G.J. Foschini and M. J. M.J. Gans, "On limits of wireless communications in a fading environment when using multiple antennas," *Wireless Personal Commun.*, vol. 6, pp. 311–335, Mar. 1998.
- [3] E. Dahlman, S. Parkvall, and J. Skold, 4G LTE/LTE-Advanced for Mobile Broadband. Academic Press, 2011.
- [4] F. Boccardi, R. W. Heath, A. Lozano, T. L. Marzetta, and P. Popovski, "Five disruptive technology directions for 5G," *IEEE Communications Magazine*, vol. 52, pp. 74–80, February 2014.
- [5] L. Zheng and D. Tse, "Diversity and multiplexing: A fundamental tradeoff in multiple-antenna channels," *IEEE Trans. Inform. Theory*, vol. 49, pp. 1073–1096, May 2003.
- [6] R. Y. Mesleh, H. Hass, S. Sinanovic, C. W. Ahn, and S. Yun, "Spatial modulation," *IEEE Trans. Veh. Technol.*, vol. 57, pp. 2228–2241, July 2008.
- [7] J. Jeganathan, A. Ghrayeb, and L. Szczecinski, "Spatial modulation: optimal detection and performance analysis," *IEEE Commun. Letters*, vol. 12, pp. 545–547, Aug. 2008.
- [8] R. Rajashekar, K. V. S. Hari, and L. Hanzo, "Reduced-complexity ML detection and capacity-optimized training for spatial modulation systems," *IEEE Trans. Communications*, vol. 62, pp. 112–125, January 2014.

- [9] H. Men and M. Jin, "A low-complexity ML detection algorithm for spatial modulation systems with *m*-PSK constellation," *IEEE Communications Letters*, vol. 18, pp. 1375–1378, Aug 2014.
- [10] A. Younis, N. Serafimovski, R. Mesleh, and H. Haas, "Generalised spatial modulation," in 2010 Conference Record of the Forty Fourth Asilomar Conference on Signals, Systems and Computers, pp. 1498– 1502, Nov 2010.
- [11] M. D. Renzo and H. Hass, "On transmit-diversity for spatial modulation MIMO: Impact of spatial-constellation diagram and shaping filters at the transmitter," *IEEE Trans. Veh. Technol.*, vol. 62, pp. 2507–2531, July 2013.
- [12] M. D. Renzo, H. Haas, A. Ghrayeb, S. Sugiura, and L. Hanzo, "Spatial modulation for generalized MIMO: Challenges, opportunities, and implementation," *Proceedings of the IEEE*, vol. 102, pp. 56–103, Jan 2014.
- [13] E. Basar, "Index modulation techniques for 5G wireless networks," *IEEE Communications Magazine*, vol. 54, pp. 168–175, July 2016.
- [14] R. Mesleh, M. D. Renzo, H. Hass, and P. M. Grant, "Trellis coded spatial modulation," *IEEE Trans. Wireless Commun.*, vol. 9, pp. 2349– 2361, July 2010.
- [15] E. Basar, U. Aygolu, E. Panayirci, and H. Poor, "New trellis code design for spatial modulation," *IEEE Trans. Wireless Commun.*, vol. 10, no. 8, pp. 2670–2680, 2011.
- [16] J. Choi, "Signal dependent antenna mapping for spatial modulation," in Proc. IEEE VTC Spring, pp. 1–5, May 2014.
- [17] E. Basar, U. Aygolu, E. Panayirci, and H. V. Poor, "Space-time block coded spatial modulation," *IEEE Transactions on Communications*, vol. 59, pp. 823–832, March 2011.
- [18] X. Li and L. Wang, "High rate space-time block coded spatial modulation with cyclic structure," *IEEE Communications Letters*, vol. 18, pp. 532–535, April 2014.
- [19] R. Rajashekar and K. V. S. Hari, "Modulation diversity for spatial modulation using complex interleaved orthogonal design," in *TENCON* 2012 IEEE Region 10 Conference, pp. 1–6, Nov 2012.
- [20] A. G. Helmy, M. D. Renzo, and N. Al-Dhahir, "Enhanced-reliability cyclic generalized spatial-and-temporal modulation," *IEEE Communications Letters*, vol. 20, pp. 2374–2377, Dec 2016.
- [21] E. Basar, U. Aygolu, E. Panayirci, and H. Poor, "Orthogonal frequency division multiplexing with index modulation," *IEEE Trans. Signal Processing*, vol. 61, pp. 5536–5549, Nov 2013.
- [22] J. Choi, "Coded OFDM-IM with transmit diversity," *IEEE Trans. Communications*, vol. 65, pp. 3164–3171, July 2017.
- [23] C. M. Bishop, Pattern Recognition and Machine Learning (Information Science and Statistics). Berlin, Heidelberg: Springer-Verlag, 2006.
- [24] D. M. Blei, A. Kucukelbir, and J. D. McAuliffe, "Variational inference: A review for statisticians," *Journal of the American Statistical Association*, vol. 112, no. 518, pp. 859–877, 2017.
- [25] C. Lin, W. Wu, and C. Liu, "Low-complexity ML detectors for generalized spatial modulation systems," *IEEE Trans. Communications*, vol. 63, pp. 4214–4230, Nov 2015.
- [26] J. Freudenberger, D. Rohweder, and S. Shavgulidze, "Generalized multistream spatial modulation with signal constellations based on Hurwitz integers and low-complexity detection," *IEEE Wireless Communications Letters*, vol. 7, pp. 412–415, June 2018.
- [27] S. Verdu, Multiuser Detection. Cambridge University Press, 1998.
- [28] J. Choi, Optimal Combining and Detection. Cambridge University Press, 2010.
- [29] M. I. Jordan, Z. Ghahramani, T. S. Jaakkola, and L. K. Saul, "An introduction to variational methods for graphical models," *Machine Learning*, vol. 37, pp. 183–233, Nov 1999.
- [30] T. M. Cover and J. A. Thomas, *Elements of Information Theory*. NJ: John Wiley, second ed., 2006.
- [31] D. A. Harville, Matrix Algebra From a Statistician's Perspective. New York: Springer, 1997.
- [32] E. Biglieri, Coding for Wireless Channels. New York: Springer, 2005.
- [33] D. N. C. Tse and S. V. Hanly, "Linear multiuser receivers: effective interference, effective bandwidth and user capacity," *IEEE Trans. Information Theory*, vol. 45, pp. 641–657, Mar 1999.
- [34] A. M. Tulino and S. Verdu, *Random Matrix Theory and Wireless Communications*. Foundations and Trends in Communications and Information Theory, Now Publisher Inc., 2004.