A PARALLEL MOEA WITH CRITERION-BASED SELECTION APPLIED TO THE KNAPSACK PROBLEM

KANTOUR NEDJMEDDINE¹, BOUROUBI SADEK² AND CHAABANE DJAMEL³

 $\verb+nkantour@usthb.dz^1, \verb+sbouroubi@usthb.dz^2, \verb+dchaabane@usthb.dz^3$

^{1,2} LIFORCE Laboratory, ³ Laboratory AMCD-RO
USTHB, Faculty of Mathematics, Department of Operations Research,
P.B. 32 El-alia, 16111, Bab Ezzouar, Algiers, Algeria.

ABSTRACT. In this paper, we propose a parallel multiobjective evolutionary algorithm called Parallel Criterion-based Partitioning MOEA (PCPMOEA), with an application to the Mutliobjective Knapsack Problem (MOKP). The suggested search strategy is based on a periodic partitioning of potentially efficient solutions, which are distributed to multiple multiobjective evolutionary algorithms (MOEAs). Each MOEA is dedicated to a sole objective, in which it combines both criterion-based and dominance-based approaches. The suggested algorithm addresses two main sub-objectives: minimizing the distance between the current non-dominated solutions and the ideal point, and ensuring the spread of the potentially efficient solutions. Experimental results are included, where we assess the performance of the suggested algorithm against the above mentioned sub-objectives, compared with state-of-the-art results using wellknown multi-objective metaheuristics.

KEYWORDS AND PHRASES. Parallel evolutionary algorithms, multiobjective discrete optimization, multiobjective Knapsack Problem.

1. Introduction

Multiobjective Optimization Problems (MOPs) involves several conflicting criteria, where any solution is qualified as optimal if it belongs to criteria trade-offs set called the Pareto front [30]. In other words, each Pareto optimal solution reaches a good tradeoff among these conflicting objectives: one objective cannot be improved without worsening any other objective [28]. The difficulty of multiobjective optimization lies in the absence of a total order relation which links all the solutions of the problem. In terms of evolutionary algorithms, this lack appears in the difficulty of conceiving a selection operation that assigns for each individual a probability of selection proportionally to the performance of that individual. Another drawback is the premature loss of diversity; hence the need to conceive techniques for maintaining diversity within the population. Against such problems one have to conceive algorithms that satisfies the following criteria [29]: the algorithm must converge towards the true Pareto front in a reasonable time, and it must also result diverse solutions on the front in order to have a good representative sample instead of focusing on an area of the objective space. A number of approaches (exact and heuristic) have been considered for solving MOPs, mainly, metaheuristics which have proven their ability to give good approximations. Among these methods, one of the most popular resorts for solving MOPs are Multiobjective Evolutionary Algorithms (MOEAs). The very early works

on MOEAs were initiated by D. Schaffer (VEGA, [8]), who is considered to be the first to design a MOEA during the 1980s. Since than, many successfull MOEAs has been proposed, see for exapmle: PAES [32], NSGAII [6], SPEA2 [7], IBEA [26], MOEA/D [41], etc. The reader may find further details about early studies of MOEAs in [30]. The employment of MOEAs in Multiobjective Optimization (MOO) is often justified by their population based character, managing to achieve high quality approximations of Pareto optimal solutions.

On the other hand, For most MOPs, executing the generational cycle of standard MOEAs on large instances of the problem and/or on large sizes of population requires considerable resources in terms of computational time and memory [1]. Therefore, a variety of design and implementation difficulties are studied to construct more effective MOEAs. Overcoming these difficulties usually involve defining new operators, hybrid algorithms, and parallel models, etc. Hence, the parallelization of MOEAs emerges naturally when dealing with computationally expensive algorithms. However, parallelization of MOEAs aims not only to reduce computational time, but also to improve the quality of the approximated Pareto fronts, and increases the robustness of MOEAs against MOPs in both real life and theoretical research fields [1]. In this work, we employed the master/worker model, handling multiple MOEAs with different populations, and a separated "main" monitoring algorithm. Many pMOEAs of different models and implementations can be found in literature, for literature review, see [2], [37], [39]. However, in the following part we will briefly present some of the existing pMOEA using master/worker model and/or multiple search algorithms (MOEAs), partitioning either the search space or the objective space.

Related work. An early work on master/worker pMOEA named the Parallel Multi-Objective Genetic Algorithm (PMOGA) applied to eigenstructure assignment problems [31]. This algorithm launches multiple MOEAs using identical initial population and different decision-making logic (fitness assignment and selection operator), where each one is executed on a worker processor. The master uses the populations produced by workers to form final population [2]. An other master/worker pMOEA is applied to solve scheduling problems [35], where two versions were implemented: heterogeneous and homogeneous populations. The first uses multiple subpopulations distributed for each objective function, while the heterogeneous subpopulations are Pareto-oriented. Furthermore, both versions utilize unidirectional migration flow by sending individuals to a separate main population [2]. We mention also the master/worker Parallel Single Front Genetic Algorithm (PSFGA) applied to several the benchmark functions [35]. This algorithm performs periodically the following tasks: it sorts the population according to the values of the objective functions, then it partitions it into subpopulations and send them to different processors, where a sequential multiobjective genetic algorithm (SFGA) is applied to each subpopulation [35]. In [22], the authors propose an extended version of IBMOLS to a cooperative model with an application to the multiobjective Knapsack Problem. The suggested approaches uses a multipopulation based cooperative framework $W\epsilon$ -CMOLS, in which different subpopulations are executed independently with different configurations of IBMOLS. Furthermore, each subpopulation is focused on a specific part of the search space using a weighted versions of the epsilon indicator [22]. Finally, a hybrid swarm intelligence algorithm called Multi-objective Firefly Algorithm with Particle Swarm Optimization (MOFPA) applied to the multiobjective

Knapsack Problem [5]. This algorithm combines the Firefly Algorithm (FA) and Particle Swarm Optimization (PSO), and it employs a tanh transfer function for the discretization of these algorithms; furthermore, it uses the epsilon dominance relation for managing the size of the external archive (an external non-dominated population) [5].

In this paper, we propose a parallel multiobjective evolutionary algorithm designed in a master/worker model, we call it Parallel Criterion-based Partitioning MOEA (PCPMOEA). The proposed algorithm uses multiple MOEAs with a criterion-based selection operation, each one is dedicated to a sole objective function, while these algorithms are monitored by a master entity that periodically collects and partitions the current Pareto solutions according to their distribution in the objective space. The parts are used to update the current subpopulations of MOEAs. Experimental results are provided, where we used several benchmark instances of the multiobjective Knapsack Probkem, and compared PCPMOEA with some effective multiobjective evolutionary algorithms. This paper is organized as follows: in the next section, we recall some basic concepts of MOO, and the multiobjective Knapsack Problem. In section 3, we present a brief description of parallel MOEAs and its taxonomy. In section 4, we present the suggested parallel approach, with detailed functioning description. In section 5, we discuss the experimental results obtained from the suggested algorithm. Finally, in Section 5, we end the paper with the conclusion and our perspectives.

2. Background

Multiobjective Problems. The goal in Multiobjective Problems (MOPs) is to optimize simultaneously k objective functions. More formally, MOPs can be stated as follows [3]:

$$(MOP) \begin{cases} "max" Z(x) = (Z^{1}(x), Z^{2}(x), \dots, Z^{k}(x)), \\ s.t. \quad x \in \Omega. \end{cases}$$

where Ω is the decision space, and $x \in \Omega$ is a decision vector (feasible solution). The vector Z(x) consists of k objective functions.

$$Z^i: \Omega \to \mathbb{D}_i, \ i = 1, \dots, k$$

where, $\prod_{i=1}^{n} \mathbb{D}_{i}$ is the feasible objective space.

Very often, the objectives in MOPs contradict each other, there exists no point that maximizes all the objectives simultaneously. One has to balance them. Moreover, a tradeoffs solutions set can be defined in terms of Pareto optimality using the dominance relation.

Pareto optimality. Since the aim in MOPs is to find good compromises rather than a single solution as in single-objective optimization problems, we present the dominance relation, allowing to define optimality for MOPs. A solution x is said to dominate another solution x', denoted as $x \succ x'$, if and only if, $\forall i \in \{1, \ldots, k\}, Z^i(x) \ge Z^i(x')$ and $Z(x) \ne Z(x')$. A feasible solution $x^* \in \Omega$ is called a Pareto optimal solution, if and only if, $\forall y \in \Omega$ such that $Z(y) \succ Z(x^*)$. The set of all Pareto optimal solutions is called the Pareto-optimal set (PS); moreover:

$$PS = \{ x \in \Omega | \not\exists y \in \Omega, Z(y) \succ Z(x^*) \}.$$

The evaluation of PS in the objective space is called the Pareto front (PF):

$$PF = \{Z(x) | x \in PS\}.$$

From a MOEA point of view, Pareto-optimal solutions can be seen as those solutions within the genotype search space, whose corresponding phenotype objective vector components cannot be all simultaneously improved [2].

Ideal vector. The ideal vector contains the optimum for each separately considered objective function, all constituing the same vector in the objective space (usually \mathbb{R}^n) [2]. In other words, let $x_0^{(i)} \in \Omega$ be a given vector of decision variables which maximizes the i^{th} objective function Z^i . Meaning that the vector $x_0^{(i)}$ verifies the following equality [2]:

$$Z^{i}(x_{0}^{(i)}) = \max_{x \in \Omega} Z^{i}(x).$$

We denote by Z_0^i the optimum evaluation of the i^{th} objective function $Z^i(x_0^{(i)})$, and by the vector $Z_0 = (Z_0^1, Z_0^2, \ldots, Z_0^k)$ the ideal vector for a MOP [2]. The ideal vector is usually used in some methods as a reference point.

Multiobjective multidimensional Knapsack Problem. The Multiobjective multidimensional Knapsack Problem (MOMKP) is a widely studied combinatorial optimization problem. Furthermore, the MOMKP is the multidimensional version of the multiobjective Knapsack Problem (MOKP) [3], which is proven to be \mathcal{NP} -hard [15], besides, it is known for the fact that the size of the Pareto optimal solutions set can grow exponentially with the number of items in the knapsack [20]. Despite its simple Formulation, MOKP can be applied for modeling many real problems such as budget allocation and resource allocation [5]. Therefore, its resolution has both theoretical and practical character that draws researchers attention. MOMKP is a particular case of multiobjective linear integer programming (MOILP) [3]. Mathematically, MOMKP can be stated as follows: given n items having p characteristics $w_j^i, j \in \{1, \ldots, n\}$ (weight, volume, etc.), and k profits $c_j^i, j \in \{1, \ldots, n\}$, we want to select items as to maximize the k profits, while not exceeding the p knapsack capacities W_i [3].

$$(MOMKP) \begin{cases} "max" Z^{i}(x) = \sum_{j=1}^{n} c_{j}^{i} x_{j}, & i \in \{1, \dots, k\} \\ s.t. & \sum_{j=1}^{n} w_{j}^{i} x_{j} \leq W_{i}, & i \in \{1, \dots, p\} \\ & x_{j} \in \{0, 1\}, \, \forall j \in \{1, \dots, n\}, \end{cases}$$

where n is the number of item, x_j denotes the j^{th} binary decision variable, k represents the number of objectives, Z^i stands for the i^{th} objective function.

The multiobjective Knapsack Problem (MOKP) and its variants have been subject to many studies, addressing new approaches and analysis of either exact or heuristic resolution methods. Namely, Zitzler and Thiele [16] pioneered the work on the multidimensional variant of the MOPK using evolutionary algorithms, where they introduced also a set of MOMKP instances that are widely used afterwards. Many other research works are dedicated to different variants of the MOKP (see for example [17], [18], [19], [20], [24], [27]). However, the existing heuristic approaches are not restricted to evolutionary algorithms, one may find for instance: indictor based ACO [21], parallel multi-population algorithm using local search [22], iterated local search based on quality indicators [23], tabu search [25], and swarm intelligence [5]. The interested reader may find a detailed discussion of resolution approaches of the MOKP and its variants in [3]. Due to the popularity and simplicity of the MOKP, and the fact that MOEAs are known to perform at their best against problems with string structures; we have chosen the MOMKP as test problem for the assessment of the suggested approach. Furthermore, we used the MOMKP known benchmark instances itroduced by Zitzler and al. in [16] (also referred to ZMPK instances in [3]).

3. Parallel multiobjective evolutionary algorithms (pMOEAs)

In this section we present a brief sweep over the common theoretical aspects of parallelization models and taxonomy that are used in (MO)EA. MOEAs are the most commonly considered metaheuristics for parallelization. That is when dealing with populations of individuals, parallelism arises naturally (i.e., each individual can be considered as an independent unit) [13]. As a natural extension, the parallelization of MOEAs are derived from models designed for single-objective optimization [12]: master/worker, island, and diffusion models. Furthermore, there exists many criteria that provides the theoretical description of a given parallelization. In a recent publication, T. El-Ghazali has given a taxonomy for pMOEAs, where it describes a unified view over pMOEAs [1].

However, in this work we adopt a master/worker or global parallelization paradigm. Where a processor serves as master, which usually preforms tasks that require a global outlook over the target problem (search space, objective functions, etc.), as it is the case for selection operator in MOPs. Furthermore, the master supervises multiple processors called workers, by distributing workload (i.e., tasks, subproblems) to the workers to process (i.e., execute, solve). Moreover, for the design of pMOEA there are also three major hierarchical models that can be identified [1]: algorithmic-level, iteration-level, solution-level. This classification is done according to their dependency on the target MOPs, behavior, granularity, and aim of parallelization. Note that each paradigm can be implemented in either a synchronized or asynchronized way [14]. A further particularity in designing a pMOEA is to specify whether the whole Pareto front is distributed among each parallel search algorithm, or it is a centralized element of the parallel scheme. This leads also to another classification criterion of pMOEAs, where these two strategies are called: distributed and centralized approaches [1], [13].

Accordingly, the suggested parallel algorithm is designed in a master/worker paradigm with full independence from the target multiobjective problem. Besides it works in an algorithmiclevel parallelization, where we use multiple asynchronous search algorithms working on subpopulations in parallel (intra-algorithm parallelization); each one is assigned a region of the objective space to work on. Furthermore, the suggested search strategy uses a centralized Pareto front handled by the master. This Pareto front is built by combining multiple distributed Pareto fronts where "local" non-dominated solutions are archived. Then, this latter is advisedly partitioned and distributed again to workers/search algorithms as to proceed "local" search.

4. Parallel Criterion-based Partitioning MOEA (PCPMOEA)

In this section, we describe the general functioning of the suggested parallel scheme, and the search strategy. The idea is to launch multiple asynchronous MOEAs with different populations, where each MOEA is dedicated to a given criterion. While the search entities (MOEAs) are supervised by a global processing element, in order to adjust and redirect the search process in real time. In summary, The suggested pMOEA can be classified as a cooperative algorithmic level parallel model designed in a master/worker paradigm, handling:

- Workers (search entities) consisting of criterion-based MOEAs: multiple MOEAs with criterion-based selection.
- Master entity where its main mission is to update the current population of each search entities (workers). That is, by preforming a global selection among elite individuals produced by the workers, and then advisedly partitions and redistributes the selected individuals to search entities.

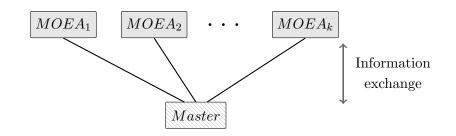


FIGURE 1. Schematic of the adopted parallel model.

In other words, each $MOEA_i$, i = 1, ..., k, represents a criterion based search entity, dedicated to the i^{th} objective function. The master node accomplishes (periodically) the following tasks: performs global selection among the potentially efficient solutions produced by the search entities, and then updates the current population in each MOEA (see Figure 1). In the rest of this section, we will present a detailed description of the suggested pMOEA.

4.1. $MOEA_i$ (criterion-based MOEA). We want to design a MOEA that aims to minimize the distance between the current Pareto front and the ideal point. That is by focusing each MOEA on a single objective, while retaining its multiobjective character. The suggested MOEA is characterized by a secondary population and its criterion-based selection mechanism. Many MOEAs involve an additional population in the search process, as to store potentially efficient solutions found through the generational process. This approach has proven to be effective in finding good approximations of the optimal Pareto front (see for example: PAES [32], SPEA [16], SPEA2 [7], MOMGA [33], MOMGA-II [34]). This secondary population is often called archive or external archive [2]. In this algorithm, like most of MOEAs, we follow the pattern of initializing a population of individuals, then executing a generational loop with evolutionary operators, fitness assignment, ranking individuals, and then storing non-dominated solutions in an archive. Furthermore, the archive size is not limited, while the number of dominated individuals is fixed beforehand. However, the archive is updated periodically by the master entity as to keep it enclosed and dedicated to its allocated search space. The following algorithm resumes the adopted MOEA, we call it $MOEA_i$ referring to the i^{th} objective function Z^i :

Dogin
Begin
Generate the initial population P_i ;
repeat
Evaluate the individuals in P_i ;
Apply selection operator (see Figure 2);
Select parents form P_i and perform evolutionary operations;
if (Migration condition is satisfied) then
Send the current archived solutions to master;
Update archive (see Section 4.2);
endif
until (Termination condition met)
End

Selection mechanism. The most commonly employed selection operators are based on dominance relation, where they assign a fitness value (order/rank) for each individual in the population according to different properties based on the dominance relation, mainly: dominance rank, dominance count, and dominance depth [2]. The common point among these operators is that they can preserve Pareto solutions throughout the generational process. Furthermore, the current non-dominated solutions will iteratively approach the true Pareto front of the target problem. On the other hand, there are also criterion based selection operators that differ from the above mentioned ones, where it basically uses each of the objective functions periodically to select the solutions that pass to the next generation. In other words, preponderance is given to one of the objectives in each iteration of the algorithm, a classic example of criterion based techniques is VEGA [8]. In this work, we use both dominance based and criterion based selection techniques, where we extract and archive the non-dominated individuals, and then we assign fitness values to the rest of individuals according to their fitness in the i^{th} criterion environment (only the i^{th} objective function is considered, see Figure 2). This will keep the search process of each $MOEA_i$ focused on the i^{th} criterion, while storing the non-dominated solutions met throughout the search process. Hence, the $MOEA_i$'s population will incrementally adapt to the i^{th} criterion environment.

For the selection operator of each $MOEA_i$, the order relation is defined as to give preponderance to the i^{th} objective function, while retaining non-dominated solutions to be archived. The order relation is defined as follows. Let PS_t be the set of Pareto solutions obtained at iteration t,

$$\forall x, y \in P_t, \ x \ge_i y \iff (x \succ y) \lor (Z^i(x) \ge Z^i(y))$$

Moreover, the number of dominated solution maintained for the next generation is determined by the population size N. More precisely, the parameter N denotes the size of dominated individuals set, which are to be retained. Hence, a dominated solution is retained only if its

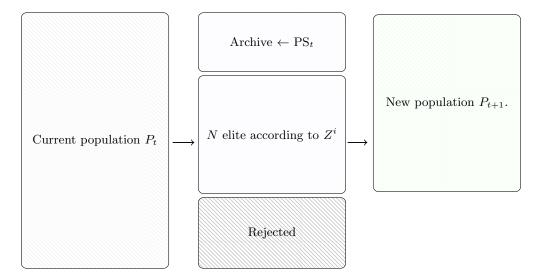


FIGURE 2. Schematic of the selection mechanism (iteration t).

rank according to the i^{th} criterion is less than N, while the archive size is dynamic. The process of selecting individuals that pass to the next generation is given explicitly as follows: let $PS_t \subset P_t$, the set of current non-dominated individuals in P_t , $PS_t = \{x \in P_t | \not \exists y \in P_t : y \succ x\}$. The population of the next generation P_{t+1} is constructed as follows:

$$P_{t+1} = \{x \in P_t \mid (x \in PS_t) \lor (rank_i(x, P_t) \le N + |PS_t|)\},^1$$
$$= \{x \in P_t \mid (x \in PS_t) \lor (rank_i(x, P_t \backslash PS_t) \le N)\}.$$

In terms of complexity, the selection operator can be resumed in two major tasks: extracting non-dominated solutions running in $O(k|P_t|^2)$, and sorting dominated ones, which runs in the very worst case in $O(|P_t|\log(|P_t|))$. Hence, the run-time of the selection procedure for each $MOEA_i$ is dominated by the process of extracting non-dominated solutions. Furthermore, the worst case complexity of the selection operator is $O(k|P_t|^2)$.

4.2. Master entity (global selection and partitionning technique). The master entity preforms a periodical collection of the current archives from the criterion based MOEAs, in order to extract from them current global Pareto solutions; then partitions these potentially efficient solutions into k subsets, where k is the number of objective functions. The obtained subsets are used to update archives (current non-dominated solutions) of each search entity $MOEA_i$ (dedicated to the i^{th} objective). The main goad of the partition procedure is the keep each worker focused on a given area, by adjusting periodically elite solutions of search entities according to the topology of the current Pareto front. In other words, it helps intensifying the search in each area assigned to parallel MOEAs. The partitioning procedure basically uses the statistical quantile of a given order α [10]. Let X a discrete random variable, a value x_{α} is called a quantile of order α , $0 < \alpha < 1$, if:

$$\mathbb{P}\left(X < x_{\alpha}\right) \le \alpha \le \mathbb{P}\left(X \le x_{\alpha}\right).$$

¹ rank_i(x, A) is the order of x compared to elements of a set A, according to the i^{th} objective function Z^i .

If we project this concept on the distribution of Pareto solutions in the objective space, the quantile of order α can be defined as the evaluation of the individual which divides the Pareto front into two parts such that: α proportion of the total number of individuals in the Pareto front are less than or equal to this quantile, and $(1-\alpha)$ proportion of the total number of individuals in the current Pareto front PF_t (iteration t) are greater than this quantile. Furthermore, let $p_{\alpha} \in PS_t$ a non-dominated individual, $Z^i(p_{\alpha}) \in PF_t$ is said to be the Pareto front's quantile of order α according to the *i*th objective function, if:

$$\forall p \in PS_t, \quad \mathbb{P}\left(Z^i(p) < Z^i(p_\alpha)\right) \le \alpha \le \mathbb{P}\left(Z^i(p) \le Z^i(p_\alpha)\right)$$

Hence, for a given α , we can construct for each objective function $Z^i, i \in \{1, \ldots, k\}$, a partition $\{PS_t \setminus P^i, P^i\}$ using p_{α} , the quantile of order α , such that:

$$P^{i} = \{ p \in PS_{t} | Z^{i}(p) \geq Z^{i}(p_{\alpha}) \}.$$

However, for a problem with k objective functions, the set of non-dominated solutions is partitioned into k subsets $\{P^i\}_{1 \le i \le k}$ using the partitioning procedure (see Algorithm 2), where $PS_t = \bigcup_{1 \le i \le k} P^i$, and each pair of the $\{P^i\}_{1 \le i \le k}$ shares a subset of solution F. The size of F is determined by the parameter α , for example $|F| = (1 - 2\alpha)|PS_t|$ for bi-objective problems.

Algorithm 2 Partitioning procedure

Requires: Set of non-dominated solutions P, and $\alpha \in [0, 0.5]$. **Ensures:** k subsets $\{P^i\}_{1 \le i \le k}$ of a given set P.

For each objective Z^i do

 $P \leftarrow sort(P, Z^i, \uparrow);^2$ $P^i \leftarrow P\left(\left[\alpha |P|\right] : |P|\right);^3$ Send P^i to worker $MOEA_i$; // update $MOEA_i$ archive.

End

Since the partitioning procedure is invoked periodically throughout the search process, and also needs to take all objective functions into consideration, it is imperative that the chosen partitioning procedure runs in a reasonable time. Hence, we employed the concept of quantiles as to efficiently construct an adequate partition of the current non-dominated individuals recovered by the master. Whilst the partitioning is accomplished according to the distribution of nondominated solutions in the decision space. In other words, all the objective functions are taken into consideration by the partitioning procedure. The run-time of the partitioning procedure is $O(k|P|\log(|P|))$. The following algorithm resumes the functioning of the master entity.

³ sort(P, Zⁱ, ↑) denotes the procedure of sorting individuals in P according to Zⁱ, in an increasing order. ⁴ P (a : b) = { $p_j \in P | a \leq j \leq b$ }, and [a] is the integer part of a.

Algorithm 3 Master process

Repeat

if (Migration condition is satisfied) then Collect current archives P^i from $MOEA_i, i = 1, ..., k, P = P \cup (\cup_i P^i)$; Remove dominated solutions from P; Preform partitioning procedure, $(P^1, ..., P^k) \leftarrow Partition(P, \alpha)$; $// P^1, ..., P^k$ are sent to $MOEA_1, ..., MOEA_k$, respectively. endif until (Termination condition met)

Figure 3 presents an example of the partitioning procedure applied to a bi-objective Knapsack instance: 2KP100-50 [9], showing the obtained Pareto front at iteration 10^3 , partitioned using $\alpha = 0.25$. Here the shared solutions (i.e., contained in the gray area) are enclosed in the interquartile range (IQR) of the Pareto solutions. Furthermore, IQR is represents here 50% of the current non-dominated solutions that are shared among search entities.

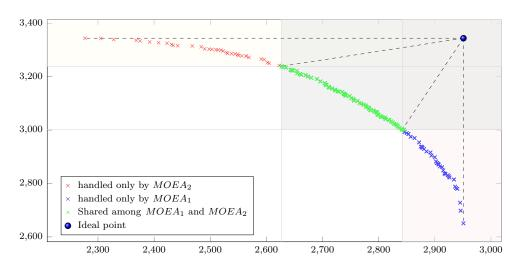


FIGURE 3. Illustrative example of the partitioning procedure.

5. Experimental studies

We tested the suggested algorithm on benchmark instances of MOMKP chosen from the instance libraries: Zitzler and al. [16], of which we consider for this experiments six instances with the number of items 250, 500, and 750, with two and three objectives. The parallelization of the suggested algorithm is implemented via multi-threading under JAVA SE platform. The tests was carried out on a personal computer equipped with an Intel[®] CoreTM i7-5600U CPU, 2.60GHz with 8GBs of RAM. We compared the performance of the PCPMOEA with four multiobjective algorithms with different concepts and/or different search strategies:

- NSGAII [6]: An elitist non-dominated sorting genetic algorithm, a multiobjective genetic algorithm using dominance depth, and crowding distance for selection operator and search guidance.
- SPEA2 [7]: Strength Pareto evolutionary algorithm, a MOEA with an external archive using dominance rank, and a nearest neighbor density estimation technique.
- MOEA/D [41]: Multiobjective evolutionary algorithm based on decomposition, essentially, it decomposes an MOP into a number of scalar optimization subproblems and optimizes them simultaneously.
- MOFPA [5]: Multiobjective Firefly algorithm with Particle swarm optimization, a hybrid swarm intelligence discrete algorithm, employing cooperation of two intelligent swarm algorithms: Firefly Algorithm, and Particle swarm optimization.

In order to evaluate and compare the quality of solutions (convergence, and the spread) evolved using these algorithms, we used four performance metrics: Inverted Generational Distance (IGD) [42], Hypervolume [43], the Spacing metric [40], and the set coverage metric [43]. As we mentioned, one of the aims of the suggested algorithm is to minimize the distance between the potentially efficient solutions and the ideal point. Therefore, we used a modified version of the GD metric as to measure this distance.

5.1. Performance evaluation metrics.

Hypervolume [43]. One of the most popular indicators for multiobjective optimization algorithms is the hypervolume . The hypervolume indicator measures the volume of the k-dimensional space dominated by a set of points A (in the objectives space). The aim of this indicator is to measure both the convergence to the true Pareto front and diversity of the obtained Pareto fronts. The calculation of this volume requires the designation of a reference point Z_{ref} , which is dominated by all the points of the set A. Consequently, a set with a larger hypervolume is likely to present a better set of trade-offs than sets with lower hypervolume. The reference point considered to compute the hypervolume is the null vector (origin point, $Z_{ref} = \{0\}^k$, where k is the number of objective functions).

Inverted generational distance (IGD) [39]. The IGD metric is an inverted version of the GD (generational distance metric) used to measure convergence. This metric evaluates the average distance between the approximated set A and a reference set PF (true Pareto front). In other words, the IGD measures the proximity between the obtained potentially efficient solutions and the true Pareto front in the objective space.

$$IGD = \frac{\left(\sum_{s \in PF} d_s^2\right)^{\frac{1}{2}}}{|PF|},$$

where, d_s is the Euclidean distance in the objective space between the solution $s \in PF$ and the nearest solution in A.

$$\forall s \in PF, \ d_s = \min_{s' \in A} ||Z(s) - Z(s')||_2.$$

Ideal distance (ID). As to evaluate the distance between the obtained potentially efficient solutions and the ideal vector, we used a modified version the GD metric, we refer to it as the ideal

distance (ID). Here, we compute the average distance between the approximated set A and the ideal vector Z_0 . Similar to the GD metric, the ID is calculated as follows:

$$ID \stackrel{\Delta}{=} \frac{\left(\sum_{s \in A} d_s^2\right)^{\frac{1}{2}}}{|A|},$$

where, $\forall s \in A$, $d_s = ||Z(s) - Z_0||_2$.

Spacing metric (SP) [40]. This metric evaluates the spread of a given set of non-dominated solutions, say A, using its distribution in the objective space. This is, by computing the standard deviation in the distances between consecutive pairs of solutions.

$$SP = \sqrt{\frac{1}{|A| - 1} \sum_{s \in A} (\bar{d} - d_s)^2},$$

where, d_s represents the distance between the solution s and the closest neighboring solution in the objective space.

$$\forall s \in A, \ d_s = \min_{s' \in A, s' \neq s} \sum_{m=1}^k |Z^m(s) - Z^m(s')|,$$

and \overline{d} denotes the average of the distances d_s , $\forall s \in A$. However, a set A with a good spacing metric does not necessarily mean a good distribution of solutions compared to the entire Pareto optimal front [44].

Set coverage metric [43]. This metric is used for comparing two potentially efficient solutions sets, say A and B. This is, by calculating the proportion of solutions in the set B that are weakly dominated by solutions in the first set A.

$$C(A,B) = \frac{|\{b \in B | \exists a \in A : a \succeq b\}|}{|B|}.$$

Note that C(A, B) and C(B, A) are not necessarily equal, hence, both must be calculated in order to compare the approximations A and B.

5.2. Experimental results and comments. In the rest of this section we will present the experimental results obtained for the following algorithms: PCPMOEA, NSGAII, SPEA2, MOEA/D, and MOFPA. Furthermore, for each algorithm we used fifteen potentially efficient solutions (15 runs for each instance). The aim of these experimentations is to compare the suggested algorithm (PCPMOEA) with a set of efficient algorithms that uses different approaches of selection mechanisms and search strategies. The parameters we used for each algorithm are chosen according to the origin papers, and for the PCPMOEA the parameters are fixed as follows: population size N = 150, partitioning parameter $\alpha = 0.25$ for 2 objectives, N = 250, $\alpha = 0.3$ for 3 objectives, with different values for the period. Crossover probability: 0.8, mutation probability: 0.1.

As to illustrate the obtained results used for comparison, we qualitatively show in Figures 4-8 some of the obtained results, where each figure shows Pareto fronts obtained for each instance using the above mentioned algorithms. As to maintain the clarity of the three dimensional illustrations, we have chosen to show only the most competitive Pareto fronts, which lead us to the Pareto fronts evolved using PCPMOEA and MOFPA.

Table 1 resumes the obtained results regarding the Hypervolume indicator. The aim of this experimentation is to evaluate and compare the quality of the suggested algorithm with the above mentioned algorithms. The obtained results show that the PCPMOEA algorithm achieves a good quality of solutions, especially, when compared to the NSGAII, SPEA2, and MOEA/D. The PCPMOEA demonstrates to have a better Hypervolume with a significant difference. However, MOFPA appears to be the most competitive to the PCPMOEA, namely, for the instance with three objectives and 750 items (3.750).

T ,				Algorithm	1	
Instance		NSGAII	SPEA2	MOEA/D	MOFPA	PCPMOEA
2.250	Average	8.76512	9.18159	9.83537	9.85685	9.86569
	Median	8.77438	9.18573	9.83568	9.85572	9.86649
	std	2.716E-2	6.837E-2	6,258E-3	2.808E-3	6.579E-3
	Best	8.81628	9.26775	9.84387	9.86246	9.87017
	Worst	8.72353	9.04351	9.82125	9.85441	9.84700
2.500	Average	34.22430	36.65644	40.52875	40.71232	40.74421
	Median	34.24338	36.67221	40.53538	40.70868	40.76286
	std	0.1296	0.25230	0.003981	0.00230	0.00358
	Best	34.40142	36.95143	40.59179	40.75594	40.78454
	Worst	34.24338	36.19984	40.53538	40.66021	40.69426
2.750	Average	71.42760	77.37992	88.49387	88.70273	89.20554
	Median	71.41220	77.33868	88.53043	88.70192	89.22105
	std	0.503297	0.403669	9.422E-2	4.897E-2	8.0114E-2
	Best	72.95212	78.03857	88.61037	88.81874	89.27410
	Worst	70.91351	77.33868	88.32110	88.63514	88.99637
3.250	Average	72322.4	77614.4	92409.8	93009.9	93119.6
	Median	72311.1	77443.4	92434.8	93016.2	93126.2
	std	435.1785	709.9357	80.0224	39.3793	37.8173
	Best	73187.1	79520.4	92534.5	93071.6	93182.2
	Worst	71477.3	76865.1	92434.8	92956.6	93054.2
3.500	Average	547738.3	605712.2	758240.9	758312.6	766498.7
	Median	546821.8	605755.9	758202.0	758331.7	766488.1
	std	3608.78	3340.01	670.63	870.71	1014.90
	Best	555481.1	612315.4	759647.3	759959.4	768077.1
	Worst	542001.8	600666.8	756955.4	756555.1	764012.6
3.750	Average	2195528.6	2207060.2	2649034.1	2703273.4	2703522.7
	Median	2192486.3	2206634.2	2648629.3	2703114.3	2703648.3
	std	13524.87	7704.53	2214.50	732.79	580.84
	Best	2217966.1	2225107.6	2653975.2	2704278.8	2704231.5
	Worst	2171692.9	2191793.4	264862.93	2702333.1	2702581.8

Values in **bold** indicate the best obtained result in the correspondent row.

TABLE 1. Experimental results concerning the Hypervolume indicator of the MOMKP instances (the unit of values is 10^7).

In order to assess the convergence of the obtained Pareto fronts towards the true Pareto front, we computed the IGD metric values for all fifteen runs of each algorithm. The obtained results are resumed in Table 2. From Table 2 it is obvious that the obtained average (and median) values of IGD for each instance using PCPMOEA are better than those obtained by the other four algorithms. Accordingly, the PCPMOEA has converged better towards the true Pareto front compared to other tested algorithms. These results can be also confirmed qualitatively by observing Figures 4-8.

Instance				Algorithm		
Instance		NSGAII	SPEA2	MOEA/D	MOFPA	PCPMOEA
2.250	Average	76.09615	15.64012	4.00665	1.07286	0.29718
	Median	72.33389	15.63951	3.94590	1.05223	0.29637
	std	9.88158	2.25782	0.39901	0.10124	0.12132
	Best	61.35042	12.16928	3.13348	0.89778	0.12869
	Worst	95.26060	20.76262	4.86990	1.26336	0.57562
2.500	Average	355.87107	81.02844	14.67452	2.18277	0.69520
	Median	359.74476	80.88057	14.67389	2.17060	0.5828
	std	43.97135	12.46397	1.01867	0.23388	0.2922
	Best	293.13791	65.77132	12.72309	1.84681	0.3741
	Worst	418.81440	111.14670	16.61654	2.64536	1.35093
2.750	Average	616.90264	81.028445	32.19721	10.54516	3.5359
	Median	622.15216	80.88057	32.51318	10.94526	3.3362
	std	55.24098	12.46397	1.48806	0.62207	0.9087
	Best	486.57075	65.77132	29.99165	9.70699	2.37712
	Worst	722.35960	111.14670	34.86158	11.02817	6.2208
3.250	Average	45.52375	16.23703	6.4468998	2.3051193	1.3234943
	Median	45.82247	16.33518	6.4847662	2.3301823	1.288277'
	std	3.11597	1.36025	0.2016878	0.0500886	0.168858
	Best	39.93595	13.60152	6.0662901	2.2376310	1.026715
	Worst	51.34482	18.37225	6.7613303	2.3671946	1.6474703
3.500	Average	159.08672	47.10854	14.4351057	4.7504078	3.741285
	Median	158.70766	47.61122	14.4262958	4.8048472	3.3671623
	std	11.05657	4.19196	0.5505419	0.1500751	1.107858
	Best	135.34139	37.73514	13.6882246	4.4624758	2.4686903
	Worst	174.41828	54.96809	15.6030902	4.9110414	6.951905
3.750	Average	59.62771	55.42584	26.7652333	3.9739178	2.686334
	Median	59.82934	55.06092	26.6458393	3.9824589	2.607637'
	std	3.16625	3.49813	0.5282267	0.0337948	0.261279
	Best	52.14942	47.98128	25.9533346	3.9126965	2.419729'
	Worst	64.00565	61.57806	27.9284213	4.0265507	3.2129780

Values in bold indicate the best obtained result among the correspondent row.

TABLE 2. Experimental results concerning the IGD of the MOMKP instances.

Table 3 summarizes the results regarding the spacing metric values, obtained for all five algorithms using all fifteen runs for each algorithm. The aim of this experimentation is to compare the diversity (i.e., the distribution uniformity) of the produced Pareto fronts. The results show that all of the competing algorithms can produce Pareto fronts with a good spacing. However, the Pareto fronts evolved by the proposed algorithm have shown to be the most

uniformly distributed for almost all the tested instances. Namely for the following instances: 2.500, 2.750, 3.250, 3.500, and 3.750. Consequently, we can say that the diversity of Pareto fronts evolved by PCPMOEA are at least comparable to those of the other algorithms.

Instance				Algorithm		
instance		NSGAII	SPEA2	MOEA/D	MOFPA	PCPMOEA
2.250	Average	4.8441E-3	1.6520E-3	1.6788E-3	1.8034E-3	1.0830E-3
	Median	4.1695E-3	1.4919E-3	1.7452E-3	1.7452E-3	1.0712E-3
	std	2.7102E-3	5.5580E-4	2.9105E-4	2.9105E-4	3.9267E-4
	Best	2.0031E-3	1.2372E-3	1.1081E-3	9.7163E-4	4.3610E-4
	Worst	1.1410E-2	3.2591E-3	2.0978E-3	2.6706E-3	1.7888E-3
2.500	Average	5.3383E-3	1.5020E-3	1.0604E-3	9.9709E-4	4.5168E-4
	Median	5.4688E-3	1.4126E-3	9.9696E-4	9.6733E-4	4.2077E-4
	std	3.2216E-3	4.3462E-4	1.5039E-4	1.5387E-4	1.1816E-4
	Best	1.5329E-3	9.4383E-4	9.1382E-4	7.8784E-4	2.5867 E-4
	Worst	1.2600E-2	2.6173E-3	1.4491E-3	1.4351E-3	6.6605E-4
2.750	Average	3.5060E-3	1.5047E-3	1.0523E-3	1.4097E-3	4.4397E-4
	Median	2.8953E-3	1.4157E-3	1.0648E-3	1.3104E-3	4.3931E-4
	std	1.4508E-3	4.1546E-4	6.5984E-5	3.6208E-4	7.3312E-5
	Best	1.8880E-3	9.6539E-4	8.9261 E-4	9.0932E-4	3.3732E-4
	Worst	6.6667E-3	2.1664E-3	1.1373E-3	1.8850E-3	6.4364E-4
3.250	Average	4.5967E-3	2.5863E-3	2.6694E-3	2.1473E-3	1.2423E-3
	Median	4.5748E-3	2.5642E-3	2.6888E-3	2.1386E-3	1.2427E-3
	std	8.4339E-4	3.6247E-4	8.1093E-5	1.0228E-4	6.9140E-5
	Best	3.5991E-3	1.9196E-3	2.5017E-3	1.9909E-3	1.9909E-3
	Worst	6.3322E-3	3.1437E-3	2.8073E-3	2.3278E-3	2.3278E-3
3.500	Average	3.8769E-3	1.9653E-3	2.3068E-3	2.2222E-3	1.2039E-3
	Median	3.7883E-3	1.9151E-3	2.3036E-3	2.2210E-3	1.1587E-3
	std	6.9103E-4	2.4949E-4	3.8202E-5	8.0886E-5	1.7005E-4
	Best	2.7061E-3	1.5828E-3	2.2471E-3	2.1169E-3	1.0065E-3
	Worst	5.5471 E-3	2.3522E-3	2.3762E-3	2.4065E-3	1.6452E-3
3.750	Average	1.6451E-3	9.7395E-4	2.2277E-3	1.2556E-3	7.1063E-4
	Median	1.6529E-3	9.9614E-4	2.2156E-3	1.2700E-3	7.0007E-4
	std	8.5805E-5	1.0503E-4	7.3563E-5	7.3563E-5	2.6296E-5
	Best	1.5284 E-3	6.9086E-4	2.0839E-3	2.0839E-3	6.8251E-4
	Worst	1.7873E-3	1.1137E-3	2.3914E-3	2.3914E-3	7.4769E-4

TABLE 3. Experimental results concerning the spacing metric of the MOMKP instances.

Aspiring to achieve a good convergence towards the true Pareto front, the suggested algorithm operates with multiple MOEAs, within each one, a selection operator is designed to take into consideration one sole criterion through the search process. This is, as we mentioned above, to minimize the distance between the current Pareto front and the ideal point. However, as to evaluate this distance we defined a modified version of the GD metric, called the ideal distance (ID). Table 4 summarizes the obtained results regarding the ID metric. The obtained mean values clearly shows that the Pareto fronts evolved using the proposed algorithm are the nearest to the ideal point.

Instance		Algorithm				
Instance		NSGAII	SPEA2	MOEA/D	MOFPA	PCPMOEA
2.250	Average	495.30	349.40	213.24	206.26	137.97
	Median	344.28	344.28	214.67	206.26	136.11
	std	11.54	11.54	9.18	4.89	6.79
	Best	333.77	333.77	197.83	200.19	129.23
	Worst	369.89	369.89	226.26	217.28	152.99
2.500	Average	795.7	669.99	336.78	300.33	190.83
	Median	810.5	668.75	338.80	299.53	184.77
	std	132.0	68.69	8.94	7.60	17.68
	Best	588.5	567.98	567.98	288.13	165.24
	Worst	1003.4	842.07	349.65	316.11	229.60
2.750	Average	1145.6	1071.2	525.94	464.08	328.33
	Median	1111.7	1063.0	526.68	465.33	329.61
	std	12.24	10.13	10.61	11.94	32.88
	Best	908.1	952.5	507.04	440.59	286.80
	Worst	1325.3	1325.3	542.69	486.11	419.83
3.250	Average	208.35	135.82	70.75	71.43	42.20
	Median	213.46	135.53	70.84	71.27	42.36
	std	14.80	8.54	1.48	0.63	2.12
	Best	183.87	124.22	68.35	69.58	38.69
	Worst	231.83	154.58	74.20	72.3	46.72
3.500	Average	378.24	230.40	110.95	120.60	86.50
	Median	377.71	229.35	110.77	121.18	84.11
	std	25.53	8.51	1.62	2.61	11.06
	Best	335.10	217.55	108.23	115.95	71.81
	Worst	434.09	245.55	113.60	124.07	113.87
3.750	Average	413.47	417.46	161.56	117.38	86.56
	Median	417.85	417.85	161.79	117.03	86.56
	std	3.16	3.16	3.25	0.90	4.36
	Best	411.34	411.34	156.38	116.55	81.70
	Worst	422.11	422.11	166.41	118.88	94.73

Values in bold indicate the best obtained result in the correspondent row.

TABLE 4. Experimental results concerning the ideal distance of the MOMKP instances.

As to confirm and support the accuracy of the obtained results regarding the comparison of the convergence and diversity of Pareto fronts, we computed the coverage of each pair of Pareto fronts: (PCPMOEA, and a competing algorithm), produced by all 15 runs of each algorithm. Table 5 shows the obtained mean coverage values for each pair adduced as follows: the symboles \succeq and \preceq refer to C(PCPMOEA, Algorithm) and C(Algorithm, PCPMOEA) respectively. The results show that PCPMOEA produces a better quality of Pareto fronts when compared to NSGAII, SPEA2, MOEA/D. However, MOFPA is shown to be the most competitive to the suggested algorithm, especially for instances: 2.750, 3.250, 3.500, 3.750, although, the suggested algorithm maintained to be dominant over MOFPA, scoring an overall mean coverage values of 52.7% for PCPMOEA against 25.9% for MOFPA.

Instance			A	lgorithm	
mstance		NSGAII	SPEA2	MOEA/D	MOFPA
2.250	\succeq	1	1	0.9973	0.7421
	\preceq	0	0	0.0003	0.0819
2.500	\succeq	1	1	0.9997	0.5859
	\preceq	0	0	0	0.2013
2.750	\succeq	1	1	1	0.3834
	\preceq	0	0	0	0.2092
3.250	\succeq	1	1	0.9278	0.4525
	\preceq	0	0	2.7E-5	0.2761
3.500	\succeq	1	1	0.9563	0.5671
	\preceq	0	0	0	0.4028
3.750	\succeq	1	1	1	0.4332
	\preceq	0	0	0	0.3840
Average	\succeq	1	1	0.9801	0.5273
Average	\preceq	0	0	5.45E-5	0.2592

The last two rows contain the mean values for each column.

TABLE 5. Coverage matric of PCPMOEA against other algorithms.

As it is mentioned earlier, in order to visually compare the quality of non-dominated solutions obtained using the five algorithms: NSGAII, SPEA2, MOEA/D, MOFPA, and PCPMOEA. The obtained Pareto fronts for the 6 tested instances are shown in Figures 4-8. From these observations we can confirm the test results regarding the convergence and the spread of the Pareto fronts evolved using PCPMOEA, which can be seen for instances 2.500, 2.750, 2.250, 3.500. It also confirms the fact that MOFPA is the most competitive to the suggested algorithm. Furthermore, we can also observe especially in Figure 8 (instance 3.750), that the suggested algorithm tends to neglect some subspaces with only two conflicting criteria. This is because the chosen selection mechanisms for PCPMOEA tends to handle either one (for each parallel MOEA) or all objective functions combined using dominance relation (for each parallel MOEA, and for the master's selection operator).

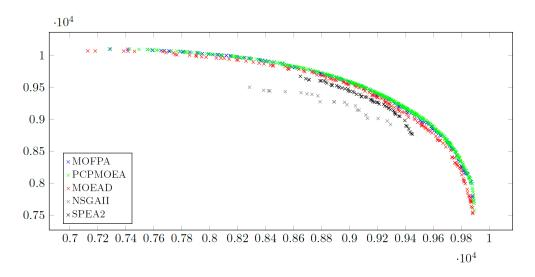


FIGURE 4. Illustion of Non-dominated solutions obtained for 2.250 instance.

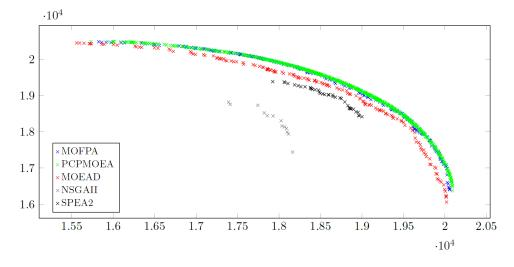


FIGURE 5. Illustion of Non-dominated solutions obtained for 2.500 instance.

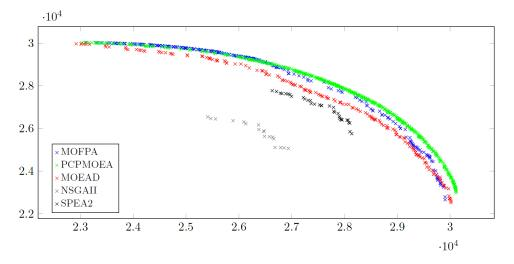


FIGURE 6. Illustion of Non-dominated solutions obtained for 2.750 instance.

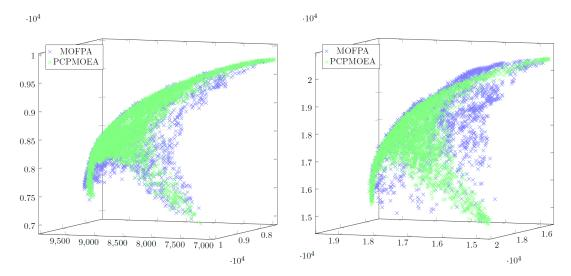


FIGURE 7. Illustion of Non-dominated solutions obtained for 3.250 and 3.500 instances.

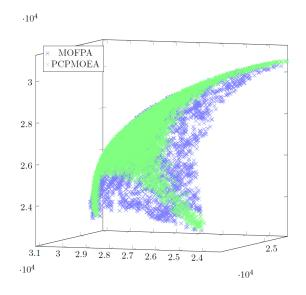


FIGURE 8. Illustion of Non-dominated solutions obtained for 3.750 instance.

6. CONCLUSION

In this paper we presented a parallel multiobjective evolutionary algorithm applied to the multidimensional multiobjective Knapsack Problem (MOMKP), called Parallel Criterion-based Partitioning multiobjective evolutionary algorithm (PCPMOEA). The suggested algorithm is designed in a master/worker paradigm, handling multiple MOEAs with criterion-based selection operator. An experimental study has been carried out, where we compared the suggested algorithm, using five metrics, against four algorithms that are reputed in literature: NSGAII, SPEA2, MOEA/D, and MOFPA. Furthermore, the testes were achieved using six instances of the well-known multiobjective multidimensional Knapsack Problem, with two and three objective functions and between 250 and 500 items. The suggested algorithm has shown conclusive results regarding the standard goals of heuristic multiobjective optimization (convergence and diversity), which encourages to attempt other applications for the suggested algorithm. However, the proposed algorithm has also shown some drawbacks for large instances with three objectives. Furthermore, a brief explanation were given as we seek for possible improvements, which opens several directions to investigate as perspectives on short term future work.

References

- TALBI, El-Ghazali. A unified view of parallel multi-objective evolutionary algorithms. Journal of Parallel and Distributed Computing, 2018.
- [2] COELLO, Carlos A. Coello, LAMONT, Gary B., VAN VELDHUIZEN, David A., et al. Evolutionary algorithms for solving multi-objective problems. New York : Springer, 2007.
- [3] LUST, Thibaut et TEGHEM, Jacques. The multiobjective multidimensional knapsack problem: a survey and a new approach. *International Transactions in Operational Research*, 2012, vol. 19, no 4, p. 495-520.
- [4] TALBI, El-Ghazali. Metaheuristics: from design to implementation. John Wiley & Sons, 2009.
- [5] ZOUACHE, Djaafar, MOUSSAOUI, Abdelouahab, et ABDELAZIZ, Fouad Ben. A cooperative swarm intelligence algorithm for multi-objective discrete optimization with application to the knapsack problem. European Journal of Operational Research, 2018, vol. 264, no 1, p. 74-88.
- [6] DEB, Kalyanmoy, PRATAP, Amrit, AGARWAL, Sameer, et al. A fast and elitist multiobjective genetic algorithm: NSGA-II. *IEEE transactions on evolutionary computation*, 2002, vol. 6, no 2, p. 182-197.

- [7] ZITZLER, Eckart, LAUMANNS, Marco, et THIELE, Lothar. SPEA2: Improving the strength Pareto evolutionary algorithm. TIK-report, 2001, vol. 103.
- [8] J. David Schaffer. Multiple objective optimization with vector evaluated genetic algorithms. In Proceedings of the 1st International Conference on Genetic Algorithms, pages 93100, Hillsdale, NJ, USA, 1985. L. Erlbaum Associates Inc.
- [9] Xavier Gandibleux. 2015. MOCOlib: Test Problems of the MCDMlib for MultiObjective Combinatorial Optimization. [ONLINE] Available at: http://xgandibleux.free.fr/MOCOlib/. [Accessed 22 August 2018].
- [10] AHSANULLAH, Mohammad, NEVZOROV, Valery B., et SHAKIL, Mohammad. An introduction to order statistics. Paris : Atlantis Press, 2013.
- [11] BRANKE, Jrgen, BRANKE, Jurgen, DEB, Kalyanmoy, et al. (ed.). Multiobjective optimization: Interactive and evolutionary approaches. Springer Science & Business Media, 2008.
- [12] BRANKE, Jrgen, SCHMECK, Hartmut, DEB, Kalyanmoy, et al. Parallelizing multi-objective evolutionary algorithms: cone separation. In : IEEE Congress on Evolutionary Computation. 2004. p. 1952-1957.
- [13] ALBA, Enrique (ed.). Parallel evolutionary computations. springer, 2006.
- [14] VAN VELDHUIZEN, David A., ZYDALLIS, Jesse B., et LAMONT, Gary B. Considerations in engineering parallel multiobjective evolutionary algorithms. IEEE Transactions on Evolutionary Computation, 2003, vol. 7, no 2, p. 144-173.
- [15] KARP, Richard M. Reducibility among combinatorial problems. In : Complexity of computer computations. Springer, Boston, MA, 1972. p. 85-103.
- [16] ZITZLER, Eckart et THIELE, Lothar. Multiobjective evolutionary algorithms: a comparative case study and the strength Pareto approach. IEEE transactions on Evolutionary Computation, 1999, vol. 3, no 4, p. 257-271.
- [17] KNOWLES, Joshua D. et CORNE, David W. M-PAES: A memetic algorithm for multiobjective optimization. In : evolutionary computation, 2000. Proceedings of the 2000 congress on. IEEE, 2000. p. 325-332.
- [18] RAIDL, Gnther R. An improved genetic algorithm for the multiconstrained 0-1 knapsack problem. In : Evolutionary Computation Proceedings, 1998. IEEE World Congress on Computational Intelligence., The 1998 IEEE International Conference on. IEEE, 1998. p. 207-211.
- [19] KUMAR, Rajeev, SINGH, P. K., SINGHAL, A. P., et al. Evolutionary and Heuristic Algorithms for Multiobjective 01 Knapsack Problem. In : Applications of Soft Computing. Springer, Berlin, Heidelberg, 2006. p. 331-340.
- [20] KUMAR, Rajeev et BANERJEE, Nilanjan. Analysis of a multiobjective evolutionary algorithm on the 01 knapsack problem. Theoretical Computer Science, 2006, vol. 358, no 1, p. 104-120.
- [21] BEN MANSOUR, Imen et ALAYA, Ines. Indicator based ant colony optimization for multi-objective knapsack problem. Procedia Computer Science, 2015, vol. 60, p. 448-457.
- [22] BEN MANSOUR, Imen, BASSEUR, Matthieu, et SAUBION, Frdric. A multi-population algorithm for multi-objective knapsack problem. Applied Soft Computing, 2018, vol. 70, p. 814-825.
- [23] CHABANE, Brahim, BASSEUR, Matthieu, et HAO, Jin-Kao. R2-IBMOLS applied to a practical case of the multiobjective knapsack problem. Expert Systems with Applications, 2017, vol. 71, p. 457-468.
- [24] CHEN, Min-Rong, WENG, Jian, et LI, Xia. A novel multiobjective optimization algorithm for 0/1 multiobjective knapsack problems. In : Industrial Electronics and Applications (ICIEA), 2010 the 5th IEEE Conference on. IEEE, 2010. p. 1511-1516.
- [25] GANDIBLEUX, Xavier et FREVILLE, Arnaud. Tabu search based procedure for solving the 0-1 multiobjective knapsack problem: The two objectives case. Journal of Heuristics, 2000, vol. 6, no 3, p. 361-383.
- [26] ZITZLER, Eckart et KNZLI, Simon. Indicator-based selection in multiobjective search. In: International Conference on Parallel Problem Solving from Nature. Springer, Berlin, Heidelberg, 2004. p. 832-842.
- [27] SHINDE, G. N., JAGTAP, Sudhir B., et PANI, Subhendu Kumar. Parallelizing multi-objective evolutionary genetic algorithms. In : Proceedings of the World Congress on Engineering. 2011.
- [28] JIN, Huidong et WONG, Man-Leung. Adaptive, convergent, and diversified archiving strategy for multiobjective evolutionary algorithms. Expert Systems with Applications, 2010, vol. 37, no 12, p. 8462-8470.
- [29] ZITZLER, Eckart. Evolutionary algorithms for multiobjective optimization: Methods and applications. Ithaca : Shaker, 1999.

- [30] COELLO, CA Coello. Evolutionary multi-objective optimization: a historical view of the field. IEEE computational intelligence magazine, 2006, vol. 1, no 1, p. 28-36.
- [31] DA FONSECA NETO, Joo V. et BOTTURA, Celso P. Parallel genetic algorithm fitness function team for eigenstructure assignment via LQR designs. In : Evolutionary Computation, 1999. CEC 99. Proceedings of the 1999 Congress on. IEEE, 1999. p. 1035-1042.
- [32] KNOWLES, Joshua D. et CORNE, David W. Approximating the nondominated front using the Pareto archived evolution strategy. Evolutionary computation, 2000, vol. 8, no 2, p. 149-172.
- [33] VAN VELDHUIZEN, David A. et LAMONT, Gary B. Multiobjective optimization with messy genetic algorithms. In : Proceedings of the 2000 ACM symposium on Applied computing-Volume 1. ACM, 2000. p. 470-476.
- [34] ZYDALLIS, Jesse B., VAN VELDHUIZEN, David A., et LAMONT, Gary B. A statistical comparison of multiobjective evolutionary algorithms including the MOMGA-II. In : International Conference on Evolutionary Multi-Criterion Optimization. Springer, Berlin, Heidelberg, 2001. p. 226-240.
- [35] SZMIT, Ricardo et BARAK, Amnon. Evolution strategies for a parallel multi-objective genetic algorithm. In : Proceedings of the 2nd Annual Conference on Genetic and Evolutionary Computation. Morgan Kaufmann Publishers Inc., 2000. p. 227-234
- [36] DE TORO, Francisco, ORTEGA, Julio, FERNNDEZ, Javier, et al. PSFGA: a parallel genetic algorithm for multiobjective optimization. In : Parallel, Distributed and Network-based Processing, 2002. Proceedings. 10th Euromicro Workshop on. IEEE, 2002. p. 384-391.
- [37] KACPRZYK, Janusz et PEDRYCZ, Witold (ed.). Springer handbook of computational intelligence. Springer, 2015.
- [38] ALBA, Enrique. Parallel metaheuristics: a new class of algorithms. John Wiley & Sons, 2005.
- [39] VAN VELDHUIZEN, David A. et LAMONT, Gary B. Multiobjective Evolutionary Algorithm Research: A History and Analysis' Department of Electrical and Computer Engineering Air Force Institute of Technology. OH, Technical Report TR-98-03, 1998.
- [40] SCHOTT, Jason R. Fault Tolerant Design Using Single and Multicriteria Genetic Algorithm Optimization. AIR FORCE INST OF TECH WRIGHT-PATTERSON AFB OH, 1995.
- [41] ZHANG, Qingfu et LI, Hui. MOEA/D: A multiobjective evolutionary algorithm based on decomposition. IEEE Transactions on evolutionary computation, 2007, vol. 11, no 6, p. 712-731.
- [42] VAN VELDHUIZEN, David A. et LAMONT, Gary B. On measuring multiobjective evolutionary algorithm performance. In : Evolutionary Computation, 2000. Proceedings of the 2000 Congress on. IEEE, 2000. p. 204-211.
- [43] ZITZLER, Eckart et THIELE, Lothar. Multiobjective optimization using evolutionary algorithms: a comparative case study. In : International conference on parallel problem solving from nature. Springer, Berlin, Heidelberg, 1998. p. 292-301.
- [44] DEB, Kalyanmoy, THIELE, Lothar, LAUMANNS, Marco, et al. Scalable test problems for evolutionary multiobjective optimization. In : Evolutionary multiobjective optimization. Springer, London, 2005. p. 105-145.