Calculations of Neutron Reflectivity in the eV Energy Range from Mirrors made of Heavy Nuclei with Neutron-Nucleus Resonances

W. M. Snow,^{1,*} K. A. Dickerson,¹ J. S. Devaney,¹ and C. Haddock²

¹Indiana University/CEEM, 2401 Milo B. Sampson Lane, Bloomington, IN 47408, USA

²Center for Neutron Research, National Institute for Standards and Technology, Gaithersburg, MD 20899, USA

(Dated: October 30, 2018)

We evaluate the reflectivity of neutron mirrors composed of certain heavy nuclei which possess strong neutron-nucleus resonances in the eV energy range. We show that the reflectivity of such a mirror for some nuclei can in principle be high enough near energies corresponding to compound neutron-nucleus resonances to be of interest for certain scientific applications in non-destructive evaluation of subsurface material composition and in the theory of neutron optics beyond the kinematic limit.

PACS numbers: 11.30.Er, 24.70.+s, 13.75.Cs

I. INTRODUCTION

Neutron optics based on mirror reflection [1, 2] from the neutron optical potential of matter, which is composed from the spatial average of the individual neutronnucleus scattering amplitudes from the nuclei in the medium, has been widely used in slow neutron instrumentation now for decades. The ability to conduct measurements using slow neutrons far from the radiation backgrounds and noisy environment near the neutron source without $1/r^2$ intensity falloff revolutionized the field and greatly expanded its range of scientific applications [3, 4]. Early slow neutron mirrors were made from nuclei with relatively large neutron optical potentials. ⁵⁸Ni was (and still is in many cases) a common choice.

Supermirror neutron guides [5–7] also employ the neutron optical potential to reflect neutrons. Neutron supermirrors are engineered to realize a reflectivity whose critical angle for near-total external reflection is larger than that from the neutron optical potential of a uniform medium. This is done using multilayer coatings of materials with a large contrast in the neutron scattering length density. Incident neutrons diffract from the onedimensional crystal created by these stacked multilayers, and the constructive interference from this diffraction scattering produces a peak in the neutron reflectivity for specific values of the transverse momentum which match the diffraction condition [8, 9]. If one deposits a set of layers with a continuous distribution of bilayer separations which cover the transverse momentum phase space in a neutron beam, one can transport all of the neutrons of interest. In a typical beam from a cold neutron source, one can use supermirrors to efficiently transport a much larger fraction of the beam phase space from the source over distances as long as 100 meters or more compared to a mirror made of a single material. Supermirror guides

are typically characterized by a dimensionless number m which is the ratio of the critical angle for near-total reflection from the guide to the same critical angle for a neutron mirror composed of natural nickel. In these units ⁵⁸Ni corresponds to m = 1.2. Supermirror guides with m = 7 are now commercially available.

eV neutron beams are used in some measurements in neutron scattering [10, 11] and neutron imaging for condensed matter and materials studies [12]. The most heavily used neutron scattering application for eV neutrons are measurements of the longitudinal momentum distribution of hydrogen, deuterium, and other light atoms in materials [13] and vibrational spectroscopy [14]. Neutron resonance imaging [15] to get nondestructive quantitative information on the local environment of specific isotopes embedded in materials from the shapes of the Doppler broadening of the resonance linewidths also of course operates in the eV neutron energy regime where resonances are abundant. With the development of a growing number of intense neutron sources in the eV energy range based on proton spallation [16], where the incompletelymoderated 1/E high energy tail of the neutron energy spectrum from a hydrogenous moderator is much richer in eV neutrons than is the high energy tail of the spectrum from a research reactor, it is well worth considering the possibility of developing other scientific applications of eV neutrons.

Both normal neutron mirrors and neutron supermirrors typically employ the real part of the (in general complex) neutron optical potential of the medium. This is because, in the meV energy range emitted by slow neutron sources, the neutron-nucleus scattering amplitude has a real part that is typically much larger than the imaginary part. This follows in turn from probability conservation as embodied in the optical theorem of nonrelativistic scattering theory, $Im[f(\theta = 0)] = \frac{k\sigma}{4\pi}$ where k is the neutron wave vector, σ is the total cross section, and $f(\theta = 0)$ is the forward scattering amplitude. The slow neutron energy regime corresponds to $kR \approx 10^{-4}$ where R is the potential scattering range from the neutron-nucleus interaction, which implies that the scattering is dominated by the s-wave component of

^{*}Corresponding author: wsnow@indiana.edu

the partial wave expansion of the scattering amplitude. For this case, $f(\theta = 0) = f$ is of order R in magnitude and $\sigma = 4\pi |f|^2$, so the optical theorem implies $Im[f] = k[Re(f)^2 + Im(f)^2] \approx kR^2 \approx 10^{-4}|f|$.

This argument breaks down however for inelastic scattering and for resonance scattering. For the case of resonance scattering of most interest in this work, f can be much larger than R. The simplest case of elastic scattering with resonances will serve to make the point clear. One can decompose the partial wave expansion in nonrelativistic scattering theory into terms associated with ingoing and outgoing spherical waves [17]

$$f(\theta) = \sum_{l=0}^{\infty} \frac{(2l+1)P_l}{2ikr} [(1+2ikf_l(k))e^{ikr} - e^{-i(kr-l\pi)}]$$
(1)

where $f_l(k)$ is the partial wave scattering amplitude in orbital angular momentum channel l and $P_l(\cos \theta)$ is the l^{th} Legendre polynomial. As elastic scattering merely redirects the incident wave packet, the optical theorem demands that $|1 + 2ikf_l(k)| = 1$. This condition can be written in terms of the elastic scattering phase shift δ_l as $1 + 2ikf_l(k) = \exp 2i\delta_l$, which implies

$$kf_l = \frac{\exp\left(2i\delta_l\right) - 1}{2i} = \frac{1}{\cot\delta_l - i} \cdot \tag{2}$$

In resonance scattering near the resonance energy E_r the phase shift increases rapidly from 0 to π . On resonance $\delta_l = \pi/2$ and $\cot \delta_l = 0$ so $f_l = i/k$ is purely imaginary and also takes the maximum possible value consistent with unitarity. In particular f_l need not be of order R. Expanding $\cot \delta_l$ near the resonance energy as a power series in $E - E_r$ and keeping only the linear term, $\cot \delta_l(E) = 0 + (\Gamma/2)(E - E_r)$ gives the well-known Breit-Wigner form

$$kf_l = \frac{\Gamma/2}{E - E_r + i\Gamma/2} \,. \tag{3}$$

 f_l then both possesses a large imaginary component and also can be large compared to R as long as $(E-E_r) \approx \Gamma$.

Neutrons can coherently reflect from the imaginary part of the optical potential of the medium as well as from the real part. In this paper we evaluate the neutron reflectivity in the eV energy range of mirrors composed of heavy nuclei. The idea is to take advantage of the large imaginary component of the scattering amplitude present at and near neutron-nucleus resonance energies to enhance the reflectivity of neutrons. The large imaginary component of the scattering amplitude is only present for neutrons with energies within the width Γ of the resonance energy, and since both $\Gamma/E_r \ll 1$ and $\Gamma \ll \Delta E$ where ΔE is the typical separation between neighboring resonances for the great majority of low-lying n-A resonances, no single nucleus can be used to reflect a broad range of neutron energies using this mechanism. As the neutron optical potential for coherent reflection is simply a weighted linear sum of the amplitudes from all of the scatterers in the medium, one can imagine making a mirror out of a "cocktail" of different nuclei. Although as we will see below this idea does not seem practical, we will see that the reflectivity is large enough for certain nuclei at the resonance energies to be of interest for certain applications. As long as the thickness of the mirror is great enough that one can neglect the transmission through the mirror for all of the relevant energies in the beam, one can apply the well-known formulae from the theory of neutron optics and use the very extensive set of measured data on n-A scattering resonances to calculate the reflectivity in an idealized limit. It is also important to take into account the fact that the neutron-nucleus resonances in the eV energy range typically posses a large inelastic component, usually dominated by (n, γ) reactions. Therefore the fraction of the coherently scattered neutrons on resonance is proportional to $\frac{\Gamma_n}{\Gamma_{tot}}$ where Γ_n and Γ_{tot} are the neutron and total widths of the reso-nance, respectively. Typically $\frac{\Gamma_n}{\Gamma_{tot}} \ll 1$, which further suppresses the reflection probability suppresses the reflection probability.

We were not able to find any previous considerations of this idea in the neutron optics literature, although they may well exist. In the case of ultracold neutrons with energies of hundreds of neV such calculations were actually done a very long time ago for the case of nuclei with large absorption cross sections near thershold [18] and it is well-known that ultracold neutrons bouncing from a mirror made of nuclei with a large neutron absorption cross section can possess a very large reflection probability. Frank and collaborators [19] analyzed the resonance component of the neutron optical potential of Gd for the interpretation of some ultracold neutron transmission experiments designed to investigate the 1/v neutron absorption law. By contrast our interest is in the eV neutron energy range. The effects of resonances in the theory of xray optics are by contrast well-developed in both theory and experiment [20, 21].

The rest of this paper is organized as follows. In section 2 we review the relevant parts of the theory of neutron optics and of resonance scattering. We present and discuss the results of our calculations in section 3. In section 4 we discuss some possible applications of our results. We conclude in section 5.

II. NEUTRON OPTICS THEORY

In this section we give a brief review of the relevant results from the theory of neutron optics that are needed to understand the foundation for the formulae used in this work. We also describe the regime of applicability of this theory and call attention to circumstances where it may break down. For a more detailed treatment see Sears [22].

Neutron optics is based on the existence of the "co-

herent wave" which is the coordinate representation of the coherent state formed by the incident wave and the forward scattered wave in a scattering medium [23]. It is determined by the solution of a one-body Schrödinger equation

$$\left[\frac{-\hbar^2}{2m}\Delta + v(r)\right]\psi(r) = E\psi(r) \tag{4}$$

where $\psi(r)$ is the coherent wave and v(r) is the optical potential of the medium. The coherent wave satisfies the Lippmann-Schwinger equation

$$\psi(r) = |k\rangle + gv(r)\psi(r) \tag{5}$$

where $|k\rangle$ is the incident wave, g is the one-body Green's function for nonrelativistic motion of a neutron and v(r) is the optical potential. The optical potential is related to the one body t matrix by

$$t = v(r) + tgv(r) \tag{6}$$

and this combination forms the usual coupled system of equations of nonrelativistic scattering theory from a medium of a large number of scatterers. Given a form for the t matrix one can determine the optical potential and then solve the one-body Schrodinger equation for the coherent wave.

One must make an approximation for the t matrix of the neutron in a medium of scatterers. The usual approximation is essentially the Born approximation in which v = t and

$$t = \sum_{l} t_l. \tag{7}$$

Finally one must approximate the one-body t matrix t_l . Using the impulse approximation for scattering, one gets

$$t_l = (2\pi\hbar^2/m) \sum_l b_l \delta(\mathbf{r} - \mathbf{R}_l).$$
(8)

Here, l denotes the elemental species, b_l is the coherent scattering length for element l, \mathbf{r} is a random spatial coordinate and \mathbf{R}_l defines the coordinate of each atom the neutron can scatter from. From Eq. 8 we then arrive at an expression for the optical potential

$$v_{opt}(r) = (2\pi\hbar^2/m) \sum_l N_l b_l,$$
 (9)

where N_l is the number density of scatterers. In general the scattering amplitude, and therefore the optical potential, is complex to account for incoherent scattering, absorption, and resonance contributions to the scattering amplitude. We refer to this result as the form of the optical potential in the kinematic limit.

This relation between the neutron optical potential and the scattering amplitude is an approximation which neglects effects due to dispersion and multiple scattering in the medium. The approximation fails in two places: in Eqs. 7 and 8, due to effects from atomic binding and multiple scattering respectively. Since the neutron-nucleus interaction is much stronger and much shorter range than the binding forces of the atoms in matter, it is reasonable to neglect the effects of chemical binding during the neutron-nucleus collision. In addition, the short-range of the interaction means that the timescale of the collision is much shorter than the timescales associated with the motion of the atom in the potential well. For both of these reasons, the t operator is usually approximated by the toperator for a free atom. This is known as the impulse approximation in scattering theory. In this approximation, the neutron optical properties of a medium depend only on the coherent scattering length of the atoms and not at all on the details of the binding of the atoms.

Calculations of corrections to the impulse approximation for neutron scattering lengths have been performed [24–26] which are consistent with the optical theorem and reduce in appropriate limits to previous results in the limit of static scatterers [22, 27]. Intraparticle multiple scattering gives corrections of the same order of magnitude. In Eq. 7 the t matrix of the bound system of N scatterers is expressed as the sum of the (impulse approximation) one-body t matrix. But this is known in exact treatments of scattering theory to be an approximation [23]. The next order of approximation for the t matrix of the system is

$$t = \sum_{l} t_{l} + \sum_{l,l',l \neq l'} t_{l} G t_{l'} + \dots$$
(10)

where G is the Green's function. To calculate the full t operator of the system, which is what is required to obtain the optical potential in Eq. 4 one must take multiple scattering also into account. Then finally the optical potential, which is now a function of the neutron momentum, must be solved from Eq. 6.

Nowak [24] performed this calculation to obtain the modified expression for the index of refraction

$$n^2 = 1 - \frac{v(k)}{E}$$
(11)

and two correction terms at second order: one from the binding potential

$$v_b^{(2)} = A \int_{-\infty}^{+\infty} dt \int d^3 \mathbf{q} e^{\frac{i\hbar t}{2m}(k^2 - q^2)}$$
(12)

$$\times \frac{1}{N} \sum_l \left\langle b_l^2 e^{i(\mathbf{q} - \mathbf{k})\mathbf{R}_l(t)} e^{i(\mathbf{k} - \mathbf{q})\mathbf{R}_l(0)} \right\rangle$$

and the other from multiple scattering

$$v_m^{(2)} = A \int_{-\infty}^{+\infty} dt \int d^3 \mathbf{q} e^{\frac{i\hbar t}{2m}(k^2 - q^2)}$$
(13)

$$\times \frac{1}{N} \sum_{l,l',l \neq l'} \left[\left\langle b_l b_{l'} e^{i(\mathbf{q} - \mathbf{k})\mathbf{R}_l(t)} e^{i(\mathbf{k} - \mathbf{q})\mathbf{R}_{l'}(0)} \right\rangle \right.$$
$$\left. - \left\langle b_l e^{i(\mathbf{q} - \mathbf{k})\mathbf{R}_l(t)} \right\rangle \left\langle b_{l'} e^{i(\mathbf{k} - \mathbf{q})\mathbf{R}_{l'}(0)} \right\rangle \right]$$

where $A = \frac{-i\rho}{(2\pi)^3\hbar} \left(\frac{2\pi\hbar^2}{m}\right)^2$. In these equations ρ is the number density of scatterers, k and q are the wave vectors of the incident and in-medium neutrons (very close to identical for cold neutrons), b_l is the (spin dependent) scattering length operator of atom l, and the averaging $\langle \rangle$ is the usual trace over spins and internal states of the scattering system. These expressions make it clear that the second order approximation to the optical potential is a function of the dynamics and correlations of the scattering medium. The multiple scattering term v_m^2 vanishes if the nuclei in the medium possess uncorrelated nuclear spin directions and uncorrelated relative motions, since multiple scattering from uncorrelated nuclei cannot contribute to coherent scattering.

The parameters which control the size of these corrections are kb, kR, and b/d where d is the separation between atoms in the medium [28, 29]. For slow neutrons all of these parameters are typically of order 10^{-4} . To our knowledge these corrections to the expression for the optical potential have not yet been measured experimentally. On neutron-nucleus resonances however in the eV energy range $kb \gg kR$ can approach values of order unity. In particular at a resonance energy E_r one gets $kb = \Gamma_n / \Gamma_{tot}$. This ratio approaches 1 if the inelastic contribution to the resonance is negligible compared to the elastic contribution. As will be seen below there are some neutron-nucleus resonances which come close to satisfying this condition. The inclusion of the effects beyond the kinematical theory of neutron optics in the calculation presented below is beyond the scope of this paper and does not modify any of the conclusions in this paper.

If we write out the real and imaginary parts of the optical potential U = V - iW

$$U = V - iW = (2\pi\hbar^2/m) \sum_{l} N_l(b_{l,r} - ib_{l,i}), \qquad (14)$$

and use this complex optical potential to calculate the reflection probability $|R^2|$ of a neutron incident on a uniform medium, one gets the result [30, 31]

$$|R^{2}| = \frac{E_{\perp} - \sqrt{E_{\perp}(2\alpha - 2(V - E_{\perp}))} + \alpha}{E_{\perp} + \sqrt{E_{\perp}(2\alpha - 2(V - E_{\perp}))} + \alpha}$$
(15)

where

$$\alpha = \sqrt{(V - E_{\perp})^2 + W^2}$$
 (16)

and $E_{\perp} = \hbar^2 k_z^2 / 2m$ is the fraction of the incident neutron kinetic energy associated with the momentum normal to the material boundary.

In our case we want to consider the situation in which the neutron-nucleus scattering possesses both a potential scattering term as usual and also a resonance scattering term. The resonance both absorbs neutrons and also adds a large imaginary component to the total n-A neutron scattering amplitude. In the presence of n-A resonances the expression for the resonant part b_{res} of the total scattering amplitude $b = b_{pot} + b_{res}$ becomes [32]

$$b_{res} = \sum_{j} \frac{g_{\pm,j}}{2k'_{j}} \frac{\Gamma_{n,j}}{[(E' - E_{j}) + i\Gamma_{j}/2]}$$
(17)

where $\Gamma_{n,j}$ and Γ_j are the neutron width and total width of the resonance at energy E_j and $k' = \mu k/m$ is the wave vector in the n-A center of mass system of reduced mass μ , E' is the associated energy in the COM frame, and $g_{+,j} = (I+1)/(2I+1)$ and $g_{-,j} = I/(2I+1)$ are the statistical weight factors for a resonance at energy E_j in the total angular momentum channel $J = I \pm 1/2$. b_{res} is purely imaginary on resonance, as can easily be seen explicitly by writing out the real and imaginary parts of b_{res}

$$b_{res,real} = \sum_{j} \frac{g_{\pm,j}}{2k'_{j}} \frac{\Gamma_{n,j}(E'-E_j)}{[(E'-E_j)^2 + \Gamma_j^2/4]}$$
(18)

$$b_{res,im} = -\sum_{j} \frac{g_{\pm,j}}{4k'_{j}} \frac{\Gamma_{n,j}\Gamma_{j}}{[(E' - E_{j})^{2} + \Gamma_{j}^{2}/4]}$$
(19)

III. ANALYSIS AND RESULTS

Extensive data on n-A resonances exists. Table 1 in the Appendix lists the nuclei and the resonances which we considered as in principle available as possible eV neutron mirror materials. Figures 1 and 2 show the total resonance widths, resonance energies, and associated isotopes in our energy range of interest. The density of n-A resonances in this regime along with their overlapping total widths encouraged us to pursue the calculation. We consider here heavy stable nuclei with n-A resonances with energies below 10 eV. This data is taken from the National Nuclear Data Center (NNDC) [33] and the Japanese Evaluated Nuclear Data Library (JENDL) [34]. We use these measured resonance parameters and substitute them into Eq. 15. We neglected the attenuation of the evanescent wave of the reflecting neutrons in the medium, the Doppler broadening of the resonances due to the motion of the atoms at finite temperature, the roughness of the mirror surface [35], and multiple scattering. Some of these effects can be very important for a quantitative analysis of the reflectivity in specific cases.

We show the results of our calculations in a series of plots in which we simply superpose all of the reflectivity results from mirrors made of the relevant pure substances. The reflectivity of any compound material would be the appropriate weighted sum according to equation 9. We chose to use as variables the total neutron energy E and the incident neutron angle θ . We chose a typical

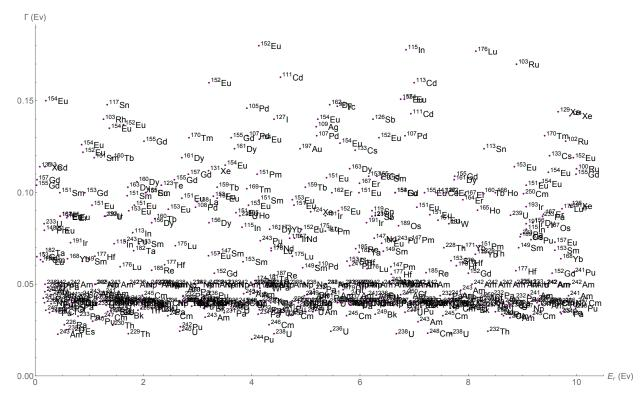


FIG. 1: Plot of total resonance widths of neutron resonances versus resonance energy with identification of the relevant isotopes.

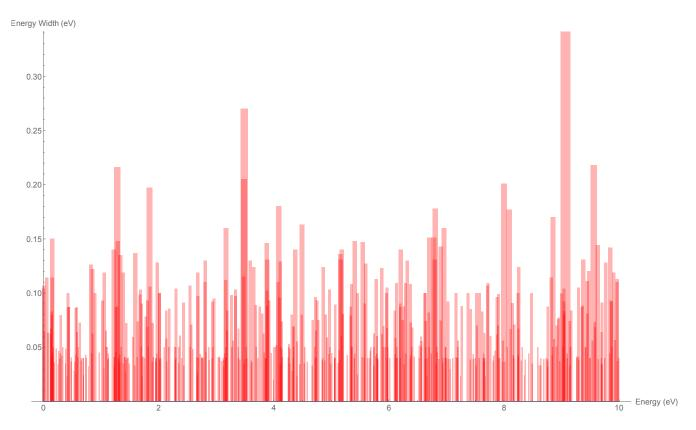


FIG. 2: Plot of total resonance widths of neutron resonances versus resonance energy for heavy nuclei in a representation that illustrates the "forest". The horizontal dimension of the bars is 2Γ .

value of $\theta = 1$ mrad for all of the plots: at constant *E* the reflectivity is a sharply decreasing function of θ according to equation 15.

In the regime of unit reflectivity shown in Figure 3, all of the heavy nuclei fall below natural nickel and therefore there is no special advantage that we can see to use heavy nuclei in a eV neutron guide. The imaginary parts of the optical potential change the shape of the reflectivity curve away from the usual shape given by the Fresnel formula.

The 1/k factor in the resonance amplitude eventually reduces the reflectivity at high energy. Nevertheless as can be seen in Figure 4 certain nuclei possess a high enough reflectivity on resonance in the 1-10 eV energy range to be clearly visible for an incident angle of 1 mRad. This observation is in our judgement the most interesting result of our calculation.

We included the effects of the real part of the scattering amplitudes as well in the formula for completeness. In principle one must take care not to double count the resonance scattering contribution, since the slow neutron scattering amplitudes $b_{measured}$ that are reported in the literature from measurements using slow neutrons are in fact a sum of the potential scattering contribution and also the tails of all of the other resonances in the limit $E \rightarrow 0$:

$$b_{measured} = R + \sum_{j} \frac{g_{\pm,j}}{2k'_{j}} \frac{\Gamma_{n,j}}{[(E_j) + i\Gamma_j/2]} \cdot$$
(20)

We estimated this effect but it is typically rather small and makes a negligible change in the reflectivity. We also estimated the effect of Doppler broadening of the resonances which would be present for a neutron mirror at room temperature [36] and the lowered reflectivity of the mirror due to thermal diffuse scattering from phonons [37]. These effects are small enough that they do not modify any of our conclusions.

Finally we plot the reflectivity for a few special nuclei $(^{155}\text{Gd}, ^{157}\text{Gd}, ^{113}\text{Cd}, \text{and} ^{10}\text{B})$ which have especially large absorption cross sections close to zero neutron energy from either a subthreshold resonance (in the case of ^{10}B) or from an especially low energy resonance (as in $^{155}\text{Gd}, ^{157}\text{Gd}, \text{and} ^{113}\text{Cd})$. One can see that the reflectivity is reasonably large up to about 100 meV. This fact could conceivably be of interest for neutron beam transport in thermal and epithermal neutron beams in sections of the beamline close to the neutrons on succe. Such a guide would both reflect some of the neutrons in the epithermal energy range and also efficiently absorb many of the neutrons incident on the guide above the critical angle.

IV. POSSIBLE APPLICATIONS

Figure 4 shows that there are a reasonably large number of heavy nuclei which possess resonances whose properties can produce a noticeably large neutron reflectivity on resonance. The relatively high neutron reflectivities for these cases opens the possibility for new applications in nondestructive subsurface analysis. One can exploit the relatively shallow penetration of the neutron wave amplitude into the medium upon mirror reflection to detect the presence of certain subsurface isotopes from the neutron energy dependence of the reflectivity from the flat surface of a material. As the reflected neutrons can be separated from the incident beam and this enhanced reflectivity is completely absent for all other nuclei, this method could possess a high signal to background ratio in a practical apparatus. One could also exploit the fact that the nuclear resonance will also emit a gamma cascade upon neutron capture to detect both this gamma cascade along with the delayed coincidence with the reflectivity peak at the resonance energy to further suppress environmental backgrounds. This latter mode of operation can easily be realized at a pulsed neutron source where the neutron energy is tightly correlated with neutron time of flight.

Table 1 in the Appendix shows the product kb = Γ_n/Γ_{tot} for all of the resonances considered at the resonance peaks. Note that in some cases kb is close to unity. In light of our earlier discussion on the regime of validity of the kinematical theory of neutron optics, it is clear that the neutron reflectivity from these resonances would be a sensitive observable with which to investigate the full dynamical theory of neutron optics, a subject which has yet to be explored experimentally. A more quantitative expression for the reflectivity from the resonances would need to take these higher order multiple scattering effects into account and would require knowledge of the structure and dynamics of the specific material under consideration. For the convenience of future researchers who might want to pursue such an investigation we have listed in the Appendix the relevant properties of the resonances.

V. CONCLUSION

We present a calculation of the reflectivity of neutron mirrors in the eV energy range which takes into account the large imaginary parts of neutron-nucleus resonance scattering amplitudes based on the kinematic theory of neutron optics and the known properties of neutronnucleus resonances. We find that the reflectivity is large enough to be visible for several nuclei on different resonances in the 0 to 10 eV neutron energy range. The relatively high neutron reflectivities for these cases opens the possibility for new applications in nondestructive subsurface analysis and for the investigation of multiple scattering effects in the theory of neutron optics.

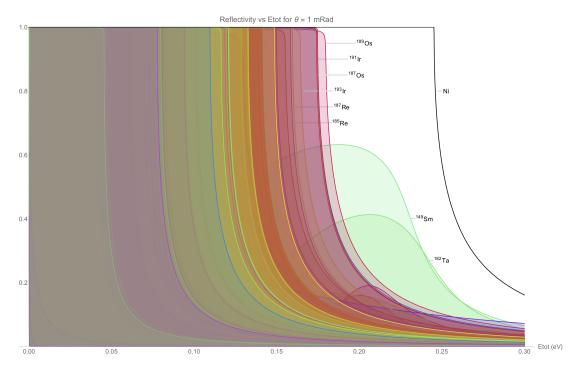


FIG. 3: Reflectivity for neutron energies between 0-0.3 eV for an incident angle of 1mRad. All of the heavy nuclei fall below natural nickel even after including the resonance contributions. The nuclei with reflectivity curves closest to natural nickel are labled explicitly.

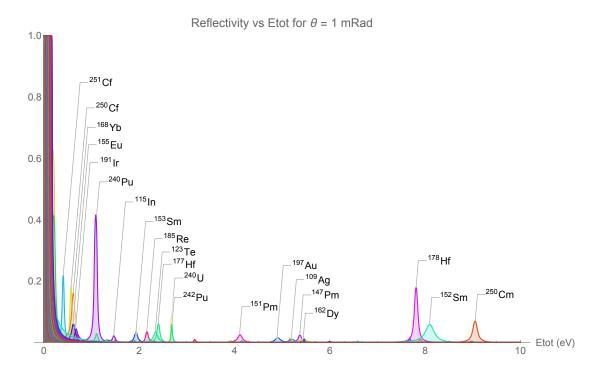


FIG. 4: Reflectivity envelope for the resonance guide for neutron energies between 0-10 eV for an incident angle of 1mRad.

VI. ACKNOWLEDGEMENTS

W. M. Snow acknowledges support from US National Science Foundation grants PHY-1614545 and PHY- 1707988. W. M. Snow, K. A. Dickerson, J. S. Devaney, and C. Haddock acknowledge support from the Indiana University Center for Spacetime Symmetries. W. M. Snow thanks the Neutron Physics Group in the Radiation Physics Division of the NIST Physical Measurement

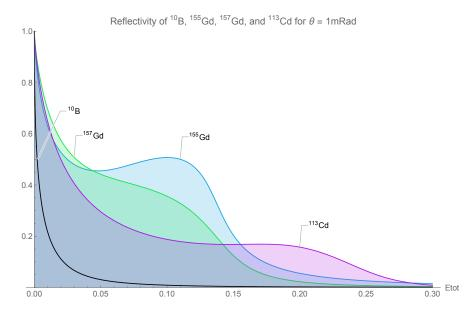


FIG. 5: Reflectivity of ¹⁵⁵Gd, ¹⁵⁷Gd, ¹¹³Cd, and ¹⁰B between 0-0.3 eV for an incident angle of 1mRad.

Laboratory in Gaithersburg, MD for the opportunity to present this work in preliminary form in a seminar. This work was completed during the ECT Workshop "Discrete Symmetries in Particle, Nuclear and Atomic Physics and implications for our Universe" held in Trento, Italy on Oct. 8-12, 2018.

VII. APPENDIX

TABLE I: A list of neutron-nucleus resonances considered in this paper with their respective resonance parameters and the product kb of the resonance wave vector and the scattering amplitude on resonance.

Isotope	Resonance Energy (eV)	$\Gamma \ ({ m meV})$	$\Gamma_{\rm n}~({\rm meV})$	$kb_{res}=\mathbf{\Gamma_n}/\mathbf{\Gamma}$
$^{87}\mathrm{Sr}$	3.53	205	0.618	3.01E-03
$^{99}\mathrm{Tc}$	5.58	147	3.45	2.35E-02
100 Ru	10	113	0.138	1.22E-03
102 Ru	9.8	128	0.0093	7.27E-05
103 Ru	8.89	170	0.134	7.88E-04
103 Rh	1.26	140	0.52	3.71E-03
105 Rh	5	490	330	6.73E-01
105 Pd	3.91	146	0.000613	4.20E-06
107 Pd	3.92	131	0.00171	1.31E-05
107 Pd	5.2	131	0.0197	1.50E-04
107 Pd	6.83	131	0.0588	4.49E-04
108 Pd	2.96	92	0.01	1.09E-04
110 Pd	5.19	60	0.0024	4.00E-05
^{109}Ag	5.19	136	12.7	9.34E-02
¹¹¹ Cd	4.53	163	0.0014	8.59E-06
111 Cd	6.94	143	0.00086	6.01E-06
$^{113}\mathrm{Cd}$	0.179	114	0.64	5.61E-03
^{113}Cd	7	160	0.000413	2.58E-06
113 In	1.8	78	0.223	2.86E-03
113 In	4.7	75	0.106	1.41E-03
115 In	1.46	72	2.98	4.14E-02
115 In	3.82	81	0.38	4.69E-03

Isotopo	Resonance	$\Gamma \ (meV)$	$\Gamma_{\rm n}~({\rm meV})$	$kb_{res}=\mathbf{\Gamma_n}/\mathbf{\Gamma}$
Isotope	Energy (eV)	· · · ·		
115 In	6.85	178	0.000418	2.35E-06
115 In	9.07	80	1.5	1.88E-02
¹¹³ Sn	8.29	124	4.47	3.60E-02
¹¹⁷ Sn	1.33	148	0.00011	7.43E-07
¹¹⁹ Sn 121 Gl	6.22	90	0.00148	1.64E-05
^{121}Sb	6.22	87	1.88	2.16E-02
$^{126}{ m Sb}$ $^{123}{ m Te}$	6.24	140	2.23	1.59E-02
¹²³ Te ¹²⁷ I	2.33	104	10.4	1.00E-01
^{127}I ^{127}I	4.41	140	0.0001	7.14E-07
124 Xe	7.55	100	0.000483	4.83E-06
$^{\Lambda e}_{^{124}Xe}$	5.09	89.5 149	12.9	1.44E-01
¹²⁶ Xe	9.88	142	42.3	2.98E-01
¹²⁹ Xe	9.88	$93\\144$	$1.35 \\ 7.76$	1.45E-02
¹³¹ Xe	$9.66 \\ 3.2$	$144 \\ 112$	0.000256	5.39E-02 2.29E-06
¹³⁵ Xe	0.0842	112	20.4	2.29E-00 1.79E-01
^{133}Cs	5.91	123	7.38	6.00E-02
^{133}Cs	9.5	120	0.00217	1.81E-05
138 La	2.99	95	1.19	1.25E-02
139 La	0.758	40.1	0.0000996	2.48E-06
141 Ce	7.4	100	1.01	1.01E-02
145 Nd	4.36	69.6	1.18	1.70E-02
¹⁴⁷ Nd	4.79	75	0.309	4.12E-03
¹⁴⁷ Nd	6.26	75 75	0.651	8.68E-03
147 Pm	5.36	78.9	40.1	5.08E-01
147 Pm	6.57	59.6	1.4	2.35E-02
147 Pm	6.92	74.3	4.75	6.39E-02
148 Pm	0.169	79.6	0.545	6.85E-03
151 Pm	4.1	110	41.4	3.76E-01
^{151}Pm	8.2	70.9	1.87	2.64E-02
^{147}Sm	3.4	67	1.35	2.01E-02
^{149}Sm	0.0973	63.4	0.525	8.28E-03
^{149}Sm	0.872	62.7	0.75	1.20E-02
^{149}Sm	4.94	59	2.14	3.63E-02
^{149}Sm	6.43	68	1.2	1.76E-02
^{149}Sm	8.93	70	11.8	1.69E-01
151 Sm	0.456	100	0.0223	2.23E-04
151 Sm	1.09	119	0.948	7.97E-03
151 Sm	1.7	98.4	0.444	4.51E-03
^{151}Sm	2.04	99.9	0.744	7.45E-03
151 Sm	4.13	95.9	1.26	1.31E-02
$^{151}\mathrm{Sm}$	6.4	108	6.71	6.21E-02
^{152}Sm	8.05	201	135	6.72E-01
153 Sm	1.92	72.1	10.1	1.40E-01
153 Sm	3.84	62.4	0.42	6.73 E- 03
153 Sm	5.76	62.5	0.523	8.37E-03
^{153}Sm	7.68	62.9	0.917	1.46E-02
^{153}Sm	9.6	68.6	6.61	9.64E-02
¹⁵¹ Eu	0.32	79.5	0.071	8.93E-04
¹⁵¹ Eu	0.46	87	0.665	7.64E-03
¹⁵¹ Eu	1.05	93	0.19	2.04E-03
¹⁵¹ Eu	1.83	93	0.0324	3.48E-04
¹⁵¹ Eu	2.71	97	0.223	2.30E-03
¹⁵¹ Eu	3.36	97	1.1	1.13E-02
¹⁵¹ Eu ¹⁵¹ E	3.71	89	0.694	7.80E-03
$^{151}\mathrm{Eu}$	4.78	93	0.146	1.57 E-03

Isotope	Resonance	$\Gamma \ (meV)$	$\Gamma_{\rm n}~({\rm meV})$	$kb_{res}=\mathbf{\Gamma_n}/\mathbf{\Gamma}$
-	Energy (eV)	. ,		
¹⁵¹ Eu	5.38	108	0.228	2.11E-03
¹⁵¹ Eu	5.98	100	0.408	4.08E-03
¹⁵¹ Eu	7.05	92	0.0429	4.66E-04
¹⁵¹ Eu	7.29	88	1.89	2.15E-02
¹⁵¹ Eu	7.44	85	2.03	2.39E-02
¹⁵¹ Eu	9.07	104	1.3	1.25E-02
^{152}Eu	0.884	122	0.187	1.53E-03
¹⁵² Eu	1.34	216	0.146	6.76E-04
¹⁵² Eu	1.63	137	0.104	7.59E-04
¹⁵² Eu	1.89	197	0.48	2.44E-03
¹⁵² Eu	3.21	160	0.0035	2.19E-05
^{152}Eu	3.55	270	0.791	2.93 E- 03
¹⁵² Eu	4.13	180	0.391	2.17E-03
¹⁵² Eu	4.92	80	0.285	3.56E-03
152 Eu	5.6	90	0.199	2.21E-03
152 Eu	6.35	130	0.551	4.24E-03
152 Eu	6.75	151	0.543	3.60 E- 03
152 Eu	9.61	218	2.57	1.18E-02
152 Eu	9.94	119	0.665	5.59 E- 03
153 Eu	1.73	90	0.0489	5.43E-04
¹⁵³ Eu	2.46	91	1.03	1.13E-02
¹⁵³ Eu	3.29	98	1.09	1.11E-02
¹⁵³ Eu	3.94	93	0.943	1.01E-02
¹⁵³ Eu	4.75	96	0.0429	4.47E-04
¹⁵³ Eu	6.16	109	0.54	4.95 E- 03
¹⁵³ Eu	8.85	114	3	2.63E-02
154 Eu	0.195	150	0.0717	4.78 E-04
154 Eu	0.857	126	0.056	4.44E-04
154 Eu	1.37	135	0.461	3.41E-03
154 Eu	3.51	115	0.222	1.93E-03
154 Eu	4.14	129	0.642	4.98E-03
¹⁵⁴ Eu	5.22	140	0.359	2.56E-03
154 Eu	5.63	127	0.227	1.79E-03
154 Eu	6.65	100	0.0303	3.03E-04
154 Eu	6.82	151	1.08	7.15E-03
¹⁵⁴ Eu	9.32	105	3.16	3.01E-02
¹⁵⁴ Eu	9.48	111	1.53	1.38E-02
¹⁵⁵ Eu	0.602	87	4.08	4.69E-02
¹⁵⁵ Eu	2.04	100	0.0394	3.94E-04
155 Eu	7.19	100	0.18	1.80E-03
157 Eu	3.2	65.5	0.504	7.69E-03
¹⁵⁷ Eu	6.4	72.5	7.54	1.04E-01
¹⁵⁷ Eu	9.6	72.9	7.92	1.09E-01
152 Gd	3.31	56	0.018	3.21E-04
152 Gd	8	56	5.1	9.11E-02
152 Gd	9.55	56	0.093	1.66E-03
153 Gd	0.0297	65	0.041	6.31E-04
153 Gd	0.917	100	0.0208	2.08E-04
¹⁵³ Gd	6.65	100	1.04	1.04E-02
155 Gd	0.0252	104	0.097	9.33E-04
155 Gd	2.01	128	0.4	3.13E-03
155 Gd	2.57	107	1.71	1.60E-02
155 Gd	3.62	130	0.05	3.85E-04
155 Gd	6.31	109	2.2	2.02E-02
155 Gd	7.75	109	1.16	1.06E-02
$^{155}\mathrm{Gd}$	9.99	110	0.2	1.82E-03

Testere	Resonance	\mathbf{F} (, \mathbf{V})	$\mathbf{\Gamma}$ (, \mathbf{V})	
Isotope	Energy (eV)	$\Gamma \ ({\rm meV})$	$\Gamma_n \ (meV)$	$kb_{res} = \Gamma_{\mathbf{n}}/\Gamma$
157 Gd	0.032	107	0.428	4.00E-03
157 Gd	2.83	110	0.377	3.43E-03
$^{159}{ m Tb}$	3.36	103	0.337	3.27E-03
$^{159}{ m Tb}$	4.99	103	0.0834	8.10E-04
$^{160}{ m Tb}$	1.42	119	3	2.52 E- 02
160 Tb	2.21	85.8	0.583	6.79 E- 03
160 Tb	8.27	100	8.72	8.72 E- 02
¹⁵⁶ Dy	2.15	83.6	0.2	2.39E-03
¹⁵⁶ Dy	3.21	83.6	0.8	9.57 E- 03
¹⁵⁶ Dy	9.19	83.6	0.6	7.18E-03
$^{160}_{161}$ Dy	1.88	106	0.2	1.89E-03
$^{161}_{161}$ Dy	2.71	119	0.561	4.71E-03
$^{161}_{161}$ Dy	3.68	124	2.14	1.73E-02
$^{161}_{161}$ Dy	4.33	80	1.38	1.73E-02
$^{161}_{162}$ Dy	7.74	107	0.514	4.80E-03
$^{162}_{162}$ Dy	5.44	148	21	1.42E-01
$^{163}_{162}$ Dy	1.71	103	2.04	1.98E-02
^{163}Dy	5.81	113	0.0231	2.04E-04
¹⁶⁵ Ho	3.91	87.8	2.13	2.43E-02
¹⁶⁵ Ho	8.17	90.5	0.187	2.07E-03
¹⁶⁶ Ho	8.5	100	11	1.10E-01
162 Er	5.48	100	0.33	3.30E-03
¹⁶² Er	7.6	100	0.66	6.60 E- 03
164 Er	7.9	96	0.71	7.40E-03
167 Er	0.46	87.1	0.269	3.09E-03
167 Er	0.583	86.2	0.247	2.87 E- 03
167 Er	5.99	105	20.7	1.97E-01
167 Er	7.93	98.8	0.16	1.62E-03
167 Er	9.39	88.3	9.2	1.04E-01
168 Tm	0.00001	40000	1190	2.98E-02
169 Tm	3.91	102	7.47	7.32E-02
170 Tm	2.84	130	0.375	2.88E-03
¹⁷⁰ Tm	9.41	131	1.25	9.54E-03
¹⁶⁸ Yb	0.597	64	2.2	3.44E-02
¹⁶⁸ Yb	9.71	64	0.08	1.25E-03
¹⁷⁰ Yb	8.13	66.5	1.64	2.47E-02
¹⁷¹ Yb	7.91	70	2.2	3.14E-02
¹⁷³ Yb	4.51	80	0.18	2.25E-03
175 Lu	2.59	71	0.188	$2.65 \text{E}{-}03$
¹⁷⁵ Lu	4.75	65.3	0.267	4.09E-03
175 Lu	5.22	80.6	1.6	1.99E-02
¹⁷⁶ Lu	0.141	62.4	0.0927	1.49E-03
¹⁷⁶ Lu 1761	1.57	59.5	0.485	8.15E-03
¹⁷⁶ Lu	4.36	68.4	0.403	5.89E-03
¹⁷⁶ Lu	6.13	58.4	1.37	2.35E-02
¹⁷⁶ Lu 1761	8.14	177	0.0308	1.74E-04
¹⁷⁶ Lu	9.73	91.3	1.28	1.40E-02
¹⁷⁴ Hf	4.06	52	0.015	2.88E-04
¹⁷⁶ Hf	7.89	61.8	10.1	1.63E-01
¹⁷⁷ Hf	1.1	65.2	2.22	3.40E-02
¹⁷⁷ Hf	2.39	60.7	8.04	1.32E-01
¹⁷⁷ Hf	5.9	62	5.32	8.58E-02
¹⁷⁷ Hf	6.58	55.6	8.21	1.48E-01
¹⁷⁷ Hf	8.88	57.3	5.89	1.03E-01
¹⁷⁸ Hf	7.78	60	50	8.33E-01
$^{179}{ m Hf}$	5.69	47	4.27	9.09E-02

Isotope	Resonance	$\Gamma \ (meV)$	$\Gamma_{\rm n}~({\rm meV})$	$kb_{res}=\mathbf{\Gamma_n}/\mathbf{\Gamma}$
-	Energy (eV)	. ,		,
181 Ta 182 Ta	4.28	53	3.2	6.04E-02
102 Ta 182 Ta	0.147	67.3	0.315	4.68E-03
102 Ta 182 Ta	1.82	68.4	1.35	1.97E-02
102 Ta 182 W	5.98	67.4	0.406	6.02E-03
^{102}W ^{183}W	4.15	48	1.55	3.23E-02
185 W 185 Re	7.64	83	1.66	2.00E-02
185 Re 185 Re	2.15	57.7	2.83	4.90E-02
185 Re	5.92	69.3	0.264	3.81E-03
187 Re	$7.22 \\ 4.42$	$56.2 \\ 54.9$	$1.19 \\ 0.318$	2.12E-02 5.79E-03
^{187}Os	4.42 9.47	54.9 81	1.74	2.15E-02
¹⁸⁹ Os	6.71	82	4.53	5.52E-02
¹⁸⁹ Os	8.96	76	9.04	1.19E-01
191 Ir	0.653	72.6	0.44	6.06E-03
191 Ir	5.36	87.4	5.44	6.22E-02
191 Ir	6.12	83.7	0.707	8.45E-03
191 Ir	9.07	83.1	3.12	3.75E-02
191 Ir	9.89	92	1	1.09E-02
193 Ir	1.3	87.2	0.73	8.37E-03
¹⁹³ Ir	9.07	92.2	2.24	2.43E-02
¹⁹⁷ Au	4.89	124	15.2	1.23E-01
226 Ra	0.537	28	0.021	7.50E-04
228 Th	1.9	36	0.785	2.18E-02
228 Th	7.55	70	1.21	1.73E-02
²²⁹ Th	0.609	41	0.158	3.85E-03
²²⁹ Th	1.25	41	0.16	3.90E-03
229 Th	1.42	41	0.01	2.44E-04
229 Th	1.72	23	0.0643	2.80E-03
²²⁹ Th	1.96	37	0.223	6.03E-03
229 Th	2.67	41	0.0137	3.34E-04
229 Th	3.18	41	0.12	2.93E-03
²²⁹ Th	4.16	41	1.17	2.85 E-02
229 Th	4.75	41	0.0317	7.73 E-04
229 Th	5.58	40	0.497	1.24E-02
²²⁹ Th	6.95	40	0.912	2.28E-02
²²⁹ Th	8.27	67.1	0.137	2.04E-03
229 Th 230 Th	9.15	341	0.432	1.27E-03
²³⁰ Th	1.43	27.6	0.39	1.41E-02
²³² Th ²³¹ Pa	8.36	24.4	0.000249	1.02E-05
²³¹ Pa	0.4	48.6	0.0592	1.22E-03
²³¹ Pa	$0.497 \\ 0.744$	36.9	0.0107	2.90E-04 2.90E-04
га ²³¹ Ра		43.1	0.0125	2.90E-04 5.93E-04
га ²³¹ Ра	$1.24 \\ 1.96$	$\begin{array}{c} 40.8 \\ 40 \end{array}$	$0.0242 \\ 0.0144$	3.60E-04
²³¹ Pa	2.79	40 40	0.0144 0.013	3.25E-04
231 Pa	3.49	34.4	0.0386	1.12E-03
²³¹ Pa	4.12	33.6	0.0709	2.11E-03
231 Pa	4.35	39.9	0.0557	1.40E-03
231 Pa	4.54	35.3	0.0202	5.72E-04
²³¹ Pa	5.07	40.2	0.418	1.04E-02
231 Pa	5.29	42.7	0.0915	2.14E-03
231 Pa	5.64	40	0.0506	1.27E-03
²³¹ Pa	5.82	40	0.0515	1.29E-03
231 Pa	6.21	40	0.052	1.30E-03
231 Pa	6.54	40	0.0707	1.77E-03
²³¹ Pa	6.88	38.8	0.21	5.41E-03

T ,	Resonance			
Isotope	Energy (eV)	$\Gamma ~({ m meV})$	$\Gamma_{\rm n}~({\rm meV})$	$kb_{res} = \mathbf{\Gamma_n}/\mathbf{\Gamma}$
²³¹ Pa	7.58	40	0.147	3.68E-03
²³¹ Pa	7.83	42.4	0.261	6.16E-03
²³¹ Pa	8.74	40.1	1.08	2.69E-02
231 Pa	9.27	40	0.056	1.40E-03
²³¹ Pa	9.72	34.1	0.349	1.02E-02
²³² Pa	0.33	42	0.0676	1.61E-03
²³² Pa	0.67	37.8	0.0371	9.81E-04
²³² Pa	1.14	44	0.0348	7.91E-04
²³² Pa	1.42	41	0.0223	5.44E-04
²³² Pa	2.73	43.7	0.457	1.05E-02
²³² Pa	3.06	41.5	0.344	8.29E-03
²³² Pa	4.14	36.1	0.484	1.34E-02
²³² Pa	4.9	37.7	0.179	4.75E-03
²³² Pa	5.55	40.8	0.0462	1.13E-03
²³² Pa	5.82	38.5	0.138	3.58E-03
²³² Pa	6.45	41.5	0.505	1.22E-02
²³² Pa	7.48	43.8	0.144	3.29E-03
²³² Pa	8.44	44.1	0.338	7.66E-03
²³² Pa	8.85	42.5	0.507	1.19E-02
²³² Pa	9.7	34.8	0.433	1.24E-02
²³³ Pa	0.789	32.6	0.00144	4.42E-05
²³³ Pa	1.34	43.3	0.108	2.49E-03
²³³ Pa	1.64	40.6	0.309	7.61E-03
²³³ Pa	2.36	35.2	0.00744	2.11E-04
²³³ Pa	2.83	45.9	0.156	3.40E-03
²³³ Pa	3.39	40	0.526	1.32E-02
²³³ Pa	4.29	48.4	0.0876	1.81E-03
²³³ Pa ²³³ Pa	5.15	47.3	0.399	8.44E-03
²³³ Pa	7.18	41	0.139	3.39E-03
²³³ Pa	8.26	41.2	0.0401	9.73E-04
²³³ Pa	8.97	77.3	0.158	2.04E-03
232 U	9.37	87 40	1.05	1.21E-02
233 U	5.98	40 83	1.5	3.75E-02 1.20E-06
233 U	0.166	48.5	$0.0001 \\ 0.0000318$	1.20E-00 6.56E-07
233 U	$0.232 \\ 0.577$	40.3 25.2	0.000629	0.50E-07 2.50E-05
^{233}U	1.45	38.3	0.201	5.25E-03
²³³ U	1.45	40	0.258	6.45E-03
^{233}U	2.3	40 37.4	0.258 0.152	0.45E-03 4.06E-03
^{233}U	3.51	39 39	0.132	4.64E-03
²³³ U	3.63	35.9	0.0545	1.52E-03
²³³ U	4.46	34.5	0.379	1.10E-02
²³³ U	5.81	39	0.1	2.56E-03
²³³ U	6.64	39	0.343	8.79E-03
²³³ U	6.83	34.9	0.689	1.97E-02
²³³ U	7.48	39	0.0334	8.56E-04
233 U	8.7	39	0.019	4.87E-04
233 U	8.77	39	0.329	8.44E-03
²³³ U	9.17	50.2	0.0677	1.35E-03
^{234}U	5.16	38.1	3.64	9.55E-02
235 U	0.274	46.2	0.00425	9.20E-05
235 U	1.13	38.6	0.0145	3.76E-04
235 U	1.31	38.6	0.000195	5.05E-06
^{235}U	2.03	38	0.009	2.37E-04
235 U	2.76	41.4	0.000738	1.78E-05
^{235}U	3.14	38.2	0.0238	6.23E-04

_	Resonance	_ /	_	
Isotope	Energy (eV)	$\Gamma ~({ m meV})$	$\Gamma_n \ (meV)$	$kb_{res} = \Gamma_{\mathbf{n}}/\Gamma$
$^{235}\mathrm{U}$	3.62	37.7	0.0421	1.12E-03
235 U	3.87	38.9	0.000445	1.14E-05
$^{235}\mathrm{U}$	4.85	38.1	0.0525	1.38E-03
^{235}U	5.41	39.8	0.022	5.53E-04
$^{235}\mathrm{U}$	6.16	39.8	0.0533	1.34E-03
^{235}U	6.39	42.7	0.242	5.67 E-03
^{235}U	6.99	40.1	0.00156	3.89E-05
²³⁵ U	7.08	39	0.112	2.87E-03
²³⁵ U	7.66	39.8	0.00202	5.08E-05
²³⁵ U	8.76	37.7	0.966	2.56E-02
²³⁵ U	8.93	50.5	0.0829	1.64E-03
²³⁵ U	9.27	41.4	0.12	2.90E-03
²³⁵ U	9.7	39.8	0.0356	8.94E-04
²³⁶ U	5.46	24.5	2.3	9.39E-02
²³⁷ U	1.5	35	0.533	1.52E-02
237 U	5	35	1.04	2.97E-02
²³⁷ U	8.5	35	1.36	3.89E-02
²³⁸ U	4.41	23	0.0000555	2.41E-06
²³⁸ U	6.67	23	1.48	6.43E-02
²³⁸ U	7.68	23	0.00000942	4.10E-07
$^{239}_{239}$ U	1.28	87.1	0.282	3.24E-03
^{239}U ^{239}U	3.78	87.3	0.486	5.57E-03
^{239}U	6.28	87.4	0.627	7.17E-03
^{240}U	8.78	87.6	0.742	8.47E-03
240 U	2.67	24.3	2.33	9.59E-02
²³⁶ Np	8.02	36.8	1.88	5.11E-02
²³⁶ Np	0.171	40	0.0218	5.45E-04
²³⁶ Np	$0.705 \\ 2.02$	$\begin{array}{c} 40 \\ 40 \end{array}$	$0.0432 \\ 0.152$	1.08E-03 3.80E-03
²³⁶ Np	2.02	40 40	0.152 0.0553	1.38E-03
²³⁶ Np	2.41 2.7	40	0.0971	2.43E-03
²³⁶ Np	2.77	40	0.071	1.78E-03
²³⁶ Np	3.13	40	0.0991	2.48E-03
236 Nn	3.54	40	0.115	2.88E-03
236 Np	5.07	40	0.354	8.85E-03
^{236}Nn	6.03	40	0.195	4.88E-03
^{236}Nn	7.01	40	0.579	1.45E-02
^{236}Np	7.92	40	0.179	4.48E-03
²³⁶ Np	9.76	40	1.85	4.63E-02
^{237}Np	0.49	40.5	0.047	1.16E-03
237 Nn	1.32	40.3	0.0323	8.01E-04
²³⁷ Np	1.48	40.5	0.184	4.54E-03
²³⁷ Np	1.97	39.5	0.0141	3.57 E-04
237 Np	3.05	40.8	0.00000171	4.19E-08
²³⁷ Np	3.86	39.7	0.212	5.34E-03
237 Np	4.26	40.4	0.0326	8.07E-04
²³⁷ Np	4.86	40	0.0418	1.05E-03
^{237}Np	5.78	41.9	0.528	1.26E-02
^{237}Np	6.38	39.6	0.0789	1.99E-03
^{237}Np	6.68	40.1	0.0132	3.29E-04
²³⁷ Np	7.19	40	0.00888	2.22E-04
²³⁷ Np	7.42	38.4	0.122	3.18E-03
²³⁷ Np	7.68	40	0.00216	5.40E-05
²³⁷ Np	8.31	37.6	0.0902	2.40E-03
²³⁷ Np	8.98	37	0.102	2.76E-03
$^{237}\mathrm{Np}$	9.3	41.4	0.602	1.45E-02
-				

Isotope	Resonance	$\Gamma \ (meV)$	$\Gamma_n \ (meV)$	$kb_{res}=\mathbf{\Gamma_n}/\mathbf{\Gamma}$
²³⁸ Np	Energy (eV)	· · · ·	. ,	
²³⁸ Np	0.181	50 50	0.118	2.36E-03
²³⁸ Np	1.12	50 50	0.308	6.16E-03
²³⁸ Np	1.83	50 50	0.149	2.98E-03
²³⁸ Np	2.29	50 50	0.0675	1.35E-03
²³⁸ Np	2.56	50 50	0.0621	1.24E-03
²³⁸ Np ²³⁸ Np	2.88	50 50	0.205	4.10E-03
²³⁸ Np	3.28	50 50	0.132	2.64E-03
²³⁸ Np	3.53	50 50	0.134	2.68E-03
²³⁸ Np	4.04	50 50	0.0439	8.78E-04
²³⁸ Np	4.36	50 50	0.115	2.30E-03
²³⁸ Np	4.72	50 50	0.137	2.74E-03
²³⁸ Np	4.98	50 50	0.115	2.30E-03
²³⁸ Np	5.37	50 50	0.0388	7.76E-04
²³⁸ Np	5.75	50 50	0.0949	1.90E-03
²³⁸ Np	5.99 6 57	50 50	0.275	5.50E-03
²³⁶ Pu	6.57	50	0.247	4.94E-03
Pu ²³⁶ Pu	3.16	44 44	$1.56 \\ 2.14$	3.55E-02
²³⁸ Pu	6.3			4.86E-02
²³⁸ Pu	$2.89 \\ 9.98$	$\frac{38}{37}$	$0.0747 \\ 0.208$	1.97E-03 5.62E-03
²³⁹ Pu		39.3		
²³⁹ Pu	$0.296 \\ 7.82$		0.08	2.04E-03
Pu ²⁴⁰ Pu		37.7	0.792	2.10E-02
241 Pu	1.06	30	2.45	8.17E-02
Pu 241 Pu	$0.15 \\ 0.264$	42.3	0.000384	9.08E-06
Pu ²⁴¹ Pu		34.6	0.0437	1.26E-03
Pu ²⁴¹ Pu	1.73	40.3	0.00207	5.14E-05
Pu 241 Pu	4.29	$34.7 \\ 36.8$	0.576	1.66E-02
Pu 241 Pu	4.59		0.479	1.30E-02
241 Pu	$5.81 \\ 6.95$	$ 60.1 \\ 35.5 $	$2.77 \\ 0.62$	4.61E-02 1.75E-02
241 Pu	8.62	33.6	0.78	2.32E-02
241 Pu	9.65	39.1	0.592	1.51E-02
241 Pu	9.94	56.6	1.89	3.34E-02
242 Pu	2.68	26.8	2	7.46E-02
243 Pu	1.66	73.4	0.556	7.57E-03
243 Pu	4.16	73.8	0.879	1.19E-02
243 Pu	6.66	74	1.11	1.50E-02
243 Pu	9.16	74.2	1.31	1.77E-02
244 Pu	4	20	0.026	1.30E-03
241 Am	0.305	44.4	0.079	1.78E-03
241 Am	0.572	43.3	0.134	3.09E-03
241 Am	1.27	45.3	0.325	7.17E-03
241 Am	1.92	41	0.144	3.51E-03
241 Am	2.36	50	0.0688	1.38E-03
241 Am	2.6	48	0.13	2.71E-03
241 Am	3.97	44.5	0.257	5.78E-03
241 Am	4.97	43.8	0.157	3.58E-03
241 Am	5.42	44.2	0.653	1.48E-02
241 Am	5.8	44.2	0.00247	5.59E-05
241 Am	6.12	43.8	0.112	2.56E-03
241 Am	6.75	44.2	0.0408	9.23E-04
^{241}Am	7.66	44.2	0.0423	9.57E-04
241 Am	8.17	42.7	0.0926	2.17E-03
241 Am	9.11	44.2	0.449	1.02E-02
241 Am	9.85	43.9	0.494	1.13E-02
^{242}Am	0.178	46	0.192	4.17E-03

Instance	Resonance	$\Gamma \ (meV)$	$\mathbf{\Gamma}$ (moV)	
Isotope	Energy (eV)	· · · ·	$\Gamma_n \ (meV)$	$kb_{res} = \Gamma_n / \Gamma$
242 Am	0.35	50	0.18	3.60E-03
242 Am	0.615	50	0.111	2.22E-03
²⁴² Am	1.1	50	0.423	8.46E-03
²⁴² Am	1.71	50	0.0504	1.01E-03
²⁴² Am	2.11	50	0.181	3.62E-03
$^{242}_{242}$ Am	2.19	50	0.286	5.72E-03
$^{242}_{242}$ Am	2.31	50	0.152	3.04E-03
²⁴² Am	2.95	50	0.0821	1.64E-03
²⁴² Am	3.18	50	0.273	5.46E-03
²⁴² Am	3.39	50 50	0.242	4.84E-03
$^{242}_{242}$ Am	3.71	50 50	0.6	1.20E-02
^{242}Am ^{242}Am	4.01	50	0.266	5.32E-03
^{242}Am ^{242}Am	4.13	50 50	0.0019	3.80E-05
242 Am	4.27	50 50	0.234	4.68E-03
^{242}Am	4.55	50 50	0.231	4.62E-03
^{242}Am	5.37	50 50	0.526	1.05E-02
$^{Am}_{^{242}Am}$	5.7	50 50	0.0468	9.36E-04
$^{Am}_{^{242}Am}$	5.91 F OF	50 50	0.0806	1.61E-03 7 12E 02
$^{Am}_{^{242}Am}$	5.95	50 50	0.356	7.12E-03
$^{Am}_{^{242}Am}$	$6.15 \\ 6.41$	50 50	0.0805	1.61E-03
$^{Am}_{^{242}Am}$	6.65	50 50	$0.0128 \\ 0.214$	2.56E-04 4.28E-03
AIII ^{242}Am	6.71	50 50	0.214 0.13	4.28E-03 2.60E-03
^{242}Am	6.84	50 50	0.038	2.60E-03 7.60E-04
^{242}Am	6.99	50 50	1.74	3.48E-02
^{242}Am	7	50	0.0361	7.22E-04
^{242}Am	7.21	50 50	0.104	2.08E-03
^{242}Am	8.07	50	0.131	2.62E-03
^{242}Am	8.33	50 50	0.896	1.79E-02
^{242}Am	8.6	50	0.0733	1.47E-03
242 Am	8.86	50	0.00284	5.68E-05
242 Am	9.03	50	0.412	8.24E-03
^{242}Am	9.42	50	0.19	3.80E-03
^{242}Am	9.43	50	0.0569	1.14E-03
^{242}Am	9.88	50	0.159	3.18E-03
²⁴³ Am	0.419	22.9	0.000671	2.93E-05
^{243}Am	0.983	45	0.02	4.44E-04
^{243}Am	1.36	50	1.1	2.20E-02
^{243}Am	1.74	41.5	0.35	8.43E-03
^{243}Am	3.14	32	0.0136	4.25E-04
^{243}Am	3.42	38.7	0.235	6.07E-03
^{243}Am	3.85	44.9	0.0172	3.83E-04
^{243}Am	5.13	35.1	0.344	9.80E-03
^{243}Am	6.55	51.5	0.782	1.52E-02
^{243}Am	7.07	29.7	0.0545	1.84E-03
^{243}Am	7.86	46.9	1.48	3.16E-02
^{243}Am	8.38	38.4	0.00989	2.58E-04
^{243}Am	8.77	31.7	0.101	3.19E-03
^{243}Am	9.31	38.6	0.178	4.61E-03
243 Cm	0.671	40	0.0528	1.32E-03
243 Cm	1.14	40	0.0588	1.47E-03
243 Cm	1.47	40	0.0249	6.23E-04
243 Cm	2.05	40	0.0163	4.08E-04
243 Cm	2.31	40	1.93	4.83E-02
243 Cm	2.76	40	0.0137	3.43E-04
$^{243}\mathrm{Cm}$	3.07	40	0.816	2.04E-02

Isotope	Resonance Energy (eV)	$\Gamma ~({ m meV})$	$\Gamma_n \ (meV)$	$kb_{res}=\mathbf{\Gamma_n}/\mathbf{\Gamma}$
$^{243}\mathrm{Cm}$	3.73	40	0.54	1.35E-02
²⁴³ Cm	5.68	40	0.497	1.24E-02
²⁴³ Cm	6.15	40	1.73	4.33E-02
243 Cm	7.21	40	1.67	4.18E-02
²⁴³ Cm	8.18	40	0.394	9.85E-03
²⁴³ Cm	9.11	40	3.74	9.35E-02
244 Cm	7.67	37	9.6	2.59E-01
245 Cm	0.85	44	0.09	2.05E-03
245 Cm	1.98	44	0.2	4.55E-03
245 Cm	2.45	33	0.126	3.82E-03
245 Cm	4.68	33	1.87	5.67E-02
245 Cm	5.75	33	0.22	6.67E-03
245 Cm	7.53	33	2.8	8.48E-02
245 Cm	8.65	33	0.606	1.84E-02
245 Cm	9.15	33	0.347	1.04E-02 1.05E-02
²⁴⁶ Cm	4.32	28	0.311	1.00E-02 1.11E-02
247 Cm	1.24	32	0.665	2.08E-02
247 Cm	2.94	40	0.13	3.25E-03
²⁴⁷ Cm	3.18	40	1.06	2.65E-02
²⁴⁷ Cm	4.73	40	1.47	3.68E-02
²⁴⁷ Cm		40		2.63E-03
²⁴⁷ Cm	$6.12 \\ 7.12$	40 40	$0.105 \\ 0.45$	2.03E-03 1.13E-02
²⁴⁷ Cm				2.88E-03
247 Cm	7.65	40	0.115	2.88E-05 1.00E-02
247 Cm	7.94	40	0.4	
²⁴⁷ Cm	9.5	40	0.72	1.80E-02
248 Cm	10	40	0.15	3.75E-03
250 Cm	7.25	23.3	1.89	8.11E-02
249 Bk	9.02	99.3 25 0	79.3	7.99E-01
249 Bk	0.195	35.9	0.117	3.26E-03
249 Bk	1.34	35.1	0.198	5.64E-03
249 Bk	1.6	33.2	0.573	1.73E-02
249 Bk	2.15	36.7	0.107	2.92E-03
249 Bk	3.11	37	0.145	3.92E-03
249 Bk	5.02	44.3	0.231	5.21E-03
²⁴⁹ Bk	6.28	33.8	0.147	4.35E-03
²⁴⁹ Bk	7.04	39	0.165	4.23E-03
²⁴⁹ Bk	7.99	36.1	1.41	3.91E-02
²⁴⁹ Cf	0.7	40	0.65	1.63E-02
²⁴⁹ Cf	3.88	40	0.291	7.28E-03
²⁴⁹ Cf	5.07	40	0.653	1.63E-02
²⁴⁹ Cf	7.51	40	0.147	3.68E-03
²⁴⁹ Cf	8.65	40	0.444	1.11E-02
²⁴⁹ Cf	9.51	40	1.61	4.03E-02
²⁵⁰ Cf	0.553	36.4	1.03	2.83E-02
²⁵⁰ Cf	6.85	45	0.425	9.44E-03
²⁵⁰ Cf	8.26	43	7.15	1.66E-01
^{251}Cf	0.389	35	0.877	2.51E-02
252 Cf	1.4	35	0.0192	5.49E-04
253 Es	0.7	24.4	0.65	2.66E-02

- E. Fermi and W. N. Zinn, Phys. Rev. **70**, 103 (1946).
 E. Fermi and L. Marshall, Phys. Rev. **71**, 666, (1947).
- [3] H. Maier-Leibnitz and T. Springer, J. Nucl. Ener. A/B **17**, 217 (1963).

- [4] H. Maier-Leibnitz, Nucleonik 8, 5 (1966).
- [5] V. F. Turchin, At. Energy **22**, (1967).
- [6] F. Mezei, Communications on Physics 1, 81 (1976).
- [7] F. Mezei and P. A. Dagleish, Communications on Physics 2, 41 (1977).
- [8] J. B. Hayter and H. A. Mook, J. Appl. Cryst. 22, 35 (1989).
- [9] O. Schaerpf, Physica B 156/157, 631 (1989).
- [10] S. W. Lovesey, Theory of Neutron Scattering from Condensed Matter, volumes 1 and 2, Oxford University Press (1984).
- [11] J. M. Carpenter and C. -K. Loong, *Elements of Slow Neutron Scattering*, Cambridge University Press (2015).
- [12] L. G. Windsor, Pulsed Neutron Scattering, Taylor and Francis (1981).
- [13] C. Andreani, D. Colognesi, J. Mayers, G. Reiter, and R. Senesi, Adv. Phys. 54, 377 (2005).
- [14] P. C. H. Mitchell, S. F. Parker, A. J. Ramirez-Cuesta, and J. Tomkinson Vibrational Spectroscopy with Neutrons: with applications in Chemistry, Materials Science and Catalysis, World Scientific (2005).
- [15] J. W. Behrens, R. A. Schrack, and C. D. Bowman, Trans. Am. Nucl. Soc. **32** ,207 (1979).
- [16] J. M. Carpenter, Nucl. Inst. Meth. 145, 91 (1977).
- [17] J. J. Sakurai, Modern Quantum Mechancis, Benjamin/Cummings (1985).
- [18] I. I Gurevich and P. E. Nemiovskii, Zhurnal Eksp. and Theo. Fiz. 41, 1175 (1961).
- [19] A. I. Frank, V. I. Bodnarchuk, P. Geltenbort, I. L. Karpikhin, G. V. Kulin, and O. V. Kulina, Phys. Atom. Nucl. 66, 1831 (2003).

- [20] D. Attwood, Soft X-Rays and Extreme Ultraviolet Radiation, Cambridge University Press (2000).
- [21] J. Als-Nielsen and D. McMorrow, Elements of Modern X-Ray Physics, Wiley (2001).
- [22] V. F. Sears, Phys. Rep. 82, 1(1982).
- [23] M. L. Goldberger and K. M. Watson, *Collision Theory*, Wiley, New York (1964).
- [24] E. Nowak, Z. Phys. **B** 49, 1 (1982).
- [25] H. D. Dietze and E. Nowak, Z. Phys. B44, 245 (1981).
- [26] E. Nowak, Z. Phys **B45**, 265 (1982).
- [27] L. Lanz and B. Vacchini, Phys. Rev. A 56, 4826 (1997).
- [28] V. F. Sears, Phys. Rev. A 32, 2524 (1985).
- [29] V. F. Sears, Phys. Rep. 141, 281 (1986).
- [30] A. V. Antonov, A. I. Isakov, M. V. Kazarnovskii, and U. E. Solidov, Sov. Phys. JETP Lett. 10, 241 (1969).
- [31] R. Golub, D. J. Richardson, and S. K. Lamoreaux, Ultracold Neutrons, Adam Hilger (1991).
- [32] S. F. Mughabghab, M. Divadeenam, and N.E. Holden, *Neutron Cross Sections*, Vol.1, Academic Press, New York (1981).
- [33] National Nuclear Data Center, Brookhaven National Lab, http://www.nndc.bnl.gov
- [34] K. Shibata, O. Iwamoto, T. Nakagawa, N. Iwamoto, A. Ichihara, S. Kunieda, S. Chiba, K. Furutaka, N. Otuka, T. Ohsawa, T. Murata, H. Matsunobu, A. Zukeran, S. Kamada, and J. Katakura, J. Nucl. Sci. Technol. 48, 1 (2011).
- [35] A. Steyerl, Z. Physik **254**, 169 (1972).
- [36] W. E. Lamb, Phys. Rev. 55, 190 (1939).
- [37] A. K. Freund, Nucl. Inst. Meth. 213, 495 (1983).