

Omnidirectional Quasi-Orthogonal Space-Time Block Coded Massive MIMO Systems

Can Liu, Xiang-Gen Xia, *Fellow, IEEE*, Yongzhao Li, *Senior Member, IEEE*,
Xiqi Gao, *Fellow, IEEE*, and Hailin Zhang, *Member, IEEE*

Abstract—Common signals in public channels of cellular systems are usually transmitted omnidirectionally from the base station (BS). In recent years, both discrete and consecutive omnidirectional space-time block codings (STBC) have been proposed for massive multiple-input multiple-output (MIMO) systems with a uniform linear array (ULA) configuration to ensure cell-wide coverage. In these systems, constant received signal power at discrete angles, or constant received signal sum power in a few consecutive time slots at any angle is achieved. In addition, equal-power transmission per antenna and full spatial diversity can be achieved as well. In this letter, by utilizing the property of orthogonal complementary codes (OCCs), a new consecutive omnidirectional quasi-orthogonal STBC (QOSTBC) design is proposed, in which constant received sum power at any angle can be realized with equal-power transmission per antenna through one STBC transmission, and a higher diversity order of 4 can be achieved. In addition, the proposed design can be further extended to the uniform planar array (UPA) configuration with the two-dimensional OCCs.

Index Terms—Massive MIMO, QOSTBC, omnidirectional transmission, orthogonal complementary codes.

I. INTRODUCTION

TO meet the challenging capacity requirement of the fifth generation (5G), massive multiple-input multiple-output (MIMO) system with tens to hundreds of antennas deployed at base station (BS) has attracted substantial attentions [1]. Public channels play important roles since many essential common signals are provided to users from BS through public channels.

In order to broadcast common information from BS, discrete and consecutive omnidirectional space-time codings have been recently proposed in [2]–[4] for massive MIMO systems with a uniform linear array (ULA) configuration. In [2][3], by utilizing the Zadoff-Chu (ZC) sequences, equal-power transmission per antenna and constant received signal power at finite discrete angles are satisfied, where the number of discrete angles is the same as the number of transmit antennas. In [4], a design of consecutive omnidirectional space-time coding is proposed, where the orthogonal space-time block code (OSTBC), Alamouti code (AC), is used for 2 data streams, the sum of received signal powers at 2 consecutive time slots is constant at any angle, and equal-power transmission per

antenna and diversity order of 2 are achieved as well. However, the design in [4] can only be applied to AC. Although quasi-OSTBCs (QOSTBC) for 4 data streams of diversity order 4 are designed in [3], constant received signal power can be achieved only at finite discrete angles.

In this letter, to further increase the diversity order over the AC coding in [4], by utilizing the orthogonal complementary codes (OCCs) [5], a new consecutive omnidirectional QOSTBC design is proposed, where the received signal sum power in 4 consecutive time slots at any angle is constant, and equal-power transmission per antenna at any time and full diversity order of 4 are achieved as well. We want to emphasize that these three properties are new and additional to all the existing properties of the QOSTBC studies in, for example, [6]–[13]. Unlike the discrete omnidirectional STBCs, the proposed design is insensitive to the number of BS antennas. Moreover, constructed with binary OCCs, high-resolution phase shifters are not necessary at the BS when employing the proposed STBCs, which will significantly reduce the energy consumption and the BS deployment expense. In addition, by utilizing the two-dimensional OCCs (2D-OCCs) [15], similar omnidirectional STBCs can be designed for massive MIMO with uniform planar arrays (UPAs) equipped in BSs.

II. PROBLEM DESCRIPTION

A. System Model

In this letter, we consider STBC transmission for common information broadcasting. For simplicity, we first consider that a BS is equipped with a ULA of M antennas and serves K users each with a single antenna. The common information is mapped to an STBC $\mathbf{S} \in \mathbb{C}^{M \times T}$ with $M \geq T$ and transmitted from M antennas of BS within T time slots to all the users. The received signal of user k can be written as

$$[y_{k,1}, y_{k,2}, \dots, y_{k,T}] = \sqrt{P_t} \mathbf{h}_k^T \mathbf{S} + [z_{k,1}, z_{k,2}, \dots, z_{k,T}] \quad (1)$$

where P_t denotes the total transmit power, the channel $\mathbf{h}_k \in \mathbb{C}^{M \times 1}$ is assumed to keep constant within T time slots, $(\cdot)^T$ stands for the transpose, and $z_{k,t} \sim \mathcal{CN}(0, \sigma_n^2)$ is the additive white Gaussian noise (AWGN) at time slot t ($t = 1, 2, \dots, T$). Note that, different from the multi-user MIMO downlink transmissions where the BS transmits different signals to different users and K is upper bounded, in this letter, since the BS transmits the same common signals to all the users in public channels, there is no interference between different users. Therefore, K can be arbitrary here.

To decode the transmitted information symbols in codeword \mathbf{S} , the instantaneous CSI \mathbf{h}_k must be known at the user side. However, in massive MIMO systems, since the number of BS

C. Liu, Y. Li, and H. Zhang are with the State Key Laboratory of Integrated Services Networks, Xidian University, Xian 710071, China (e-mail: canliu@stu.xidian.edu.cn; yzhli@xidian.edu.cn; hlzhang@xidian.edu.cn).

X.-G. Xia is with the Department of Electrical and Computer Engineering, University of Delaware, Newark, DE 19716 USA (e-mail: xxia@ee.udel.edu).

X. Q. Gao is with the National Mobile Communications Research Laboratory, Southeast University, Nanjing 210096, China (e-mail: xqgao@seu.edu.cn). Y. Li is the corresponding author.

antennas is very large and the number of downlink resources needed for pilots is proportional to the number of BS antennas, the downlink channel estimation becomes challenging. In order to reduce the pilot overhead, a dimensional-reduced STBC is utilized in, for example, [2]-[4], where a high dimensional STBC is composed by a precoding matrix \mathbf{W} and a low dimensional STBC \mathbf{X} , i.e., $\mathbf{S} = \mathbf{W}\mathbf{X}$, where $\mathbf{W} \in \mathbb{C}^{M \times N}$ is a tall precoding matrix independent of the channel or the information data (since users may be inactive and no feedback is available), and $\mathbf{X} \in \mathbb{C}^{N \times T}$ is a low dimensional STBC modulated by the common information data. To decode the common information data, users only need to estimate the effective channel $\mathbf{W}^H \mathbf{h}_k$ of dimension $N \times 1$ with $N \ll M$ instead. To normalize the total average transmission power at the BS side, we assume that $\mathbb{E}(\mathbf{X}\mathbf{X}^H) = T/N \cdot \mathbf{I}_N$ and $\text{tr}(\mathbf{W}\mathbf{W}^H) = N$ where $\mathbb{E}(\cdot)$ denotes the expectation, $(\cdot)^H$ denotes the Hermitian operation, \mathbf{I}_N is the $N \times N$ identity matrix and $\text{tr}(\cdot)$ stands for the trace of a matrix.

B. Criteria of Consecutive Omnidirectional STBC

For consecutive omnidirectional STBC design, the following three criteria should be guaranteed [4].

1. Criterion of Constant Instant Transmission Power at Each Antenna at Any Time Slot t : Assume \mathbf{x}_t is the t -th column vector of the low dimensional STBC \mathbf{X} , then $\mathbf{W}\mathbf{x}_t$ is the transmitted signal in BS at time slot t . To sufficiently utilize all the power amplifier (PA) capacities of BS antennas, the precoding design should satisfy

$$|\mathbf{W}\mathbf{x}_t|_m| = \frac{1}{\sqrt{M}}, \quad m = 1, \dots, M \quad (2)$$

at any time slot t , where $[\mathbf{W}\mathbf{x}_t]_m$ denotes the transmitted signal on the m -th antenna at time slot t .

2. Criterion of Full Diversity Order T : The STBC $\mathbf{S} = \mathbf{W}\mathbf{X}$ satisfies the full column rank, i.e., for any two distinct STBC codewords \mathbf{S}_1 and \mathbf{S}_2 of \mathbf{S} , the difference $\mathbf{S}_1 - \mathbf{S}_2$ has full column rank T .

3. Criterion of Constant Received Signal Sum Power at Any Angle: The corresponding transmitted signal in the angle domain under a ULA configuration can be written as

$$S_t(\omega) = \mathbf{a}(\omega) \cdot [\mathbf{W}\mathbf{x}_t], \quad (3)$$

where $\mathbf{a}(\omega) = [1, e^{-j\omega}, \dots, e^{-j(M-1)\omega}]$ is the antenna array response vector under the ULA setup and $\omega = 2\pi \frac{d}{\lambda} \sin(\theta)$ with carrier wavelength λ , antenna spacing d and azimuth angle of departure (AoD) θ . The criterion is

$$\sum_{t=1}^T |S_t(\omega)|^2 = c, \quad \forall \theta \in (-\pi, \pi] \quad (4)$$

for a positive constant c . For a UPA configuration in BSs, the criterion can be rewritten as

$$\sum_{t=1}^T |S_t(\omega, v)|^2 = c, \quad \forall \theta \in (-\pi, \pi], \phi \in [0, \pi] \quad (5)$$

for a positive constant c . Here, $\omega = 2\pi \frac{d_a}{\lambda} \sin(\theta) \sin(\phi)$, and $v = 2\pi \frac{d_e}{\lambda} \cos(\phi)$ with antenna spacings d_a and d_e , and AoDs θ and ϕ in azimuth and elevation, respectively.

From (3), one can see that, $S_t(\omega)$ is the Fourier transform (FT) of $\mathbf{W}\mathbf{x}_t$. Note that the received signal power of $S_t(\omega)$ at time slot t cannot be constant for any angle θ as mentioned

in [4]. It is the motivation in [4] to consider a sum of a few consecutive signal powers as (4).

In this letter, we design precoded QOSTBC for $N = 4$ data streams, i.e., symbol rate 1, with spatial diversity order of 4. Note that OSTBCs for $T = N = 4$ can accommodate at most 3 data streams [14], i.e., their symbol rates are at most 3/4, although they can achieve the spatial diversity order of 4.

C. Orthogonal Complementary Codes

Some useful mathematical results are reviewed here to help the omnidirectional STBC design. Let $\{\mathbf{c}_{i,j}, 1 \leq i \leq p, 1 \leq j \leq q\}$ be a set of orthogonal complementary codes, where each code $\mathbf{c}_{i,j}$ is a sequence¹ of length L . Every i -th subset $\{\mathbf{c}_{i,1}, \mathbf{c}_{i,2}, \dots, \mathbf{c}_{i,q}\}$ is a complementary set of q sequences, and for $i \neq i'$, the i -th and i' -th subsets are mutually orthogonal complementary [5][15]. The OCC has the following properties.

$$\begin{cases} \sum_{j=1}^q R_{\mathbf{c}_{i,j}}(\tau) = 0, \quad \forall \tau \neq 0, 1 \leq i \leq p \\ \sum_{j=1}^q R_{\mathbf{c}_{i,j} \mathbf{c}_{i',j}}(\tau) = 0, \quad \forall \tau, 1 \leq i \neq i' \leq p \end{cases} \quad (6)$$

with

$$\begin{cases} R_{\mathbf{c}_{i,j}}(\tau) = \sum_{l=1}^L [\mathbf{c}_{i,j}]_l [\mathbf{c}_{i,j}]_{l+\tau}^* \\ R_{\mathbf{c}_{i,j} \mathbf{c}_{i',j}}(\tau) = \sum_{l=1}^L [\mathbf{c}_{i,j}]_l [\mathbf{c}_{i',j}]_{l+\tau}^* \end{cases} \quad (7)$$

where $R_{\mathbf{c}_{i,j}}(\tau)$ and $R_{\mathbf{c}_{i,j} \mathbf{c}_{i',j}}(\tau)$ are the aperiodic autocorrelation function (AACF) and the aperiodic crosscorrelation function (ACCF) for shift τ , respectively, $(\cdot)^*$ denotes the complex conjugate, and $[\mathbf{c}_{i,j}]_l$ is the l -th element of $\mathbf{c}_{i,j}$ if $1 \leq l \leq L$, and 0 otherwise.

III. OMNIDIRECTIONAL QOSTBC DESIGN FOR A ULA CONFIGURATION

OSTBCs have both advantages of complex symbol-wise maximum-likelihood (ML) decoding and full diversity. However, their symbol rates are upper bounded by 3/4 for more than two antennas for complex symbols [14] as mentioned earlier. Therefore, QOSTBCs are proposed in [6][7] where the orthogonality is relaxed to achieve high symbol transmission rate but with a more complex symbol pair-wise ML decoding. By rotating the constellations of the complex symbols, the QOSTBCs can further achieve full diversity [8]-[12]. We next want to study the consecutive omnidirectional STBC design based on the QOSTBCs and OCCs for ULA configuration.

Consider the low dimensional QOSTBC of Tirkkonen, Boariu, and Hottinen (TBH) scheme [7] as an example, and constellation rotations [12] are applied to achieve the diversity order of $T = 4$,

$$\mathbf{X} = \mathbf{X}_Q \triangleq \begin{bmatrix} x_1 & x_2^* & x_3 & x_4^* \\ x_2 & -x_1^* & x_4 & -x_3^* \\ x_3 & x_4^* & x_1 & x_2^* \\ x_4 & -x_3^* & x_2 & -x_1^* \end{bmatrix} \quad (8)$$

¹In [4], complementary pair is introduced to construct the precoding matrix \mathbf{W} for AC. However, it does not work for QOSTBC due to the nonorthogonality. Therefore, OCC is introduced here to overcome this problem, and more details are given in Section III.

where x_1, x_2 are taken from a symbol constellation \mathcal{S} , and x_3, x_4 are taken from the rotated symbol constellation $e^{j\varphi}\mathcal{S}$. The correlation matrix of \mathbf{X}_Q in (8) is

$$\mathbf{X}_Q \mathbf{X}_Q^H = \begin{bmatrix} \alpha & 0 & \beta & 0 \\ 0 & \alpha & 0 & \beta \\ \beta & 0 & \alpha & 0 \\ 0 & \beta & 0 & \alpha \end{bmatrix} = \alpha \mathbf{I}_4 + \beta \mathbf{\Pi}_2 \quad (9)$$

where $\alpha = \sum_{i=1}^4 |x_i|^2$, $\beta = 2\text{Re}(x_1 x_3^* + x_2 x_4^*)$, $\text{Re}(\cdot)$ denotes

the real part of a complex number, and $\mathbf{\Pi}_2 = \begin{bmatrix} \mathbf{0} & \mathbf{I}_2 \\ \mathbf{I}_2 & \mathbf{0} \end{bmatrix}$ where \mathbf{I}_2 is the 2×2 identity matrix. Note that while x_1, x_2, x_3, x_4 are independent with each other, β is not always possible to be 0. Then, (4) can be rewritten as

$$\begin{aligned} \sum_{t=1}^4 |S_t(\omega)|^2 &= \mathbf{a}(\omega) \mathbf{W} \mathbf{X}_Q \mathbf{X}_Q^H \mathbf{W}^H \mathbf{a}^H(\omega) \\ &= \alpha \mathbf{a}(\omega) \mathbf{W} \mathbf{W}^H \mathbf{a}^H(\omega) + \beta \mathbf{a}(\omega) \mathbf{W} \mathbf{\Pi}_2 \mathbf{W}^H \mathbf{a}^H(\omega) \\ &= \alpha \sum_{n=1}^4 \mathbf{a}(\omega) \mathbf{w}_n \mathbf{w}_n^H \mathbf{a}^H(\omega) \\ &\quad + \beta \sum_{n=1}^2 \mathbf{a}(\omega) (\mathbf{w}_n \mathbf{w}_{n+2}^H + \mathbf{w}_{n+2} \mathbf{w}_n^H) \mathbf{a}^H(\omega) \\ &= \alpha \sum_{n=1}^4 |W_n(\omega)|^2 + 2\beta \text{Re} \left(\sum_{n=1}^2 W_n(\omega) W_{n+2}^*(\omega) \right) \end{aligned} \quad (10)$$

where \mathbf{w}_n is the n -th column vector of \mathbf{W} , and $W_n(\omega)$ is the FT of \mathbf{w}_n for $n = 1, \dots, 4$.

Theorem 1. *If the sequence sets $\{\mathbf{w}_1, \mathbf{w}_2\}$ and $\{\mathbf{w}_3, \mathbf{w}_4\}$ are mutually orthogonal complementary, and α is constant for signal constellation \mathcal{S} , then, the criterion 3 for a ULA configuration, i.e., (4), of constant received signal sum power with $T = 4$ holds for all $\theta \in (-\pi, \pi]$.*

Proof. See Appendix A. \square

In addition, the QOSTBC design should satisfy the criterion of equal power at each antenna as well. Consequently, we propose the precoding matrix $\mathbf{W} = \mathbf{W}_Q$ as follows.

Consider a ULA is equipped in the BS, we assume that the number of BS antennas M is an integer multiple of 4, and let $\{\mathbf{c}_1, \dots, \mathbf{c}_4\}$ be a set of binary OCCs of length $L = M/4$, in which $\{\mathbf{c}_1, \mathbf{c}_2\}$ and $\{\mathbf{c}_3, \mathbf{c}_4\}$ are two sets of complementary pairs of components either 1 or -1 and they are mutually orthogonal complementary. The precoding matrix \mathbf{W}_Q is

$$\mathbf{W}_Q = \sqrt{\frac{4}{M}} [\mathbf{c}_1 \otimes \mathbf{u}_1, \mathbf{c}_2 \otimes \mathbf{u}_2, \mathbf{c}_3 \otimes \mathbf{u}_3, \mathbf{c}_4 \otimes \mathbf{u}_4] \quad (11)$$

where \mathbf{u}_i is the i -th column vector of the 4×4 identity matrix \mathbf{I}_4 , and \otimes denotes the Kronecker product. Clearly, \mathbf{W}_Q has rank 4, i.e., it has full column rank. The signal constellation \mathcal{S} is selected to be a phase shift keying (PSK), i.e., $x_i \in \mathcal{S}_{PSK} = \frac{1}{2} \{1, e^{j2\pi/\vartheta}, \dots, e^{j2\pi(\vartheta-1)/\vartheta}\}$ for some positive integer ϑ . The optimal rotation angle for PSK signal x_3 and x_4 is π/ϑ when ϑ is even and $\pi/(2\vartheta)$ or $3\pi/(2\vartheta)$ when ϑ is odd [12]. In this way, the precoding design will satisfy all the three criteria as we shall see below.

First, let $c_{n,i}$ be the i -th element of \mathbf{c}_n , we have

$$\mathbf{S} = \mathbf{W}_Q \mathbf{X}_Q = \sqrt{\frac{4}{M}} \begin{bmatrix} c_{1,1}x_1 & c_{1,1}x_2^* & c_{1,1}x_3 & c_{1,1}x_4^* \\ c_{2,1}x_2 & -c_{2,1}x_1^* & c_{2,1}x_4 & -c_{2,1}x_3^* \\ \vdots & \vdots & \vdots & \vdots \\ c_{3,L}x_3 & c_{3,L}x_4^* & c_{3,L}x_1 & c_{3,L}x_2^* \\ c_{4,L}x_4 & -c_{4,L}x_3^* & c_{4,L}x_2 & -c_{4,L}x_1^* \end{bmatrix}. \quad (12)$$

Since \mathbf{c}_n is a sequence of 1's and -1's, and x_i is constant even with the rotations, it is easy to see that, all the elements in \mathbf{S} have the same amplitude, so the criterion 1 of equal-power transmission per antenna at any time holds.

Since the low dimensional QOSTBC \mathbf{X}_Q in (8) has diversity order of 4 after the optimal angle rotation, and the precoding matrix \mathbf{W}_Q is a constant full column rank matrix, it is clear that the low dimensional QOSTBC $\mathbf{S} = \mathbf{W}_Q \mathbf{X}_Q$ has diversity order $T = 4$, i.e., the criterion 2 of full diversity order holds.

Then, let us prove that it satisfies the constant received signal sum power criterion 3. When PSK signals are adopted, we have $\alpha = \sum_{i=1}^4 |x_i|^2 = 1$. Let $C_n(\omega)$ be the FT of \mathbf{c}_n , so $W_n(\omega) = \sqrt{\frac{4}{M}} e^{-j(n-1)\omega} C_n(4\omega)$. According to (10) and Theorem 1, we have

$$\begin{aligned} \sum_{t=1}^4 |S_t(\omega)|^2 &= \frac{4\alpha}{M} \sum_{n=1}^4 |C_n(4\omega)|^2 \\ &\quad + \frac{8\beta}{M} \text{Re} \left(e^{2j\omega} \sum_{n=1}^2 C_n(4\omega) C_{n+2}^*(4\omega) \right) = 4 \end{aligned} \quad (13)$$

which is constant for $\theta \in (-\pi, \pi]$ under a ULA configuration.

In summary, the above precoded QOSTBC satisfies all the three criteria presented in Section II. Similarly, the omnidirectional QOSTBC based on Jafarkhani scheme [6] or other schemes can be done and we omit the details here. In addition, to decrease the ML decoding complexity, we also find that the proposed scheme can work for the QOSTBC with minimum decoding complexity (MDC) [10][13] when QPSK modulation ($x_i \in \frac{1}{2} \{\pm 1, \pm j\}$) is used (refer to the Case 2 and (42) in [13]). Instead of complex symbol pair-wise ML decoding, QOSTBC with MDC has real symbol pair-wise ML decoding which has the same complexity as complex symbol-wise decoding.

Note that the length of a binary OCC may not be arbitrary. The construction of binary OCC is possible with any length $L = 2^a \cdot 10^b \cdot 26^c$ for all integers $a, b, c \geq 0$, and there is no binary OCC containing two sequences whose length cannot be expressed as a sum of two squares [5][15]. Therefore, the number of BS antennas may not be arbitrary either for our proposed designs in this letter.

IV. OMNIDIRECTIONAL QOSTBC DESIGN FOR A UPA CONFIGURATION

For massive MIMO systems under a UPA configuration, similar omnidirectional QOSTBC designs can be done by utilizing the property of 2D-OCCs [15].

A. Two-Dimensional Orthogonal Complementary Codes

We denote $\{\mathbf{B}_{i,j}, 1 \leq i \leq P, 1 \leq j \leq Q\}$ as a set of 2D-OCCs, where each element $\mathbf{B}_{i,j}$ is an $L_1 \times L_2$ matrix. Every

TABLE I: Binary OCC of length 16

\mathbf{c}_1	1	1	1	-1	1	1	-1	1	1	1	-1	-1	-1	1	-1
\mathbf{c}_2	1	1	1	-1	1	1	-1	1	-1	-1	1	1	1	-1	1
\mathbf{c}_3	1	-1	1	1	1	-1	-1	-1	1	-1	1	1	-1	1	1
\mathbf{c}_4	1	-1	1	1	1	-1	-1	-1	-1	1	-1	-1	1	-1	-1

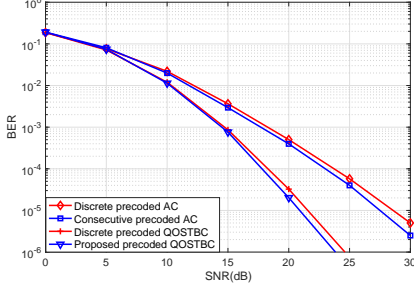


Fig. 1: BER performance versus SNR for 2 bps/Hz.

i -th subset $\{\mathbf{B}_{i,1}, \mathbf{B}_{i,2}, \dots, \mathbf{B}_{i,Q}\}$ is a 2D complementary set of Q matrix. For $i \neq k$, the i -th and k -th subsets are mutually orthogonal complementary [15]. The 2D-OCC has the following properties

$$\begin{cases} \sum_{j=1}^Q R_{\mathbf{B}_{i,j}}(m, n) = 0, \forall (m, n) \neq (0, 0), 1 \leq i \leq P \\ \sum_{j=1}^Q R_{\mathbf{B}_{i,j} \mathbf{B}_{k,j}}(m, n) = 0, \forall (m, n), 1 \leq i \neq k \leq P \end{cases} \quad (14)$$

with

$$\begin{cases} R_{\mathbf{B}_{i,j}}(m, n) = \sum_{p=1}^{L_1} \sum_{q=1}^{L_2} [\mathbf{B}_{i,j}]_{p,q} [\mathbf{B}_{i,j}]_{p+m, q+n}^* \\ R_{\mathbf{B}_{i,j} \mathbf{B}_{k,j}}(m, n) = \sum_{p=1}^{L_1} \sum_{q=1}^{L_2} [\mathbf{B}_{i,j}]_{p,q} [\mathbf{B}_{k,j}]_{p+m, q+n}^* \end{cases} \quad (15)$$

where $R_{\mathbf{B}_{i,j}}(m, n)$ and $R_{\mathbf{B}_{i,j} \mathbf{B}_{k,j}}(m, n)$ are the 2D aperiodic autocorrelation function (AACF) and 2D aperiodic crosscorrelation function (ACCF) for vertical shift m and horizontal shift n , respectively. Here, if $1 \leq p \leq L_1$ and $1 \leq q \leq L_2$, $[\mathbf{B}_{i,j}]_{p,q}$ is the (p, q) -th element of $\mathbf{B}_{i,j}$, otherwise $[\mathbf{B}_{i,j}]_{p,q} = 0$.

B. Omnidirectional QOSTBC Design

We consider the BS under a UPA configuration of $M = N_a \times N_e$ antennas, and there are N_a antennas in each row and N_e antennas in each column. Similar to the design for ULA in (11), when the QOSTBC of TBH scheme [7] in (8) is adopted as the low dimensional STBC, we can construct the precoding matrix \mathbf{W}_Q based on 2D-OCCs as

$$\mathbf{W}_Q = \sqrt{\frac{4}{M}} [\text{vec}(\mathbf{B}_1 \otimes \mathbf{U}_1), \text{vec}(\mathbf{B}_2 \otimes \mathbf{U}_2), \text{vec}(\mathbf{B}_3 \otimes \mathbf{U}_3), \text{vec}(\mathbf{B}_4 \otimes \mathbf{U}_4)] \quad (16)$$

with $\{\mathbf{B}_1, \dots, \mathbf{B}_4 \in \mathbb{C}^{N_e/2 \times N_a/2}\}$ as a set of 2D binary orthogonal complementary codes, in which $\{\mathbf{B}_1, \mathbf{B}_2\}$ and $\{\mathbf{B}_3, \mathbf{B}_4\}$ are two sets of 2D complementary pairs of components either 1 or -1 and they are mutually orthogonal complementary. Here, $\mathbf{U}_1 = \begin{pmatrix} 1 & 0 \\ 0 & 0 \end{pmatrix}$, $\mathbf{U}_2 = \begin{pmatrix} 0 & 0 \\ 1 & 0 \end{pmatrix}$, $\mathbf{U}_3 = \begin{pmatrix} 0 & 1 \\ 0 & 0 \end{pmatrix}$, and $\mathbf{U}_4 = \begin{pmatrix} 0 & 0 \\ 0 & 1 \end{pmatrix}$.

It is easy to see that, the criterion 1 of equal-power transmission per antenna at any time holds for this design. With the low dimensional QOSTBC \mathbf{X}_Q after the optimal angle rotation, the criterion 2 of full diversity order holds as well.

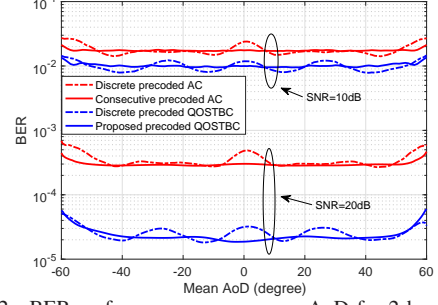


Fig. 2: BER performance versus mean AoD for 2 bps/Hz.

When PSK signals are adopted, we have $\alpha = \sum_{i=1}^4 |x_i|^2 = 1$. Let $\mathcal{B}_n(\omega, v)$ and $W_n(\omega, v)$ be the 2D FT of \mathbf{B}_n and $\mathbf{B}_n \otimes \mathbf{U}_n$, so $W_n(\omega, v) = \sqrt{\frac{4}{M}} e^{-j(p-1)\omega} e^{-j(q-1)v} \mathcal{B}_n(2\omega, 2v)$, where (p, q) is the position of the nonzero element in \mathbf{U}_i , i.e. $[\mathbf{U}_i]_{p,q} = 1$. According to (10) and Theorem 1, similar conclusion

$$\begin{aligned} \sum_{t=1}^4 |G_t(\omega, v)|^2 &= \frac{4\alpha}{M} \sum_{n=1}^4 |\mathcal{B}_n(2\omega, 2v)|^2 \\ &+ \frac{8\beta}{M} \text{Re} \left(e^{j\omega} \sum_{n=1}^2 \mathcal{B}_n(2\omega, 2v) \mathcal{B}_{n+2}^*(2\omega, 2v) \right) = 4 \end{aligned} \quad (17)$$

can be achieved which is constant for all $\theta \in (-\pi, \pi]$ and $\phi \in [0, \pi]$.

Therefore, the precoded QOSTBC for a UPA configuration satisfies all the three criteria presented in Section II as well.

V. NUMERICAL RESULTS

In this section, we will evaluate the performance of the proposed omnidirectional QOSTBC design. We first consider that the BS is a ULA of $M = 64$ antennas in a 120° sector, where the antenna space is $d = \lambda/\sqrt{3}$, and serves $K = 300$ users each with a single antenna. The channel model here refers to the model in [3]. To represent that users have different angles with respect to the ULA of the BS within the sector, the mean AoD θ_0 is randomly selected in uniform distribution on $[-60^\circ, 60^\circ]$, while the angle spread (AS) $\sigma = 5^\circ$. The signal constellation in all the schemes is QPSK, while for either the discrete [3] or the proposed precoded QOSTBC, the optimal rotation angle of $\pi/4$ is adopted [12]. The binary OCC, which is shown in Table I [5][15], is used to obtain the proposed precoding matrix.

First, we have the average bit error rate (BER) performance with respect to the signal-to-noise ratio (SNR) value, i.e., P_t/σ_n^2 , as shown in Fig. 1. We can see that although all the schemes can achieve full diversity order of 2 or 4, consecutive precoded STBCs (either AC [4] or proposed QOSTBC) always outperform the discrete ones obtained in [3] with the same low dimensional STBCs in high SNR regime. This is because when the antenna number is limited, the angle resolution of the discrete precoded STBCs is not enough.

Then, we evaluate the BER performance with respect to the mean AoD θ_0 to verify the ability of omnidirectional transmission for different STBC designs which is shown in Fig. 2. We can see that compared with the discrete precoded STBCs, the consecutive precoded STBCs have flatter BER performance for different values of mean AoDs in both low

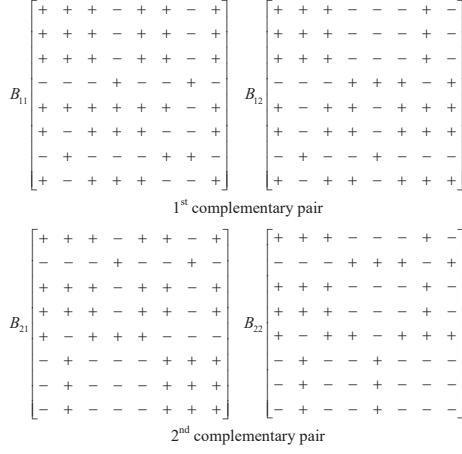


Fig. 3: A set of 2D binary OCCs.

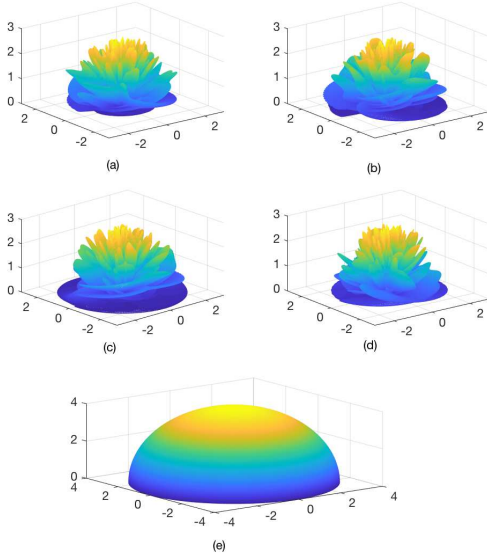


Fig. 4: Beam pattern for 16×16 UPA with consecutive omnidirectional transmission. (a) the first time slot, (b) the second time slot, (c) the third time slot, (d) the fourth time slot, (e) sum power in 4 consecutive time slots.

and high SNR regimes, since the sum of the received signal powers of 2 or 4 consecutive time slots in the consecutive precoded STBCs is constant at any angle, rather than just at finite discrete angles.

Finally, we evaluate the beam pattern of the proposed omnidirectional STBC design based on 2D-OCCs. Here, we consider that the BS is a UPA of $M = 256$ antennas in a 120° sector and $N_a = N_e = 16$, where the antenna space is $d_a = d_e = \lambda/2$. The channel model here refers to the model in [16]. The 2D binary OCCs [5][15], which is shown in Fig. 3, are used to obtain the proposed precoding matrix. Let $x_1 = 1$, $x_2 = j$, $x_3 = (1 + j)/\sqrt{2}$, and $x_4 = -1$. Fig. 4(e) shows the beam pattern of sum power in 4 consecutive time slots of one QOSTBC of TBH scheme, while Figs. 4(a-d) represent beam patterns of the first to the fourth time slots, respectively. It can be seen that, the consecutive omnidirectional STBC based on 2D-OCCs can realize omnidirectional transmission via a complete STBC transmission.

VI. CONCLUSION

In this letter, consecutive omnidirectional QOSTBC designs for ULA and UPA configuration are proposed to guarantee omnidirectional transmission, i.e., the sum of $T = 4$ consecutive received signal power is constant at any angle, equal instantaneous power on each transmit antenna, and achieve the full diversity of the low-dimensional QOSTBCs. Compared with the discrete omnidirectional precoding design, our proposed omnidirectional QOSTBCs for a ULA configuration has flatter BER performance for all angles of DoA. In addition, the proposed omnidirectional QOSTBCs for a UPA configuration can realize omnidirectional transmission in any azimuth and elevation angles.

APPENDIX A PROOF OF THEOREM 1

Let $\mathbf{w}_n = (w_{n,m})_{1 \leq m \leq M}$ be the n -th column vector of precoding matrix \mathbf{W} , the Fourier transform of \mathbf{w}_n is

$$W_n(\omega) = \sum_{m=1}^M w_{n,m} e^{-j(m-1)\omega}. \quad (18)$$

Thus, $W_n(\omega)W_k^*(\omega)$ can be written as

$$\begin{aligned} W_n(\omega)W_k^*(\omega) &= \sum_{m=1}^M \sum_{l=1}^M w_{n,m} w_{k,l}^* e^{-j(m-l)\omega} \\ &\stackrel{(a)}{=} \sum_{a=0}^{M-1} \sum_{m=1}^{M-a} w_{n,m} w_{k,m+a}^* e^{ja\omega} + \sum_{a=1-M}^{-1} \sum_{m=1-a}^M w_{n,m} w_{k,m+a}^* e^{ja\omega} \\ &\stackrel{(b)}{=} \sum_{a=1-M}^{M-1} R_{\mathbf{w}_n \mathbf{w}_k}(a) e^{ja\omega} \end{aligned} \quad (19)$$

where (a) follows by letting $a = l - m$, and (b) is due to the definition of AACF and ACCF in (15). Letting $\{\mathbf{w}_1, \mathbf{w}_2\}$ and $\{\mathbf{w}_3, \mathbf{w}_4\}$ be mutually orthogonal complementary, with the properties (14) of OCC, it is easy to know that

$$\begin{aligned} \sum_{n=1}^4 |W_n(\omega)|^2 &= \sum_{a=1-M}^{M-1} \sum_{n=1}^4 R_{\mathbf{w}_n}(a) e^{ja\omega} = \sum_{n=1}^4 R_{\mathbf{w}_n}(0), \\ \sum_{n=1}^2 W_n(\omega)W_{n+2}^*(\omega) &= \sum_{a=1-M}^{M-1} \sum_{n=1}^2 R_{\mathbf{w}_n \mathbf{w}_{n+2}}(a) e^{ja\omega} = 0. \end{aligned}$$

Therefore, (10) can be rewritten as

$$\sum_{t=1}^4 |S_t(\omega)|^2 = \alpha \sum_{n=1}^4 R_{\mathbf{w}_n}(0) = \alpha \cdot \text{tr}(\mathbf{W}\mathbf{W}^H) = 4\alpha \quad (20)$$

which is constant for all $\theta \in (-\pi, \pi]$, and proves the theorem.

REFERENCES

- [1] J. G. Andrews *et al.*, "What will 5G be?" *IEEE J. Sel. Areas Commun.*, vol. 32, no. 6, pp. 1065-1082, Jun. 2014.
- [2] X. Meng, X. Q. Gao, and X.-G. Xia, "Omnidirectional precoding based transmission in massive MIMO systems," *IEEE Trans. Commun.*, vol. 64, no. 1, pp. 174-186, Jan. 2016.
- [3] X. Meng, X.-G. Xia, and X. Q. Gao, "Omnidirectional space-time block coding for common information broadcasting in massive MIMO systems," *IEEE Trans. Wireless Commun.*, vol. 17, no. 3, pp. 1407-1417, Mar. 2018.
- [4] X.-G. Xia and X. Q. Gao, "A space-time code design for omnidirectional transmission in massive MIMO systems," *IEEE Wireless Commun. Lett.*, vol. 5, no. 5, pp. 512-515, Oct. 2016.
- [5] C. C. Tseng and C. L. Liu, "Complementary sets of sequences," *IEEE Trans. Inf. Theory*, vol. 18, no. 5, pp. 644-652, Sep. 1972.
- [6] H. Jafarkhani, "A quasi-orthogonal space-time block code," *IEEE Trans. Commun.*, vol. 49, no. 1, pp. 1-4, Jan. 2001.

- [7] O. Tirkkonen, A. Boariu, and A. Hottinen, "Minimal nonorthogonality rate 1 space-time block code for 3+ Tx antennas," in *Proc. IEEE ISSSTA*, Parsippany, NJ, USA, Sept. 2000, pp. 429-432.
- [8] N. Sharma and C. B. Papadias, "Improved quasi-orthogonal codes through constellation rotation," in *Prof. WCNC 2002*, Mar. 2002, vol. 1, pp. 169-171.
- [9] W. Su and X.-G. Xia, "Signal constellations for quasi-orthogonal space-time block codes with full diversity," *IEEE Trans. Inf. Theory*, vol. 50, no. 10, pp. 2331-2347, Oct. 2004.
- [10] C. Yuen, Y. L. Guan, and T. T. Tjhung, "Quasi-orthogonal STBC with minimum decoding complexity," *IEEE Trans. Wireless Commun.*, vol. 4, pp. 2089-2094, Sept. 2005.
- [11] Z. A. Khan and B. S. Rajan, "Space-time block codes from co-ordinate interleaved orthogonal designs," in *Proc. ISIT 2002*, Lausanne, Switzerland, Jun./Jul. 2002, pp. 275-275.
- [12] D. Wang and X.-G. Xia, "Optimal diversity product rotations for quasi-orthogonal STBC with MPSK symbols," *IEEE Commun. Lett.*, vol. 9, no. 5, pp. 420-422, May 2005.
- [13] H. Wang, D. Wang, and X.-G. Xia, "On optimal quasi-orthogonal spacetime block codes with minimum decoding complexity," *IEEE Trans. Inf. Theory*, vol. 55, no. 3, pp. 1104-1130, Mar. 2009.
- [14] H. Wang and X.-G. Xia, "Upper bounds of complex orthogonal space time block codes," *IEEE Trans. Inf. Theory*, vol. 49, no. 10, pp. 2788-2796, Oct. 2003.
- [15] H. D. Luke, "Sets of one and higher dimensional Welts codes and complementary codes," *IEEE Trans. Aerospace Electron. Syst.*, vol. AES-21, pp. 170-179, Mar. 1985.
- [16] A. Adhikary, J. Nam, J. Ahn, and G. Caire, "Joint spatial division and multiplexing- The large-scale array regime," *IEEE Trans. Inf. Theory*, vol. 59, no. 10, pp. 6441-6463, Oct. 2013.