Incremental learning abstract discrete planning domains and mappings to continuous perceptions

Luciano Serafini and Paolo Traverso Fondazione Bruno Kessler Trento, Italy serafini|traverso@fbk.eu

November 27, 2018

Abstract

Most of the works on planning and learning, e.g., planning by (model based) reinforcement learning, are based on two main assumptions: (i) the set of states of the planning domain is fixed; (ii) the mapping between the observations from the real word and the states is implicitly assumed or learned offline, and it is not part of the planning domain. Consequently, the focus is on learning the transitions between states. In this paper, we drop such assumptions. We provide a formal framework in which (i) the agent can learn dynamically new states of the planning domain; (ii) the mapping between abstract states and the perception from the real world, represented by continuous variables, is part of the planning domain; (iii) such mapping is learned and updated along the "life" of the agent. We define an algorithm that interleaves planning, acting, and learning, and allows the agent to update the planning domain depending on how much it trusts the model w.r.t. the new experiences learned by executing actions. We define a measure of coherence between the planning domain and the real world as perceived by the agent. We test our approach showing that the agent learns increasingly coherent models, and that the system can scale to deal with models with an order of 10^6 states.

Introduction and Motivations

Several automated planning techniques are based on abstract representations of the world, usually called *planning domains*. A planning domain can be formalized by a finite state transition system, i.e., a finite set of states, actions, and a transition relation [7, 8]. This abstract representation

is both conceptually relevant and practically convenient. Indeed, there are many domains where it is clearly convenient to plan in a discrete space. For instance, in order to plan how a robot can move packs from a room to another room in a building, it may be convenient to adopt a planning domain where states correspond to (the fact that the robot and the packs are in) certain rooms, and transitions correspond to abstract actions like moving the robot between adjacent rooms, picking up blocks, and delivering them.

While an agent can conveniently plan at the abstract level, it perceives the world and acts in it through sensors and actuators that work with data in a continuous space, typically represented with variables on real numbers. For instance, a robot does not perceive directly the fact that it is in a given room/state, instead it perceives, e.g., to be in a position of the building through sensors like odometers or the images from its camera. Similarly agent actions' effects in the environment are continuous transformations, e.g., "the robot has moved forward 5.4 meters". It is part of the cognitive capability of the agent to fill the gap between these two different levels of abstractions.

Most of the works in planning and learning, see, e.g., [19, 6] assume that (i) the finite set of states of the planning domain is fixed once forever at design time, and (ii) the correspondence between the abstract states and the observations (represented with continuous variables) is implicit and fixed at design time. This is the case of most of the works on planning by (model based) reinforcement learning, see, e.g., [18, 19, 20, 16, 17, 13]¹, which focus on learning and updating the transitions between states, e.g., the probabilities of action outcomes (or rewards) in an MDP framework. They support neither the learning of new states corresponding to unexpected situations the agent may encounter, nor the updating of the mapping between the perceptions represented with continuous variables and the abstract discrete model.

In many cases, however, having a fixed set of states and a fixed mapping between the perceived data and the abstract model is not adequate. There may be situations in which the agent perceives data which are not compatible with any of the states of its abstract model. For instance, a robot may end up in unknown and unexpected states of the world. Consider the simple example in which the task is to navigate in a restricted part of a building, and instead, due to some reasons, like a navigation error, or an unexpected open door, the robot ends up in a different part of the building. Similarly, along its life, an agent could also revise its mapping between its abstract model and the real sensed data. In general, the (number of) states and the mapping to perceptions may be not obvious at design time, and thus be incomplete or not adequate.

In this paper, we provide a formal framework in which the agent can learn dynamically new states of the planning domain. Moreover, the mapping between abstract states and perceptions from the real world is part of the planning domain of the agent, and it is learned and updated along the "life" of the agent. Given this framework, we provide the following contributions: (i) We model agent's perception of the real world by a *perception function* that returns the likelihood of observing

¹ In some works (see, e.g., [1, 15, 4]) the two levels are collapsed, since planning is performed in a continuous space.

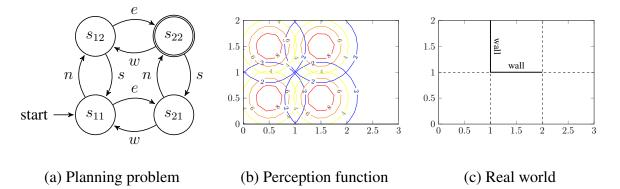


Figure 1: (a) A planning problem on a domain composed of 4 states, corresponding to 4 rooms, no walls between them, and 4 actions n, s, w, and e (go north, south, west, and east). Transitions that don't change the state are not shown. (b) A perception function associated to the planning domain. (c) The real world: the building has 6 (and no 4) rooms, and two walls

some continuous data being in a state of the domain. We define a criteria based on the perception function to extend the set of states. Intuitively, when the likelihood is too low for all the existing states, a new state is created; (ii) We define an algorithm that interleaves planning, acting, and learning. It is able to discover that the abstract model is not coherent with the real world. While planning and acting, the algorithm updates both the set of states and the perception function of the planning domain; (iii) the learning of the planning domain can be defined through some key parameters that allow the agent either to follow a cautious strategy, where changes are made only if there is a certain number of evidences from acting and perceiving the real world, or a more impulsive reaction to what the agent has just observed; (iv) we define a measure of coherence between the planning domain and the real world as perceived by the agent; (v) we provide experiments that show the scalability of the approach and also thoroughly analyze how setting these parameters influence the learning process and the convergence to a model coherent with the world.

Planning, Acting, and Learning

A (deterministic) planning domain is a triple $\mathcal{D} = \langle S, A, \gamma \rangle$, composed of a finite non empty set of states S, a finite non empty set of actions A, and a state transition function $\gamma : S \times A \to S$. A planning problem is a triple $\mathcal{P} = \langle \mathcal{D}, s_0, S_g \rangle$ composed of a planning domain \mathcal{D} , an initial state $s_0 \in S$ and a set of goal states $S_g \subseteq S$. A plan π for \mathcal{D} is a policy, i.e., a partial function from S to A. In discrete domains, each state $s \in S$ is represented with a set of (possibly multi-valued) state variables ranging over a finite set of values. A state $s \in S$ is a total assignment of values to the state variables.

The way in which an agent perceives the world is modeled by a *perception function*, i.e., a function $f : \mathbb{R}^n \times S \to R^+$, defined as $f(\boldsymbol{x}, s) = p(\boldsymbol{x}|s)$, where $p(\boldsymbol{x}|s) = \frac{p(\boldsymbol{x},s)}{p(s)}$, and $p(\boldsymbol{x}, s)$ is a joint Probability Density Function (PDF) on $\mathbb{R}^n \times S$. In other words, $f(\boldsymbol{x}, s)$ is the likelihood of observing \boldsymbol{x} being in a state s. We call the x_i of \boldsymbol{x} perception variables.

Definition 1 (Extended planning domain) An extended planning domain is a pair $\langle \mathcal{D}, f \rangle$ where \mathcal{D} is a planning domain and f a perception function on the states of \mathcal{D} .

Hereafter, if not explicitly specified, with "planning domain" we will refer to extended planning domain.

Example 1 A simple planning domain with four states is shown in Figure 1. The transition system is shown in Figure 1.(a), the relative perception function is shown in Figure 1.(b), and the real world, composed of a 3×2 building is shown in Figure 1.(c). Each state s_{ij} can be represented with two state variables i, j taking values in $\{1, 2\}$. The perception function $f(\langle x, y \rangle, s_{ij})$, shown in Figure 1.(b), is $f(\langle x, y \rangle, s) = p(\langle x, y \rangle | s)$ where $p(\langle x, y \rangle | s_{ij}) = \mathcal{N}(\boldsymbol{\mu} = \langle i - 0.5, j - 0.5 \rangle, \boldsymbol{\Sigma} = \begin{pmatrix} 1 & 0 \\ 0 & 1 \end{pmatrix})$. Notice that, the agent's planning domain in Figure 1.(a-b) is not coherent with the real world, due to the presence of walls. In addition, there are no states corresponding to the rightmost part of the building. This prevents the agent from reaching the goal. Indeed, to reach the goal the agent should extend its planning domain, as shown in Figure 2, and plan for its actions in this new planning domain.

We now introduce an algorithm that interleaves planning, acting and learning. Not only it is able to learn/update transitions between existing states of the planning domain, but it can also learn/update the perception function, and properly extend the planning domain with new states. Algorithm 1 PLANACTLEARN (PAL) takes in input a planning problem and a perception function. At line 4, $plan(\mathcal{P})$ generates a plan π by applying some planning algorithm for deterministic domains². If $plan(\mathcal{P})$ does not find a plan to the goal, then it generates a plan to learn the domain, e.g., a policy that explores unknown regions of the planning domain. We then execute the planned action $\pi(s_0)$ in the current state s_0 , and observe the world through the perception variables in \boldsymbol{x} (line 6). We then determine the state s'_0 that maximizes the likelihood of observing \boldsymbol{x} (line 7).

Explicitly computing $\operatorname{argmax}_{s \in S} f(\boldsymbol{x}, s)$ requires to compute the perception function for each state $s \in S$. This might be prohibitive. An approximated solution can be obtained by using a greedy best first search algorithm over the set of states, starting from $\gamma(s_0, \pi(s_0))$. We adopt this approximation in our experimental evaluation.

²We assume that the sequential plan returned by the planning algorithm can be transformed into a policy π . Since here we plan for reachability goals, sequences of actions can be mapped into policies

Algorithm 1 PLANACTLEARN - PAL

Require: $\mathcal{P} = \langle \langle S, A, \gamma \rangle, s_0, S_g, f \rangle$ {A planning problem with a perception function} **Require:** $p_{init}(\cdot)$ initialization for $f(\cdot, s)$ 1: $Tr \leftarrow \langle \rangle$ {The empty history of transitions} 2: $Obs \leftarrow \langle \rangle$ {The empty history of observations} 3: while $s_0 \notin S_g$ do 4: $\pi \leftarrow plan(\mathcal{P})$ while $\pi(s_0)$ is defined and γ has not been changed **do** 5: 6: $\boldsymbol{x} \leftarrow act(\pi(s_0))$ 7: $s'_0 \leftarrow \operatorname{argmax}_{s \in S} f(\boldsymbol{x}, s)$ if $f(\boldsymbol{x}, s'_0) < (1 - \epsilon) \cdot \max p_{init}(\cdot)$ then 8: 9: $S \leftarrow S \cup S_{new}$ 10: $s'_0 \leftarrow s_{new} \in S_{new}$ Initialize $f(\cdot, s)$ for all $s \in S_{new}$ 11: 12: end if $Tr \leftarrow append(Tr, \langle s_0, \pi(s_0), s'_0 \rangle)$ {extend the transition history with the last one} 13: $Obs \leftarrow append(Obs, \langle s'_0, \boldsymbol{x} \rangle)$ {extend the observation history with the last one} 14: 15: $\gamma \leftarrow \mathsf{update_trans}(\gamma, Tr)$ $f \leftarrow \mathsf{update_perc}(f, Obs)$ 16: 17: $s_0 \leftarrow s'_0$ end while 18: 19: end while

If the maximum likelihood is below the threshold $(1 - \epsilon) \cdot \max p_{init}(\cdot)$, with $\epsilon \in [0, 1]$, then we extend the set of states S with a new set of states S_{new} , and we select a new state s_{new} from it (lines 9–10). We then initialise its perception function $f(\cdot, s_{new})$ with $p_{init}(\cdot)$ (line 11). Notice that, low values of ϵ , promote the easy introduction of new states, while with high values of ϵ we are cautious in creating new states.

If states are represented with more than one state variable, s_{new} can be generated, either by extending the set of state variables, or by extending the values of existing state variables. Adding a new variable, will result in multiplying the size of S by the cardinality of the domain of the new variable. E.g., adding a boolean variable will make $|S_{new}| = |S|$, and it will double the number of states. Instead, extending the set of values of one variable v with a new value will result in producing less states. Indeed, in this case, the number of states are multiplied by $\frac{|Dom_i|+1}{|Dom_i|}$, were Dom_i is the set of values of the *i*-th state variable. However, it is not obvious which variable should be extended. A simple heuristic could be to extend the variable that is maximally affected by $\pi(s_0)$ according to γ . More formally, we select the i^* -th variable where

$$i^* = \operatorname*{argmax}_{i \in \{1,\dots,m\}} \left(\sum_{s \in S} \mathbb{1}_{s[i] \neq \gamma(\pi(s_0), a)[i]} \right)$$
(1)

where m is the number of state variables, s[i] is the value of the *i*-th state variable in s, and $\mathbb{1}_{cond}$ is equal to 1 if *cond* is true, 0 otherwise. By extending the domain of the *i**-variable with a new value v_{new} , we generate a new set of states

$$S_{new} = \{s[i^* := v_{new}] \mid s \in S\}$$
(2)

We select $s_{new} = s_0[i^* := v_{new}]$.³ For instance, in the example, if we have executed action e in s_{21} , we extend the first variable, since e changes only the value of the first state variable, and generate the set of new states $S_{new} = \{s_{31}, s_{32}\}$,

We then extend the sequence of transitions Tr and of observations Obs, and learn the new transition function γ and the new perception function f. The functions update_trans and update_perc update the transition function γ and the perception function f, respectively, depending on the data available in Tr and Obs. The update functions take into account (i) the current model, (ii) what has been observed in the past, i.e., Tr and Obs, and (iii) what has been just observed, i.e., $\langle s_0, \pi(s_0), s'_0 \rangle$ and $\langle s'_0, \mathbf{x} \rangle$. The update functions can be defined in several different ways, depending on whether we follow a cautious strategy, where changes are made only if there is a certain number of evidences from acting and perceiving the real world, or a more impulsive reaction to what the agent has just observed.

Updating transitions: update_trans decides whether and how to update the transition function. Suppose that, after executing the action a from the state s_0 , the agent perceives \boldsymbol{x} , and suppose that $s'_0 = \operatorname{argmax}_s(f(\boldsymbol{x}, s))$, i.e., the most likely reached state, is different from the state predicted by the agent planning domain, i.e., $s'_0 \neq \gamma(a, s_0)$, then γ may need to be revised to take into account this discrepancy. Since our domain is deterministic (the transition γ must lead to a single state), if the execution of an action leads to an unexpected state, we have only two options: either change γ with the new transition or not. We propose the following transition update function that depends on α : We define update_trans(γ, Tr)(s, a) = s' where s' is one element of the set

$$\left\{ \operatorname*{argmax}_{s' \in S} \left(\alpha \cdot \mathbb{1}_{s' = \gamma(s, a)} + (1 - \alpha) \cdot |\{i \mid Tr_i = \langle s, a, s' \rangle\}| \right) \right\}$$
(3)

where Tr_i is the *i*-th element of Tr, and $\alpha \in [0, 1]$. Notice that, if $\alpha = 1$, we are extremely cautious, we strongly believe in our model of the world, and we never change the transition γ . Conversely, if $\alpha = 0$, we are extremely impulsive, we do not trust our model, and just one evidence makes us to change the model. In the intermediate cases, $\alpha \in (0, 1)$, depending on the value of α , we need more or less evidence to change the planning domain.

Updating the perception function: The update of the perception function is based on the current perception function $f(\boldsymbol{x}, s)$ for $s \in S$ and the set of observations *Obs*. We suppose that the perception function is parametric on $\boldsymbol{\theta} = \langle \theta_1, \dots, \theta_k \rangle$. In Example 1, $\boldsymbol{\theta} = \langle \theta_1, \theta_2 \rangle$ with $\theta_1 = \boldsymbol{\mu}$ and

³When states are represented with state variables, s[i := v] denotes the state obtained by assigning the value v to the *i*-th variable of s and leaving all the other variables unchanged.

 $\theta_2 = \Sigma$, i.e., the mean and the covariance matrix of the normal distribution associated to any state. Given a new observation $\langle \boldsymbol{x}, s \rangle$ and a set of previous observations $Obs(s) = \langle \boldsymbol{x}^{(0)}, \ldots, \boldsymbol{x}^{(k)} \rangle$ about an abstract state $s \in S$, we have to update the parameters $\boldsymbol{\theta}_s$ of the perception function $f(\cdot, s)$ in order to maximize the likelihood of the entire set of observations extended with the new observation. Also in this case the agent can be more or less careful in the revision. This is expressed by a parameter $\beta \in [0, 1]$, where, the higher the value of β the more careful the agent is in the revision. If $f(\boldsymbol{x}, s) = p(\boldsymbol{x}|s, \boldsymbol{\theta}_s)$, we define update_perc(f, Obs)(\boldsymbol{x}, s) as $p(\boldsymbol{x} \mid s, \boldsymbol{\theta}'_s)$) where:

$$\boldsymbol{\theta}_{s}' = \beta \cdot \boldsymbol{\theta}_{s} + (1 - \beta) \cdot \operatorname{argmax}_{\boldsymbol{\theta}''} \mathcal{L}(\boldsymbol{\theta}_{s}'', Obs(s), \boldsymbol{x}, s)$$
(4)

where $\mathcal{L}(\boldsymbol{\theta}, \boldsymbol{x}^{(1)}, \dots, \boldsymbol{x}^{(n)}, s)$ is the likelihood of the parameters $\boldsymbol{\theta}$ for the observations $\boldsymbol{x}^{(1)}, \dots, \boldsymbol{x}^{(n)}$, defined as:

$$\mathcal{L}(\boldsymbol{\theta}, \boldsymbol{x}^{(1)}, \dots, \boldsymbol{x}^{(n)}, s) = \prod_{i=1}^{n} P(\boldsymbol{x}^{(i)} | s, \boldsymbol{\theta})$$
(5)

Intuitively Equation (4) defines the parameters θ'_s of the updated perception function for a state *s* as a convex combination, based on the parameters β , of the parameters of the previous perception function for *s*, i.e., θ_s and the parameters θ'' that maximize the likelihood of the past and current observations about state *s* (equation (5)). An efficient procedure for incremental estimation of the second term of (4), is described in [3]. In case of Multivariate Gaussian distribution, θ_s contains the mean μ_s and covariance matrix Σ_s , and the updates defined in equation (4) can be efficiently computed as follows:

$$\boldsymbol{\mu}'_{s} = \beta \cdot \boldsymbol{\mu}_{s} + (1 - \beta)(\boldsymbol{\mu}_{s} + \Delta \boldsymbol{\mu}_{s})$$
$$\boldsymbol{\Sigma}'_{s} = \beta \cdot \boldsymbol{\Sigma}_{s} + (1 - \beta)(\boldsymbol{\Sigma}_{s} + \Delta \boldsymbol{\Sigma}_{s})$$

where $\Delta \mu_s = \frac{1}{|Obs(s)|} (\boldsymbol{x} - \boldsymbol{\mu}_s)$ and $\Delta \Sigma_s^2 = \frac{1}{|O(s)|} (\boldsymbol{x} - \boldsymbol{\mu}'_s)^2 + \frac{|O(s)|-1}{|O(s)|} (\Delta \boldsymbol{\mu}_s^2 - 2\boldsymbol{\mu}_s \Delta \boldsymbol{\mu}_s) - \frac{1}{|O(s)|} \Sigma_s^2$. Concerning the parameter $\beta \in [0, 1]$, it plays the similar role as α in the case of the revision of the transition function. It balances the update depending on whether the agent is cautious or impulsive about the current perception function, and the new perceptions.

Notice that PAL could implement specific planning strategies to learn the perception function for newly introduced states and states with few observations in *Obs*. This allows the agent to learn new perception functions from experience.

Example 2 Let us now describe how our algorithm works in Example 1 and how the goal is reached by creating new states and changing the model to the one described in Figure 2.

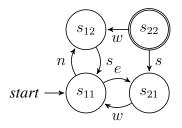
- 1. Suppose that the robot is initially in the position (0.5, 0.5) and that, according to its perception function, it believes to be in s_{11} (notice indeed that $s_{11} = \operatorname{argmax}_{s_{ij}} f((0.5, 0.5), s_{ij})$ when $f((x, y), s_{ij}) = \mathcal{N}((0.5, 0.5), \boldsymbol{\mu} = (i 0.5, j 0.5), \boldsymbol{\Sigma} = \begin{pmatrix} 1 & 0 \\ 0 & 1 \end{pmatrix})$).
- 2. (line 4) According to the planning domain in Figure 1.(a), $Plan(\mathcal{P})$ can generate two plans, the one that reaches the goal passing through s_{21} and the one that passes through s_{12} . Let us suppose that it generates the former, i.e., the plan $\pi(s_{11}) = e$ and $\pi(s_{21}) = n$.
- 3. (line 6-7) Since $\pi(s_{11})$ is defined, we execute the action *e*, which moves the robot of one unit in the east direction, and returns the current position in \mathbf{x} , which will be some value close to $\langle 1.5, 0.5 \rangle$. Notice that we cannot assume that \mathbf{x} is exactly $\langle 1.5, 0.5 \rangle$, since we have to take into consideration that sensors and actuators can be noisy. So suppose that the observed values after the execution of $\pi(s_{11})$ are $\langle 1.51, 0.49 \rangle$. Given the current *f*, the state *s* that maximizes $f(\mathbf{x}, s)$ is s_{21} , therefore $s'_0 = s_{21}$.
- 4. (lines 8,13,14) Suppose that the condition on line 8 is false. We then do not create a new state. We add the transition to the history and we have $Tr = \langle \langle s_{11}, e, s_{21} \rangle \rangle$. Similarly we have $Obs = \langle \langle s_{21}, \langle 1.51, 0.49 \rangle \rangle$.
- 5. (lines 15) We then update the transition function: update_trans does not produce any change, since $s_{21} = \gamma(s_{11}, e)$. Indeed in this case the transition function γ correctly predicts, at the abstract level, the effects of the execution of action e in state s_{11} .
- 6. (line 16) The update of the perception function will slightly move the mean μ , from $\langle 1.5, 0.5 \rangle$ in the direction of the current perception i.e., $\langle 1.51, 0.49 \rangle$ and the Σ will also be updated.
- 7. We then update s'₀ to s₂₁ and go back to (lines 3,4). Since π(s₂₁) = n, we execute the action moving one unit north from s₂₁. But the execution of this action does not have the effect that is expected by the agent, i.e., it does not reach state s₂₂. Indeed, the execution of n starting from the position (1.51, 0.49) would result in hitting the wall, the presence of which was not expected by the agent. Let us suppose that the execution of this action will result in the robot doing nothing, and act(π(s₂₁)) will return the value **x** which is the same as the previous one i.e., **x** = (1.51, 0.49).
- 8. s_{21} is the state that maximizes the observed \mathbf{x} , and we proceed as before, by not generating a new state and appending the new transition to Tr such that $Tr = \langle \langle s_{11}, e, s_{21} \rangle, \langle s_{21}, n, s_{21} \rangle \rangle$ while Obs becomes $\langle \langle s_{21}, \langle 1.51, 0.49 \rangle \rangle, \langle s_{21}, \langle 1.51, 0.49 \rangle \rangle$
- 9. (line 15) The transition function this time gets updated in different ways depending on the value of α . Let's compute the arguments of the argmax of equation (3) with a = n and

 $s = s_{21};$

s'	$\alpha \cdot \mathbb{1}_{s'=\gamma(s_{21},n)} + (1-\alpha) \cdot \{i \mid Tr_i = \langle s_{21}, n, s' \rangle $
s_{11}	$\alpha \cdot 0 + (1 - \alpha) \cdot 0 = 0$
s_{21}	$\alpha \cdot 0 + (1 - \alpha) \cdot 1 = (1 - \alpha)$
s_{12}	$\alpha \cdot 0 + (1 - \alpha) \cdot 0 = \alpha$
s_{22}	$\alpha \cdot 1 + (1 - \alpha) \cdot 0 = 0$

If $\alpha < 1/2$, we are reasonably keen to learn from acting in the real world that the state that maximizes equation (3) is s_{21} and update_trans deletes $\gamma(s_{21}, n) = s_{22}$ and adds $\gamma(s_{21}, n) = s_{21}$, i.e., the agent understands that there is a wall that does not allow the robot to move north from state s_{21} . If instead $\alpha > 1/2$, then the state that maximizes (3) is s_{22} and $\gamma(s_{21}, n) = s_{22}$ will be kept. Notice that after k attempts to execute the actions n in state s_{21} without updating the transition function, in order to change the transition function it is enough to have $\alpha < \frac{k}{1+k}$. So if $\alpha \neq 1$, sooner or later the agent will update γ .

- 10. At this point we go back to $Plan(\mathcal{P})$ which generates the alternative plan that passes through s_{12} , and sends the robot back to state s_{11} and then to state s_{12} , in a similar way to what happened in the case of going through s_{21} .
- 11. At this point the planning domain of the agent is shown below. Notice that the goal is not reachable.



- 12. After having explored all the possibilities without reaching the goal, Plan(P) generates an exploration plan. Suppose that it generates a plan π with π(s₂₁) = e. The observation after the execution of such a π returns x = ⟨x, y⟩ close to ⟨2.5, 0.5⟩. In that position s₂₁ maximises f(x, s), however, suppose that such a value is below the threshold (1 ε) · max p_{init}(·). We therefore have to extend the set of states. If states are represented with two variables, according to equation (1), we will extend the first variable (the one modified by e) introducing a new value, resulting in S_{new} = {s₃₁, s₃₂} (see equation (2)) and we set s_{new} to s₃₁. If instead, we introduce a new (third) boolean variable we get a domain with eight states.
- 13. Tr gets updated by adding the transition $\langle s_{21}, e, s_{31} \rangle$, and Obs by adding the pair $\langle s_{31}, \boldsymbol{x} \rangle$. The update function update_trans may create the new transition $\gamma(s_{21}, e) = s_{31}$ (if α is small

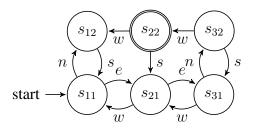


Figure 2: The new planning domain obtained by extending the initial domain of Figure 1, with two new states

enough) and update_perc will initialize the perception function $f(\cdot, s_{31})$ with $p_{init} \sim \mathcal{N}(\boldsymbol{\mu}, \boldsymbol{\Sigma})$ with $\boldsymbol{\mu} = \boldsymbol{x}$, and $\boldsymbol{\Sigma} = \begin{pmatrix} 1 & 0 \\ 0 & 1 \end{pmatrix}$.

- 14. In the next step, since there is no plan from the newly added state s_{31} , $plan(\mathcal{P})$ tries to explore the domain and the transition $\gamma(s_{31}, n)$ and the corresponding f are learned. Since no plan to the goal exists yet, while trying to learn the domain, $plan(\mathcal{P})$ may add the new transitions $\gamma(s_{31}, w) = s_{21}$ and $\gamma(s_{32}, s) = s_{31}$
- 15. In the final step, $plan(\mathcal{P})$ learns the transition $\gamma(s_{32}, w) = s_{22}$, and finally finds the plan to the goal $\pi(s_{32}) = w$. Furthermore, the agent has updated its initial planning domain, obtaining the planning domain shown in Figure 2. Notice that this planning domain is not completely correct, as there are no information about the execution of actions in s_{22} . This is due to the fact that, in this simple example, the agent has planned no actions in s_{22} (since it was the goal) and therefore it has not learned anything about the transitions and the perceptions functions of this node.

A remark is in order. PAL stops when the agent perceives to be in a goal state. However this perception might be erroneous. For instance the agent might perceive to be in s_{22} (the goal) even if it is in a different room close to the goal. Even if the current PAL algorithm stops when the agent perceives to be in a goal state, our framework opens up the possibility for the agent to continue executing further actions to confirm its perception.

In summary, our approach introduces three parameters, each of them representing how the agent trust the three key components of its model: ϵ for states, α for transitions, and β for perception functions. They are conceptually independent. However, there are reasonable criteria to discard certain parameter combinations. For instance, low ϵ , and α and β close to 1 will generate many close and unconnected states. See the Section "Experimental Evaluation" for a thorough analysis of how setting of these parameters influence the whole process.

Measuring the coherence of the model

In order to estimate the quality of the model generated by the PAL algorithm, we should define a method to measure the coherence between an abstract model with perception function and the real world.

We introduce a measure called *divergence*. Intuitively, a low divergence means that if $\gamma(a, s) = s'$, then if the agent perceives to be in s and performs a, then after the execution of a it will perceive to be in the state s'.

We suppose to have a stochastic model of the real execution of actions. Under Markovian hypothesis, every action $a \in A$ can be modeled as a conditional PDF $p_a(\mathbf{x}'|\mathbf{x})$, which expresses the probability of measuring \mathbf{x}' after executing the action a in a state in which the agent perceives \mathbf{x} . It represents the effects of executing the action a in the real world.

To measure the quality of the abstract planning domain, we have to compare p_a with how the action a is modeled in the domain. Suppose that an agent perceives \mathbf{x} , and that the state s maximizes the likelihood of perceiving \mathbf{x} . Suppose that the action a is executed. According to its abstract model, the agent will believe to be in the state $s' = \gamma(a, s)$. After the actual execution of action a, it will perceive \mathbf{x}' with a probability $p_a(\mathbf{x}'|\mathbf{x})$. However, according to the agent's abstract model, the probability of observing \mathbf{x}' after the execution of a is $p(\mathbf{x}'|s')$. The closer the two distributions are, the more coherent the abstract representation is. To estimate how well $p(\mathbf{x}'|s')$ approximates the real distribution $p_a(\mathbf{x}'|\mathbf{x})$, we use the notion of divergence, which is the opposite notion of coherence (the lower the divergence, the higher the coherence), and we formalize it with the KL divergence $KL(p_a(\mathbf{x}'|\mathbf{x})||p(\mathbf{x}'|s'))$, defined as:

$$\int_{\boldsymbol{x}'} p_a(\boldsymbol{x}'|\boldsymbol{x}) \log \left(\frac{p_a(\boldsymbol{x}'|\boldsymbol{x})}{p(\boldsymbol{x}'|s')}\right) \, d\boldsymbol{x}'$$

We can therefore define the divergence measure as

$$\int_{\boldsymbol{x}} \sum_{a \in A} \operatorname{KL}(p_a(\boldsymbol{x}'|\boldsymbol{x})) || p(\boldsymbol{x}'|\gamma(a, s_{\boldsymbol{x}}))) \cdot p_A(\boldsymbol{x}) \, d\boldsymbol{x}$$
(6)

where $s_x = \operatorname{argmax}_{s \in S} f(x, s)$ and $p_A(x)$ is a distribution of all the possible perceptions that can be obtained by the agent following all the possible sequences of actions, i.e.,

$$p_A(\boldsymbol{x}) = \sum_{\langle a_1, \dots, a_n \rangle \in A^+} p_{a_n}(\boldsymbol{x} | \boldsymbol{x}^{(n-1)}) \cdot \prod_{i=1}^{n-1} p_{a_i}(\boldsymbol{x}^{(i)} | \boldsymbol{x}^{(i-1)})$$

where A^+ is the set of finite non empty sequences of actions in A and $\boldsymbol{x}^{(0)}$ is the perception of the agent in the initial state. However, computing (6) analytically is very difficult. We therefore

estimate (6) by random walk sampling method. Starting from an initial observation $\boldsymbol{x}^{(0)}$ we generate N random walks $\mathbf{a}_1, \ldots, \mathbf{a}_N$, with $\mathbf{a}_i = \langle a_{i,1}, \ldots, a_{i,n_i} \rangle$ and sample $\boldsymbol{x}^{(i)}$ from $\prod_{j=1}^{n_i} p_{a_{ij}}(\boldsymbol{x}_j | \boldsymbol{x}_{j-1})$. We approximate (6) with

$$\frac{1}{N} \sum_{k=1}^{N} \sum_{a \in A} \operatorname{KL}(p_a(\boldsymbol{x}' | \boldsymbol{x}^{(k)}) || p(\boldsymbol{x}' | \gamma(a, s^{(k)})))$$
(7)

where $s^{(k)} = \operatorname{argmax}_{s \in S} f(\boldsymbol{x}^{(k)}, s)$ for $1 \leq k \leq n$. In our specific example, since we are working with Gaussian distributions, we have that $p_a(\boldsymbol{x}'|\boldsymbol{x}) = \mathcal{N}(\boldsymbol{\mu} = a(\boldsymbol{x}), \boldsymbol{\Sigma} = \boldsymbol{\Sigma}_a)$, where $a(\boldsymbol{x})$ is some real function that maps \boldsymbol{x} in the expected value $a(\boldsymbol{x})$ after performing the action a, and $\boldsymbol{\Sigma}_a$ is the model of the noise of the sensors/actuators associated to a. For instance, in Example 1

$$e(\langle x, y \rangle) = \begin{cases} \langle x+1, y \rangle & \text{If there are no walls between} \\ & \langle x, y \rangle \text{ ad } \langle x+1, y \rangle \\ \langle x, y \rangle & \text{Otherwise} \end{cases}$$

Furthermore, the KL divergence of Multivariate Gaussians can be computed analytically.

Experimental Evaluation

We propose three experiments. We first run PAL on Example 1 to give a first intuitive idea on how the parameters α,β , and ϵ influence the learning of the model. Successively we run PAL on a larger artificial test case, to give a first experimental evidence how PAL converges to a coherent model. In the final experiment, we verify the scalability of the approach. We let PAL create a modelwith a large number of states (more than 3,000,000) and we measure the time necessary to run each planact-learn loop, including the time to compute the state with maximum likelihood. We implement our approach using a planner based on A^{*} algorithm, with heuristic based on the Euclidean distance from the goal, and we compute an estimation of the maximum likelihood, by using a greedy best first algorithm.

The prototype implementation uses a simple heuristic for the exploration phase, which avoids to repeat the same action and reaching recently visited states. We run the first two experiments with a single state variable, and the third one with three state variables.

In the first experiment, the initial planning domain is shown in Figure 1 and, for different configurations of the parameters α , β , and ϵ in {0.0, 0.5, 1.0}, we run the PAL algorithm 10 times. We measure the average number of states of the final model (|S|), the reduction/improvement of the divergence ("% lrn") and the percentage of achieved goals (%G). The results are reported in table 1

Consider first the effects of the parameter ϵ :

α	β	$\epsilon = 0.0$			$\epsilon = 0.5$			$\epsilon = 1.0$		
		S	%lrn	%G	S	%lrn	%G	S	%lrn	%G
0.0	0.0	21.6	0.49	100	6.0	0.72	70	4.0	-4.71	10
	0.5	24.7	0.50	90	5.9	0.72	80	4.0	-0.41	90
	1.0	20.2	0.54	90	5.9	0.72	70	4.0	0.18	90
0.5	0.0	25.8	0.19	100	5.9	0.66	80	4.0	-11.17	20
	0.5	30.7	0.15	70	5.9	0.69	80	4.0	0.26	80
	1.0	32.9	0.16	70	6.0	0.63	80	4.0	0.07	70
1.0	0.0	25.0	0.15	90	5.9	0.25	50	4.0	0.01	10
	0.5	24.4	0.18	80	5.8	0.24	80	4.0	-1.26	80
	1.0	28.5	0.16	80	6.0	0.27	100	4.0	0.00	90

Table 1: Performance of PAL on Example 1 depending on α , β , and ϵ . Results are averaged on the 10 runs.

- $\epsilon = 1$ prevents the creation of new states. Indeed, in all cases, no new state is created, and, as expected, the learned model is not more coherent than the initial one the percentage of learning "% Irn" ranges from a negative number (-11.7) to very low improvement (0.26). Indeed, without creating new states, PAL never understands that there are new rooms. Because of this lack of coherence, in many cases PAL does not manage to reach the goal within the given timeout (100 steps). The reason why in some cases it manages to reach the goal is simply due to the fact that, when no plan exists according to the model, then a random policy is tried, which in some cases reaches the goal by chance, due to the simple and small domain.
- $\epsilon = 0$ tends to create many new states: $|S| \in [20.2, 32.9]$. In spite of this, when $\alpha = 0$, the learning is much better than when no new states are created ("% Irn" $\in [0.49, 0.54]$) and the goal is often reached. The learning gets worse by increasing α , since we learn many new states that are however scarcely connected to the states in the initial model.
- $\epsilon = 0.5$ represents a balanced situation. The number of new learned states is the right one $(|S| \approx 6)$ for all the values of the other parameters. Moreover, with $\alpha = 0$ we have the best learning of a coherent model ("% $\ln n = 0.72$)), since we allow the update of the transition function by connecting the two new states with the four initial ones. The performance of learning smoothly decreases by increasing α to 0.5, while it becomes low in the case of $\alpha = 1$, due to the fact that the new states are not connected with the old ones.

In the case $\alpha = 0$ and $\alpha = 0.5$, the parameter β , when it is low ($\beta = 0$), tends to decrease the amount of learning towards a coherent model, by producing the two worst results ("% lrn" = -11.17 and -4.71) in the case $\epsilon = 1$. This is because, since we cannot learn new states, with a low β we allow the perception function to move the same old states to different positions, thus creating a rather incoherent model.

In the second set of experiments, we consider a 5×5 building with randomly generated walls completely unknown by the agent. Differently from the previous experiments, we test the capability of PAL to create a planning domain from scratch, while it is trying to achieve 10 randomly generated goals. We initialise the agent with a model containing only two states, i.e., $S = \{s_0, s_{g_0}\}$. The mean μ_{s_0} of the initial state is set to $\langle 0.5, 0.5 \rangle$, the mean of s_{g_0} of the perception function of s_{g_0} is randomly generated. The covariance matrixes Σ_{s_0} and $\Sigma_{s_{g_0}}$ are initialized to $\begin{pmatrix} 0 & 0 \\ 0 & 1 \end{pmatrix}$. The objective of the agent is to reach the goal s_{g_0} , and successively to reach other 9 goals s_{g_1}, \ldots, s_{g_9} , which are also randomly generated. We run this experiment, for every combination of α , β , and ϵ in $\{0.0, 0.5, 1.0\}$. In Figure 3 we report the divergence (in the three plots on the left of the figure) and the number of states that are generated (in the three plots on the right) depending on the time used by PAL to plan, act and learn (the x axis), and depending on the parameters α , β , and ϵ . Notice that the graphs have different scales, since with a uniform scale some of the graphs would not be readable.

If $\epsilon = 1$, PAL cannot add new states to the planning model, and therefore, planning is useless, and the agent adopts a random walk strategy. Furthermore, the divergence is computed only on a single state. The consequence is that α does not have any effect, since with a single state there is no transition to revise. Instead, the value of β has the effect of (dis)allowing the change of the perception function associated to the single state s_0 . If $\beta = 1$, the perception function $f(\mathbf{x}, s_0)$ is not changed and, consequently, the divergence is constant (i.e., it takes its initial value ≈ 5000); with $\beta \neq 1$, instead, the perception function $f(\mathbf{x}, s_0)$ is updated to take into account the observations that the agent accumulates during its random walk, but after short time it converges to a constant value ≈ 13.0 .

If $\epsilon = 0$, PAL tends to generate an eccessive number of states independently from α and β : We get to about 600 states in 800 seconds. In this case PAL learns a domain by decreasing significantly the divergence, which gets below 500 for all the values of α and β . It takes however a long time to complete the tasks, up to 800 seconds, because the model is uselessly accurate.

If $\epsilon = 0.5$, PAL generates a reasonable number of states. For all the values of α and β , the completion of the task requires much less time than the case of $\epsilon = 0$. The best model, i.e., the one closest to our intuition, is the one generated in the case of $\epsilon = 0.5$, $\alpha = 0.5$, and $\beta = 0$. It has indeed 25 states, each one corresponding to the 25 rooms in the building, and with transitions taking into account the walls. In this case, the divergence rapidly decreases to values below 100. Moreover, in all cases in which $\epsilon = 0.5$, we have divergences much lower than in the case $\epsilon = 0$ (please notice the different scale in the two graphs). Finally, we have lower divergences for low values of α ($\alpha = 0$ and 0.5) than in the case of $\alpha = 1$, since, as usual, $\alpha = 1$ does not allow PAL to connect the new states to the old ones.

In the last experiment we test the scalability of the proposed approach. We run PAL on a more complex domain. The goal is to move packs in a target position of a building. The building size is 10×10 rooms, with 5 packs. We represent states with three state variables: two of them encode the rooms, and the third one encodes the number of packs the agent is carring. With proper parameters

 $(\alpha, \beta, \epsilon = 0.5)$ PAL creates a model with about 60,0000 states, corresponding to the intuitive model. However, to further check the scalability, we set the parameters ϵ close to 0 so that PAL introduces a lot of extra states (about $3 \cdot 10^6$). For each size of S, we log the average time PAL takes to execute one iteration of the plan-act-learn loop (lines 4–17 of Algorithm 1). The experiments log reveals a quasi linear dependency between the size of S and the time necessary to run one iteration of the plan-act-learn loop. Notice that the last loop, which process about 3 milion states, takes about 3 minutes. The total time for creating a model with 3 milion states is about 4.5 hours.

Related Work

Our approach shares some similarities with the work on planning by model based reinforcement learning (RL) [19]. In [20, 14], symbolic planning is based on the action language $\mathcal{B}C$ in a hierarchical (deep) reinforcement learning setting. In [16] hierarchical abstract machines impose constraints on reinforcement learning. [17] combines symbolic planning techniques with reinforcement learning allows adaptation to a changing environment. [10] proposes model based planning to learn the planning domain directly from execution traces. All the works mentioned above assume that the set of states and the correspondence between continuous data from perceptions and states are fixed a priori and remains unchanged.

The two closest approaches to our proposal are Causal InfoGAN [12] and LatPlan [2]. Causal InfoGan learns discrete or continuous models from high dimensional sequential observations. Latent (abstract) representation of states, and mapping between states and observations are learned by maximizing the mutual information between the generated observations and the transition in the planning model. This approach fixes a priori the size of the discrete domain model, and performs the learning off line. Differently from our approach their goal is to generate an execution trace in the high dimensional space.

LatPlans takes in input pairs of high dimensional raw data (e.g., images) corresponding to transitions. It takes an offline approach. In a first phase, a State Autoencoder learns a mapping between raw data and abstract states, represented as vectors of binary state variables. In the second phase, LatPlan learns a transition function from the state pairs obtained by applying the mapping learned in the first phase to the training pairs. Planning is finally applied to the learned model. From the one hand, LatPlan has been shown experimentally to work with high dimensional data like images. From the other hand, our approach is online: PAL indeed interleaves learning, planning, and acting phases at run time. This allows PAL to deal with a dynamic environment. Moreover, PAL doesn't fix the state space a priori, while in LatPlan one has to fix the dimension of the state embedding.

A complementary approach is pursued in works that plan directly in a continuous space, e.g., [1, 15, 4]. In this way there is no need of a perception function, since there is no abstract discrete

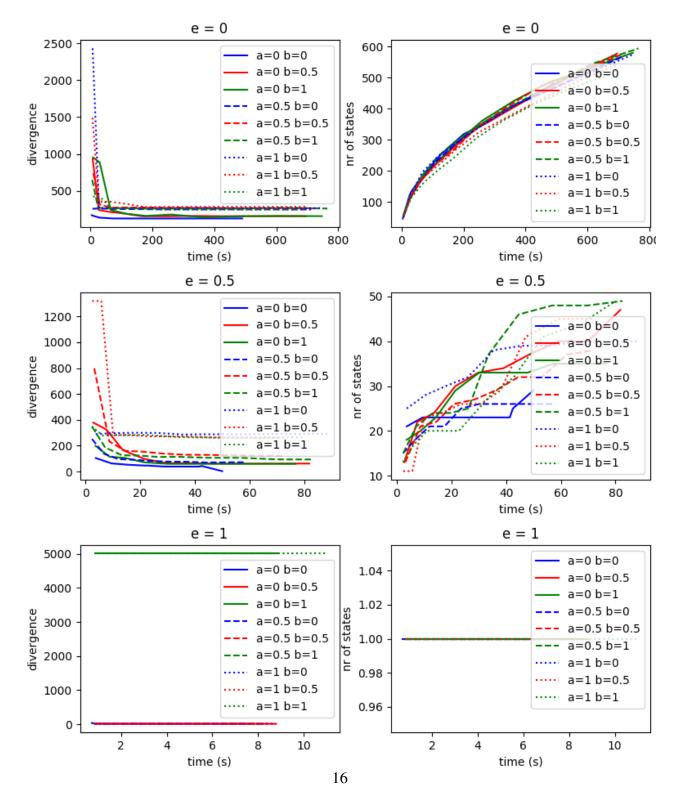


Figure 3: Experiments with 5×5 building. a,b, and e stand for $\alpha,\beta,$ and $\epsilon,$ respectively .

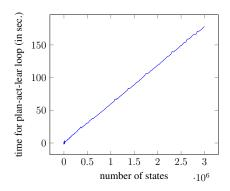


Figure 4: Time for execution of the plan-act-learn loop depending on the size of S.

model of the world. Such approaches are very suited to address some tasks, e.g., moving a robot arm to a desired position or performing some manipulations. However, we believe that, in several situations, it is conceptually appropriate and practically efficient to perform planning in an abstract discrete state space.

Several approaches in robotics (see Sect.7 of [11] for a survey) deal with the problem of planning in and learning the environment in which they operate, and they have to deal with the robot ending up in unknown and unexpected states of the world. Some of them make use of an abstract model of the world. However, none of these works provide a formalization of the mapping and of the learning mechanism as we provide in this paper. Works on domain model acquisition focus on the different problem of learning action schema, see, e.g. [9, 5].

Conclusions and Future Work

We have provided a formal framework for the online construction of an abstract planning domain by learning new states and the mapping between states and continuous perceptions. Our experiments show convergence to coherent models. In the future, we will provide a formal proof of convergence under some specific assumptions (i.e., the convergence of formula (7) to a finite value). We share with several works the intuition that planning at the abstract discrete level might be convenient in some application domains. In the future, we plan to compare our approach with approaches that do planning in a continuous space. In this paper we focus on fully observable deterministic domains. We plan to extend our work to (partial observable) nondeterministic and probabilistic domains, e.g., by learning probability distributions on γ .⁴ Moreover, we plan to integrate in our framework

⁴We assume full observability, since we select only one state with max-likelihood, rather than a set of states after action execution. In the work on Partial Observability in Non-deterministic Domains (POND), and in stochastic domains

a state-of-the-art on-line planner, and to run experiments on more complex and realistic domains. Although much work is required to determine the applicability and scalability of this approach, we believe this work is an important first step in bridging the gap between online planning in a discrete abstract model and perceptions in a continuous changing space.

References

- Pieter Abbeel, Morgan Quigley, and Andrew Y. Ng. Using inaccurate models in reinforcement learning. In *Machine Learning, Proceedings of the Twenty-Third International Conference* (*ICML 2006*), *Pittsburgh, Pennsylvania, USA, June 25-29, 2006*, pages 1–8, 2006.
- [2] Masataro Asai and Alex Fukunaga. Classical planning in deep latent space: Bridging the subsymbolic-symbolic boundary. In *Proceedings of the Thirty-Second AAAI Conference on Artificial Intelligence*, (AAAI-18), pages 6094–6101, 2018.
- [3] Christopher M. Bishop. *Pattern Recognition and Machine Learning (Information Science and Statistics)*. Springer-Verlag, Berlin, Heidelberg, 2006.
- [4] John D. Co-Reyes, Yuxuan Liu, Abhishek Gupta, Benjamin Eysenbach, Pieter Abbeel, and Sergey Levine. Self-consistent trajectory autoencoder: Hierarchical reinforcement learning with trajectory embeddings. In Proceedings of the 35th International Conference on Machine Learning, ICML 2018, Stockholmsmässan, Stockholm, Sweden, July 10-15, 2018, pages 1008– 1017, 2018.
- [5] Stephen Cresswell, Thomas Leo McCluskey, and Margaret Mary West. Acquiring planning domain models using *LOCM*. *Knowledge Eng. Review*, 28(2):195–213, 2013.
- [6] Hector Geffner and Blai Bonet. A Concise Introduction to Models and Methods for Automated Planning. Synthesis Lectures on Artificial Intelligence and Machine Learning. Morgan & Claypool Publishers, 2013.
- [7] Malik Ghallab, Dana S. Nau, and Paolo Traverso. *Automated Planning Theory and Practice*. Elsevier, 2004.
- [8] Malik Ghallab, Dana S. Nau, and Paolo Traverso. *Automated Planning and Acting*. Cambridge University Press, 2016.

⁽POMDP), after action execution, the agent knows to be in a set of states or in a probability distribution of over the set of states, see, e.g., [6].

- [9] Peter Gregory and Stephen Cresswell. Domain model acquisition in the presence of static relations in the LOP system. In *Proceedings of the Twenty-Fifth International Joint Conference* on Artificial Intelligence, IJCAI 2016, New York, NY, USA, 9-15 July 2016, pages 4160–4164, 2016.
- [10] M. Henaff, W. F. Whitney, and Y. LeCun. Model-Based Planning with Discrete and Continuous Actions. *ArXiv e-prints*, 2017.
- [11] Félix Ingrand and Malik Ghallab. Deliberation for autonomous robots: A survey. *Artif. Intell.*, 247:10–44, 2017.
- [12] Hanard Kurutach, Aviv Tamar, Ge Yang, Stuart Russell, and Pieter Abbeel. Learning plannable representations with causal infogan. In *NIPS*, 2018.
- [13] Matteo Leonetti, Luca Iocchi, and Peter Stone. A synthesis of automated planning and reinforcement learning for efficient, robust decision-making. *Artif. Intell.*, 241:103–130, 2016.
- [14] Daoming Lyu, Fangkai Yang, Bo Liu, and Steven Gustafson. SDRL: Interpretable and dataefficient deep reinforcement learning leveraging symbolic planning. In AAAI 2019, 2019. (To appear).
- [15] Volodymyr Mnih, Koray Kavukcuoglu, David Silver, Andrei A. Rusu, Joel Veness, Marc G. Bellemare, Alex Graves, Martin A. Riedmiller, Andreas Fidjeland, Georg Ostrovski, Stig Petersen, Charles Beattie, Amir Sadik, Ioannis Antonoglou, Helen King, Dharshan Kumaran, Daan Wierstra, Shane Legg, and Demis Hassabis. Human-level control through deep reinforcement learning. *Nature*, 518(7540):529–533, 2015.
- [16] Ronald Parr and Stuart J. Russell. Reinforcement learning with hierarchies of machines. In Advances in Neural Information Processing Systems 10, [NIPS Conference, Denver, Colorado, USA, 1997], pages 1043–1049, 1997.
- [17] Malcolm R. K. Ryan. Using abstract models of behaviours to automatically generate reinforcement learning hierarchies. In *Machine Learning, Proceedings of the Nineteenth International Conference (ICML 2002), University of New South Wales, Sydney, Australia, July 8-12, 2002,* pages 522–529, 2002.
- [18] Richard S. Sutton. Integrated architectures for learning, planning, and reacting based on approximating dynamic programming. In *Machine Learning, Proceedings of the Seventh International Conference on Machine Learning, Austin, Texas, USA, June 21-23, 1990*, pages 216–224, 1990.

- [19] Richard S. Sutton and Andrew G. Barto. *Reinforcement learning an introduction*. Adaptive computation and machine learning. MIT Press, 1998.
- [20] Fangkai Yang, Daoming Lyu, Bo Liu, and Steven Gustafson. PEORL: integrating symbolic planning and hierarchical reinforcement learning for robust decision-making. In *Proceedings* of the Twenty-Seventh International Joint Conference on Artificial Intelligence, IJCAI 2018, July 13-19, 2018, Stockholm, Sweden., pages 4860–4866, 2018.

Acknowledgments

We thank the anonymous reviewers of a previous submission. Their comments allowed us to significantly improve our paper.