Advantages of the multinucleon transfer reactions based on ²³⁸U target for producing neutron-rich isotopes around N = 126

Long Zhu^{a,*}, Cheng Li^b, Jun Su^a, Chen-Chen Guo^a, Wei Hua^a

^aSino-French Institute of Nuclear Engineering and Technology, Sun Yat-sen University, Zhuhai 519082, China ^bBeijing Radiation Center, Beijing 100875, China

Abstract

AbstractThe mechanism of multinucleon transfer (MNT) reactions for producing neutron-rich heavy nuclei around N = 126 is investigated dynamics(IQMD) model. The effects of mass asymmetry relaxation, N/Z equilibration, and shell closures on production cross sections0 (IQMD) model. The effects of mass asymmetry relaxation, N/Z equilibration, and shell closures on production cross sections investigated. For the first time, the advantages for producing neutron-rich heavy nuclei around N = 126 in the future.Keywords: Multinucleon transfer reactions; ²³⁸U target. We propose the MNT reactions with ²³⁸U target for producing unknown neutron-rich heavy nuclei (NRHN) around N = 126 in the future.Neutron-rich heavy nuclei (NRHN) around N = 126 are for only interesting in nuclear structure, but also contribute significantly to understanding the mechanism of heavy elements synthesis in r-process. As a consequence, much effort has been primers. Further as explained by enhanced neck evolution [15]. Nevertial equipments. The MNT reactions with ²³⁶U to lighter structure effects on nucleon flow were observed. Also, the orducing nxBRIN around N = 126 in incerent years[16]. Never al [14]. The structure effects on nucleon flow were observed. Also, it is desirable to investigate the MYT reactions around Coulomb barrier was found bott the reaction combinations for producting nreacent section is noticed in multiple regimental equipments. Further was explained by enhanced neck evolution [15]. Nevertheless, the systematic study on the advantages of producting nreacent speriments. Further 10% the section (INT) process in comparison to the approach of producting nreacent speriments. Further the section investigate the MYT reactions around Coulomb barrier was found bott the reaction (INS) model and isospin-dependent quantices of producting nreace

shell closures N = 82 and N = 126, the enhancement of yield in transtarget region was noticed in the reaction 160 Gd + 186 W. The behavior that the nucleons are transferred from the lighter partner to the heavy one is called inverse quasifission (QF) process, which could be one candidate for producing NRHN around N = 126. In Refs. [5, 11–13], it was found that due to N/Z equilibration, the projectiles with large neutron excesses show great advantage of production cross sections of neutronenriched transtarget nuclei. For radioactive beams, although the neutron excesses are large, the beam intensities are usually

combination with the GEMINI code [5, 12, 16, 17] and QMD type models [18-22] have been developed and successfully used in investigation of nuclear reactions around Coulomb barrier, including multinucleon transfer reactions. Two approaches show different points of view on multinucleon transfer process. We expect that the reactions with ²³⁸U target would show great advantages for producing NRHN around N = 126 based on three conjectures. (i) The mass asymmetry relaxation would promote the nucleons transferring from ²³⁸U to light partners; (ii) The neutron closed shell N = 126 could attract the neutrons flow from ²³⁸U to light partners; (iii) The ²³⁸U shows large value of N/Z ratio and could enhance the neutron-richness of projectile-like products. Also, with consideration of direct

^{*}zhulong@mail.sysu.edu.cn

Preprint submitted to Elsevier

kinematics, the reactions with heavier target 238 U could be easier performed, although the inverse kinematics reactions, such as 238 U + 110 Pd, had been performed experimentally [14].

The article is organized as follows. In Sec. 2, we briefly describe the theoretical models. The results and discussion are presented in Sec. 3. Finally, we summarize the main results in Sec. 4.

2. Models

The DNS+GEMINI model was improved by consideration of deformation degree of freedom and the temperature dependence of shell correction [9, 16]. In order to decrease the number of collective parameters, one unified dynamical deformation β_2 is used instead of two independent $\delta\beta_2^1$ and $\delta\beta_2^2$. $C_1\delta\beta_2^1 = C_2\delta\beta_2^2$; $\delta\beta_2^1 + \delta\beta_2^2 = 2\beta_2$ [8]. $\beta_2^1 = \beta_2^p + \delta\beta_2^1$ and $\beta_2^2 = \beta_2^t + \delta\beta_2^2$ are quadrupole deformation parameters of projectile-like fragments (PLF) and TLF, respectively. β_2^p and β_2^t are static deformation parameters of projectile and target, respectively, which are taken from Ref. [23]. $C_{1,2}$ are the LDM stiffness parameters of the fragments, the description of which can be seen in Ref. [24].

The master equation can be written as

$$\frac{dP(Z_1, N_1, \beta_2, t)}{dt} = \sum_{Z'_1} W_{Z_1, N_1, \beta_2; Z'_1, N_1, \beta_2}(t) [d_{Z_1, N_1, \beta_2} P(Z'_1, N_1, \beta_2, t)
- d_{Z'_1, N_1, \beta_2} P(Z_1, N_1, \beta_2, t)]
+ \sum_{N'_1} W_{Z_1, N_1, \beta_2; Z_1, N'_1, \beta_2}(t) [d_{Z_1, N_1, \beta_2} P(Z_1, N'_1, \beta_2, t)$$
(1)
- d_{Z_1, N'_1, \beta_2} P(Z_1, N_1, \beta_2, t)]
+ \sum_{\beta'_2} W_{Z_1, N_1, \beta_2; Z_1, N_1, \beta'_2}(t) [d_{Z_1, N_1, \beta_2} P(Z_1, N_1, \beta'_2, t)
- d_{Z_1, N_1, \beta'_2} P(Z_1, N_1, \beta_2, t)],

where $P(Z_1, N_1, \beta_2, t)$ is the distribution probability for the fragment 1 with proton number Z_1 and neutron number N_1 at time t. $P(Z_1, N_1, \beta_2, t)$ is actually equivalent to $P(\eta_Z, \eta_A, \beta_2, t)$. η_Z and η_A are charge and mass asymmetries, respectively. Z_1 , N_1 , and β_2 in the master equation are collective variables. β_2 influences the potential energy surface, and then affects the distribution probabilities of Z_1 and N_1 . $W_{Z_1,N_1,\beta_2;Z'_1,N_1,\beta_2}$ denotes the mean transition probability from the channel (Z_1, N_1, β_2) to (Z'_1, N_1, β_2) β_2), which is similar to N_1 and β_2 . d_{Z_1,N_1,β_2} is the microscopic dimension (the number of channels) corresponding to the macroscopic state (Z_1, N_1, β_2) [25]. For the degrees of freedom of charge and neutron number, the sum is taken over all possible proton and neutron numbers that fragment 1 may take, but only one nucleon transfer is considered in the model $(Z'_1 = Z_1 \pm 1;$ $N'_1 = N_1 \pm 1$). For the β_2 , we take the range of -0.5 to 0.5. The evolution step length is 0.01. $\beta'_2 = \beta_2 \pm 0.01$. The transition probability is related to the local excitation energy [16, 26].

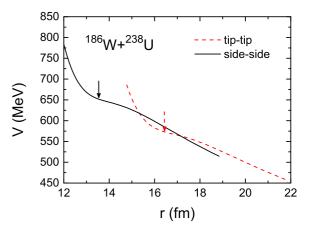


Figure 1: (Color online.) Interaction potentials in entrance channel for the reaction $^{186}W + ^{238}U$ with different collision orientations. The arrows show the contact positions in entrance channel.

The potential energy surface (PES) is defined as

$$U(Z_1, N_1, \beta_2, R_{\text{cont}}) = \Delta(Z_1, N_1) + \Delta(Z_2, N_2) + V_{\text{cont}}(Z_1, N_1, \beta_2, R_{\text{cont}}).$$
(2)

Here, $\Delta(Z_i, N_i)$ (*i* = 1, 2) is mass excess of the fragment *i*, including the paring and shell corrections as shown in Ref. [9].

The effective nucleus-nucleus interaction potential $V_{\text{cont}}(Z_1, N_1, \beta_2, R_{\text{cont}})$ between fragments 1 and 2 can be written as

$$V_{\text{cont}}(Z_1, N_1, \beta_2, R_{\text{cont}}) = V_{\text{N}}(Z_1, N_1, \beta_2, R_{\text{cont}}) + V_{\text{C}}(Z_1, N_1, \beta_2, R_{\text{cont}}) + \frac{1}{2}C_1(\beta_2^1 - \beta_2^p)^2 + \frac{1}{2}C_2(\beta_2^2 - \beta_2^t)^2.$$
⁽³⁾

Here, for the reactions with no potential pockets, the position where the nucleon transfer process takes place can be obtained with the equation: $R_{\text{cont}} = R_1(1 + \beta_2^1 Y_{20}(\theta_1)) + R_2(1 + \beta_2^2 Y_{20}(\theta_2)) +$ 0.7 fm. Here, $R_{1,2} = 1.16A_{1,2}^{1/3}$. $\theta_1 = \theta_2 = 0$. The detailed description of nuclear potential and Coulomb potential can be seen in Refs. [9, 27, 28]. Figure 1 shows the interaction potentials in entrance channel in the reaction $^{186}W + ^{238}U$ with different collision orientations. The arrows show the contact positions. It is shown that the contact positions are near the relatively flat parts of interaction potential curves. For side-side orientation, the entrance channel interaction potential is very high, which results in very short interaction time. Therefore, the production yields of the primary exotic nuclei will be lower than those in tip-tip collisions. For the reaction with incident energy around the Coulomb barrier, due to strong repulsive force, it is usually hard to form a DNS in side-side collision orientation. Usually, the PES is calculated in tip-tip orientation. In our code, the deformation degree of freedom is included self-consistently.

The local excitation energy of the DNS is determined by

$$E_{\text{DNS}}^{*}(Z_{1}, N_{1}, \beta_{2}, J, t) = E_{\text{diss}}(J, t) - [U(Z_{1}, N_{1}, \beta_{2}, R_{\text{cont}}) - U(Z_{p}, N_{p}, \beta_{2}, R_{\text{cont}})].$$
(4)

Here,

$$E_{\text{diss}}(J,t) = E_{\text{c.m.}} - V_{\text{cont}}(Z_{\text{p}}, N_{\text{p}}, \beta_2, R_{\text{cont}}) - \frac{(J'(t)\hbar)^2}{2\zeta_{\text{rel}}} - E_{\text{rad}}(J,t),$$
(5)

where, $J'(t) (= J_{st} + (J - J_{st})e^{-t/\tau_J})$ is the relative angular momentum at time t. J is initial entrance angular momentum. $J_{st} = \frac{\zeta_{rel}}{\zeta_{tot}}J$. ζ_{rel} and ζ_{tot} are the relative and total moments of inertia, respectively. $\tau_J = 12 \times 10^{-22}$ s. $E_{rad}(J,t) =$ $[E_{c.m.} - V_{cont}(Z_p, N_p, \beta_2, R_{cont}) - \frac{(J\hbar)^2}{2\zeta_{rel}}]e^{-t/\tau_R}$. $\tau_R (= 2 \times 10^{-22} \text{ s})$ is the characteristic relaxation time of radial energy.

The production cross sections of the primary products in transfer reactions can be calculated as follows:

$$\sigma_{\rm pr}(Z_1, N_1) = \frac{\pi\hbar^2}{2\mu E_{\rm c.m.}} \sum_{J=0}^{J_{\rm max}} (2J+1) [T_{\rm cap} \sum_{\beta_2} P(Z_1, N_1, \beta_2, \tau_{\rm int})].$$
(6)

Here, the second sum is taken over all possible β_2 that may take. The interaction time τ_{int} , which is strongly affected by entrance angular momentum, is calculated with the method shown in Refs. [29, 30, 9]. T_{cap} is the capture probability. Usually, capture probability depends on the entrance angular momentum [31, 32]. Because there are no potential pockets for the reactions in this work (there are no ordinary barriers: the potential energies of these nuclei are everywhere repulsive) and the incident energies are above the interaction potentials at the contact configurations for different entrance angular momentum, the T_{cap} is estimated as 1 [33].

The statistical model GEMINI [34] is used to treat the sequential statistical evaporation of excited fragments. Assuming the situation of thermal equilibrium, the sharing of the excitation energy between the primary fragments is assumed to be proportional to their masses. Subsequent de-excitation cascades of the excited fragments via emission of light particles (neutron, proton, and α) and γ rays competing with the fission process are taken into account, which lead to the final mass distribution of the reaction products. The excitation energy of system depends on the entrance angular momentum. Therefore, the de-excitation of fragments in different angular momentums is taken into account.

In the IQMD model, the effective interaction potential energy is written as the sum of Coulomb interaction potential energy U_{Coul} and the nuclear interaction potential energy $U_{loc} = \int V_{loc}(\mathbf{r}) d\mathbf{r}$. V_{loc} is potential energy density that is obtained from the effective Skyrme interaction

$$V_{loc} = \frac{\alpha}{2} \frac{\rho^2}{\rho_0} + \frac{\beta}{\gamma + 1} \frac{\rho^{\gamma + 1}}{\rho_0^{\gamma}} + \frac{g_{sur}}{2\rho_0} (\nabla \rho)^2 + g_\tau \frac{\rho^{\eta + 1}}{\rho_0^{\eta}} + \frac{C_s}{2\rho_0} [\rho^2 - k_s (\nabla \rho)^2] \delta^2.$$
(7)

Here, δ is the isospin asymmetry. The parameters are shown in Table 1. The density distribution in the coordinate space is given by

$$\rho(r,t) = \sum_{i} \frac{1}{(2\pi L)^{3/2}} \exp[-\frac{(\mathbf{r} - \mathbf{r}_{i}(t))^{2}}{2L}],$$
(8)

Table 1: The parameter sets in Eq. (7)

α	β		g _{sur}					
MeV	MeV		$MeVfm^2$	MeV		MeV	fm^2	fm^{-3}
-207	138	7/6	16.5	13	5/3	34	0.08	0.165

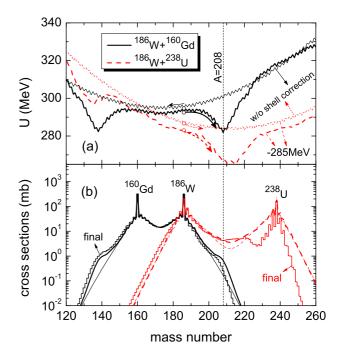


Figure 2: (Color online.) (a) Potential energies as a function of mass number for the reactions $^{186}W + ^{160}Gd$ and $^{186}W + ^{238}U$. The thick and thin lines denote the PES with and without shell correction, respectively. (b) Calculated mass distributions based on the DNS+GEMINI model in the reactions $^{186}W + ^{160}Gd$ and $^{186}W + ^{238}U$ at $E_{c.m.} = 475$ and 660 MeV, respectively. The thick and thin lines denote mass distributions of primary fragments with and without shell correction, respectively. The solid histograms denote the mass distributions of final fragments with shell correction.

where, $L = (0.09A^{1/3} + 0.88)^2 \text{ fm}^2$ is the square of the Gaussian wave pocket width.

3. Results and discussion

The nucleon transfer process could be explained on the basis of PES. In Fig. 2(a), the potential energy at the contact configuration is shown as a function of mass number for the reaction $^{186}W + ^{160}Gd$. Due to shell closures of N = 126, N = 82, and Z = 82, one deep pocket can be seen around the configuration of $^{208}Pb + ^{138}Ba$. Due to attraction of this deep pocket, the inverse QF process is strongly promoted. The potential energy without shell correction is also shown in the reaction $^{186}W + ^{160}Gd$. It can be seen that the minimum potential energy locates at the symmetry configuration, which means mass asymmetry relaxation could influence the nucleon flow from heavy fragment to lighter one in MNT process. We also show the po-

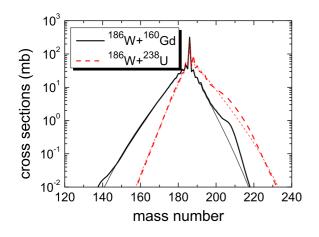


Figure 3: (Color online.) The yields of primary fragments without contribution of TLF. The thick and thin lines denote the results of with and without shell correction, respectively.

tential energies as a function of mass number in the reaction $^{186}W + ^{238}U$. In order to conveniently compare with the reaction $^{186}W + ^{160}Gd$, the curves of the potential energies in the reaction $^{186}W + ^{238}U$ are moved down by 285 MeV. One can see that both mass asymmetry relaxation and shell effects could enhance the probability of nucleons transferring from ^{238}U to ^{186}W . Therefore, we expect that the production cross sections of transprojectile nuclei would be strongly enhanced in MNT reactions with ^{238}U target.

The mass distributions of primary fragments calculated within DNS+GEMINI model in the reaction $^{186}W + ^{160}Gd$ can be seen in Fig. 2(b). Due to shell effects, one pronounced shoulder around A = 208 is noticed. The same behavior was shown in Ref. [8]. After cooling process, the shoulder is still clear, only moves to smaller mass position. We also show the results based on ²³⁸U target for comparison. As we expected, the cross sections for producing transprojectile nuclei are much higher than those in the reaction $^{186}W + ^{160}Gd$. In transprojectile region, for the curve without shell correction in the reaction ¹⁸⁶W + ²³⁸U is still higher than that with shell enhancement in the reaction ${}^{186}W + {}^{160}Gd$. However, we cannot conclude that the mass asymmetry relaxation plays an significant role in nucleon flow so far. Actually, each mass distribution in Fig. 2(b) contains TLF and PLF contributions. In the reaction $^{186}W + ^{160}Gd$, the contribution in transprojectile region from TLF is very low. However, for the reaction ${}^{186}W + {}^{238}U$, because of mass asymmetry relaxation the yield of TLF around A = 210 is almost half of the total.

Experimentally, it is difficult to detect and separate TLF in MNT reactions with present equipments. In order to clarify the mass asymmetry relaxation effect in MNT reactions, we remove the yield contribution of TLF and show in Fig. 3. Clearly, the reaction $^{186}W + ^{238}U$ still shows larger cross sections in transprojectile region. Therefore, mass asymmetry relaxation significantly influences the nucleon flow in multinucleon transfer process. Also, the results of without shell correction are

shown. The same behavior is notice as shown in Fig. 2(b).

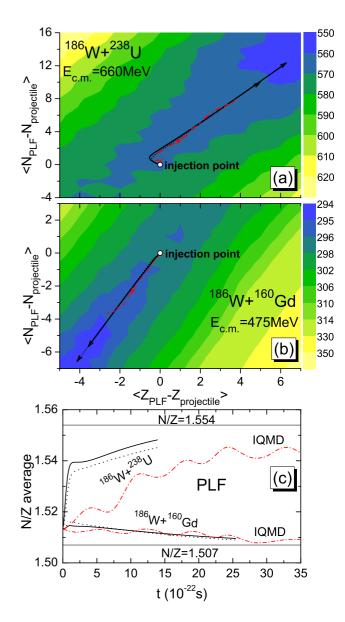


Figure 4: (Color online.) Contour plots of the PES (in MeV) with the drift trajectories of the first moments of PLF distributions in a $\langle Z_{PLF} - Z_{projectile} \rangle$, $\langle N_{PLF} - N_{projectile} \rangle$ plane for the reactions $^{186}W + ^{238}U$ (a) and $^{186}W + ^{160}Gd$ (b). (c) Calculated average N/Z values of PLF as a function of relaxation time; For the IQMD model calculation, the relaxation process is initiated at contact configuration, which are about 90 fm/c and 100 fm/c for the reactions $^{186}W + ^{238}U$ and $^{186}W + ^{160}Gd$, respectively; The N/Z values of compound systems are also shown with two horizontal lines. The dotted and dash-dotted lines denote the results of the DNS model without shell corrections and the IQMD model, respectively. The calculations are in head-on collisions (J = 0).

In Fig. 4(a), we show the contour of PES with evolution trajectory of the first moments of PLF distributions in a $\langle Z_{PLF} - Z_{projectile} \rangle$, $\langle N_{PLF} - N_{projectile} \rangle$ plane for the reaction ¹⁸⁶W + ²³⁸U. The solid line denotes the result of the DNS model calculation. The tendency to minimize the potential energy is recognized. It can be seen that the target tends to lose nucleons to the projectile. However, the average neutron and proton numbers of PLF decreases along the trajectory in the reaction ¹⁸⁶W

+ ¹⁶⁰Gd, although shell effects promote the transferring of nucleons from target to projectile, as shown in Fig. 4(b). The trajectories of the DNS model calculations without shell correction are also shown for both reactions with dotted lines. It can be seen the shell effects enhance the probability of transferring nucleons from target to projectile. However, mass asymmetry relaxation shows stronger effects on nucleon flow than the shell closures. For comparison, the trajectories of the IOMD model calculations are also shown in both reactions. For head-on collisions in IQMD model, the separation plane at a given time t is defined at the position where the isocontours of projectile and target densities cross [35]. No structure effect is considered in present IQMD model calculation. Nevertheless, the behavior of mass asymmetry relaxation also can be seen. The yields of transprojectile nuclei would be enhanced in ${}^{186}W + {}^{238}U$ reaction. The dynamical simulations confirm the importance of mass asymmetry relaxation process in multinucleon transfer process.

As stated above, due to strong influence of mass asymmetry relaxation, large yields of transprojectile nuclei can be seen in the reaction ${}^{186}W + {}^{238}U$. For producing neutron-rich nuclei, one may wonder whether the neutron richness of PLF is high. To clarify this, we show the average N/Z ratios of PLF in both reactions as a function of interaction time within the frameworks of the DNS model and the IQMD model in Fig. 4(c). For the reaction ${}^{186}W + {}^{238}U$, the calculated average value of N/Z ratio in the DNS model first increases quickly to the value of about 1.54, and then gently increases to 1.55, which is close to the N/Z ratio of the compound system. It was found that the N/Z equilibration occurs at the first stage of heavy ion collisions [36, 37]. The DNS calculation approves the behavior of fast equilibration of N/Z in heavy ion collisions, which is governed by gradient of PES. Also, it can be seen that shell effects significantly enhance the average N/Z ratio of PLF in the reaction ${}^{186}W + {}^{238}U$, which is because of the shell closure N = 126. Unlike strong increase of average N/Z value of PLF within short relaxation time in the DNS model calculation, the N/Z equilibration process evolves gradually in the IQMD model simulations. The fluctuation is mainly due to preequilibrium dipole oscillations [38], which actually is supposed as the cause of N/Z equilibration based on microscopic framework [39]. On the other hand, due to charge equilibration, 238 U (N/Z = 1.587) enhances the neutron richness of PLF. For the reaction ${}^{186}W + {}^{160}Gd$, the N/Z values of ${}^{160}Gd$ and ${}^{186}W$ are very close, which results in the almost flat variation of average N/Z ratio with the interaction time in both the DNS and IQMD models calculations. Here, we would like to emphasize that in the IQMD model calculations, the relaxation processes are initiated at the contact configurations, which are 90 fm/c and 100 fm/c for the reactions ${}^{186}W + {}^{238}U$ and ${}^{186}W + {}^{160}Gd$, respectively, after the beginning of simulations.

In Fig. 5, we show the calculated production cross sections of Ta, W, Re, and Os isotopes in the reactions 176 Yb + 238 U, 176 Yb + 170 Er, 186 W + 238 U, 186 W + 160 Gd, 192 Os + 238 U, 192 Os + 154 Sm, 198 Pt + 238 U, and 198 Pt + 136 Xe within the framework of the DNS+GEMINI model. As we expected, the reactions based on the 238 U target show great advantages of cross sections for

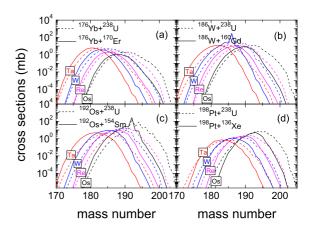


Figure 5: (Color online.) Calculated production cross sections of Ta, W, Re, and Os isotopes in the reactions based on 176 Yb (a), 186 W (b), 192 Os (c), and 198 Pt (d) projectiles in the DNS+GEMINI model.

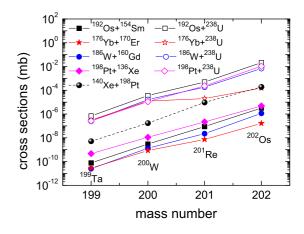


Figure 6: (Color online.) Calculated production cross sections of ²⁰²Os, ²⁰¹Re, ²⁰⁰W, and ¹⁹⁹Ta in the DNS+GEMINI model.

producing neutron-rich nuclei. We extract the production cross sections of nuclei with the neutron closed shell N = 126 and show in Fig. 6. For producing ²⁰²Os, ²⁰¹Re, ²⁰⁰W, and ¹⁹⁹Ta, it can be seen that the production cross sections in the reactions based on the ²³⁸U target are almost 2 to 4 orders of magnitude larger than other reactions. We also show the calculated cross sections in the radioactive beam ¹⁴⁰Xe induced reaction ¹⁴⁰Xe + ¹⁹⁸Pt at $E_{c.m.}$ = 446.8 MeV. Although N/Z value of ¹⁴⁰Xe is close to that of ²³⁸U, the production cross sections of isotopes 202 Os, 201 Re, 200 W, and 199 Ta are much lower than those in most of the reactions based on ²³⁸U target, except that the reaction 176 Yb + 238 U only shows comparable cross section with the reaction 140 Xe + 198 Pt for producing 202 Os. This is because for producing ²⁰²Os only 2 protons transferring is needed in the reaction ${}^{140}Xe + {}^{198}Pt$, while 6 protons need to be transferred from target to the projectile in the system 176 Yb + 238 U.

4. Summary

For successfully obtaining the new neutron-rich isotopes around N = 126, the MNT reactions based on ²³⁸U are investigated and compared with several promising reactions within the frameworks of the DNS (semi-classical approach) and IQMD (microscopic dynamical approach) models. The comparisons of DNS and IQMD models for descriptions of mass asymmetry relaxation and N/Z equilibration are given for the first time. Three conjectures about reactions with ²³⁸U are testified. (i) The mass asymmetry relaxation plays an significant role on transferring nucleons from ²³⁸U to light partners; (ii) The neutron closed shell N = 126 could attract the neutrons flow from 238 U to light partners; (iii) The 238 U shows large value of N/Zratio and enhances the neutron-richness of projectile-like products. For the first time, the advantages for producing NRHN around N = 126 in the MNT reactions with $^{2\overline{3}8}$ U are found and the MNT reactions with ²³⁸U target are proposed for producing unknown NRHN around N = 126 in consideration of direct kinematics.

Acknowledgments This work was supported by the National Natural Science Foundation of China under Grants No. 11605296; the Natural Science Foundation of Guangdong Province, China (Grant No. 2016A030310208); the National Natural Science Foundation of China under Grants No. 11805015, No. 11875328, No. 11605270, and No. 11805289.

References

References

- [1] L. Corradi, G. Pollarolo, S. Szilner, J. Phys. G: Nucl. Part. Phys. **36** (2009) 113101.
- [2] V. Zagrebaev, W. Greiner, Phys. Rev. Lett. 101 (2008) 122701.
- [3] J.S. Barrett, W. Loveland, R. Yanez, S. Zhu, A.D. Ayangeakaa, M.P. Carpenter, J.P. Greene, R.V.F. Janssens, T. Lauritsen, E.A. McCutchan, A.A. Sonzogni, C.J. Chiara, J.L. Harker, W.B. Walters, Phys. Rev. C 91 (2015) 064615.
- [4] E.M. Kozulin, E. Vardaci, G.N. Knyazheva, A.A. Bogachev, S.N. Dmitriev, I.M. Itkis, M.G. Itkis, A.G. Knyazev, T.A. Loktev, K.V. Novikov, E.A. Razinkov, O.V. Rudakov, S.V. Smirnov, W. Trzaska, V.I. Zagrebaev, Phys. Rev. C 86 (2012) 044611.
- [5] L. Zhu, J. Su, W.J. Xie, F.S. Zhang, Phys. Lett. B 767 (2017) 437.
- [6] Y.X. Watanabe, Y.H. Kim, S.C. Jeong, Y. Hirayama, N. Imai, H. Ishiyama, H.S. Jung, H. Miyatake, S. Choi, J.S. Song, E. Clement, G. de France, A. Navin, M. Rejmund, C. Schmitt, G. Pollarolo, L. Corradi, E. Fioretto, D. Montanari, M. Niikura, D. Suzuki, H. Nishibata, J. Takatsu, Phys. Rev. Lett. **115** (2015) 172503.
- [7] C. Li, P. Wen, J. Li, G. Zhang, B. Li, X. Xu, Z. Liu, S. Zhu, F.S. Zhang, Phys. Lett. B 776 (2018) 278.
- [8] V. Zagrebaev, W. Greiner, J. Phys. G: Nucl. Part. Phys. 34 (2007) 2265.
- [9] L. Zhu, P.W. Wen, C.J. Lin, X.J. Bao, J. Su, C. Li, C.C. Guo, Phys. Rev. C 97 (2018) 044614.
- [10] E.M. Kozulin, V.I. Zagrebaev, G.N. Knyazheva, I.M. Itkis, K.V. Novikov, M.G. Itkis, S.N. Dmitriev, I.M. Harca, A.E. Bondarchenko, A.V. Karpov, V.V. Saiko, E. Vardaci, Phys. Rev. C 96 (2017) 064621.
- [11] Y. Iwata, T. Otsuka, J.A. Maruhn, N. Itagaki, Phys. Rev. Lett. 104 (2010) 252501.
- [12] L. Zhu, F.S. Zhang, P.W. Wen, J. Su, W.J. Xie, Phys. Rev. C 96 (2017) 024606.
- [13] G.G. Adamian, N.V. Antonenko, D. Lacroix, Phys. Rev. C 82 (2010) 064611.
- [14] W. Mayer, G. Beier, J. Friese, W. Henning, P. Kienle, H.J. Körner, W.A. Mayer, L. Müller, G. Rosner, W. Wagner, Phys. Lett. B 152 (1985) 162.
- [15] K. Sekizawa, Phys. Rev. C 96 (2017) 041601.

- [16] L. Zhu, J. Su, P.W. Wen, C.C. Guo, C. Li, Phys. Rev. C 98 (2018) 034609.
- [17] P.W. Wen, C. Li, L. Zhu, C.J. Lin, F.S. Zhang, J. Phys. G: Nucl. Part. Phys. 44 (2017) 115101.
- [18] L. Zhu, J. Su, W.J. Xie, F.S. Zhang, Nucl. Phys. A, 915 (2013) 90.
- [19] K. Zhao, Z. Li, Y. Zhang, N. Wang, Q. Li, C. Shen, Y. Wang, X. Wu, Phys. Rev. C 94 (2016) 024601.
- [20] N. Wang, L. Guo, Phys. Lett. B 760 (2016) 236.
- [21] Z.Q. Feng, F.S. Zhang, G.M. Jin, X. Huang, Nucl. Phys. A 750 (2005) 232.
- [22] C. Li, F. Zhang, J. Li, L. Zhu, J. Tian, N. Wang, F.S. Zhang, Phys. Rev. C 93 (2016) 014618.
- [23] P. Möller, J.R. Nix, W.D. Myers, W.J. Swiatecki, At. Data Nucl. Data Tables 59 (1995) 185.
- [24] W.D. Myers, W.J. Swiatecki, Nucl. Phys. 81 (1966) 1.
- [25] W. Nörenberg, Z. Phys. A 274, 241-250 (1975).
- [26] S. Ayik, B. Schürmann, W. Nörenberg, Z. Phys. A 277 (1976) 299-310.
- [27] X.J. Bao, S.Q. Guo, H.F. Zhang, J.Q. Li, Phys. Rev. C 97 (2018) 024617.
- [28] C.Y. Wong, Phys. Rev. Lett. 31 (1973) 766.
- [29] J.Q. Li, G. Wolschin, Phys. Rev. C 27 (1983) 590.
- [30] G. Wolschin, W. Nörenberg, Z. Phys. A 284 (1978) 209-216.
- [31] G.G. Adamian, N.V. Antonenko, V.V. Sargsyan, W. Scheid, Phys. Rev. C 81 (2010) 024604.
- [32] G. Mandaglio, A. Anastasi, F. Curciarello, G. Fazio, G. Giardina, Phys. Rev. C 98 (2018) 044616.
- [33] Yu.E. Penionzhkevich, G.G. Adamian, N.V. Antonenko, Phys. Lett. B 621 (2005) 119-125.
- [34] R.J. Charity et al., Nucl. Phys. A 483 (1988) 371.
- [35] K. Washiyama, D. Lacroix, Phys. Rev. C 78 (2008) 024610.
- [36] B. Gatty, D. Guerreau, M. Lefort, J. Pouthas, X. Tarrago *et al.*, Z. Phys. A 273 (1975) 65.
- [37] H. Hofmann, C. Grégoire, R. Lucas, C. Ngô, Z. Phys. A 293 (1979) 229.
- [38] H.L. Wu, W.D. Tian, Y.G. Ma, X.Z Cai, J.G. Chen, D.Q. Fang, W. Guo, H.W. Wang, Phys. Rev. C 81 (2010) 047602.
- [39] P. Bonche, N. Ngô, Phys. Lett. B 105 (1981) 17.