To appear in the International Journal of Computational Fluid Dynamics Vol. 00, No. 00, 00 Month 20XX, 1–35

A localized dynamic closure model for Euler turbulence

S. M. Rahman^a and O. San^{a*}

^aSchool of Mechanical and Aerospace Engineering, Oklahoma State University, Stillwater, OK, USA

(October 4, 2018)

In this work, we present a localized form of the dynamic eddy viscosity model for computationally efficient and accurate simulation of the turbulent flows governed by Euler equations. In our framework, we determine the dynamic model coefficient locally using the information from neighboring grid points through a test filtering process. We then develop an optimized Gaussian filtering kernel, using a consistent definition with respect to the test filtering ratio, which gives full attenuation at the grid cut-off wave number. A systematic a-posteriori analysis of our model is performed by solving two 3D test problems: (i) incompressible Taylor-Green vortex flow and (ii) compressible shear layer turbulence induced by Kelvin-Helmholtz instability to show the wide range of applicability of the proposed localized dynamic model. We demonstrate that the proposed dynamic model is robust and provides a better estimation of the inertial range turbulence dynamics than other numerical models tested in this study.

Keywords: Euler turbulence; Localized dynamic model; Implicit LES; Relaxation filtering; Central scheme reconstruction; Taylor-Green vortex; Kelvin-Helmholtz instability

1. Introduction

Euler turbulence refers to the turbulent flow phenomenon where the viscous forces are insignificant. The existence of the turbulence in inviscid conservative systems has been observed experimentally and numerically for both compressible (Abid et al. 1998; Mac Low and Klessen 2004; Porter, Pouquet, and Woodward 1994) and incompressible flows (Araki, Tsubota, and Nemirovskii 2002; Kawamura, Takami, and Kuwahara 1986). Also, examples of two-dimensional Euler turbulence are ubiquitous in the form of coherent structures of jets and vortices in geophysical flows (Kraichnan and Montgomery 1980; Qi and Marston 2014). The numerical simulation of turbulent flows at a very high Reynolds number (Re) is often carried out by using Euler equations which can be considered as a form of Navier-Stokes equations (Cichowlas et al. 2005; Bos and Bertoglio 2006; Krstulovic and Brachet 2008; Zhou et al. 2014; Moura et al. 2017). However, an initial vorticity has to be defined to introduce vortex shedding or stretching in the flow and also, the addition of artificial viscosity is required to maintain the dissipative characteristics of Navier-Stokes equations (Frisch 1995).

Computational studies of these high speed turbulent flows governed by Euler equations have been investigated actively for past few decades because of their vast applications in a wide range of areas including astrophysical flows, atmospheric flows and aerospace simulations (Majda and Wang 2006; Bertschinger 1998; Banerjee and Galtier 2013; Lee and Zhong 1999; Biskamp and Schwarz 2001; Zhou 2017a,b). Designing accurate and computationally efficient schemes in a direct numerical simulation (DNS) or large eddy simulation (LES) of Euler equations is a challenging task since both discontinuities and turbulent features coexist in the flow. These kind of flows require some sort of regularization to prevent any oscillations in the solutions near the discontinuities.

^{*}Corresponding author. Email: osan@okstate.edu

In order to do the regularization in simulations of shock dominated flows, a certain amount of artificial dissipation is added in the numerical scheme which should be sufficient enough to capture shocks but not too much dissipative to damp the small-scale turbulent eddies. For last few decades, lots of successful numerical techniques have been developed with a virtue of adding the artificial dissipation locally near the region of discontinuity while preserving the turbulent characteristics in smooth flow regions (e.g., see Maulik, San, and Behera (2018) and references therein).

Among all the high order shock-capturing algorithms, upwind-biased and nonlinearly weighted approaches (e.g., Weighted Essentially Non-Oscillatory (WENO) scheme) are widely used in considerable amount of works because of their robustness to capture discontinuities in shock dominated flows and high order of accuracy in preserving turbulence features (Yamamoto and Daiguji 1993; Martín et al. 2006; Titarev and Toro 2005; Pirozzoli 2011; Zhang, Shu, and Zhou 2006). The implicit large eddy simulation (ILES) framework utilizes shock-capturing schemes very frequently where the numerical dissipation is added through an upwinding scheme (Maulik and San 2017: Zhou et al. 2014; Karaca, Lardjane, and Fedioun 2012). ILES has been successfully applied to complex flows in engineering and physical applications as an approach to simulate high (Re) flows with computational efficiency (Zhao, Lardjane, and Fedioun 2014; Grinstein, Margolin, and Rider 2007; Watanabe et al. 2016; Zhou and Thornber 2016; Domaradzki, Xiao, and Smolarkiewicz 2003). Many studies have been published on the development of WENO schemes to improve it's excessive dissipative nature (Wong and Lele 2017; Hu, Wang, and Adams 2015; San and Kara 2014; Hu, Wang, and Adams 2010; Henrick, Aslam, and Powers 2005). Another approach named high-order discontinuous Galerkin (DG) method can be employed for simulation of Euler turbulence through the ILES approach (Beck et al. 2014; Vermeire, Nadarajah, and Tucker 2016; Bull and Jameson 2015). In the broad sense, DG works similarly as the ILES where truncation error of the discretization scheme contributes as the subgrid-scale (SGS) contribution and also shows a good agreement in treating the different physical waves in a consistent manner for simple solvers (Moura et al. 2017; Gassner, Winters, and Kopriva 2016; Liu et al. 2007). In our study, we utilize the WENO-Z (Borges et al. 2008) scheme coupled with a family of Riemann solvers (San and Kara 2015) to analyze the performance of our ILES framework to solve Euler turbulence equations.

We also investigate an explicit filtering approach in our test simulations where a low-pass filter is used to add dissipation on the truncated scales in LES (Mathew, Foysi, and Friedrich 2006). We use a symmetric central linear reconstruction scheme combined with a relaxation filtering framework (CS + RF). The non-dissipative central scheme minimizes numerical dissipation (Hyman, Knapp, and Scovel 1992) and relaxation filter removes high-frequency content in the flow to prevent Gibbs oscillation as well as add the dissipative effect of the unresolved scales. Relaxation filtering has been appeared in numerous works over the years (Bose, Moin, and You 2010; Fauconnier, Bogey, and Dick 2013; Lund 2003; Berland et al. 2011). Another explicit filtering strategy, called approximate deconvolution (AD) (Stolz and Adams 1999; Germano 2009, 2015), is based on the explicit filtering technique without using any preassumption of physics and can also be coupled with relaxation filters. A considerable amount of filters have been proposed as relaxation filter over the years in LES literature with a goal to find a consistent and efficient filtering framework for explicit filtering techniques(De Stefano and Vasilvev 2002; San 2016; Najafi-Yazdi, Najafi-Yazdi, and Mongeau 2015; Vasilyev, Lund, and Moin 1998). In this paper, we utilize the 6^{th} order symmetric central scheme along with discrete compact Padé filter (Lele 1992; Visbal and Gaitonde 2002) as relaxation filter to formulate an explicit filtering framework.

Based on the studies above, it is obvious by now that the addition of adequate artificial dissipation is the key to accurate and effective simulation of Euler equations. One might also consider the simplest form of LES eddy viscosity models (Meneveau and Katz 2000; Piomelli 1999). In eddy viscosity models, the effective viscosity is increased to achieve sufficient numerical dissipation to keep the model consistent with Kolmogorov's hypothesis for three-dimensional isotropic turbulence (Frisch 1995). One of the most widely used eddy viscosity model, the Smagorinsky model (Smagorinsky 1963; Deardorff 1970) utilizes the filter width as the characteristic length to compute eddy viscosity to account for the influence of the subgrid-scales in the inertial and dissipation range (Chapman 1979). One of the major characteristics of Smagorinsky model is that it contains the Smagorinsky constant C_s which must be determined a priori in space and time. Later, C_s is found to be dependent on physical problems and local flow information (Pope 2001; Vorobev and Zikanov 2008; Smagorinsky 1993). One promising approach to overcome the limitations associated with the Smagorinsky model is to use dynamic models where C_s will be problem dependent. Germano et al. (Germano et al. 1991) and Lilly (Lilly 1992) devised the dynamic Smagorinsky model where C_s is dynamically calculated using the locally laminar or fully resolved flow.

There are a vast amount of literature available on dynamic LES approach for both compressible and incompressible flows (Moin et al. 1991; Domaradzki, Xiao, and Smolarkiewicz 2003; Chai and Mahesh 2012; Kosović, Pullin, and Samtaney 2002; Moin et al. 1991; Park et al. 2006). The issues with dynamic model of achieving stable computation lead to some extended dynamic models such as mixed models, Lagrangian model or dynamic localization model. Dynamic mixed model resolves the issue with the use of negative eddy viscosity in dynamic model but, it also can turn unstable (Zang, Street, and Koseff 1993; Vreman, Geurts, and Kuerten 1994). The performance of the dynamic localization model has been proved successfully in LES of complex flows (Ghosal et al. 1995; Moin 2002; Carati, Ghosal, and Moin 1995; You et al. 2004). There are other family of eddy viscosity models which do not use the Smagorinsky concept such as the variational multi-scale model (Hughes, Mazzei, and Jansen 2000; Collis 2001), Vreman model (Vreman 2004) and regularization model (Stolz, Adams, and Kleiser 2001). All these multi-directional works prove that eddy viscosity model is one of the most widely utilized LES models in the computational fluid dynamics research. However, there are very few studies have been published on the application of eddy viscosity approaches in Euler turbulence, most probably, because of there is no physical viscosity present in Euler equations. Garnier et al. (Garnier et al. 1999) showed several computations of the shock capturing schemes (ENO, Jameson, TVD-MUSCL) coupled with the Smagorinsky and the dynamic Smagorinsky models and concluded that the addition of a subgrid-scale model to the shock-capturing schemes is unnecessary and inconvenient. The present study also confirms this statement since the dissipation introduced by numerics due to upwinding dominates the effect of additional SGS models. However, their behavior using the underlying central schemes is largely unexplored, a topic we address in this study. In this paper, we introduce a localized dynamic eddy viscosity model coupled with non-dissipative symmetric central scheme in the simulation of Euler equations using an optimized test filter which is proved important for the success of dynamic eddy viscosity models. Based on the fact that the functional eddy viscosity models are often considered as explicit LES closures, we also analyze a localized dynamic approach with relaxation filtering (compact Padé filter as relaxation filter in our test case) to investigate the resulting behavior of the flow field.

The numerical techniques discussed above are tested in the simulation of two classical numerical test problems, the inviscid Taylor-Green vortex (TGV) flow and the stratified Kelvin-Helmholtz instability (KHI) test case. The temporal and spatial evolution of the TGV flow is one of the popular approach for numerical models validation and LES characterization due to its simplicity as well as deterministic nature (Shu et al. 2005; San, Staples, and Iliescu 2015; Berselli 2005; Drikakis et al. 2007). Also, the TGV problem exhibits vortex stretching and nonlinear interactions type of features like a real turbulent flow (Bull and Jameson 2015). The kinetic energy generated by the velocity shear is dissipated by the smallest scales which makes TGV a simple model for the development of energy cascade from larger to smaller scales. We have used the results obtained by WENO-Roe ILES simulations on 512^3 grid points as a benchmark to test the performance of models since it shows a considerably larger inertial scale compared to our test simulations between 16³ and 128^3 resolutions. The models are then applied to the KHI case which is an instability of the shear layer in stratified fluids observed in many atmospheric and ocean phenomena (Hwang et al. 2012; Sckopke et al. 1981; Russell and Elphic 1979; Norman et al. 1982). Instabilities can occur when a wave draws energy from the system whether it is kinetic energy from a pre-existing motion or the potential energy from background stratification(Staquet and Sommeria 2002; Cocle, Dufresne, and Winckelmans 2007; Zhou 2017b; Villard et al. 2004; Cohen et al. 2002). KHI is characterized by momentum exchange and mixing of the two media of different densities resulting in a growing wave from the unstable velocity difference at the interface of those two media flowing relative to each other (Thomson 1871; Matsumoto and Hoshino 2004). The KHI problem has already been used in various literature as a test problem to validate different numerical models in 2D (San and Kara 2015, 2014) which inspired us to utilize a similar KHI test case in a 3D setting. The validation of the numerical schemes being studied here will be carried out through visual examination of field variables (in the form of absolute vorticity level for TGV and density contour for KHI problem) to observe the time evolution of the instability, and through the statistical quantities such as the total kinetic energy and the angle-averaged kinetic energy spectra which should be enough to draw a conclusion about the efficiency of the models in capturing the effect of modeled scales. The high fidelity higher resolution results achieved through a distributed multiprocessing environment using the message passing interface (MPI) approach (Gropp, Lusk, and Skjellum 1999) ensures that all the relevant scales of the flow are resolved and are used for the purpose of characterizing the performance of a numerical method on a much coarser grid.

The main objective of this work is to present a new form of modeling approach, localized dynamic model, as an extension to the dynamic eddy viscosity model which is shown to perform better for solving Euler equations than the other state-of-the-art modeling techniques. Other objectives are to provide a systematic assessment of the performances of different numerical schemes through a quantitative measure of the dissipation level and to validate the appropriateness of statistical test results by doing a-posteriori analysis on two well-known benchmark test cases. Furthermore, we present a thorough analysis of the ILES approach using improved WENO-Z scheme coupled with a family of Riemann solvers, and on the symmetric central reconstruction based explicit filtering approach with relaxation filtering to draw a comparative conclusion on their performances for resolving Euler equations. The analysis of the test problems shows that the proposed localized dynamic Euler model performs better than the other models discussed in this study.

The rest of the paper is organized as follows: Section 2 details the governing equations for Euler turbulence in brief. The numerical formulations associated with different numerical techniques are illustrated in Section 3. In Section 4, the definition of the test cases are given, and the results obtained by the implementation of different numerical methods in the test problems are discussed. Finally, the summary of the results and some comments on the performance of these schemes are presented in Section 5 as concluding remarks.

2. Governing equations

In present work, the three-dimensional Euler system of equations has been considered as underlying governing laws for flow simulation. Euler equations are a set of nonlinear hyperbolic conservation laws without the effects of body forces, heat flux or viscous stresses. Explicitly, they can be expressed in their conservative dimensionless form as:

$$\frac{\partial \mathbf{q}}{\partial t} + \frac{\partial \mathbf{F}}{\partial x} + \frac{\partial \mathbf{G}}{\partial y} + \frac{\partial \mathbf{H}}{\partial z} = 0 \tag{1}$$

with ρ , P, u, v, and w are the density, pressure and velocity components of the flow field in the x, y, and z Cartesian coordinates respectively, the quantities included in \mathbf{q} , \mathbf{F} , \mathbf{G} , and \mathbf{H} are:

$$\mathbf{q} = \begin{bmatrix} \rho \\ \rho u \\ \rho v \\ \rho w \\ \rho e \end{bmatrix}, \quad \mathbf{F} = \begin{bmatrix} \rho u \\ \rho u^2 + P \\ \rho uv \\ \rho uw \\ \rho uH \end{bmatrix}, \quad \mathbf{G} = \begin{bmatrix} \rho v \\ \rho uv \\ \rho v v \\ \rho v^2 + P \\ \rho v w \\ \rho vH \end{bmatrix}, \quad \mathbf{H} = \begin{bmatrix} \rho w \\ \rho uw \\ \rho uw \\ \rho uv \\ \rho w H \end{bmatrix}$$
(2)

Here, e is the total energy and H is the total enthalpy. With the assumption of ideal gas law, the total enthalpy, and total energy can be written as:

$$H = e + \frac{P}{\rho}, \quad P = \rho(\gamma - 1) \left(e - \frac{1}{2} (\mathbf{u} \cdot \mathbf{u}) \right)$$
(3)

where $\mathbf{u} \cdot \mathbf{u} = u^2 + v^2 + w^2$ and the ratio of specific heats γ is set as $\frac{7}{5}$. The convective flux Jacobian matrices for the conservation laws above can be shown as (Laney 1998):

$$A = \frac{\partial \mathbf{F}}{\partial \mathbf{q}} = \begin{bmatrix} 0 & 1 & 0 & 0 & 0 \\ -u^2 + \frac{\gamma - 1}{2} (\mathbf{u} \cdot \mathbf{u}) & (3 - \gamma)u & -(\gamma - 1)v & -(\gamma - 1)w & \gamma - 1 \\ -uv & v & u & 0 & 0 \\ -uw & w & 0 & u & 0 \\ -(\gamma e - (\gamma - 1)\mathbf{u} \cdot \mathbf{u})u & \gamma e - \frac{\gamma - 1}{2} (2u^2 + \mathbf{u} \cdot \mathbf{u}) & -(\gamma - 1)uv & -(\gamma - 1)uw & \gamma u \end{bmatrix},$$
(4)

$$B = \frac{\partial \mathbf{G}}{\partial \mathbf{q}} = \begin{bmatrix} 0 & 0 & 1 & 0 & 0 \\ -uv & v & u & 0 & 0 \\ -v^2 + \frac{\gamma - 1}{2} (\mathbf{u} \cdot \mathbf{u}) & -(\gamma - 1)u & (3 - \gamma)v & -(\gamma - 1)w & \gamma - 1 \\ -vw & 0 & w & v & 0 \\ -(\gamma e - (\gamma - 1)\mathbf{u} \cdot \mathbf{u})v & -(\gamma - 1)uv & \gamma e - \frac{\gamma - 1}{2} (2v^2 + \mathbf{u} \cdot \mathbf{u}) & -(\gamma - 1)vw & \gamma v \end{bmatrix},$$
(5)

$$C = \frac{\partial \mathbf{H}}{\partial \mathbf{q}} = \begin{bmatrix} 0 & 0 & 0 & 1 & 0\\ -uw & w & 0 & u & 0\\ -vw & 0 & w & v & 0\\ -w^2 + \frac{\gamma - 1}{2}(\mathbf{u} \cdot \mathbf{u}) & -(\gamma - 1)u & -(\gamma - 1)v & (3 - \gamma)w & \gamma - 1\\ -(\gamma e - (\gamma - 1)\mathbf{u} \cdot \mathbf{u})w & -(\gamma - 1)uw & -(\gamma - 1)vw & \gamma e - \frac{\gamma - 1}{2}(2w^2 + \mathbf{u} \cdot \mathbf{u}) & \gamma \omega \end{bmatrix}.$$
(6)

where \mathbf{u} is the three-dimensional velocity vector. A similar transform of each Jacobian matrix can be given by:

$$L_A A R_A = \Lambda_A \Rightarrow R_A \Lambda_A L_A = A,$$

$$L_B B R_B = \Lambda_B \Rightarrow R_B \Lambda_B L_B = B,$$

$$L_C C R_C = \Lambda_C \Rightarrow R_C \Lambda_C L_C = C.$$
(7)

where $\Lambda_A = \text{diag}[u-a, u, u, u, u+a]$, $\Lambda_B = \text{diag}[v-a, v, v, v, v+a]$, and $\Lambda_C = \text{diag}[w-a, w, w, w, w+a]$ are the diagonal matrices comprising of the real eigenvalues of A, B, and C respectively. Here a is the speed of the sound and defined as $a = \sqrt{\gamma P/\rho}$. In Eq. (7), L_A, L_B , and L_C are the matrices whose columns are the eigenvectors of this eigendecomposition (e.g., see Parent (2012); Bidadi and Rani (2015) for a detailed presentation of the left and right eigenvector matrices).

3. Numerical Methods

3.1. Finite Volume Framework Formulation

We formulate a sixth-order finite volume approach (7-point stencil scheme) using a third-order Runge-Kutta time integrator (TVDRK3) in multi-blocks domains based on non-overlapping 3-

point stencil MPI data streams. The semi-discrete form of the Euler equations can be written as:

$$\frac{dq_{i,j,k}}{dt} + \frac{F_{i+\frac{1}{2},j,k} - F_{i-\frac{1}{2},j,k}}{\Delta x} + \frac{G_{i,j+\frac{1}{2},k} - G_{i,j-\frac{1}{2},k}}{\Delta y} + \frac{H_{i,j,k+\frac{1}{2}} - H_{i,j,k-\frac{1}{2}}}{\Delta z} = 0$$
(8)

where $q_{i,j,k}$ is the cell-averaged vector of dependant variables, $F_{\frac{i+1}{2},j,k}$, $G_{i,\frac{j+1}{2},k}$, and $H_{i,j,\frac{k+1}{2}}$ are the approximation of the cell face flux reconstructions in x-, y-, and z-direction respectively. A TVDRK3 time evolution scheme (Shu and Osher 1988) is used to solve the ordinary differential equations resulting from a system of partial differential equations. The TVDRK3 scheme is selected because of its accuracy over other third-order Runge-Kutta schemes to compute hyperbolic conservation laws (Borges et al. 2008; San and Staples 2012). To implement the TVDRK3 scheme, we use the method of lines to cast our system in the following form:

$$\frac{dq_{i,j,k}}{dt} = \pounds(q_{i,j,k}) \tag{9}$$

Here the right-hand side of the equation represents the effect of various inviscid flux terms in the conservation equations. The time integration scheme is given as follows (Gottlieb and Shu 1998):

$$\left. \begin{array}{l} q_{i,j,k}^{(1)} = q_{i,j,k}^{(n)} + \pounds(q_{i,j,k}^{(n)})\Delta t, \\ q_{i,j,k}^{(2)} = \frac{3q_{i,j,k}^{(n)} + q_{i,j,k}^{(1)} + \pounds(q_{i,j,k}^{(1)})\Delta t}{4}, \\ q_{i,j,k}^{(n+1)} = \frac{q_{i,j,k}^{(n)} + 2q_{i,j,k}^{(2)} + 2\pounds(q_{i,j,k}^{(2)})\Delta t}{3}, \end{array} \right\} \tag{10}$$

where $\pounds(.)$ is the spatial operator, $q_{i,j,k}^{(n)}$ and $q_{i,j,k}^{(n+1)}$ are the data arrays of the solution field at the n^{th} and $(n+1)^{\text{th}}$ timestep, respectively, and $q_{i,j,k}^{(1)}$ and $q_{i,j,k}^{(2)}$ are temporary arrays at the intermediate steps. A time step Δt is prescribed through a CFL criterion as:

$$\Delta t = \min\left(\eta \frac{\Delta x}{\max(|\Lambda_A|)}, \eta \frac{\Delta y}{\max(|\Lambda_B|)}, \eta \frac{\Delta z}{\max(|\Lambda_C|)}\right)$$
(11)

where $\max(|\Lambda_A|)$, $\max(|\Lambda_B|)$ and $\max(|\Lambda_C|)$ are the maximum absolute eigenvalues over the entire spatial domain at timestep n. The value of η (i.e., should be $\eta \leq 1$) is set as 0.5 to account for numerical stability.

3.2. Upwind-Biased ILES Schemes: Nonlinear Interpolation

We investigate the ILES scheme utilizing the damping characteristics of WENO schemes to act as an implicit filter preventing energy pile-up near the grid cut-off (Grinstein, Margolin, and Rider 2007; Denaro 2011; Boris et al. 1992). Since any upwind biased scheme has its own numerical dissipation, ILES framework uses this dissipative behavior of numerical discretizations to act similarly as the SGS model. Although ILES eliminates the computational cost of computing SGS term, there are a number of numerical errors associated with ILES which are difficult to control (Maulik and San 2018; Thornber, Mosedale, and Drikakis 2007). In coming sections, we demonstrate the numerical formulation of the ILES approach implied in present study.

3.2.1. Improved WENO (Z) Reconstructions

We employ biased stencils for ILES schemes using the WENO nonlinear reconstructions to construct cell face quantities for our cell averaged variables. WENO scheme is widely used to solve the conservation laws accurately and efficiently in which the smoothness of the solutions is applied through adjustment of an adaptive stencil (Titarev and Toro 2004, 2005). The WENO approach is first introduced in (Liu, Osher, and Chan 1994) for discontinuous problems to get an improvement over the essentially non-oscillatory (ENO) method (Shu and Osher 1988; Shu 1999; Harten et al. 1987). For example, the WENO method is more accurate, and more efficiently parallelized (Jiang and Shu 1996; Balsara and Shu 2000; Shu 1998). Both methods give especially good performance for problems with shocks and complicated smooth flow structures. In our study, the 5th order accurate WENO scheme is used which is developed by the 3rd-order reconstructed fluxes from upwind 3-point stencils. The order of accuracy depends on the length of the stencil chosen and has a substantial effect on the solution of the flow problem (San and Kara 2014). Considering reconstruction of the conserved variables, a modified implementation of the WENO reconstruction in the x-direction can be written as:

$$q_{i+1/2}^{L} = w_0(\frac{1}{3}q_{i-2} - \frac{7}{6}q_{i-1} + \frac{11}{6}q_i) + w_1(-\frac{1}{6}q_{i-1} + \frac{5}{6}q_i + \frac{1}{3}q_{i+1}) + w_2(\frac{1}{3}q_i + \frac{5}{6}q_{i+1} - \frac{1}{6}q_{i+2})$$
(12)

$$q_{i-1/2}^R = w_0 \left(\frac{1}{3}q_{i+2} - \frac{7}{6}q_{i+1} + \frac{11}{6}q_i\right) + w_1 \left(-\frac{1}{6}q_{i+1} + \frac{5}{6}q_i + \frac{1}{3}q_{i-1}\right) + w_2 \left(\frac{1}{3}q_i + \frac{5}{6}q_{i-1} - \frac{1}{6}q_{i-2}\right)$$
(13)

Here, $q_{i+1/2}^L$ and $q_{i-1/2}^R$ are the left state (positive), L and right state (negative), R reconstructed fluxes, respectively, approximated at midpoints between cell nodes. The left (L) and right (R) states correspond to the possibility of advection from both directions. Since the procedures are similar in the y- and z-direction, we shall present stencil expressions only in the x-direction for the rest of this document. w_k are the nonlinear WENO weights of the kth stencil where k = 0, 1, ..., rand r is the number of stencils (r = 2 for the WENO5 scheme). The nonlinear weights are proposed by Jiang and Shu (Jiang and Shu 1996) in their classical WENO5-JS scheme as:

$$w_k = \frac{\alpha_k}{\sum\limits_{k=0}^2 \alpha_k}, \quad \alpha_k = \frac{d_k}{(\beta_k + \epsilon)^p}$$
(14)

but the nonlinear weights defined by the WENO5-JS scheme are found to be more dissipative than many low-dissipation linear schemes in both smooth region and regions around discontinuities or shock waves (Henrick, Aslam, and Powers 2005). There are several new or improved forms of WENO interpolation have been developed over the time to achieve improved computational efficiency with less numerical dissipation (Balsara, Garain, and Shu 2016; Ha et al. 2013; Huang 2016; Kim, Ha, and Yoon 2016; Wong and Lele 2017; Hu, Wang, and Adams 2015; Zhang et al. 2003). We refer to the literature above as examples for reader's interest to investigate more details about modified WENO schemes. In our study, we have used an improved version of WENO approach proposed by (Borges et al. 2008), often referred to as WENO5-Z scheme. One of the main reasons behind selecting WENO5-Z can be less dissipative behavior than classical WENO5-JS to capture shock waves. Also, there is a smaller loss in accuracy at critical points for improved nonlinear weights. The new nonlinear weights for the WENO5-Z scheme are defined by:

$$w_k = \frac{\alpha_k}{\sum\limits_{k=0}^{2} \alpha_k}, \quad \alpha_k = d_k \left(1 + \left(\frac{\tau_5}{\beta_k + \epsilon} \right)^p \right)$$
(15)

$$\tau_5 = |\beta_2 - \beta_0|. \tag{16}$$

where β_k and p are the smoothness indicator of the k^{th} stencil and a positive integer, respectively. Here τ_5 is a fifth order reference smoothness indicator and $\epsilon = 1.0 \times 10^{-20}$, a small constant preventing zero division, and p = 2 is set in the present study to get the optimal fifth order accuracy at critical points. The expressions for β_k in terms of cell values of q are given by:

$$\beta_{0} = \frac{13}{12}(q_{i-2} - 2q_{i-1} + q_{i})^{2} + \frac{1}{4}(q_{i-2} - 4q_{i-1} + 3q_{i})^{2},$$

$$\beta_{1} = \frac{13}{12}(q_{i-1} - 2q_{i} + q_{i+1})^{2} + \frac{1}{4}(q_{i-1} - q_{i+1})^{2},$$

$$\beta_{2} = \frac{13}{12}(q_{i} - 2q_{i+1} + q_{i+2})^{2} + \frac{1}{4}(3q_{i} - 4q_{i+1} + q_{i+2})^{2}.$$
(17)

 d_k are the optimal weights for the linear high-order scheme which are given by:

$$d_0 = \frac{1}{10}, \ d_1 = \frac{3}{5}, \ d_2 = \frac{3}{10}$$

There is another approach for WENO interpolation based on flux-splitting where positive and negative fluxes are obtained at the cell centers depending on the information propagation direction, and then the fluxes are computed at the cell boundaries using WENO interpolation (Jiang and Shu 1996; Črnjarić-Žic, Vuković, and Sopta 2006).

3.3. Riemann Solvers

In the present study, we use the reconstruction based WENO interpolation procedure followed by a Riemann solver to determine and calculate the interfacial fluxes. It has been shown that Riemann solver selection has a significant effect on eddy resolving properties as well as turbulent statistics (San and Kara 2015). We select three different Riemann solver in our investigation to evaluate their ability through numerical experiments.

3.3.1. Rusanov Solver

Rusanov (1961) proposes the Riemann solver based on the information obtained from maximum local wave propagation speed, sometimes referred to as local Lax-Friedrichs flux (Lax 1954; Toro 2013). The expression for Rusanov solver is as follows:

$$F_{i+1/2} = \frac{1}{2} (F^R + F^L) - \frac{c_{i+1/2}}{2} \left(q_{i+1/2}^R - q_{i+1/2}^L \right)$$
(18)

where $F^R = F(q_{i+1/2}^R)$ = The right constructed state flux component, $F^L = F(q_{i+1/2}^L)$ = The flux left constructed state component and $c_{i+1/2} = \max(r(A_i), r(A_{i+1}))$ = The local wave propagation speed. $r(A) = \max(|u|, |u-a|, |u+a|) =$ The spectral radius of convective Jacobian matrix A.

3.3.2. Roe Solver

Roe (1981) introduces a Riemann solver based on the Godunov theorem (Godunov 1959). The Godunov scheme states that, for a hyperbolic system of equations, the exact values of fluxes at the interface can be computed by following relation (if the Jacobian matrix, A is constant):

$$F_{i+1/2} = \frac{1}{2}(F^R + F^L) - \frac{1}{2}R_A|\Lambda_A|L_A\left(q_{i+1/2}^R - q_{i+1/2}^L\right)$$
(19)

where $|\Lambda_A|$, R_A , and L_A are obtained from the eigendecomposition of Jacobian matrix A. Since A is not constant for the systems with shocks, the Roe solver (Roe 1981) estimates the interfacial flux as follows:

$$F_{i+1/2} = \frac{1}{2} (F^R + F^L) - \frac{1}{2} \tilde{R}_A |\tilde{\Lambda}_A| \tilde{L}_A \left(q_{i+1/2}^R - q_{i+1/2}^L \right).$$
(20)

The eigensystem matrices can be constructed using the density weighted average values of the conserved variables by:

$$\tilde{u} = \frac{u_R \sqrt{\rho_R} + u_L \sqrt{\rho_L}}{\sqrt{\rho_R} + \sqrt{\rho_L}}$$
(21)

$$\tilde{v} = \frac{v_R \sqrt{\rho_R} + v_L \sqrt{\rho_L}}{\sqrt{\rho_R} + \sqrt{\rho_L}} \tag{22}$$

$$\tilde{H} = \frac{H_R \sqrt{\rho_R} + H_L \sqrt{\rho_L}}{\sqrt{\rho_R} + \sqrt{\rho_L}}$$
(23)

where the left and right states of the un-averaged conserved variables are available from the WENO5 reconstruction described earlier. To fix the entropy, Harten et al. proposed the following approach (Harten 1983) by replacing Roe averaged eigenvalues with the eigenvalues of the Roe averaged Jacobian matrix \tilde{A} , $\tilde{\lambda}_i$ which is given by

$$|\tilde{\lambda}_i| = \begin{cases} |\tilde{\lambda}_i|, & \text{if } |\tilde{\lambda}_i| \ge 2\epsilon \tilde{a} \\ \tilde{\lambda}_i^2/(4\epsilon \tilde{a}), & \text{if } |\tilde{\lambda}_i| < 2\epsilon \tilde{a} \end{cases}$$
(24)

Here, ϵ , a small positive number, is set as 0.1 in our computations.

3.3.3. AUSM Solver

The final Riemann solver we considered is Advection Upstream Splitting Method (AUSM) which was introduced by Liou et al. (Liou and Steffen Jr 1993). The AUSM has been employed in a wide range of problems because of it's features like accurate capturing of shocks and contact discontinuities as well as entropy-satisfying solutions. The main idea behind the AUSM scheme is to split the inviscid flux into a convective flux part and a pressure flux part. The convective flow quantities are determined by a cell interface advection Mach number. There are many types of the AUSM solver which are developed to obtain a more accurate and robust result against shocks in all-speed regimes (Liou 2001; Zhang et al. 2017; Kitamura and Hashimoto 2016; Matsuyama 2014). Here we use the AUSM as a low-diffusion solver to yield the interfacial numerical flux as:

$$F_{i+1/2} = \frac{M_{i+1/2}}{2} \left[\begin{pmatrix} \rho a \\ \rho a u \\ \rho a v \\ \rho a w \\ \rho a W \end{pmatrix}^{L} + \begin{pmatrix} \rho a \\ \rho a u \\ \rho a v \\ \rho a w \\ \rho a W \end{pmatrix}^{R} \right] - \frac{|M_{i+1/2}|}{2} \left[\begin{pmatrix} \rho a \\ \rho a u \\ \rho a v \\ \rho a w \\ \rho a W \end{pmatrix}^{R} - \begin{pmatrix} \rho a \\ \rho a u \\ \rho a v \\ \rho a w \\ \rho a W \end{pmatrix}^{L} \right] + \begin{pmatrix} 0 \\ P_{L}^{+} + P_{R}^{-} \\ 0 \\ 0 \\ 0 \end{pmatrix}$$
(25)

where the mass flux is given by:

$$M_{i+1/2} = M_L^+ + M_R^- \tag{26}$$

in which the directional convective Mach number (M = u/a in x-direction) is given as:

$$M^{\pm} = \begin{cases} \pm \frac{1}{4} (M \pm 1)^2, & \text{if } |M| \le 1\\ \frac{1}{2} (M \pm |M|), & \text{otherwise} \end{cases}$$
(27)

The following split formula is used for the pressure flux:

$$P^{\pm} = \begin{cases} P_{\frac{1}{4}}^{1}(M \pm 1)^{2}(2 \mp M), & \text{if } |M| \le 1\\ P_{\frac{1}{2}}^{1}(M \pm |M|)/M, & \text{otherwise.} \end{cases}$$
(28)

There is another type of Riemann solver named The Harten-Lax-van Leer (HLL) approximate Riemann solver which assumes that the lower and upper bounds on the characteristic speeds can be used in the solution of the Riemann problem involving the right and left states (Harten, Lax, and Leer 1983; Davis 1988; Toro 2013). Shortcomings of HLL scheme lead to a modified HLL scheme called HLLC scheme whereby the missing contact and shear waves in the Euler equations are restored (Toro 2009). Force scheme, Marquina scheme are also some examples of Riemann solver used in shock capturing schemes (Donat and Marquina 1996; Stecca, Siviglia, and Toro 2010; Dumbser et al. 2010; Donat et al. 1998; San and Kara 2015). However, we haven't included these solvers into our study since the selected Riemann solvers may represent the lower and upper dissipation bounds within our ILES framework.

3.4. 6^{th} order Central Schemes and Relaxation Filtering (CS + RF)

In this subsection, we consider a symmetric flux reconstruction approach using a purely central scheme (CS) combined with a classic discrete compact padé filter (Lele 1992) as a relaxation filter (RF). This can be considered as an explicit large eddy simulation technique for conservation laws (Mathew et al. 2003), where a 7-point stencil non-dissipative scheme is used for face reconstruction of the conserved quantities (Hyman, Knapp, and Scovel 1992):

$$q_{i+1/2} = a(q_{i+1} + q_i) + b(q_{i+2} + q_{i-1}) + c(q_{i+3} + q_{i-2})$$
(29)

where the stencil coefficients are given by:

$$a = 37/60; \quad b = -8/60; \quad c = 1/60.$$

Here, q_i represents the inviscid spatial derivatives in x-direction of the Eq. (9). The calculated fluxes from the relevant face quantities determined from the nodal values can be used in Eq. (8). In this approach, we assume that the explicit filtering removes the frequencies higher than a selected cut-off threshold through the use of a low-pass spatial filter (sixth-order padé filter in our case). A low-pass filter is commonly used in explicit filtering approaches which can be considered as a free modeling parameter with a specific order of accuracy and a fixed filtering strength (Fauconnier, Bogey, and Dick 2013). The filtering operation is done at the end of every timestep to remove high frequency content from the solution which eventually prevents the oscillations (Lund 2003; Bogey and Bailly 2006; Bull and Jameson 2016). The motivation of using compact padé filter is that it has been successfully implemented previously in many noteworthy literature (San, Staples, and Iliescu 2015; Stolz, Adams, and Kleiser 2001; Pruett and Adams 2000; Stolz and Adams 1999). In our investigation, we use the following expression for compact padé filter:

$$\alpha \bar{f}_{j-1} + \bar{f}_j + \alpha \bar{f}_{j+1} = \sum_{m=0}^3 \frac{a_m}{2} (f_{j-m} + f_{j+m})$$
(30)

where the discrete quantity f_j yields the filtered value \bar{f}_j and the filtering coefficients are:

$$a_{0} = \frac{11}{16} + \frac{5}{8}\alpha, \ a_{1} = \frac{15}{32} + \frac{17}{16}\alpha, \\ a_{2} = -\frac{3}{16} + \frac{3}{8}\alpha, \ a_{3} = \frac{1}{32} - \frac{1}{16}\alpha.$$
(31)

The free parameter, α controls filtering dissipation strength which can be expressed as:

$$\alpha = -\frac{\cos\left(\frac{k_e}{k_m}\pi\right)}{2} \tag{32}$$

where k_e is the effective wave number and k_m is the grid cut-off wave number. The ratio between k_e and k_m can be called as relaxation filtering scale which should be in between the range of $0 < \frac{k_e}{k_m} < 1$ to yield [-0.5, 0.5] range for α . A Fourier analysis can be carried out to analyze the behavior of the filter in the wave number space. Using the modified transfer function analysis, transfer function, T(k) is determined in the Fourier domain as follows:

$$\hat{f} = T(k)\hat{f} \tag{33}$$

The discrete inverse Fourier transform of a function f, assumed to be periodic over the domain [0, L] and defined only on a discrete set of N grid points, can be written as:

$$f_j = \sum_{m=-N/2}^{N/2-1} \hat{f}_m \exp\left(i\frac{2\pi m j}{L}\right), \ j = 0, 1, ..., N-1$$
(34)

and the discrete forward Fourier transform is:

$$\hat{f}_m = \frac{1}{N} \sum_{j=0}^{N-1} f_j \exp\left(-i\frac{2\pi m j}{L}\right), \ m = -N/2, -N/2 + 1, ..., N/2 - 1$$
(35)

where $i = \sqrt{-1}$ and the grid spacing h = L/N. We find the scaled wave number $\omega = 2\pi kh/L = 2\pi k/N$ over the domain $[0, \pi]$. With the definition of $k = \frac{2\pi}{L}m$, the following transfer function is

obtained given by the Equation (30):

$$T(k) = \frac{a_0 + a_1 \cos(hk) + a_2 \cos(2hk) + a_3 \cos(3hk)}{1 + 2\alpha \cos(hk)}$$
(36)

where the coefficients a_i are defined in Eq. (31). The transfer functions of the Padé filter for different values of relaxation filtering scale have been shown in Fig. (1). As shown in the figure, there is no dissipation at all when the effective wave number is equal to the maximum wave number. The maximum attenuation (when T(k) becomes zero) happens for the Padé filter at the largest or grid cut-off wave number. The explicit filtering models have the benefit over implicit ones that they allow the control of the numerical errors. We will show that how the CS + RF technique performs for the classical numerical test problems in the later period of our study.

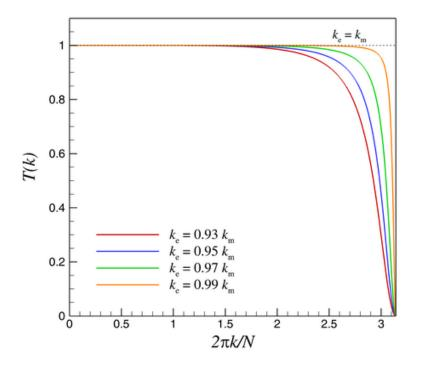


Figure 1. Transfer function of Padé filters (6^{th} order) for CS + RF with relaxation filtering scale as a free parameter.

3.5. Eddy Viscosity Models

In eddy viscosity models, a turbulent eddy viscosity is used as a dissipation mechanism to account for the SGS contributions. For LES, the equations of motion are derived formally using a low-pass spatial filter and solving them for the filtered quantities. Although LES equations are determined from a low-pass filtering procedure, a filter is not specified in most functional model development. The filtered Euler equation solved in our computations with the SGS terms can be expressed as:

$$\frac{\partial \mathbf{q}}{\partial t} + \frac{\partial \mathbf{F}}{\partial x} + \frac{\partial \mathbf{G}}{\partial y} + \frac{\partial \mathbf{H}}{\partial z} = \mathbf{K}^{sgs},\tag{37}$$

where the turbulent stress contribution in energy equation \mathbf{K}_{sgs} is defined as:

$$\mathbf{K}^{sgs} = \frac{\partial \mathbf{F}^{sgs}}{\partial x} + \frac{\partial \mathbf{G}^{sgs}}{\partial y} + \frac{\partial \mathbf{H}^{sgs}}{\partial z},\tag{38}$$

where
$$\mathbf{F}^{sgs} = \begin{bmatrix} 0\\ \tau_{xx}\\ \tau_{xy}\\ \tau_{xz}\\ -\dot{q}_x \end{bmatrix}$$
, $\mathbf{G}^{sgs} = \begin{bmatrix} 0\\ \tau_{xy}\\ \tau_{yy}\\ \tau_{yz}\\ -\dot{q}_y \end{bmatrix}$, $\mathbf{H}^{sgs} = \begin{bmatrix} 0\\ \tau_{xz}\\ \tau_{yz}\\ \tau_{zz}\\ -\dot{q}_z \end{bmatrix}$

Here, \mathbf{F}^{sgs} , \mathbf{G}^{sgs} , \mathbf{H}^{sgs} are the SGS fluxes. The turbulent SGS stress tensors τ_{ij} can be expressed as:

$$\tau_{xx} = \frac{2}{3}\nu_e \left(2\frac{\partial u}{\partial x} - \frac{\partial v}{\partial y} - \frac{\partial w}{\partial z} \right), \quad \tau_{xy} = \nu_e \left(\frac{\partial u}{\partial y} + \frac{\partial v}{\partial x} \right),$$

$$\tau_{yy} = \frac{2}{3}\nu_e \left(2\frac{\partial v}{\partial y} - \frac{\partial u}{\partial x} - \frac{\partial w}{\partial z} \right), \quad \tau_{xz} = \nu_e \left(\frac{\partial u}{\partial z} + \frac{\partial w}{\partial x} \right),$$

$$\tau_{zz} = \frac{2}{3}\nu_e \left(2\frac{\partial w}{\partial z} - \frac{\partial u}{\partial x} - \frac{\partial v}{\partial y} \right), \quad \tau_{xy} = \nu_e \left(\frac{\partial v}{\partial z} + \frac{\partial w}{\partial y} \right).$$

(39)

In dimensionless for of the energy equation, the pressure-velocity and pressure-dilation subgrid terms are modeled together as a SGS heat flux term $\dot{\mathbf{q}}$ based on the turbulent Prandtl number Pr_t (i.e., Pr_t is set 0.72 unless otherwise stated in our study) which can be given by:

$$\dot{q}_i = -\frac{\gamma \nu_e}{P r_t} \frac{\partial \theta}{\partial x_i},\tag{40}$$

where dimensionless temperature field θ can be found by:

$$\theta = \frac{P}{\rho(\gamma - 1)}.\tag{41}$$

We use 7-point stencil non-dissipative central scheme to compute flux derivatives at cell interfaces for SGS terms using the following expression (for x-direction):

$$\frac{\partial q_{i+1/2}}{\partial x} = a\left(\frac{q_{i+1}-q_i}{\Delta x}\right) + b\left(\frac{q_{i+2}-q_{i-1}}{3\Delta x}\right) + c\left(\frac{q_{i+3}-q_{i-2}}{5\Delta x}\right),\tag{42}$$

where the coefficients are

$$a = \frac{245}{180}, \ b = \frac{-75}{180}, \ c = \frac{10}{180}$$

Here, q accounts for the flow quantities such as u, v, w, and θ presented in Eq. (39) and Eq. (40). The expressions for y- and z-direction are similar to the expression for x-direction. Based on the approach to compute the artificial eddy viscosity ν_e , various SGS models are proposed. We have investigated the Smagorinsky and localized dynamic eddy viscosity models in our study.

3.5.1. Smagorinsky Model

The Smagorinsky model is one of the most widely used eddy viscosity model over the decades which was originally proposed for simulating high (Re) atmospheric flow (Smagorinsky 1963). The model is based on the assumptions that large-scale carries the most of the energy whereas the smaller scales possess universality in their behavior. Smagorinsky assumed that the turbulence at the fine scale is strictly dissipative, homogeneous and the production equals the dissipation (the local equilibrium). Focusing only on the dissipating energy at a rate that is physically correct, the Smagorinsky model computes the eddy viscosity from the mixing length and the absolute value of the strain rate tensor of the resolved flow field in order to account for the appropriate dissipation at smaller scales. The Smagorinsky model gives the following expression for the SGS eddy-viscosity coefficient by setting the characteristic length to be the filter width Δ :

$$\nu_{sgs} = C_S^2 \Delta^2 |S(\mathbf{u})| \quad \text{with } |S(\mathbf{u})| = \sqrt{2S_{ij}S_{ij}} \tag{43}$$

where the strain rate $S_{ij} = \frac{1}{2} \left(\frac{\partial u_i}{\partial x_j} + \frac{\partial u_j}{\partial x_i} \right)$. In its explicit form, the absolute value of the strain rate tensor can be written as

$$|S(\mathbf{u})| = \sqrt{2\left(\frac{\partial u}{\partial x}\frac{\partial u}{\partial x} + \frac{\partial v}{\partial y}\frac{\partial v}{\partial y} + \frac{\partial w}{\partial z}\frac{\partial w}{\partial z}\right) + \left(\frac{\partial u}{\partial y} + \frac{\partial v}{\partial x}\right)^2 + \left(\frac{\partial u}{\partial z} + \frac{\partial w}{\partial x}\right)^2 + \left(\frac{\partial v}{\partial z} + \frac{\partial w}{\partial y}\right)^2}.$$
 (44)

In this model, C_S is the only non-dimensional constant that needs to be provided (we consider $C_s = 0.18$). In our study, we set constant grid spacing of $\Delta = h = (h_x h_y h_z)^{(1/3)}$ where h is the cell size (i.e., a uniform equidistant mesh size in the present study).

3.5.2. Dynamic Smagorinsky Model

We here present the concept of the dynamic Smagorinsky model since the localized dynamic model we have used in our study is an extension of the dynamic Smagorinsky model. The Smagorinsky model gives good representation for the overall energy dissipation of the flow but cannot reproduce the flow locally. It also requires additional corrections for near-wall regions or for anisotropic flows. Also, modeling of various flow problems using Smagorinsky approach has revealed that the Smagorinsky constant is not single-valued (Smagorinsky 1993). These shortcomings with Smagorinsky model lead to needs for developing models that determine the SGS eddy viscosity by utilizing both the grid-scale velocity gradients and the local grid-scale turbulence mechanism (Kajishima and Taira 2017). A new idea was introduced to determine C_S dynamically from the grid-scale velocity field with the possibility of overcoming the limitations in the Smagorinsky model. Germano et al. (Germano et al. 1991) introduced the use of a test filter along with the original filter as grid filter to extract relatively small-scale structure from the grid-scale component. The dynamic model is further improved by (Lilly 1992) who proposed to calculate C_S using the least square method. The approach taken by Lilly is to minimize the error in a least squares fashion and can usually avoid the division by zero by an ensemble averaging procedure with the homogeneous flow directions.

The test filter width is taken to be larger than that of the grid filter or the mesh size h. An optimized design for the test filters is necessary for constructing efficient and consistent dynamic model which will be discussed afterward. With the definition of a test filter, the dynamic computation of 3 International Journal of Computational Fluid Dynamics

gCFDguide

the C_S parameter can be performed as

$$C_S^2 \Delta^2 = \frac{\langle L_{ij} M_{ij} \rangle}{\langle M_{ij} M_{ij} \rangle}.$$
(45)

where the numerator and the denominator are averaged in general over the spatial homogeneous directions to prevent the numerical instabilities. Still, there might be numerical instabilities present due to a large fluctuation in the value of C_S . Therefore, several clipping ideas have also been introduced (Sagaut 2006). There is another kind of dynamic model, referred as dynamic mixed model, which resolves the issue of negative eddy viscosity to represent the inverse cascade in dynamic models (Zang, Street, and Koseff 1993; Salvetti and Banerjee 1995). Ghosal et al. (Ghosal et al. 1995) proposed a dynamic localization model to prevent the mathematical inconsistency of assuming C_S as an invariant inside the filter where the Smagorinsky constant is computed as a function of position at each time-step (Piomelli and Liu 1995; Chai and Mahesh 2012; Carati, Ghosal, and Moin 1995). Following the definitions of the subgrid stress components in Eq. (39), the definition of the L_{ij} tensor in the setting of Euler equations can be written as

$$L_{ij} = \bar{u}_i \bar{u}_j - (u_i u_j) \tag{46}$$

where overbar refers to a test filtering operator to the resolved flow quantities. In explicit form this expression can be written as

$$L_{11} = \bar{u}\bar{u} - \overline{(uu)} \tag{47}$$

$$L_{22} = \bar{v}\bar{v} - \overline{(vv)} \tag{48}$$

$$L_{33} = \bar{w}\bar{w} - \overline{(ww)} \tag{49}$$

$$L_{12} = \bar{u}\bar{v} - \overline{(uv)} \tag{50}$$

$$L_{13} = \bar{u}\bar{w} - \overline{(uw)} \tag{51}$$

$$L_{23} = \bar{v}\bar{w} - (vw) \tag{52}$$

The definition of M_{ij} tensor is given by

$$M_{ij} = \kappa^2 |S(\bar{\mathbf{u}})| \left(\frac{\partial \bar{u}_i}{\partial x_j} + \frac{\partial \bar{u}_j}{\partial x_i} - \frac{2}{3} \frac{\partial \bar{u}_k}{\partial x_k} \delta_{ij}\right) - \overline{|S(\mathbf{u})| \left(\frac{\partial u_i}{\partial x_j} + \frac{\partial u_j}{\partial x_i} - \frac{2}{3} \frac{\partial u_k}{\partial x_k} \delta_{ij}\right)},\tag{53}$$

which can be further rewritten for each component as

$$M_{11} = \frac{2}{3} \left(\kappa^2 |S(\bar{\mathbf{u}})| \left(2\frac{\partial \bar{u}}{\partial x} - \frac{\partial \bar{v}}{\partial y} - \frac{\partial \bar{w}}{\partial z} \right) - |\overline{S(\mathbf{u})}| \left(2\frac{\partial u}{\partial x} - \frac{\partial v}{\partial y} - \frac{\partial w}{\partial z} \right) \right), \tag{54}$$

$$M_{22} = \frac{2}{3} \left(\kappa^2 |S(\bar{\mathbf{u}})| \left(2\frac{\partial \bar{v}}{\partial y} - \frac{\partial \bar{u}}{\partial x} - \frac{\partial \bar{w}}{\partial z} \right) - |\overline{S(\mathbf{u})}| \left(2\frac{\partial v}{\partial y} - \frac{\partial u}{\partial x} - \frac{\partial w}{\partial z} \right) \right), \tag{55}$$

$$M_{33} = \frac{2}{3} \left(\kappa^2 |S(\bar{\mathbf{u}})| \left(2\frac{\partial \bar{w}}{\partial z} - \frac{\partial \bar{u}}{\partial x} - \frac{\partial \bar{v}}{\partial y} \right) - |\overline{S(\mathbf{u})}| \left(2\frac{\partial w}{\partial z} - \frac{\partial u}{\partial x} - \frac{\partial v}{\partial y} \right) \right), \tag{56}$$

$$M_{12} = \kappa^2 |S(\bar{\mathbf{u}})| \left(\frac{\partial \bar{u}}{\partial y} + \frac{\partial \bar{v}}{\partial x}\right) - |\overline{S(\mathbf{u})}| \left(\frac{\partial u}{\partial y} + \frac{\partial v}{\partial x}\right),\tag{57}$$

$$M_{13} = \kappa^2 |S(\bar{\mathbf{u}})| \left(\frac{\partial \bar{u}}{\partial z} + \frac{\partial \bar{w}}{\partial x}\right) - |\overline{S(\mathbf{u})}| \left(\frac{\partial u}{\partial z} + \frac{\partial w}{\partial x}\right),\tag{58}$$

$$M_{23} = \kappa^2 |S(\bar{\mathbf{u}})| \left(\frac{\partial \bar{v}}{\partial z} + \frac{\partial \bar{w}}{\partial y}\right) - |\overline{S(\mathbf{u})}| \left(\frac{\partial v}{\partial z} + \frac{\partial w}{\partial y}\right).$$
(59)

The ratio $\kappa = \overline{\Delta}/\Delta > 1$ which is the only input parameter in the dynamic Smagorinsky model. Here, Δ and $\overline{\Delta}$ are the characteristic lengths of the grid filter and the test filter, respectively. In the following section we will develop a consistent filtering operator.

3.5.3. Localized Dynamic Eddy-viscosity Model

As we have mentioned above, the issues associated with the dynamic model which lead to instability and the mathematical inconsistency in pulling C_S outside of the test filter (Kajishima and Taira 2017) make it necessary to formulate more efficient dynamic models like dynamic mixed model or dynamic localization model. Furthermore, a global averaging operator for homogeneous directions defined in the Lilly's model becomes impractical in parallel computing since each processing element has only local field information (e.g., see Brehm (2017) for a recent discussion for the parallelization of stencil-based computing). Therefore, we propose here a dynamic modeling approach using the ensemble average over the local neighboring grid points in a 7-point stencil scheme to calculate $C_S^2 \Delta^2$:

$$(C_S^2 \Delta^2)_{i+1/2,j+1/2,k+1/2} = \frac{\sum_{p=i-2}^{i+3} \sum_{q=j-2}^{j+3} \sum_{r=k-2}^{k+3} (L_{mn} M_{mn})_{p,q,r}}{\sum_{p=i-2}^{i+3} \sum_{q=j-2}^{j+3} \sum_{r=k-2}^{k+3} (M_{mn} M_{mn})_{p,q,r}},$$
(60)

where p, q, and r refer to local grid index in each spatial direction. Here, we also use the Einstein summation notation for tensor indices (i.e., m = 1, 2, 3 and n = 1, 2, 3). Then the eddy viscosity is calculated using $\nu_e = C_S^2 \Delta^2 |S(\mathbf{u})|$ which can be used in Eq. (39) to calculate the subgrid stress terms. Since the coefficient is calculated locally, we refer to this approach as localized dynamic Smagorinsky (LDS) model. This approach shows significant improvement in the estimation of higher resolution flow physics for both compressible and incompressible flows which will be illustrated in Section 4 based on a-posteriori analysis of the numerical test cases.

3.5.4. Optimized Filter Design for the Dynamic Model

Low-pass filters play a central role in LES and have been widely used in most of the dynamic eddy viscosity, approximate deconvolution, and mixed model approaches. Since most of the stateof-the-art closure models require specification of a low-pass filter, a consistent implementation of these filters has become increasingly important for accurate LES computations in geophysical and engineering applications. Although an ideal sharp cut-off filtering approach is utilized in pseudospectral methods, a smoothing operator based approach or discrete filtering implementations have been considered extensively in physical space based finite difference/volume/element formulations (De Stefano and Vasilyev 2002; Vasilyev, Lund, and Moin 1998; Sagaut and Grohens 1999; Najjar and Tafti 1996). Discrete filters are mostly used in dynamic models as test filter, and in explicit filtering models as relaxation filter. The dynamic model utilizes the test filter to approximate the Smagorinsky constant dynamically from the resolved flow field and requires specification of the filter ratio parameter κ between the grid scale and test filter scale. However, many discrete filters designed to eliminate high frequency content of the flows consider a filtering strength parameter with lack of consistent definition of the parameter κ , which has been set $\kappa = 2$ by most of the LES practitioners (Lund 1997) and also, some filters do not attenuate fully within the computational domain (San, Staples, and Iliescu 2015; San 2014, 2016). Again, the padé filter is found to show complete attenuation at the grid cut-off scale (Maulik and San 2018). However, it can be observed in Fig. (1) of Section 3.4, the transfer function for padé filter shows less dissipative characteristics even though the transfer functions for all the filter ratio are attenuating completely. Adding less dissipation can produce an oscillatory or non-smooth solution of the flow field. To resolve these issues associated with regular discrete filters, we develop an optimized form of regular Gaussian discrete filter and utilize it in our proposed localized dynamic model. Gaussian-type filters are frequently used in well established digital image processing community (Oppenheim 1999; Jahne 1997). The expression for a one-dimensional filter can be expressed in the following discrete form (Kajishima and Taira 2017):

$$\bar{f}_j = f_j + \gamma_2 f_j^{(2)} + \gamma_4 f_j^{(4)} + \gamma_6 f_j^{(6)} + \dots,$$
(61)

where for the Gaussian filter,

$$\gamma_2 = \frac{\bar{\Delta}^2}{24}, \ \gamma_4 = \frac{\bar{\Delta}^4}{1152}, \ \gamma_6 = \frac{\bar{\Delta}^6}{82944}, \ \dots$$

Using the expansion of the derivatives, we can control the order of accuracy of the filters. The test filter length $\overline{\Delta}$ can also be used as a control parameter. To formulate the regular Gaussian filter using 7-point stencil central scheme for high-order derivatives:

$$f_j^{(6)} = \frac{1(f_{j-3} + f_{j+3}) - 6(f_{j-2} + f_{j+2}) + 15(f_{j-1} + f_{j+1}) - 20f_j}{\Delta^6} + O(\Delta^2), \tag{62}$$

$$f_j^{(4)} = \frac{-1(f_{j-3} + f_{j+3}) + 12(f_{j-2} + f_{j+2}) - 39(f_{j-1} + f_{j+1}) + 56f_j}{6\Delta^4} + O(\Delta^4), \tag{63}$$

$$f_j^{(2)} = \frac{2(f_{j-3} + f_{j+3}) - 27(f_{j-2} + f_{j+2}) + 270(f_{j-1} + f_{j+1}) - 490f_j}{180\Delta^2} + O(\Delta^6).$$
(64)

Here, Δ is the grid size which is considered as the characteristic length for grid filter. If we use the above equations for high-order derivatives in Eq. (61), we get the following approximation up to

the third term assuming the test filter ratio, $\kappa = \overline{\Delta}/\Delta$:

$$\bar{f}_j = a_0 f_j + a_1 (f_{j-1} + f_{j+1}) + a_2 (f_{j-2} + f_{j+2}) + a_3 (f_{j-3} + f_{j+3}), \tag{65}$$

where the coefficients are

$$a_{0} = 1 - \frac{490}{180} \left(\frac{\kappa^{2}}{24}\right) + \frac{56}{6} \left(\frac{\kappa^{4}}{1152}\right) - 20 \left(\frac{\kappa^{6}}{82944}\right),$$

$$a_{1} = \frac{270}{180} \left(\frac{\kappa^{2}}{24}\right) - \frac{39}{6} \left(\frac{\kappa^{4}}{1152}\right) + 15 \left(\frac{\kappa^{6}}{82944}\right),$$

$$a_{2} = -\frac{27}{180} \left(\frac{\kappa^{2}}{24}\right) + 2 \left(\frac{\kappa^{4}}{1152}\right) - 6 \left(\frac{\kappa^{6}}{82944}\right),$$

$$a_{3} = \frac{2}{180} \left(\frac{\kappa^{2}}{24}\right) - \frac{1}{6} \left(\frac{\kappa^{4}}{1152}\right) + \left(\frac{\kappa^{6}}{82944}\right).$$
(66)

Since the discrete filters are developed in physical space, we transform the filter equation into wave space by a Fourier analysis. This transformation yields the transfer function using the modified transfer function analysis that correlates the Fourier coefficients of the filtered variable , \bar{f}_j and unfiltered variable, f_j . In Fig. (2), the transfer functions of the regular Gaussian filter show a good dissipative property, but does not get fully attenuated for some values of κ . To develop an optimized Gaussian filter, we reduce or optimize the accuracy of higher order derivatives and consider up to the fourth term in Eq. (61). This gives a free modeling parameter α . The new equations for derivatives can be expressed as:

$$f_{j}^{(4)} = \frac{4+\alpha}{15\Delta^{4}}(f_{j-3}+f_{j+3}) - \frac{3+2\alpha}{5\Delta^{4}}(f_{j-2}+f_{j+2}) + \frac{\alpha}{\Delta^{4}}(f_{j-1}+f_{j+1}) + \frac{2-4\alpha}{3\Delta^{4}}f_{j} + O(\Delta^{2}), \quad (67)$$

$$f_{j}^{(2)} = \frac{-4+3\alpha}{45\Delta^{2}}(f_{j-3}+f_{j+3}) + \frac{9-8\alpha}{20\Delta^{2}}(f_{j-2}+f_{j+2}) + \frac{\alpha}{\Delta^{2}}(f_{j-1}+f_{j+1}) - \frac{13+24\alpha}{18\Delta^{2}}f_{j} + O(\Delta^{4}). \quad (68)$$

We use the derivatives above in Eq. (61) to get the filter equation similar to Eq. (65) with new coefficients given by

$$a_{0} = 1 - \left(\frac{13 + 24\alpha}{18}\right) \left(\frac{\kappa^{2}}{24}\right) + \left(\frac{2 - 4\alpha}{3}\right) \left(\frac{\kappa^{4}}{1152}\right),$$

$$a_{1} = \alpha \left(\frac{\kappa^{2}}{24}\right) + \alpha \left(\frac{\kappa^{4}}{1152}\right),$$

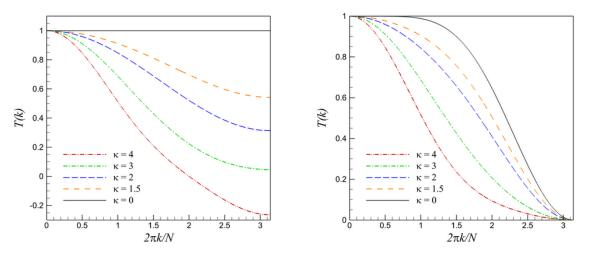
$$a_{2} = \left(\frac{9 - 8\alpha}{20}\right) \left(\frac{\kappa^{2}}{24}\right) - \left(\frac{3 + 2\alpha}{5}\right) \left(\frac{\kappa^{4}}{1152}\right),$$

$$a_{3} = \left(\frac{-4 + 3\alpha}{45}\right) \left(\frac{\kappa^{2}}{24}\right) + \left(\frac{4 + \alpha}{15}\right) \left(\frac{\kappa^{4}}{1152}\right).$$
(69)

We obtain the transfer function of the filter equation using a Fourier transformation. To achieve full attenuation, we set the condition for the transfer function to be 0 at position π in wavenumber space, and get the following expression for α for full attenuation condition:

$$\alpha = \frac{1080 + 16\kappa^2 - \kappa^4}{4\kappa^2(48 + \kappa^2)}.$$
(70)

The transfer functions of the optimized Gaussian filter is shown in Fig. (2) along with the transfer functions for regular Gauss filter to illustrate the improvement achieved through the optimization. It can be clearly observed that the optimized Gaussian filter fully attenuates for all the values of κ at high wavenumber component. Also, the filter is adding dissipation in a consistent manner that with the increase of the filter ratio, κ value, the optimized Gaussian filter is adding more dissipation. We emphasize that the optimized Gaussian filter we presented here can be utilized as a tool to develop more efficient numerical schemes like the proposed localized dynamic model in this paper.



(a) Regular Gaussian filters (see Eq. (65) and Eq. (66))
 (b) Optimized Gaussian filters (see Eq. (65) and Eq. (69))
 Figure 2. Transfer functions of optimized low-pass spatial filters designed for dynamic eddy viscosity models.

4. Numerical Test Problems and Results

The following two numerical test cases have been considered to illustrate the potential of the localized dynamic model proposed in Section (3.5.3) through the comparative analysis between different numerical methods. All the test simulation results are computed in coarse resolutions and compared with the high-resolution WENO-Roe ILES simulation for same test conditions. We denote the high-resolution reference simulation results as HRRS in this paper. Since the physical Re tends to infinity for Euler turbulence, obtaining a reference DNS data is not possible using the available computational resources until now. We, therefore, consider the high-resolution data obtained by the widely used WENO-Roe ILES solver capture most of the physical scales. In this section, we first define the initial conditions of the test cases which is followed by the quantification of the performance of different numerical approaches outlined above in the form of field variables, kinetic energy spectra, and total energy plots.

4.1. 3D Taylor-Green Vortex Problem

As a first step in the comparative analysis of the models, a detailed study is made for a simple case of canonical turbulence case given by the TGV in a nearly incompressible setting. TGV is a well-defined flow that has been used as a prototype for the enhancement of vorticity by vortex stretching, and investigating the dynamics of transition to the turbulence through the nonlinear transfer of kinetic energy among eddies from low wave numbers (large-scales) to high wave numbers (small-scales) (AE Green 1937; Shu et al. 2005; Frisch 1995; Brachet 1991; Brachet et al. 1992).

The single-mode initial condition for TGV involves smooth triple-periodic boundary condition and consists of a first-degree trigonometric polynomial in all three directions. The uniformly spaced computational domain used in all the numerical tests involving TGV is a cubic box with an edge length of 2π . The flow is driven by the following velocity field conditions:

$$u(x, y, z, t = 0) = \frac{2}{\sqrt{3}} (\phi + \frac{2\pi}{3}) \sin(x) \cos(y) \cos(z),$$

$$v(x, y, z, t = 0) = \frac{2}{\sqrt{3}} (\phi - \frac{2\pi}{3}) \cos(x) \sin(y) \cos(z),$$

$$w(x, y, z, t = 0) = \frac{2}{\sqrt{3}} \sin(\phi) \cos(x) \cos(y) \sin(z).$$
(71)

By setting $\phi = 0$ in Eq. (71), the initial flow configuration is found which has 2D streamlines. But for all $t \ge 0$, the flow is three-dimensional. The pressure as a solution of the Poisson equation for the above-given velocity can be expressed as:

$$\rho(x, y, z, t = 0) = 1.0, \tag{72}$$

$$P(x, y, z, t = 0) = P_0 + \frac{\rho}{16} [(\cos(2x) + \cos(2y))(\cos(2z) + 2) - 2].$$
(73)

The value for P_0 is chosen to the limit of reference Mach number (M_0) of 0.08 in our study (i.e., $P_0 = \rho_0/(\gamma M_0^2)$ for the dimensionless constant term). The z-component vorticity iso-surface evolution for our reference high fidelity simulation obtained by using the WENO-Roe solver (HRRS) on 512³ grid resolution is shown in Fig. (3). It can be clearly observed that the scheme captures the behavior of the flow field accurately by t = 10 since from a qualitative point of view, we can observe a considerable scale separation. It is also seen that as the flow evolves according to the nonlinear Euler equations, the flow starts rotating about the vertical z-axis at t = 10. And eventually, at time t = 20, the radius of the vortex core tends to zero and forms a flow singularity. This implies the flow has evolved into turbulent by the time t = 10. The first criterion we use to evaluate the numerical schemes is the time evolution of the total kinetic energy of the solution field, which can be obtained by spatially averaging the instantaneous kinetic energy at all points,

$$E(t) = \frac{1}{V} \int \int \int E(x, y, z, t) dx dy dz, \qquad (74)$$

where V is the volume of the physical domain and E(x, y, z, t) is the instantaneous kinetic energy per unit mass at a particular point in the solution field (i.e., $E = 1/2(u^2 + v^2 + w^2))$). Considering the cell centered values for the velocity components, Eq. (74) can be expressed as following discrete form:

$$E(t) = \frac{1}{N_x N_y N_z} \sum_{i=1}^{N_x} \sum_{j=1}^{N_y} \sum_{k=1}^{N_z} \frac{1}{2} \left(u_{i,j,k}^2(t) + v_{i,j,k}^2(t) + w_{i,j,k}^2(t) \right).$$
(75)

Numerical simulations are limited to times to resolve all of the scales with sufficient accuracy since the nonlinear interactions keep generating smaller scales successively. Still, the total kinetic energy can be a very useful tool to measure the numerical dissipation inherent in a scheme by observing the rate of decrease in the total kinetic energy from its initial value E(0) = 1/8. The second measure of comparison can be obtained from averaged kinetic energy spectral scaling which may be calculated gCFDguide

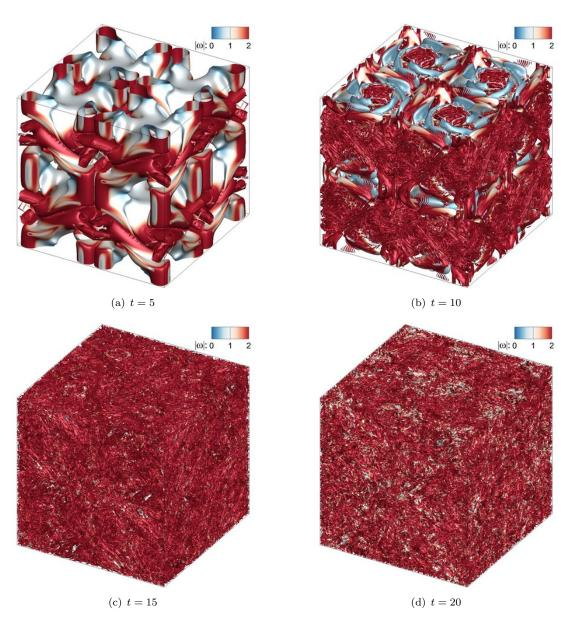


Figure 3. Iso-surfaces for zero Q criterion for the classical 3D TGV decaying problem obtained by the WENO-Roe ILES simulation using 512^3 grid resolution. Evolution of the z-component of the vorticity is shown, and the colors indicate absolute vorticity level.

using the following definition in wave number space (Kida et al. 1990):

$$\hat{E}(\mathbf{k},t) = \frac{1}{2} |\hat{\mathbf{u}}(\mathbf{k},t)|^2,$$

$$= \frac{1}{2} \left(|\hat{u}(\mathbf{k},t)|^2 + |\hat{v}(\mathbf{k},t)|^2 + |\hat{w}(\mathbf{k},t)|^2 \right)$$
(76)

where the velocity components $\hat{u}(\mathbf{k},t), \hat{v}(\mathbf{k},t)$ and $\hat{w}(\mathbf{k},t)$ can be computed using a fast Fourier transform algorithm (Press et al. 1992). An angle averaging of the spectra is then carried out by:

$$E(k,t) = \sum_{k-\frac{1}{2} \le |\mathbf{\hat{k}}| < k+\frac{1}{2}} \hat{E}(\mathbf{\hat{k}},t),$$
(77)

(78)

where

$$k = |\mathbf{k}| = \sqrt{k_x^2 + k_y^2 + k_z^2}$$

The final criterion we consider is the time evolution of vortices by the Q criterion as an a-posteriori analysis. The Q criterion represents the local balance between the shear strain rate and the vorticity magnitude where vortices are defined as areas showing vorticity magnitude dominates the shear strain rate (Kajishima and Taira 2017; Kolář 2007). When the flow becomes turbulent, there can be seen a considerable increase in smaller size vortical structures with the time evolution of Q criterion and also, relative uniformity of the distribution can be seen for TGV due to its isotropic property. Fig. (3) shows the Q criterion for the high fidelity reference simulation where it is apparent that the flow is started to become turbulent at t = 10 with the increase in small-scales. The Q criterion can be expressed as:

$$Q = \frac{1}{4} \left(||\mathbf{\Omega}||^2 - ||\mathbf{S}||^2 \right), \tag{79}$$

where $||\mathbf{\Omega}|| = \sqrt{2\Omega_{ij}\Omega_{ij}}$ and $||\mathbf{S}|| = \sqrt{2S_{ij}S_{ij}}$ are the rate-of-rotation and rate-of-strain tensors, respectively. Using the indicial notation, Q criterion can be rewritten as

$$Q = -\frac{1}{2} \frac{\partial u_i}{\partial x_j} \frac{\partial u_j}{\partial x_i}.$$
(80)

Fig. (6) shows a comparison of kinetic energy evolution plots between different ILES and eddy viscosity schemes for various grid resolutions at t = 10. For ILES cases, it can be easily seen that Rusanov solvers to be more dissipative than the Roe and AUSM solvers, which is expected based on the previous literature (San and Kara 2015; Maulik and San 2017). For coarser resolutions, the Roe and AUSM solvers do not capture the physics well. But the result improves with the increase of grid resolutions. All the eddy viscosity approach results show a good agreement with reference and also capture a wide range of scales. The 128 resolution results provide a good estimation of the high-resolution reference data for all the approaches considered. If we look closely, it can be seen that the localized dynamic model result shows quite a similar result as the reference result at t = 20 whereas the Smagorinsky and the localized dynamic model with relaxation filtering deviates a little. These can be because of the issues associated with the Smagorinsky model considering the model coefficient constant, and the relaxation filtering adds unwanted dissipation in the model which reduces the performance of the model. On the other hand, Fig. (4) shows the kinetic energy evolution for CS + RF scheme which displays a dependence of the dissipative characteristic of this approach on the relaxation filtering scale discussed in Section 3.4. Similar to other schemes, the estimation of the flow physics improves with the increment of grid resolutions in CS + RF scheme too. The 128 resolution results seem to capture all the scales very well for CS + RF scheme. But the spectra plot for $k_e = 0.99k_m$ filtering scale in Fig. (7) shows artificial accumulation of energy even in 128 resolution simulations which is not desirable. The lower values of filtering scale produce a better result because more numerical dissipation is added. Adding more dissipation in the numerical algorithm resolves the issue with accumulating excess energy pile up, but if the system becomes too dissipative, it can not capture the smaller scales in higher wave numbers. From the spectra figures of CS + RF scheme with lower filtering scale, it can be observed that for $k_e = 0.93k_m$, the curve gets dissipated earlier than the higher filtering scale results. Then again from the energy spectra plots for ILES and eddy viscosity schemes in Fig. (7) reveal the ILES schemes are able to capture more scales than CS + RF schemes. But since they are over-dissipative, they do not capture the energy containing eddies. Also, it is again seen that the Rusanov solver is more dissipative than the AUSM and Roe solvers. The eddy viscosity models provide a better approximation than the ILES and CS + RF schemes in a sense that it captures the energy containing eddies because of not being too dissipative like the ILES schemes and also it captures a greater range of scales. It can be observed from the figures that the proposed localized dynamic model provides overall a better estimation with the reference result than the other eddy viscosity models. One can observe the scaling behavior in spectra plots that corresponds to classical Kolmogorov $k^{-5/3}$ scaling law (Kolmogorov 1991) which is expected from 3D isotropic homogeneous turbulence.

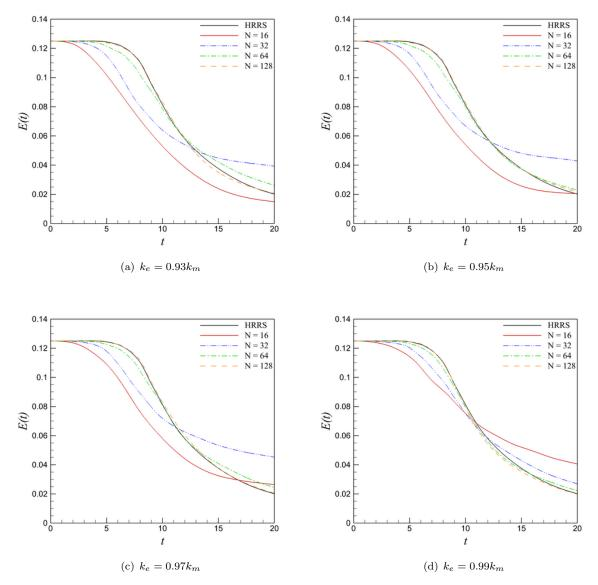


Figure 4. Time evolution of total kinetic energy of the 3D TGV problem on different grid resolutions for CS + RF scheme. N: Grid resolution in each direction, HRRS: High Resolution Reference Simulation.

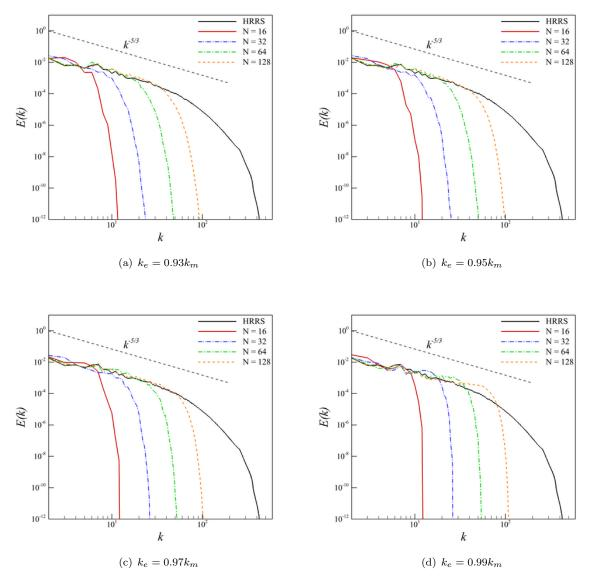


Figure 5. Angle-averaged kinetic energy spectra of the 3D TGV problem on different grid resolutions at t = 10 for CS + RF scheme. The spherical-averaged energy spectra in the inertial range flattens towards the $k^{-5/3}$ scaling that corresponds to classical Kolmogorov theory. N: Grid resolution in each direction, HRRS: High Resolution Reference Simulation.

Fig. (8) shows the Q criterion for TGV flows at time t = 10 by applying different numerical schemes on it as an a-posteriori analysis. We choose to represent the spectra plots at t = 10 since there is more physics to visualize at that time. We consider ILES-Roe scheme as a representative of ILES schemes since it performs better than most of the other ILES schemes. It again shows the ILES schemes are not capturing the energy containing eddies since its too dissipative which validates the result from the statistical analysis. It can also be observed from the CS + RF scheme plots that there are not much scales present for $k_e = 0.93k_m$ and there are too many smaller scales present for $k_e = 0.99k_m$. If we compare the Q criterion plot of $k_e = 0.99k_m$ with reference high-resolution figure at time t = 10, it can be clearly observed the scheme is showing excess energy containing eddies. These results from CS + RF scheme also support the results from the spectra and energy plots that the CS + RF scheme with filtering scale $k_e = 0.99k_m$ provides an over-estimation of the true flow physics. Among the eddy viscosity models, the localized dynamic model is showing more scales similar to the high-resolution simulation result. All of these results lead to the conclusion that overall the localized dynamic model provides a better estimation of the flow physics than all the other schemes of interest in this study. If we observe the comparison spectra plots on 128^3 resolutions in Fig. (9), it supports all the statements we put forth above that the ILES schemes are too dissipative, the CS + RF scheme with lower filtering scale does not capture most of the smaller scales whereas higher filtering scale results are accumulating unrealistic energy and the localized dynamic model is representing the true physics better than the other eddy viscosity and numerical models.

4.2. Shear Layer Turbulence: Kelvin-Helmholtz Instability (KHI)

Since highly compressible flows are governed by Eulerian hyperbolic conservation laws, we consider the classical KHI problem to assess the performance of aforementioned schemes for compressible turbulent flows. The KHI phenomenon is ubiquitous in nature and can be observed through both the experimental observations and numerical simulations. KHI can be referred to as a two-layer system in which a lower density layer floats over a heavier layer, and the layers flow at different velocities. It can occur in a continuous field where velocity shear is present or at the interface between two fluids in different densities or velocities (Thomson 1871; Hwang et al. 2012). The instability is triggered through the growing discontinuous wave (sharp density or discontinuous velocity) at the interface which induces vorticity and eventually transitions into a turbulent field through nonlinear interactions or mixing. The evolution of this instability can be compared across different numerical schemes through the simulation results to give a qualitative and quantitative measurement on the performance of that model (Maulik and San 2017; San and Kara 2015). In our study, we use the averaged kinetic energy spectra and density contour to assess the models statistically and visually. We use a triple periodic square domain with the size of L in each side for our three-dimensional simulations. The \mathbb{R}^3 simulation domain for the test cases is set $(x, y, z) \in$ $[-0.5, 0.5] \times [-0.5, 0.5] \times [-0.5, 0.5]$. The initial conditions are specified as follows:

$$\rho(x, y, z) = \begin{cases}
1.0, & \text{if } |y| \ge 0.25 \\
2.0, & \text{if } |y| < 0.25
\end{cases}$$
(81)

$$P(x, y, z) = 2.5, (82)$$

$$u(x, y, z) = \begin{cases} u_{KHI}, & \text{if } |y| \ge 0.25\\ -u_{KHI}, & \text{if } |y| < 0.25 \end{cases}$$
(83)

$$v(x, y, z) = \lambda \sin(2\pi nx/L), \tag{84}$$

$$w(x, y, z) = \lambda \sin(2\pi n z/L).$$
(85)

Here, the vertical component of the velocity is perturbed using a single-mode sine wave (n = 2, L = 1) and the amplitude of the perturbation is set at $\lambda = 0.01$. Here, u_{KHI} is the shearing velocity magnitude which is used to increase or decrease the compressibility effect in the flow. For the lower value of u_{KHI} , the flow is less compressible due to less shear velocity magnitude at the interface. Fig. (10) shows the evolution of the density field of high-resolution (512³) WENO-Roe ILES scheme for a shearing velocity magnitude of 1.0 i.e., $u_{KHI} = 1.0$. The transition to turbulence can be clearly noticed once the initial instability develops. At t = 5, almost full mixing is observed for this case. We consider the results obtained from this simulation as reference data to quantify the coarser resolution simulations of other numerical schemes. The expression to calculate the average kinetic energy spectrum is formulated similarly as the TGV case (Section (4.1)).

Fig. (11) to Fig. (14) show the angle-averaged kinetic energy spectra for ILES and eddy viscosity models at different resolutions for various shearing velocity magnitudes. We consider presenting the results at t = 5 where the flow becomes fully developed turbulent, and a larger amount of mixing happens. We include the expected $k^{-5/3}$ scaling given by Kolmogorov in the spectra plots. All the

spectra plots obey the Kolmogorov's $5/3^{rd}$ scaling since a flat inertial range is observed in each plot. In Fig. (11), it can be seen that the Rusanov solver is more dissipative than the Roe and AUSM schemes which is expected. Also, the inertial subrange is not developed for Rusanov solver. All the ILES schemes are more dissipative than the eddy viscosity schemes. Another point should be noticed for $u_{KHI} = 0.1$ plots that means in lower compressibility simulations, both the Smagorinsky and localized dynamic model show a narrow spike in the spectrum at high wave number which does not appear later for higher shear velocity simulations. Also, the noises smoothen up for the localized dynamic model with relaxation filter. In Fig. (12), we see the improvement in the eddy viscosity model results from the $u_{KHI} = 0.1$ case while the ILES schemes still remain dissipative. For Fig. (13), more range of scales is captured by the schemes where both the localized dynamic and the localized dynamic model with relaxation filtering show a good estimation of the reference result. For $u_{KHI} = 1.0$ in Fig. (14), the localized dynamic model as well as other eddy viscosity models capture a wide inertial subrange. It can also be observed that the coarser 16 resolution results do not behave well for almost any of the test runs. However, the estimations improve with the increase of grid resolutions for all the schemes, and the 128 resolution runs give the most stable and accurate results for both the ILES and eddy viscosity schemes. For all the values of u_{KHI} , ILES schemes produce over-dissipative results and again, capture less amount of scales than the eddy viscosity schemes. Based on the figures, it can be concluded that the eddy viscosity models produce better approximation statistically with the reference data than ILES schemes.

From Fig. (15) to Fig. (18), it can be observed that for higher relaxation filtering scale values, results are less dissipative but also less stable. Overall, the CS + RF schemes provide a good agreement with the reference simulation data and capture the inertial range very well with the increase of compressibility. But it is also observed that adding less amount of dissipation leads to the nonphysical Gibbs oscillations. For this reason, most of the simulations for $k_e = 0.99k_m$ show nonphysical behavior, and do not converge. In Fig. (16) and Fig. (17), the results for CS + RF scheme with $k_e = 0.99k_m$ filtering scale show an excess energy accumulation over the reference spectrum which leads to a set of full non-converging results in Fig. (18) for $u_{KHI} = 1.0$. Also, we find the results improve with the increase of grid resolutions. CS + RF scheme with $k_e = 0.93k_m$ shows the better approximation for all the values of u_{KHI} than the other CS + RF simulations with different relaxation filtering scales.

For further quantification of the conclusions we have reached so far, we present the time evolution of the density field for various values of u_{KHI} at two different instances (i.e., t = 1 and t = 5) in Fig. (19) to Fig. (26). We select to visualize the density field variable because the density is not a constant for compressible flows. It can be observed that the transition to turbulence starts around t = 1. With the increase of time for a finite value of u_{KHI} , the density gets dissipated which represents the mixing characteristic of compressible flow. And with the increase of compressibility through u_{KHI} , the dissipation gets prominent that means more mixing of density happens in a short time. In Fig. (19), we see the presence of high-density fluid layer in between the lower density fluid layers and the interface is quite smooth at $u_{KHI} = 0.1$. At t = 5, very small amount of vertical mixing is seen for the same less compressible flow in Fig. (20) but the formation of the wave at the interface can be clearly identified. Even though the wave structure is different for all the schemes, still there are similarities in wave structure for ILES-Roe, Smagorinsky and CS + RFscheme with $k_e = 0.93k_m$ which is because these three schemes are most dissipative at $u_{KHI} = 0.1$. At $u_{KHI} = 0.25$ and $u_{KHI} = 0.5$, the wave starts forming early in time, and more mixing can be seen at t = 0.5 for all the schemes. In Fig. (23), the less dissipative CS + RF scheme shows the full mixing of the densities due to excess accumulation of energy whereas ILES-Roe scheme can be clearly visualized as over-dissipative.

Fig. (26) shows that full mixing has happened for all of the schemes at t = 5 except the localized dynamic model which is still showing the presence of the central belt of high density. The reason behind it can be the localized dynamic model is capturing the physics well even for highly compressible flow. It can also be seen the dissipation of the acoustic waves and density around the central belt of the localized dynamic model. Since the reference high-resolution simulation is computed using over-dissipative WENO-Roe ILES scheme, it is expected to get a more dissipative result after a finite time. It is impressive from the localized dynamic model showing better performance at coarse resolution than the higher resolution ILES simulation which indicates the strength of the model than other models under consideration. The comparison figures of the kinetic energy spectra in Fig. (27) to Fig. (30) summarize the discussions above. As we stated before, the ILES spectra on the left are too dissipative for all the values of u_{KHI} . Even though the $u_{KHI} = 0.1$ simulations show some sort of ill prediction in the results, most of the LDS simulations perform better than the results produced by other eddy viscosity models. The right-hand side plots verify that the CS + RF scheme blows up if the added dissipation is not sufficient enough and capture less amount of scales than the LDS model. CS + RF ($k_e = 0.93k_m$) shows over-dissipative result whereas CS + RF ($k_e = 0.99k_m$) results blow up after $u_{KHI} = 0.1$ due to accumulating excess energy pile up at higher wavenumber and eventually, end up making the results unstable.

To provide a comparison between the traditional dynamic eddy viscosity model and proposed localized dynamic eddy viscosity model, we present the Smagorinsky constant and relative eddy viscosity against time in Fig. (31) to Fig. (35) based on a-posteriori analysis of the above numerical test cases. We compute the Smagorinsky constat, C_s homogeneously in all the directions, i.e., we compute C_s in a global sense for the traditional dynamic Smagorinsky model whereas for the localized dynamic Smagorinsky model, we rely on the information of the neighboring stencils to compute C_s . In Fig. (31), we observe that the C_s values asymptotically reach a level between 0.1 and 0.14 for this relatively isotropic flow case. It is expected not to have a substantial difference between traditional dynamic Smagorinsky model and localized dynamic Smagorinsky model for TGV flow because of its isotropic nature. The eddy viscosity plots show that less amount of eddy viscosity is added with the increase of the resolution which indicates the credibility of the high-resolution results.

When the global averaging procedure is applied in all directions for the KHI problem the global dynamic model yields unstable results for high-resolution due to the stratification in the normal direction of the flow field as we can see in Fig. (32) to Fig. (35). Also, as we increase the level of stratification through u_{KHI} parameter, the model becomes unstable earlier for much coarser resolution. One might develop another averaging procedure for only x- and z- directions to stabilize the standard dynamic model in the KHI case. On the other hand, the localized dynamic Smagorinsky model produces stable results even for highly stratified case because of calculating nodal values using the local information of the neighboring nodes. Another benefit of the localized dynamic model over the traditional dynamic model is the MPI parallelization of the scheme since the data transfer for the localized model is required only for the boundary point calculation of the local domain. Therefore, in our approach, we don't require to know all the values of all data points far away from the local point. We have preferred such a local stencil averaging operation primarily due to the underlying firth-order WENO scheme. Therefore, any particular point in the present processing element has already connected those neighboring points. Therefore, it will be computational more tractable than the classical dynamic modeling approach (i.e., in terms of both communication and arithmetic costs). Since communication cost is dominating the arithmetics, we believe that our 7-point averaging stencil arrangement is able to capture the localized eddy viscosity contribution in a computationally effective way.

To show the robustness of the localized dynamic model, we perform an analysis on turbulent Prandtl number (Pr_t) . Pr_t is a dimensionless number which is accounted for the turbulent transport of heat, or for the accurate predication of the interaction or the heat flux exchange across any interface. Generally, Pr_t is defined as the ratio between the momentum and heat transfer diffusivity which can be expressed as $Pr_t = K_m/K_h$. Here K_m and K_h are turbulent or eddy diffusivities for momentum and heat, respectively. Based on the assumption that the turbulent transport of heat or other scalars is same as the transport of momentum, it is used in Reynolds-averaged Navier-Stokes closure schemes as well as LES modeling where eddy viscosities or diffusivity are required (Bou-Zeid et al. 2008; Li, Katul, and Zilitinkevich 2015). As a result, Pr_t has no meaning for ILES and CS + RF models since there is no eddy viscosity or diffusivity present in those cases

(Kays 1994). Since the exchanges of momentum, heat or other scalars are usually generated by shear, buoyancy force or any unstable stratification which is accounted by the Pr_t (Businger 1988; Stensrud 2009; Brutsaert 2005), Pr_t is widely used in LES closures (Moin et al. 1991; Lilly 1992; Bou-Zeid et al. 2008) and has the approximate value of range from 0.7 to 0.92 in the literature. There is another branch of studies on the relationship among Pr_t , instabilities and the exchange of momentum and heat flux (Li and Bou-Zeid 2011; Li, Katul, and Zilitinkevich 2015) which is not inside of the scope of this present study. Fig. (36) shows the averaged kinetic energy spectra plots for both the TGV and KHI flow problems using the localized dynamic eddy viscosity model on 64^3 resolutions. As shown in Fig. (36)(a), the averaged kinetic energy spectra results for the TGV case are not influenced by the Pr_t since TGV is an incompressible flow phenomenon (i.e., $M_0 = 0.08$). On the other hand, Fig. (36)(b) clearly shows that there are variations in the results at low wave number at $u_{KHI} = 0.5$ for the shear layer turbulence test case. To illustrate the effect of Pr_t for KHI case more clearly, we can observe Fig. (36)(c) to Fig. (36)(f). When the value of u_{KHI} is 0.1 and 0.25 that means the flow is less compressible, the spectra for Pr_t above 0.5 show almost constant results for a range up to 1.5 (spectra up to Pr_t value 1.1 are shown in the figures). Yet the more compressible flows with $u_{KHI} = 0.5$ or 1.0 gives fluctuations in low wave number spectra. Overall, it can be said that for all the cases of shear layer problem, the value of Pr_t can be selected over a range of 0.5 to 1.1 without affecting the solution. We can conclude from the above observations that the localized dynamic model shows a good agreement with the existing literature on the value of Pr_t for both incompressible and compressible cases.

5. Summary and Conclusions

We have proposed a localized dynamic approach capable of solving Euler system of equations effectively and accurately to capture a wide range of Euler turbulence flow physics. We have also investigated our proposed model along with some of the most widely used numerical schemes in the case of incompressible decaying turbulence and compressible shear layer turbulence problems. The mean features of the proposed framework are: (i) providing a consistent filter definition for LES studies, (ii) designing a computational framework particularly for numerical schemes with non-dissipative characteristics, and (iii) implementing such schemes locally in a dynamic way. Specifically, we use a sixth-order central reconstruction for minimizing numerical dissipation and utilize an optimized Gaussian filter which has full attenuation property as well as consistent control over the numerical dissipation. Indeed, our model converts the Euler equations to the Navier-Stokes equations using a local and consistent test filtering procedure dynamically.

In order to assess the performance of different schemes, we have considered a high-resolution WENO-Roe ILES simulation as reference for both the TGV and KHI problems. We have used statistical quantities such as averaged kinetic energy spectra and total kinetic energy to quantify the models, and density or Q criterion field variables to visualize the flow physics. To further illustrate the strength of the proposed localized dynamic model, we have shown that the results produced by the model are in accordance with the theory and literature. Overall, the results suggest the robustness of the localized dynamic model to capture a wide range of scales for both compressible and incompressible flows. In future work, we plan to implement the proposed localized dynamic model to solve system of Navier-Stokes or Euler equations in simulating complex flow phenomena.

Acknowledgements

The computing for this project was performed at the High Performance Computing Center at Oklahoma State University.

Disclosure Statement

No potential conflict of interest was reported by the authors.

ORCID

O. San http://orcid.org/0000-0002-2241-4648

References

- Abid, Malek, ME Brachet, Jean Maurer, Caroline Nore, and Patrick Tabeling. 1998. "Experimental and numerical investigations of low-temperature superfluid turbulence." *European Journal of Mechanics-*B/Fluids 17 (4): 665–675.
- AE Green, BA. 1937. "Mechanism of the production of small eddies from large ones." Proceedings of the Royal Society of London A 158 (895): 499–521.
- Araki, Tsunehiko, Makoto Tsubota, and Sergey K Nemirovskii. 2002. "Energy spectrum of superfluid turbulence with no normal-fluid component." *Physical Review Letters* 89 (14): 145301.
- Balsara, Dinshaw S, Sudip Garain, and Chi-Wang Shu. 2016. "An efficient class of WENO schemes with adaptive order." Journal of Computational Physics 326: 780–804.
- Balsara, Dinshaw S, and Chi-Wang Shu. 2000. "Monotonicity preserving weighted essentially non-oscillatory schemes with increasingly high order of accuracy." *Journal of Computational Physics* 160 (2): 405–452.
- Banerjee, Supratik, and Sébastien Galtier. 2013. "Exact relation with two-point correlation functions and phenomenological approach for compressible magnetohydrodynamic turbulence." *Physical Review E* 87 (1): 013019.
- Beck, Andrea D, Thomas Bolemann, David Flad, Hannes Frank, Gregor J Gassner, Florian Hindenlang, and Claus-Dieter Munz. 2014. "High-order discontinuous Galerkin spectral element methods for transitional and turbulent flow simulations." *International Journal for Numerical Methods in Fluids* 76 (8): 522–548.
- Berland, Julien, Philippe Lafon, F Daude, F Crouzet, Christophe Bogey, and Christophe Bailly. 2011. "Filter shape dependence and effective scale separation in large eddy simulations based on relaxation filtering." *Computers & Fluids* 47 (1): 65–74.
- Berselli, Luigi C. 2005. "On the large eddy simulation of the Taylor-Green vortex." Journal of Mathematical Fluid Mechanics 7 (2): S164–S191.
- Bertschinger, Edmund. 1998. "Simulations of structure formation in the universe." Annual Review of Astronomy and Astrophysics 36 (1): 599–654.
- Bidadi, Shreyas, and Sarma L Rani. 2015. "Investigation of numerical viscosities and dissipation rates of second-order TVD-MUSCL schemes for implicit large eddy simulation." *Journal of Computational Physics* 281: 1003–1031.
- Biskamp, D, and E Schwarz. 2001. "On two-dimensional magnetohydrodynamic turbulence." *Physics of Plasmas* 8 (7): 3282–3292.
- Bogey, Christophe, and Christophe Bailly. 2006. "Computation of a high Reynolds number jet and its radiated noise using large eddy simulation based on explicit filtering." Computers & Fluids 35 (10): 1344–1358.
- Borges, Rafael, Monique Carmona, Bruno Costa, and Wai Sun Don. 2008. "An improved weighted essentially non-oscillatory scheme for hyperbolic conservation laws." *Journal of Computational Physics* 227 (6): 3191–3211.
- Boris, JP, FF Grinstein, ES Oran, and RL Kolbe. 1992. "New insights into large eddy simulation." Fluid Dynamics Research 10 (4-6): 199–228.
- Bos, Wouter JT, and J-P Bertoglio. 2006. "Dynamics of spectrally truncated inviscid turbulence." *Physics* of Fluids 18 (7): 071701.
- Bose, Sanjeeb T, Parviz Moin, and Donghyun You. 2010. "Grid-independent large eddy simulation using explicit filtering." *Physics of Fluids* 22 (10): 105103.
- Bou-Zeid, Elie, Nikki Vercauteren, Marc B Parlange, and Charles Meneveau. 2008. "Scale dependence of subgrid-scale model coefficients: an a priori study." *Physics of Fluids* 20 (11): 115106.

- Brachet, ME. 1991. "Direct simulation of three-dimensional turbulence in the Taylor-Green vortex." Fluid Dynamics Research 8 (1-4): 1–8.
- Brachet, ME, M Meneguzzi, A Vincent, H Politano, and PL Sulem. 1992. "Numerical evidence of smooth self-similar dynamics and possibility of subsequent collapse for three-dimensional ideal flows." *Physics of Fluids A: Fluid Dynamics* 4 (12): 2845–2854.
- Brehm, C. 2017. "On consistent boundary closures for compact finite-difference WENO schemes." Journal of Computational Physics 334: 573–581.

Brutsaert, Wilfried. 2005. Hydrology: an introduction. Cambridge University Press, Cambridge, UK.

- Bull, Jonathan R, and Antony Jameson. 2015. "Simulation of the Taylor-Green vortex using high-order flux reconstruction schemes." *AIAA Journal* 53 (9): 2750–2761.
- Bull, Jonathan R, and Antony Jameson. 2016. "Explicit filtering and exact reconstruction of the sub-filter stresses in large eddy simulation." Journal of Computational Physics 306: 117–136.
- Businger, JA. 1988. "A note on the Businger-Dyer profiles." Boundary-Layer Meteorology 42 (1-2): 145–151.
- Carati, Daniele, Sandip Ghosal, and Parviz Moin. 1995. "On the representation of backscatter in dynamic localization models." *Physics of Fluids* 7 (3): 606–616.
- Chai, Xiaochuan, and Krishnan Mahesh. 2012. "Dynamic-equation model for large-eddy simulation of compressible flows." Journal of Fluid Mechanics 699: 385–413.
- Chapman, Dean R. 1979. "Computational aerodynamics development and outlook." AIAA Journal 17 (12): 1293–1313.
- Cichowlas, Cyril, Pauline Bonaïti, Fabrice Debbasch, and Marc Brachet. 2005. "Effective dissipation and turbulence in spectrally truncated Euler flows." *Physical Review Letters* 95 (26): 264502.
- Cocle, Roger, Louis Dufresne, and Grégoire Winckelmans. 2007. "Investigation of multiscale subgrid models for LES of instabilities and turbulence in wake vortex systems." In *Complex Effects in Large Eddy Simulations*, 141–159. Springer.
- Cohen, Ronald H, William P Dannevik, Andris M Dimits, Donald E Eliason, Arthur A Mirin, Ye Zhou, David H Porter, and Paul R Woodward. 2002. "Three-dimensional simulation of a Richtmyer–Meshkov instability with a two-scale initial perturbation." *Physics of Fluids* 14 (10): 3692–3709.
- Collis, S Scott. 2001. "Monitoring unresolved scales in multiscale turbulence modeling." *Physics of Fluids* 13 (6): 1800–1806.
- Črnjarić-Žic, Nelida, S Vuković, and Luka Sopta. 2006. "On different flux splittings and flux functions in WENO schemes for balance laws." Computers & Fluids 35 (10): 1074–1092.
- Davis, SF. 1988. "Simplified second-order Godunov-type methods." SIAM Journal on Scientific and Statistical Computing 9 (3): 445–473.
- De Stefano, Giuliano, and Oleg V Vasilyev. 2002. "Sharp cutoff versus smooth filtering in large eddy simulation." *Physics of Fluids* 14 (1): 362–369.
- Deardorff, James W. 1970. "A numerical study of three-dimensional turbulent channel flow at large Reynolds numbers." Journal of Fluid Mechanics 41 (2): 453–480.
- Denaro, Filippo Maria. 2011. "What does Finite Volume-based implicit filtering really resolve in Large-Eddy Simulations?." Journal of Computational Physics 230 (10): 3849–3883.
- Domaradzki, J Andrzej, Z Xiao, and Piotr K Smolarkiewicz. 2003. "Effective eddy viscosities in implicit large eddy simulations of turbulent flows." *Physics of Fluids* 15 (12): 3890–3893.
- Donat, R, Jose A Font, J Ma Ibánez, and A Marquina. 1998. "A flux-split algorithm applied to relativistic flows." Journal of Computational Physics 146 (1): 58–81.
- Donat, Rosa, and Antonio Marquina. 1996. "Capturing shock reflections: an improved flux formula." Journal of Computational Physics 125 (1): 42–58.
- Drikakis, Dimitris, Christer Fureby, Fernando F Grinstein, and David Youngs. 2007. "Simulation of transition and turbulence decay in the Taylor-Green vortex." *Journal of Turbulence* (8): N20.
- Dumbser, Michael, Arturo Hidalgo, Manuel Castro, Carlos Parés, and Eleuterio F Toro. 2010. "FORCE schemes on unstructured meshes II: Non-conservative hyperbolic systems." Computer Methods in Applied Mechanics and Engineering 199 (9-12): 625–647.
- Fauconnier, Dieter, Christophe Bogey, and Erik Dick. 2013. "On the performance of relaxation filtering for large eddy simulation." *Journal of Turbulence* 14 (1): 22–49.

Frisch, Uriel. 1995. Turbulence: the legacy of AN Kolmogorov. Cambridge university press, Cambridge, UK.

- Garnier, Eric, Michele Mossi, Pierre Sagaut, Pierre Comte, and Michel Deville. 1999. "On the use of shockcapturing schemes for large eddy simulation." *Journal of Computational Physics* 153 (2): 273–311.
- Gassner, Gregor J, Andrew R Winters, and David A Kopriva. 2016. "Split form nodal discontinuous Galerkin

schemes with summation-by-parts property for the compressible Euler equations." Journal of Computational Physics 327: 39–66.

- Germano, Massimo. 2009. "A new deconvolution method for large eddy simulation." *Physics of Fluids* 21 (4): 045107.
- Germano, M. 2015. "The similarity subgrid stresses associated to the approximate Van Cittert deconvolutions." *Physics of Fluids* 27 (3): 035111.
- Germano, Massimo, Ugo Piomelli, Parviz Moin, and William H Cabot. 1991. "A dynamic subgrid-scale eddy viscosity model." *Physics of Fluids A: Fluid Dynamics* 3 (7): 1760–1765.
- Ghosal, Sandip, Thomas S Lund, Parviz Moin, and Knut Akselvoll. 1995. "A dynamic localization model for large eddy simulation of turbulent flows." *Journal of Fluid Mechanics* 286: 229–255.
- Godunov, Sergei Konstantinovich. 1959. "A difference method for numerical calculation of discontinuous solutions of the equations of hydrodynamics." *Matematicheskii Sbornik* 89 (3): 271–306.
- Gottlieb, Sigal, and Chi-Wang Shu. 1998. "Total variation diminishing Runge-Kutta schemes." *Mathematics of Computation* 67 (221): 73–85.
- Grinstein, Fernando F, Len G Margolin, and William J Rider. 2007. *Implicit large eddy simulation: computing turbulent fluid dynamics*. Cambridge university press, Cambridge, UK.
- Gropp, William, Ewing Lusk, and Anthony Skjellum. 1999. Using MPI: portable parallel programming with the message-passing interface. Vol. 1. MIT press, Cambridge, Massachusetts.
- Ha, Youngsoo, Chang Ho Kim, Yeon Ju Lee, and Jungho Yoon. 2013. "An improved weighted essentially non-oscillatory scheme with a new smoothness indicator." *Journal of Computational Physics* 232 (1): 68–86.
- Harten, Ami. 1983. "High resolution schemes for hyperbolic conservation laws." Journal of Computational Physics 49 (3): 357–393.
- Harten, Ami, Bjorn Engquist, Stanley Osher, and Sukumar R Chakravarthy. 1987. "Uniformly high order accurate essentially non-oscillatory schemes, III." In Upwind and High-Resolution Schemes, 218–290. Springer.
- Harten, Amiram, Peter D Lax, and Bram van Leer. 1983. "On upstream differencing and Godunov-type schemes for hyperbolic conservation laws." SIAM Review 25 (1): 35–61.
- Henrick, Andrew K, Tariq D Aslam, and Joseph M Powers. 2005. "Mapped weighted essentially nonoscillatory schemes: achieving optimal order near critical points." *Journal of Computational Physics* 207 (2): 542–567.
- Hu, XY, B Wang, and NA Adams. 2015. "An efficient low-dissipation hybrid weighted essentially non-oscillatory scheme." Journal of Computational Physics 301: 415–424.
- Hu, XY, Q Wang, and Nikolaus Andreas Adams. 2010. "An adaptive central-upwind weighted essentially non-oscillatory scheme." *Journal of Computational Physics* 229 (23): 8952–8965.
- Huang, Cong. 2016. "WENO scheme with new smoothness indicator for Hamilton-Jacobi equation." Applied Mathematics and Computation 290: 21–32.
- Hughes, Thomas JR, Luca Mazzei, and Kenneth E Jansen. 2000. "Large eddy simulation and the variational multiscale method." Computing and Visualization in Science 3 (1-2): 47–59.
- Hwang, K-J, ML Goldstein, MM Kuznetsova, Y Wang, AF Viñas, and DG Sibeck. 2012. "The first in situ observation of Kelvin-Helmholtz waves at high-latitude magnetopause during strongly dawnward interplanetary magnetic field conditions." *Journal of Geophysical Research: Space Physics* 117 (A8).
- Hyman, James M, Robert J Knapp, and James C Scovel. 1992. "High order finite volume approximations of differential operators on nonuniform grids." *Physica D: Nonlinear Phenomena* 60 (1-4): 112–138.
- Jahne, Bernd. 1997. "Digital image processing: Concepts, algorithms, and scientific aplications." Berlin, Heildelberg: Springer-Verlag 570.
- Jiang, Guang-Shan, and Chi-Wang Shu. 1996. "Efficient implementation of weighted ENO schemes." Journal of Computational Physics 126 (1): 202–228.
- Kajishima, Takeo, and Kunihiko Taira. 2017. Computational Fluid Dynamics. Springer, New York.
- Karaca, M, N Lardjane, and I Fedioun. 2012. "Implicit Large Eddy Simulation of high-speed non-reacting and reacting air/H2 jets with a 5th order WENO scheme." Computers & Fluids 62: 25–44.
- Kawamura, Tetuya, Hideo Takami, and Kunio Kuwahara. 1986. "Computation of high Reynolds number flow around a circular cylinder with surface roughness." *Fluid Dynamics Research* 1 (2): 145.
- Kays, William M. 1994. "Turbulent Prandtl numberwhere are we?." Journal of Heat Transfer 116 (2): 284–295.
- Kida, Shigeo, Youichi Murakami, Koji Ohkitani, and Michio Yamada. 1990. "Energy and flatness spectra in

a forced turbulence." Journal of the Physical Society of Japan 59 (12): 4323–4330.

- Kim, Chang Ho, Youngsoo Ha, and Jungho Yoon. 2016. "Modified non-linear weights for fifth-order weighted essentially non-oscillatory schemes." *Journal of Scientific Computing* 67 (1): 299–323.
- Kitamura, Keiichi, and Atsushi Hashimoto. 2016. "Reduced dissipation AUSM-family fluxes: HR-SLAU2 and HR-AUSM+-up for high resolution unsteady flow simulations." Computers & Fluids 126: 41–57.
- Kolář, Václav. 2007. "Vortex identification: New requirements and limitations." International Journal of Heat and Fluid Flow 28 (4): 638–652.
- Kolmogorov, Andrey Nikolaevich. 1991. "The local structure of turbulence in incompressible viscous fluid for very large Reynolds numbers." *Proceedings of the Royal Society of London A* 434 (1890): 9–13.
- Kosović, Branko, Dale I Pullin, and Ravi Samtaney. 2002. "Subgrid-scale modeling for large eddy simulations of compressible turbulence." *Physics of Fluids* 14 (4): 1511–1522.
- Kraichnan, Robert H, and David Montgomery. 1980. "Two-dimensional turbulence." Reports on Progress in Physics 43 (5): 547.
- Krstulovic, Giorgio, and Marc-Etienne Brachet. 2008. "Two-fluid model of the truncated Euler equations." *Physica D: Nonlinear Phenomena* 237 (14-17): 2015–2019.
- Laney, Culbert B. 1998. Computational gasdynamics. Cambridge university press, Cambridge, UK.
- Lax, Peter D. 1954. "Weak solutions of nonlinear hyperbolic equations and their numerical computation." Communications on Pure and Applied Mathematics 7 (1): 159–193.
- Lee, Theodore Kai, and Xiaolin Zhong. 1999. "Spurious numerical oscillations in simulation of supersonic flows using shock-capturing schemes." AIAA Journal 37 (3): 313–319.
- Lele, Sanjiva K. 1992. "Compact finite difference schemes with spectral-like resolution." Journal of Computational Physics 103 (1): 16–42.
- Li, Dan, and Elie Bou-Zeid. 2011. "Coherent structures and the dissimilarity of turbulent transport of momentum and scalars in the unstable atmospheric surface layer." *Boundary-Layer Meteorology* 140 (2): 243–262.
- Li, Dan, Gabriel G Katul, and Sergej S Zilitinkevich. 2015. "Revisiting the turbulent Prandtl number in an idealized atmospheric surface layer." Journal of the Atmospheric Sciences 72 (6): 2394–2410.
- Lilly, Douglas K. 1992. "A proposed modification of the Germano subgrid-scale closure method." *Physics of Fluids A: Fluid Dynamics* 4 (3): 633–635.
- Liou, Meng-Sing. 2001. "Ten years in the making-AUSM-family." In 15th AIAA Computational Fluid Dynamics Conference, 2521.
- Liou, Meng-Sing, and Christopher J Steffen Jr. 1993. "A new flux splitting scheme." Journal of Computational Physics 107 (1): 23–39.
- Liu, Xu-Dong, Stanley Osher, and Tony Chan. 1994. "Weighted essentially non-oscillatory schemes." Journal of Computational Physics 115 (1): 200–212.
- Liu, Yingjie, Chi-Wang Shu, Eitan Tadmor, and Mengping Zhang. 2007. "Central discontinuous Galerkin methods on overlapping cells with a nonoscillatory hierarchical reconstruction." SIAM Journal on Numerical Analysis 45 (6): 2442–2467.
- Lund, TS. 1997. "On the use of discrete filters for large eddy simulation." Annual Research Briefs 83–95.
- Lund, TS. 2003. "The use of explicit filters in large eddy simulation." Computers & Mathematics with Applications 46 (4): 603–616.
- Mac Low, Mordecai-Mark, and Ralf S Klessen. 2004. "Control of star formation by supersonic turbulence." *Reviews of Modern Physics* 76 (1): 125.
- Majda, Andrew, and Xiaoming Wang. 2006. Nonlinear dynamics and statistical theories for basic geophysical flows. Cambridge University Press, Cambridge, UK.
- Martín, M Pino, Ellen M Taylor, Minwei Wu, and V Gregory Weirs. 2006. "A bandwidth-optimized WENO scheme for the effective direct numerical simulation of compressible turbulence." *Journal of Computational Physics* 220 (1): 270–289.
- Mathew, Joseph, Holger Foysi, and Rainer Friedrich. 2006. "A new approach to LES based on explicit filtering." International Journal of Heat and Fluid Flow 27 (4): 594–602.
- Mathew, Joseph, Richard Lechner, Holger Foysi, Joern Sesterhenn, and Rainer Friedrich. 2003. "An explicit filtering method for large eddy simulation of compressible flows." *Physics of Fluids* 15 (8): 2279–2289.
- Matsumoto, Yosuke, and Masahiro Hoshino. 2004. "Onset of turbulence induced by a Kelvin-Helmholtz vortex." *Geophysical Research Letters* 31 (2).
- Matsuyama, Shingo. 2014. "Performance of all-speed AUSM-family schemes for DNS of low Mach number turbulent channel flow." Computers & Fluids 91: 130–143.

- Maulik, Romit, and Omer San. 2017. "Resolution and energy dissipation characteristics of implicit LES and explicit filtering models for compressible turbulence." *Fluids* 2 (2): 14.
- Maulik, Romit, and Omer San. 2018. "Explicit and implicit LES closures for Burgers turbulence." Journal of Computational and Applied Mathematics 327: 12–40.
- Maulik, R, O San, and R Behera. 2018. "An adaptive multilevel wavelet framework for scale-selective WENO reconstruction schemes." International Journal for Numerical Methods in Fluids 87 (5): 239–269.
- Meneveau, Charles, and Joseph Katz. 2000. "Scale-invariance and turbulence models for large eddy simulation." Annual Review of Fluid Mechanics 32 (1): 1–32.
- Moin, Parviz. 2002. "Advances in large eddy simulation methodology for complex flows." International Journal of Heat and Fluid Flow 23 (5): 710–720.
- Moin, Parviz, Kyle Squires, W Cabot, and Sangsan Lee. 1991. "A dynamic subgrid-scale model for compressible turbulence and scalar transport." *Physics of Fluids* 3 (11): 2746–2757.
- Moura, RC, Gianmarco Mengaldo, Joaquim Peiró, and SJ Sherwin. 2017. "On the eddy-resolving capability of high-order discontinuous Galerkin approaches to implicit LES/under-resolved DNS of Euler turbulence." Journal of Computational Physics 330: 615–623.
- Najafi-Yazdi, Alireza, M Najafi-Yazdi, and Luc Mongeau. 2015. "A high resolution differential filter for large eddy simulation: Toward explicit filtering on unstructured grids." Journal of Computational Physics 292: 272–286.
- Najjar, FM, and DK Tafti. 1996. "Study of discrete test filters and finite difference approximations for the dynamic subgrid-scale stress model." *Physics of Fluids* 8 (4): 1076–1088.
- Norman, ML, K-HA Winkler, Larry Smarr, and MD Smith. 1982. "Structure and dynamics of supersonic jets." Astronomy and Astrophysics 113: 285–302.
- Oppenheim, Alan V. 1999. Discrete-time signal processing. Pearson Education India.
- Parent, Bernard. 2012. "Positivity-preserving high-resolution schemes for systems of conservation laws." Journal of Computational Physics 231 (1): 173–189.
- Park, Noma, Sungwon Lee, Jungil Lee, and Haecheon Choi. 2006. "A dynamic subgrid-scale eddy viscosity model with a global model coefficient." *Physics of Fluids* 18 (12): 125109.
- Piomelli, Ugo. 1999. "Large eddy simulation: achievements and challenges." *Progress in Aerospace Sciences* 35 (4): 335–362.
- Piomelli, Ugo, and Junhui Liu. 1995. "Large-eddy simulation of rotating channel flows using a localized dynamic model." *Physics of Fluids* 7 (4): 839–848.
- Pirozzoli, Sergio. 2011. "Numerical methods for high-speed flows." Annual Review of Fluid Mechanics 43: 163–194.
- Pope, Stephen B. 2001. Turbulent flows. Cambridge University Press, Cambridge, UK.
- Porter, David H, A Pouquet, and Paul R Woodward. 1994. "Kolmogorov-like spectra in decaying threedimensional supersonic flows." *Physics of Fluids* 6 (6): 2133–2142.
- Press, William H, Saul A Teukolsky, William T Vetterling, and Brian P Flannery. 1992. "Numerical Recipes in Fortran 77. 1992." Cambridge University, New York.
- Pruett, C David, and Nikolaus A Adams. 2000. "A priori analyses of three subgrid-scale models for oneparameter families of filters." *Physics of Fluids* 12 (5): 1133–1142.
- Qi, Wanming, and JB Marston. 2014. "Hyperviscosity and statistical equilibria of Euler turbulence on the torus and the sphere." Journal of Statistical Mechanics: Theory and Experiment 2014 (7): P07020.
- Roe, Philip L. 1981. "Approximate Riemann solvers, parameter vectors, and difference schemes." Journal of Computational Physics 43 (2): 357–372.
- Rusanov, Viktor Vladimirovich. 1961. "The calculation of the interaction of non-stationary shock waves with barriers." Zhurnal Vychislitel'noi Matematiki i Matematicheskoi Fiziki 1 (2): 267–279.
- Russell, Christopher T, and RC Elphic. 1979. "Observation of magnetic flux ropes in the Venus ionosphere." Nature 279 (5714): 616.
- Sagaut, Pierre. 2006. Large eddy simulation for incompressible flows: an introduction. Springer Science & Business Media.
- Sagaut, P, and R Grohens. 1999. "Discrete filters for large eddy simulation." International Journal for Numerical Methods in Fluids 31 (8): 1195–1220.
- Salvetti, MV, and S Banerjee. 1995. "A priori tests of a new dynamic subgrid-scale model for finite-difference large eddy simulations." *Physics of Fluids* 7 (11): 2831–2847.
- San, O. 2014. "A dynamic eddy-viscosity closure model for large eddy simulations of two-dimensional decaying turbulence." International Journal of Computational Fluid Dynamics 28 (6-10): 363–382.

- San, O. 2016. "Analysis of low-pass filters for approximate deconvolution closure modelling in onedimensional decaying Burgers turbulence." International Journal of Computational Fluid Dynamics 30 (1): 20–37.
- San, Omer, and Kursat Kara. 2014. "Numerical assessments of high-order accurate shock capturing schemes: Kelvin-Helmholtz type vortical structures in high-resolutions." Computers & Fluids 89: 254–276.
- San, Omer, and Kursat Kara. 2015. "Evaluation of Riemann flux solvers for WENO reconstruction schemes: Kelvin-Helmholtz instability." Computers & Fluids 117: 24–41.
- San, Omer, and Anne E Staples. 2012. "High-order methods for decaying two-dimensional homogeneous isotropic turbulence." Computers & Fluids 63: 105–127.
- San, Omer, Anne E Staples, and Traian Iliescu. 2015. "A posteriori analysis of low-pass spatial filters for approximate deconvolution large eddy simulations of homogeneous incompressible flows." International Journal of Computational Fluid Dynamics 29 (1): 40–66.
- Sckopke, N, G Paschmann, G Haerendel, BU Ö Sonnerup, SJ Bame, TG Forbes, EW Hones, and CT Russell. 1981. "Structure of the low-latitude boundary layer." *Journal of Geophysical Research: Space Physics* 86 (A4): 2099–2110.
- Shu, Chi-Wang. 1998. "Essentially non-oscillatory and weighted essentially non-oscillatory schemes for hyperbolic conservation laws." In Advanced Numerical Approximation of Nonlinear Hyperbolic Equations, 325–432. Springer.
- Shu, Chi-Wang. 1999. "High order ENO and WENO schemes for computational fluid dynamics." In High-Order Methods for Computational Physics, 439–582. Springer.
- Shu, Chi-Wang, Wai-Sun Don, David Gottlieb, Oleg Schilling, and Leland Jameson. 2005. "Numerical convergence study of nearly incompressible, inviscid Taylor-Green vortex flow." Journal of Scientific Computing 24 (1): 1–27.
- Shu, Chi-Wang, and Stanley Osher. 1988. "Efficient implementation of essentially non-oscillatory shock-capturing schemes." Journal of Computational Physics 77 (2): 439–471.
- Smagorinsky, Joseph. 1963. "General circulation experiments with the primitive equations: I. The basic experiment." Monthly Weather Review 91 (3): 99–164.
- Smagorinsky, Joseph. 1993. "Some historical remarks on the use of nonlinear viscosities." Large Eddy Simulation of Complex Engineering and Geophysical Flows 1: 69–106.
- Staquet, Chantal, and Joël Sommeria. 2002. "Internal gravity waves: from instabilities to turbulence." Annual Review of Fluid Mechanics 34 (1): 559–593.
- Stecca, Guglielmo, Annunziato Siviglia, and Eleuterio F Toro. 2010. "Upwind-biased FORCE schemes with applications to free-surface shallow flows." Journal of Computational Physics 229 (18): 6362–6380.
- Stensrud, David J. 2009. Parameterization schemes: keys to understanding numerical weather prediction models. Cambridge University Press, Cambridge, UK.
- Stolz, S, and Nikolaus A Adams. 1999. "An approximate deconvolution procedure for large eddy simulation." *Physics of Fluids* 11 (7): 1699–1701.
- Stolz, S, Nikolaus A Adams, and Leonhard Kleiser. 2001. "An approximate deconvolution model for large eddy simulation with application to incompressible wall-bounded flows." *Physics of Fluids* 13 (4): 997– 1015.
- Thomson, William. 1871. "XLVI. Hydrokinetic solutions and observations." The London, Edinburgh, and Dublin Philosophical Magazine and Journal of Science 42 (281): 362–377.
- Thornber, Ben, Andrew Mosedale, and Dimitris Drikakis. 2007. "On the implicit large eddy simulations of homogeneous decaying turbulence." Journal of Computational Physics 226 (2): 1902–1929.
- Titarev, VA, and EF Toro. 2005. "WENO schemes based on upwind and centred TVD fluxes." Computers & Fluids 34 (6): 705–720.
- Titarev, Vladimir A, and Eleuterio F Toro. 2004. "Finite-volume WENO schemes for three-dimensional conservation laws." *Journal of Computational Physics* 201 (1): 238–260.
- Toro, Eleuterio F. 2009. "The HLL and HLLC Riemann solvers." In *Riemann Solvers and Numerical Methods* for Fluid Dynamics, 315–344. Springer.
- Toro, Eleuterio F. 2013. *Riemann solvers and numerical methods for fluid dynamics: a practical introduction*. Springer Science & Business Media.
- Vasilyev, Oleg V, Thomas S Lund, and Parviz Moin. 1998. "A general class of commutative filters for LES in complex geometries." Journal of Computational Physics 146 (1): 82–104.
- Vermeire, Brian C, Siva Nadarajah, and Paul G Tucker. 2016. "Implicit large eddy simulation using the highorder correction procedure via reconstruction scheme." International Journal for Numerical Methods in

Fluids 82 (5): 231-260.

- Villard, L, P Angelino, A Bottino, SJ Allfrey, R Hatzky, Y Idomura, O Sauter, and TM Tran. 2004. "First principles based simulations of instabilities and turbulence." *Plasma Physics and Controlled Fusion* 46 (12B): B51.
- Visbal, Miguel R, and Datta V Gaitonde. 2002. "On the use of higher-order finite-difference schemes on curvilinear and deforming meshes." Journal of Computational Physics 181 (1): 155–185.
- Vorobev, Anatoliy, and Oleg Zikanov. 2008. "Smagorinsky constant in LES modeling of anisotropic MHD turbulence." Theoretical and Computational Fluid Dynamics 22 (3-4): 317–325.
- Vreman, AW. 2004. "An eddy-viscosity subgrid-scale model for turbulent shear flow: Algebraic theory and applications." *Physics of Fluids* 16 (10): 3670–3681.
- Vreman, Bert, Bernard Geurts, and Hans Kuerten. 1994. "On the formulation of the dynamic mixed subgridscale model." *Physics of Fluids* 6 (12): 4057–4059.
- Watanabe, Tomoaki, Yasuhiko Sakai, Kouji Nagata, Yasumasa Ito, and Toshiyuki Hayase. 2016. "Implicit large eddy simulation of a scalar mixing layer in fractal grid turbulence." *Physica Scripta* 91 (7): 074007.
- Wong, Man Long, and Sanjiva K Lele. 2017. "High-order localized dissipation weighted compact nonlinear scheme for shock-and interface-capturing in compressible flows." *Journal of Computational Physics* 339: 179–209.
- Yamamoto, S, and H Daiguji. 1993. "Higher-order-accurate upwind schemes for solving the compressible Euler and Navier-Stokes equations." Computers & Fluids 22 (2-3): 259–270.
- You, Donghyun, Rajat Mittal, Meng Wang, and Parviz Moin. 2004. "Computational methodology for large eddy simulation of tip-clearance flows." AIAA Journal 42 (2): 271–279.
- Zang, Yan, Robert L Street, and Jeffrey R Koseff. 1993. "A dynamic mixed subgrid-scale model and its application to turbulent recirculating flows." *Physics of Fluids A: Fluid Dynamics* 5 (12): 3186–3196.
- Zhang, Fan, Jun Liu, Biaosong Chen, and Wanxie Zhong. 2017. "A robust low-dissipation AUSM-family scheme for numerical shock stability on unstructured grids." *International Journal for Numerical Methods* in Fluids 84 (3): 135–151.
- Zhang, Yong-Tao, Jing Shi, Chi-Wang Shu, and Ye Zhou. 2003. "Numerical viscosity and resolution of highorder weighted essentially nonoscillatory schemes for compressible flows with high Reynolds numbers." *Physical Review E* 68 (4): 046709.
- Zhang, Yong-Tao, Chi-Wang Shu, and Ye Zhou. 2006. "Effects of shock waves on Rayleigh-Taylor instability." *Physics of Plasmas* 13 (6): 062705.
- Zhao, S, N Lardjane, and I Fedioun. 2014. "Comparison of improved finite-difference WENO schemes for the implicit large eddy simulation of turbulent non-reacting and reacting high-speed shear flows." Computers & Fluids 95: 74–87.
- Zhou, Ye. 2017a. "Rayleigh–Taylor and Richtmyer-Meshkov instability induced flow, turbulence, and mixing. I." *Physics Reports* 720-722: 1–136.
- Zhou, Ye. 2017b. "Rayleigh–Taylor and Richtmyer-Meshkov instability induced flow, turbulence, and mixing. II." *Physics Reports* 723-725: 1–160.
- Zhou, Ye, Fernando F Grinstein, Adam J Wachtor, and Brian M Haines. 2014. "Estimating the effective Reynolds number in implicit large eddy simulation." *Physical Review E* 89 (1): 013303.
- Zhou, Ye, and Ben Thornber. 2016. "A comparison of three approaches to compute the effective Reynolds number of the implicit Large-Eddy simulations." Journal of Fluids Engineering 138 (7): 070905.

gCFDguide

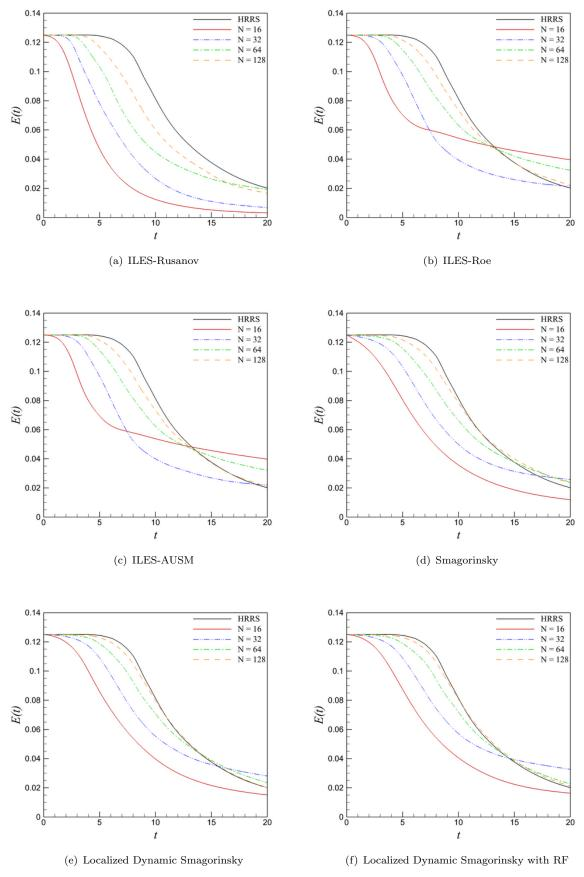


Figure 6. Time evolution of total kinetic energy of the 3D TGV problem on different grid resolutions for ILES and Eddy viscosity schemes. N: Grid resolution in each direction, HRRS: High Resolution Reference Simulation.

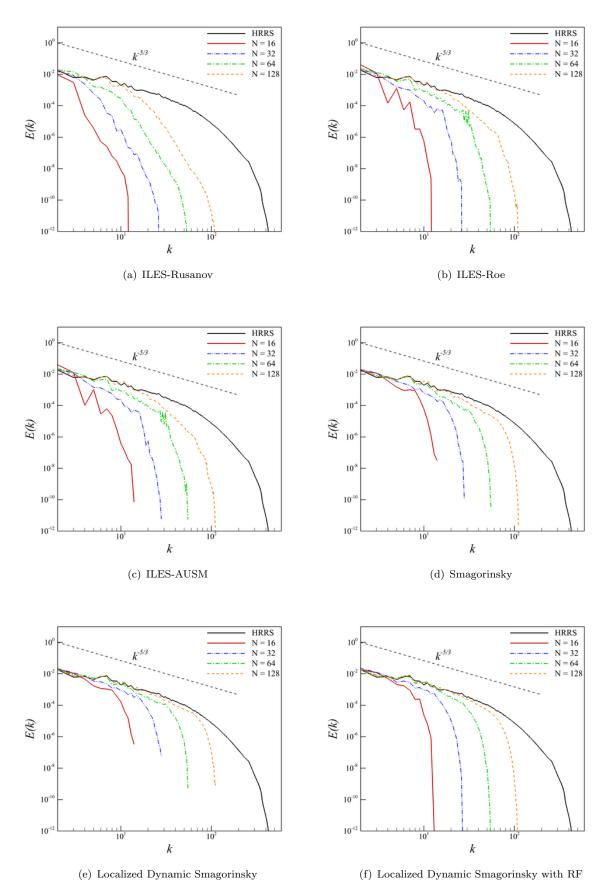
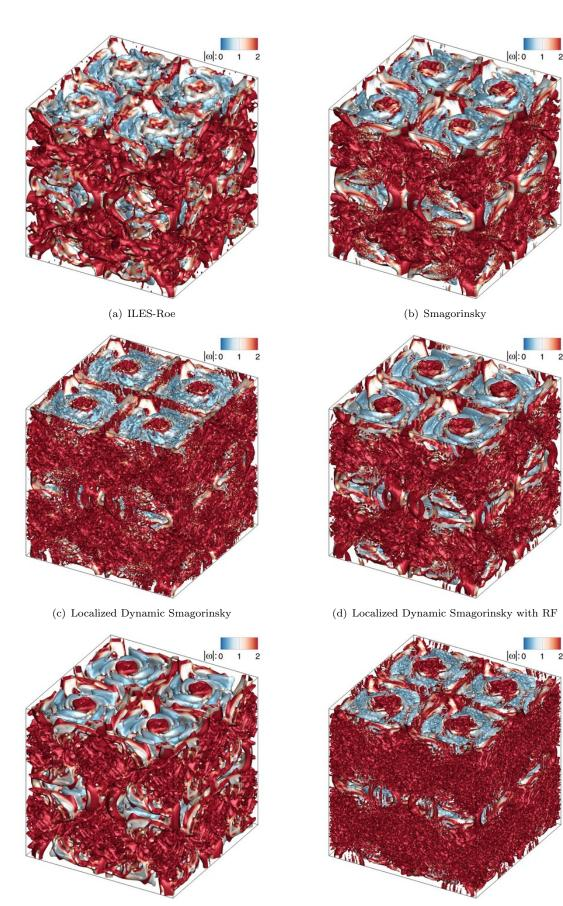


Figure 7. Angle-averaged kinetic energy spectra of the 3D TGV problem on different grid resolutions at t = 10 for ILES and Eddy viscosity schemes. The spherical-averaged energy spectra in the inertial range flatten towards the $k^{-5/3}$ scaling that corresponds to classical Kolmogorov theory. N: Grid resolution in each direction, HRRS: High Resolution Reference Simulation.



(e) $CS + RF (k_e = 0.93k_m)$

(f) $CS + RF (k_e = 0.99k_m)$

Figure 8. Iso-surfaces for zero Q criterion for the 3D TGV decaying problem on the 128^3 grid resolution at t = 10 from different schemes. Evolution of the z-component of the vorticity is shown and the colors indicate absolute vorticity level.

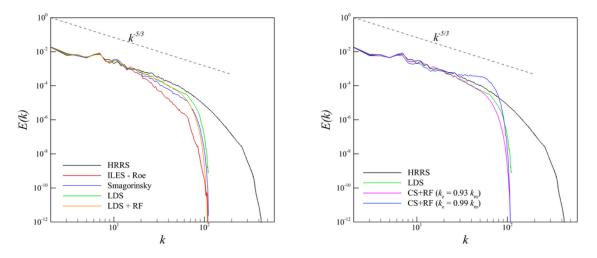


Figure 9. Comparison of the angle-averaged kinetic energy spectra for the 3D TGV decaying problem on the 128^3 grid resolution at t = 10 computed by different schemes. Left: Comparison of ILES and eddy viscosity model with the LDS model. Right: Comparison of CS + RF models with the LDS model. HRRS: High Resolution Reference Simulation, LDS: Localized Dynamic Smagorinsky and LDS+RF: Localized Dynamic Smagorinsky with Relaxation Filtering.

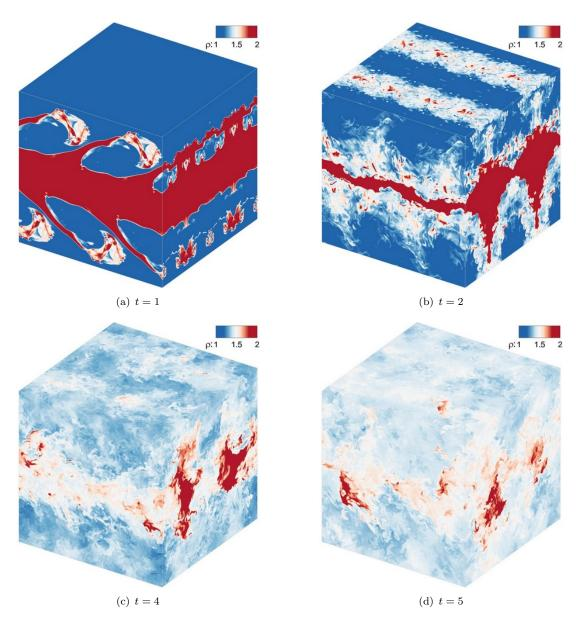


Figure 10. Time evolution of density field for the 3D KHI problem with $u_{KHI} = 1.0$ obtained by the WENO-Roe ILES simulation using 512^3 grid resolution. Colors indicate absolute density level.

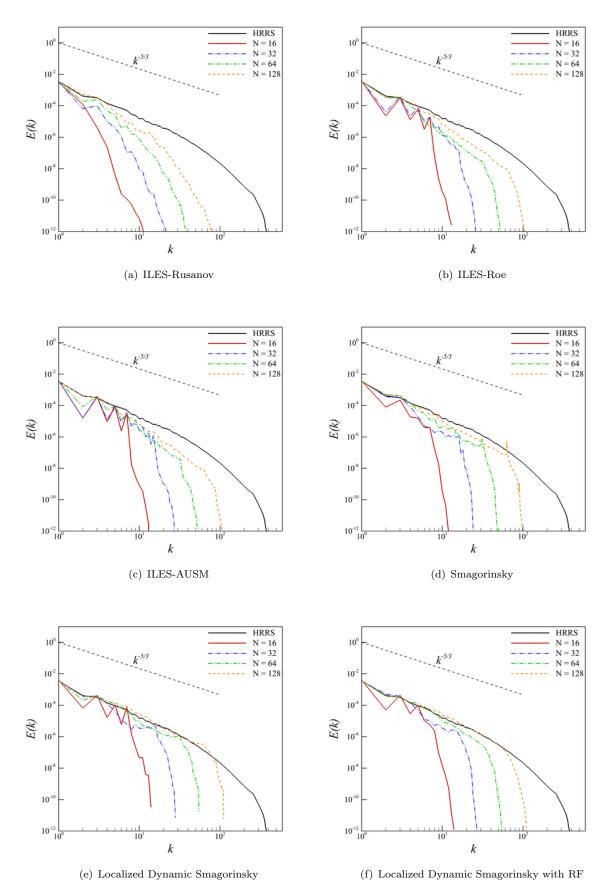


Figure 11. Angle-averaged kinetic energy spectra of the 3D KHI problem with $u_{KHI} = 0.1$ on different grid resolutions at t = 5 for ILES and Eddy viscosity schemes. The spherical-averaged energy spectra in the inertial range flatten towards the $k^{-5/3}$ scaling that corresponds to classical Kolmogorov theory. N: Grid resolution in each direction, HRRS: High Resolution Reference Simulation.

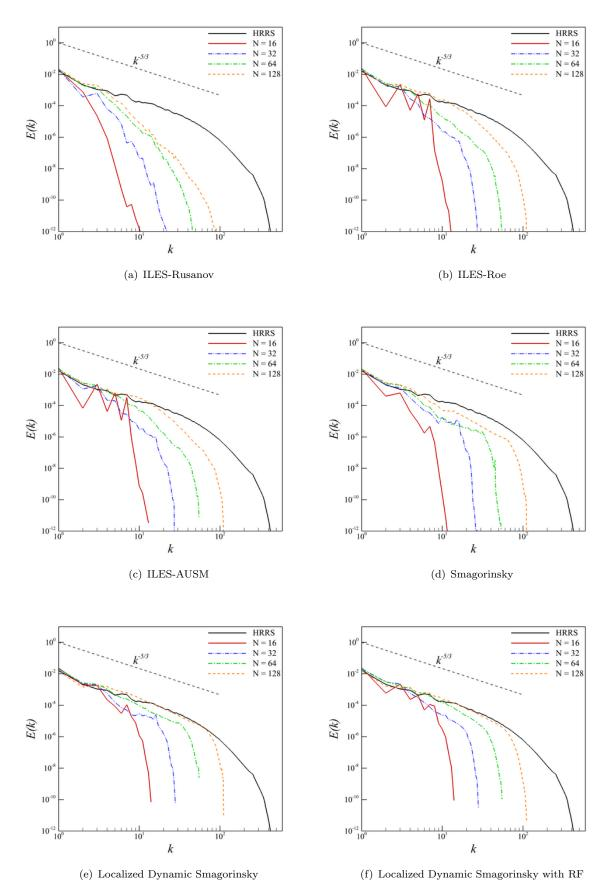


Figure 12. Angle-averaged kinetic energy spectra of the 3D KHI problem with $u_{KHI} = 0.25$ on different grid resolutions at t = 5 for ILES and Eddy viscosity schemes. The spherical-averaged energy spectra in the inertial range flatten towards the $k^{-5/3}$ scaling that corresponds to classical Kolmogorov theory. N: Grid resolution in each direction, HRRS: High Resolution Reference Simulation.

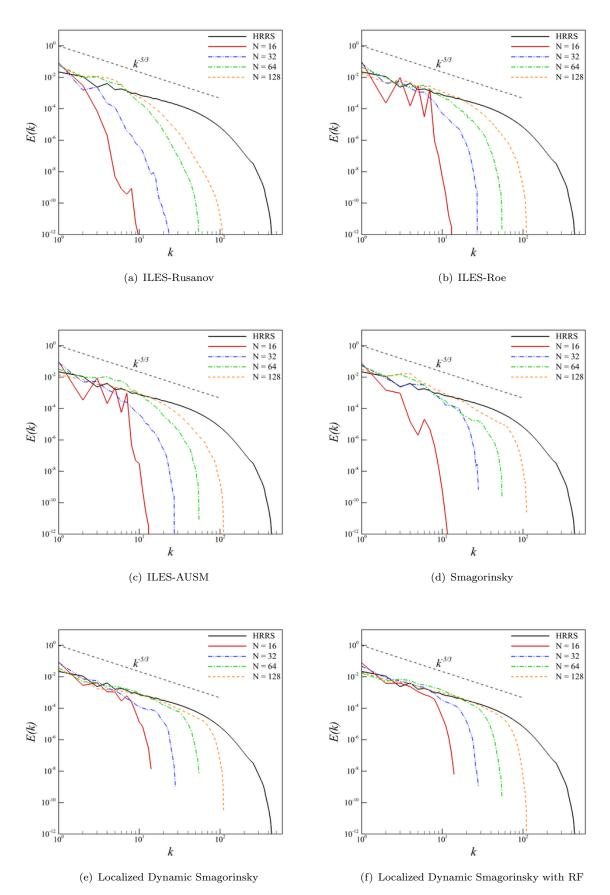


Figure 13. Angle-averaged kinetic energy spectra of the 3D KHI problem with $u_{KHI} = 0.5$ on different grid resolutions at t = 5 for ILES and Eddy viscosity schemes. The spherical-averaged energy spectra in the inertial range flatten towards the $k^{-5/3}$ scaling that corresponds to classical Kolmogorov theory. N: Grid resolution in each direction, HRRS: High Resolution Reference Simulation.

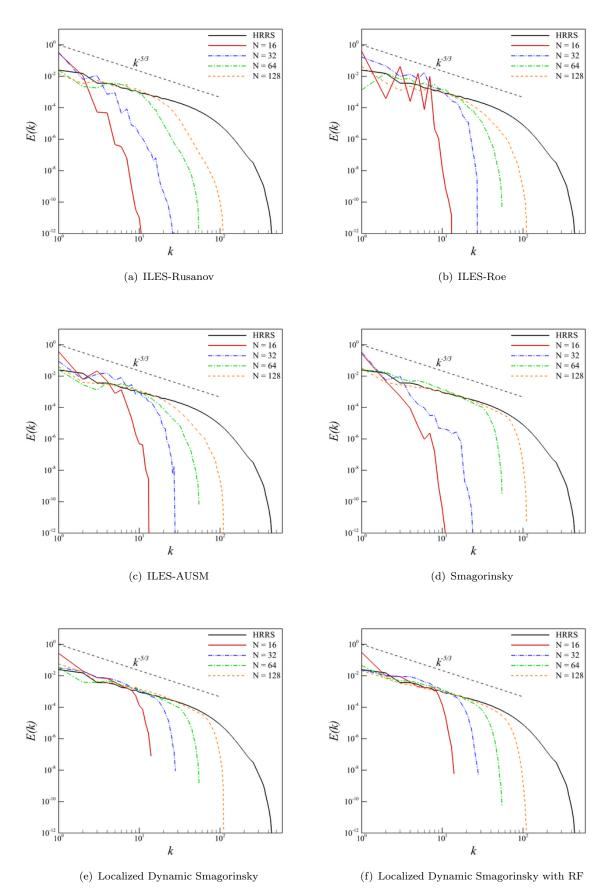


Figure 14. Angle-averaged kinetic energy spectra of the 3D KHI problem with $u_{KHI} = 1.0$ on different grid resolutions at t = 5 for ILES and Eddy viscosity schemes. The spherical-averaged energy spectra in the inertial range flatten towards the $k^{-5/3}$ scaling that corresponds to classical Kolmogorov theory. N: Grid resolution in each direction, HRRS: High Resolution Reference Simulation.

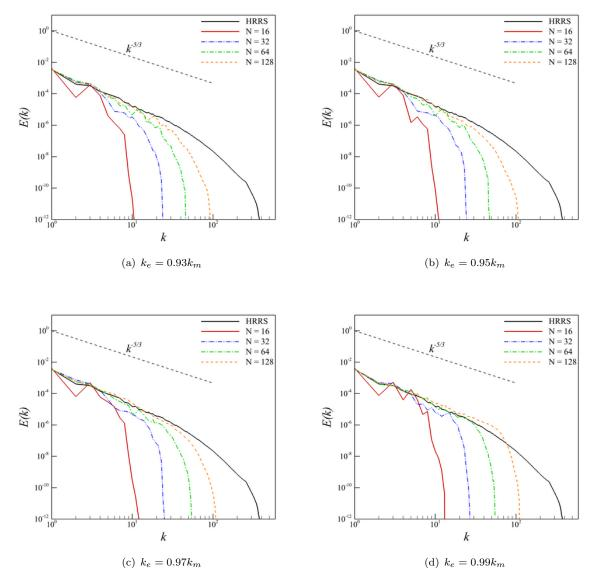


Figure 15. Angle-averaged kinetic energy spectra of the 3D KHI problem with $u_{KHI} = 0.1$ on different grid resolutions at t = 5 for CS + RF scheme. The spherical-averaged energy spectra in the inertial range flatten towards the $k^{-5/3}$ scaling that corresponds to classical Kolmogorov theory. N: Grid resolution in each direction, HRRS: High Resolution Reference Simulation.

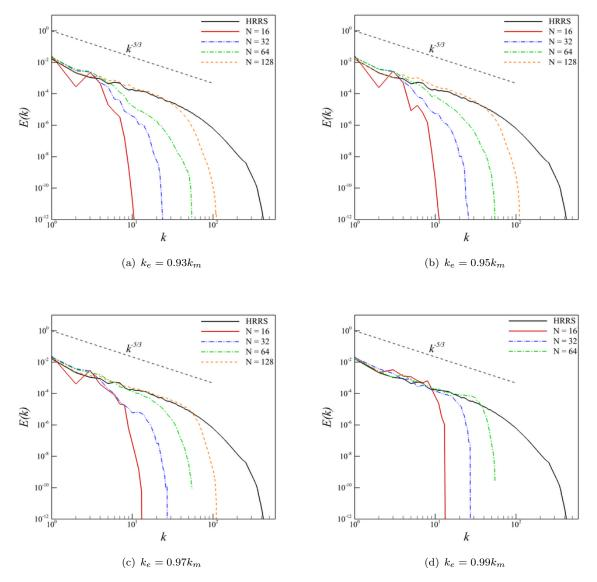


Figure 16. Angle-averaged kinetic energy spectra of the 3D KHI problem with $u_{KHI} = 0.25$ on different grid resolutions at t = 5 for CS + RF scheme. The spherical-averaged energy spectra in the inertial range flatten towards the $k^{-5/3}$ scaling that corresponds to classical Kolmogorov theory. N: Grid resolution in each direction, HRRS: High Resolution Reference Simulation.

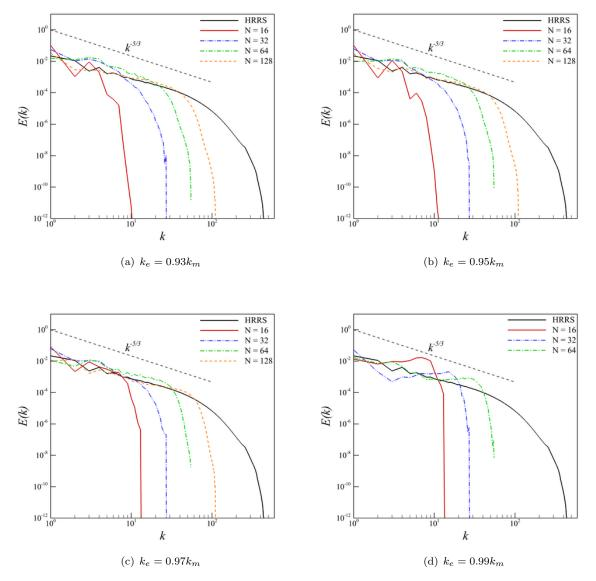


Figure 17. Angle-averaged kinetic energy spectra of the 3D KHI problem with $u_{KHI} = 0.5$ on different grid resolutions at t = 5 for CS + RF scheme. The spherical-averaged energy spectra in the inertial range flatten towards the $k^{-5/3}$ scaling that corresponds to classical Kolmogorov theory. N: Grid resolution in each direction, HRRS: High Resolution Reference Simulation.

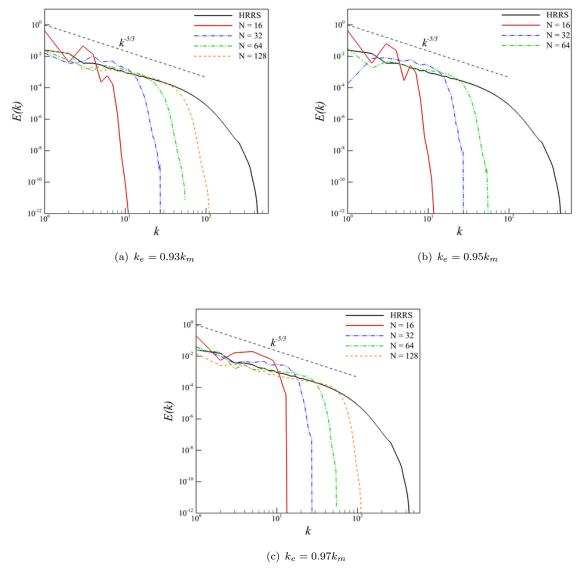


Figure 18. Angle-averaged kinetic energy spectra of the 3D KHI problem with $u_{KHI} = 1.0$ on different grid resolutions at t = 5 for CS + RF scheme. The spherical-averaged energy spectra in the inertial range flatten towards the $k^{-5/3}$ scaling that corresponds to classical Kolmogorov theory. N: Grid resolution in each direction, HRRS: High Resolution Reference Simulation.

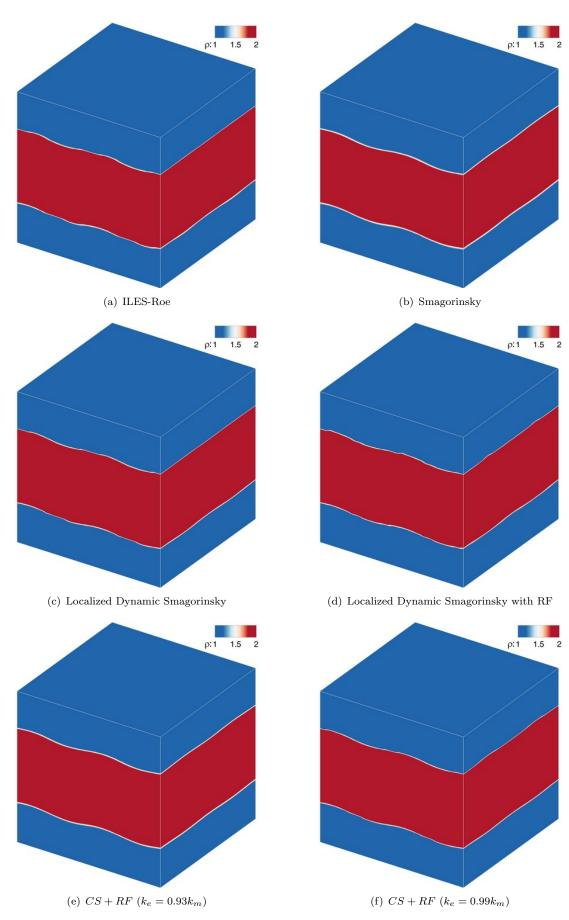


Figure 19. Time evolution of density field for the 3D KHI problem with $u_{KHI} = 0.1$ on the 128^3 grid resolution at t = 1 from different schemes. Colors indicate absolute density level.

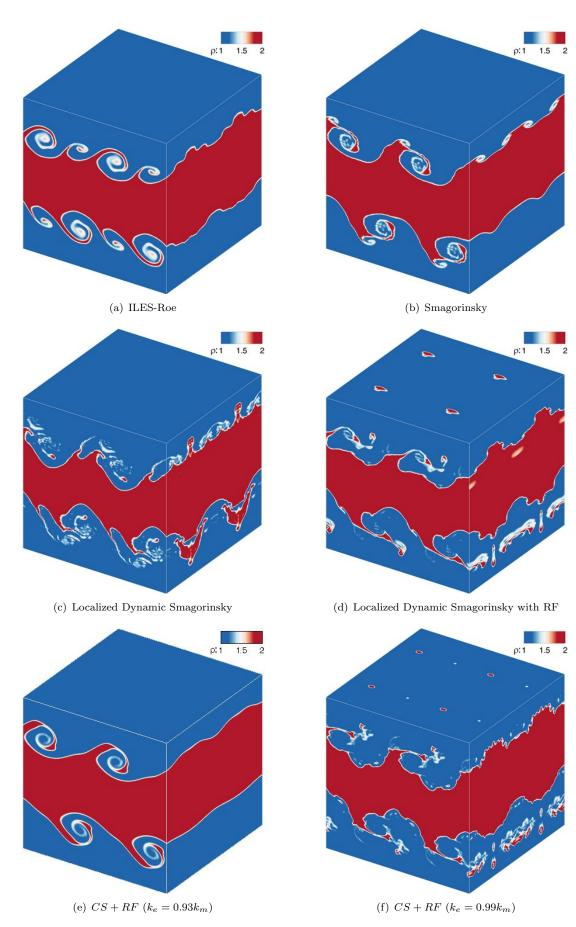


Figure 20. Time evolution of density field for the 3D KHI problem with $u_{KHI} = 0.1$ on the 128^3 grid resolution at t = 5 from different schemes. Colors indicate absolute density level.

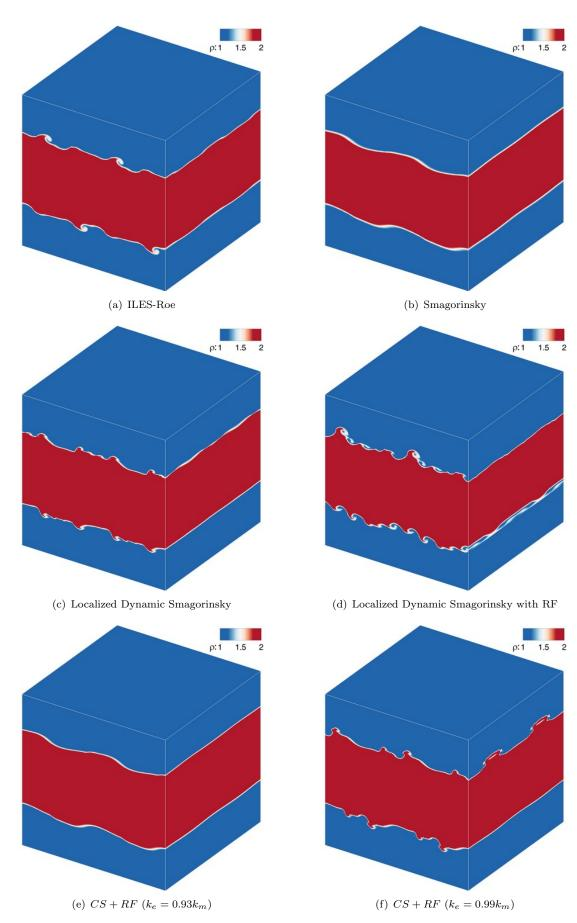
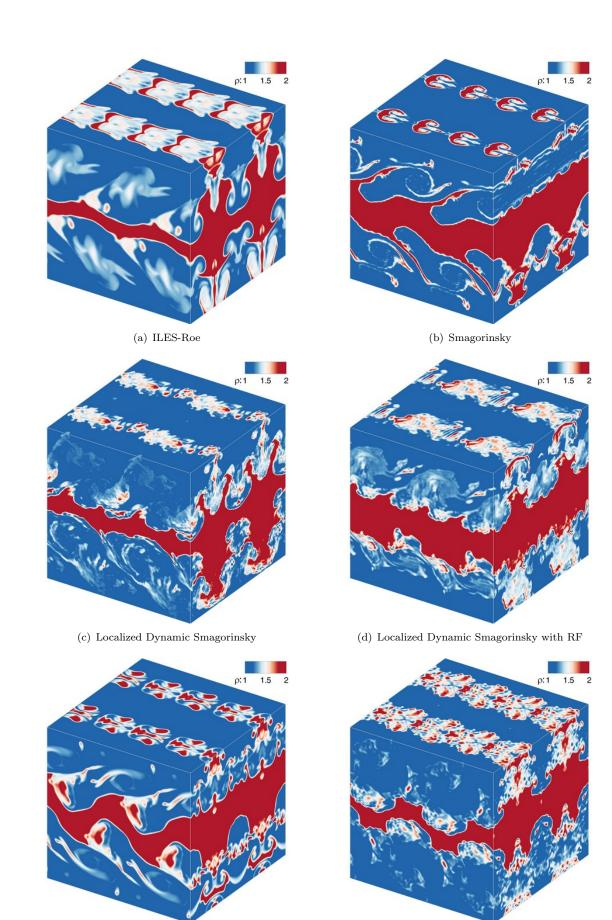


Figure 21. Time evolution of density field for the 3D KHI problem with $u_{KHI} = 0.25$ on the 128^3 grid resolution at t = 1 from different schemes. Colors indicate absolute density level.



(e) $CS + RF \ (k_e = 0.93k_m)$

(f) $CS + RF (k_e = 0.97k_m)$

Figure 22. Time evolution of density field for the 3D KHI problem with $u_{KHI} = 0.25$ on the 128^3 grid resolution at t = 5 from different schemes. Colors indicate absolute density level.

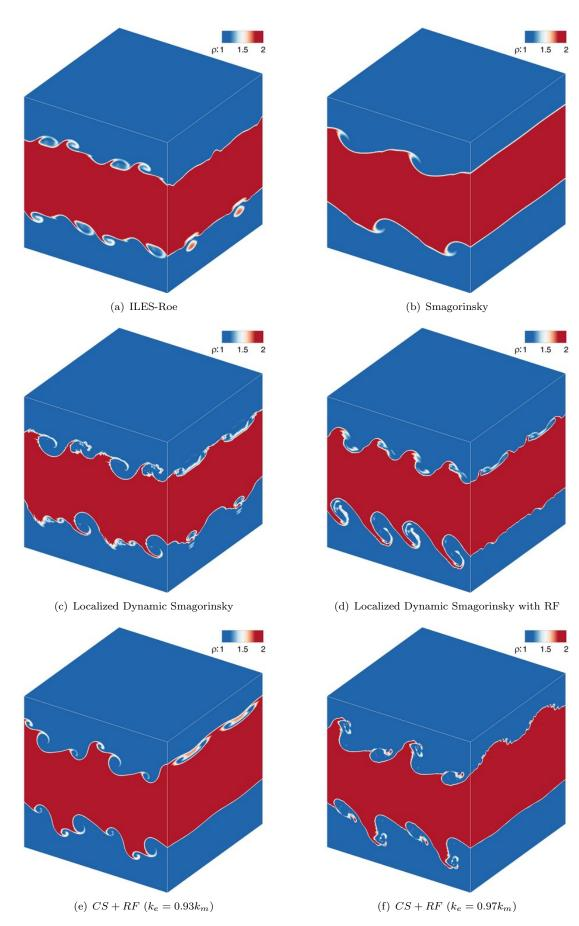


Figure 23. Time evolution of density field for the 3D KHI problem with $u_{KHI} = 0.5$ on the 128^3 grid resolution at t = 1 from different schemes. Colors indicate absolute density level.

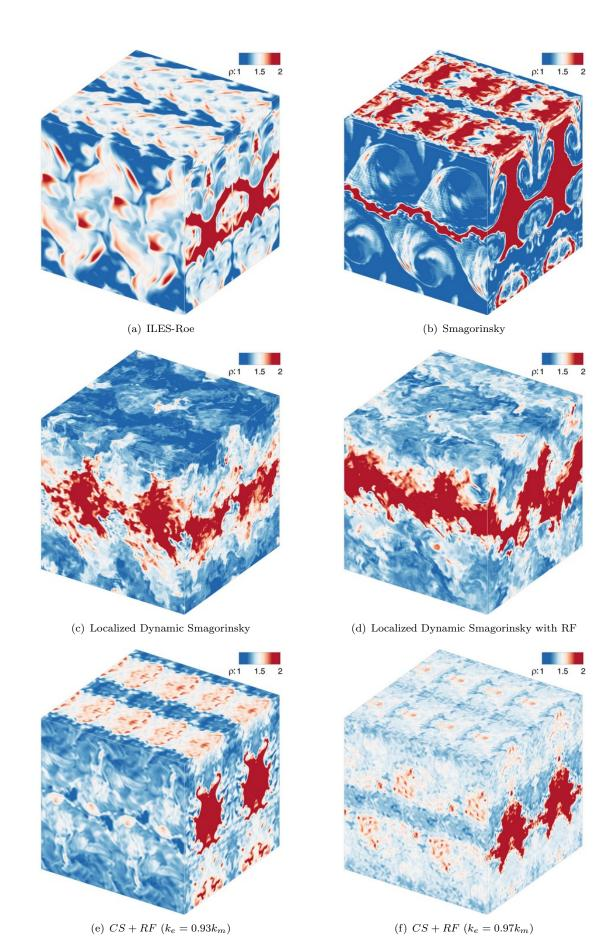


Figure 24. Time evolution of density field for the 3D KHI problem with $u_{KHI} = 0.5$ on the 128^3 grid resolution at t = 5 from different schemes. Colors indicate absolute density level.

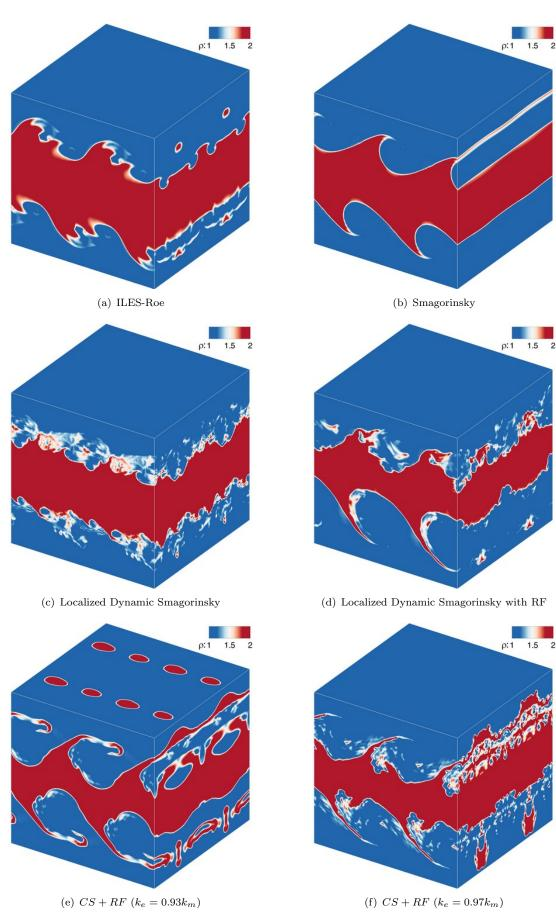


Figure 25. Time evolution of density field for the 3D KHI problem with $u_{KHI} = 1.0$ on the 128^3 grid resolution at t = 1 from different schemes. Colors indicate absolute density level.

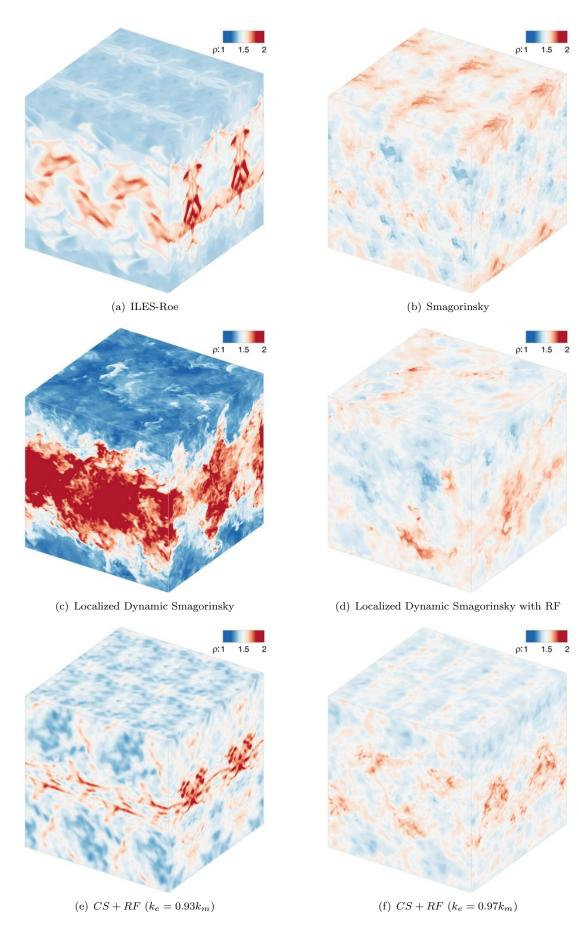


Figure 26. Time evolution of density field for the 3D KHI problem with $u_{KHI} = 1.0$ on the 128^3 grid resolution at t = 5 from different schemes. Colors indicate absolute density level.

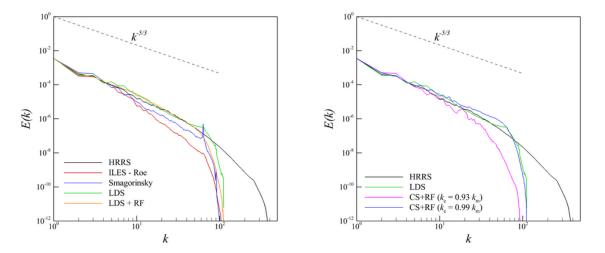


Figure 27. Comparison of the angle-averaged kinetic energy spectra for the 3D KHI problem on the 128^3 grid resolution at t = 5 and $u_{KHI} = 0.1$ obtained by different schemes. Left: Comparison of ILES and eddy viscosity model with the LDS model. Right: Comparison of CS+RF models with LDS model. HRRS: High Resolution Reference Simulation, LDS: Localized Dynamic Smagorinsky and LDS+RF: Localized Dynamic Smagorinsky with Relaxation Filtering.

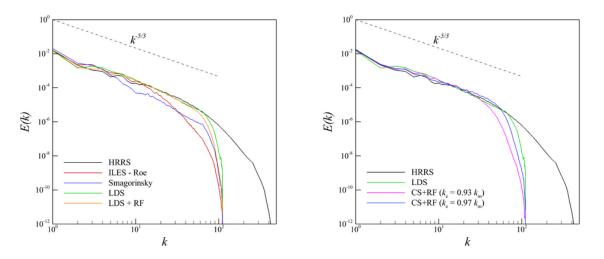


Figure 28. Comparison of the angle-averaged kinetic energy spectra for the 3D KHI problem on the 128^3 grid resolution at t = 5 and $u_{KHI} = 0.25$ obtained by different schemes. Left: Comparison of ILES and eddy viscosity model with the LDS model. Right: Comparison of CS + RF models with LDS model. HRRS: High Resolution Reference Simulation, LDS: Localized Dynamic Smagorinsky and LDS+RF: Localized Dynamic Smagorinsky with Relaxation Filtering.

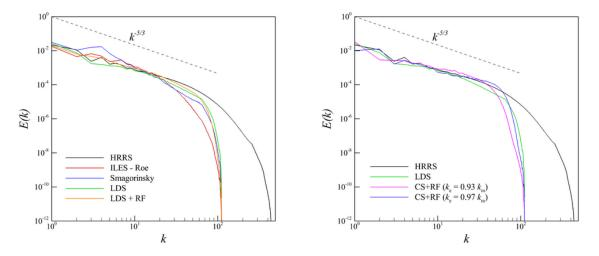


Figure 29. Comparison of the angle-averaged kinetic energy spectra for the 3D KHI problem on the 128^3 grid resolution at t = 5 and $u_{KHI} = 0.5$ obtained by different schemes. Left: Comparison of ILES and eddy viscosity model with the LDS model. Right: Comparison of CS + RF models with LDS model. HRRS: High Resolution Reference Simulation, LDS: Localized Dynamic Smagorinsky and LDS+RF: Localized Dynamic Smagorinsky with Relaxation Filtering.

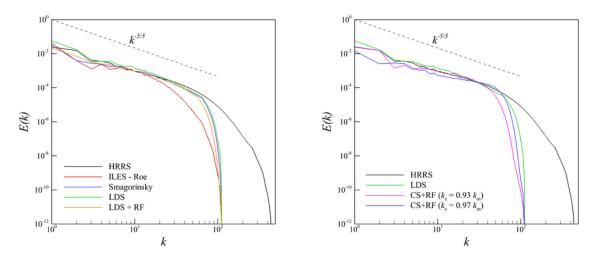


Figure 30. Comparison of the angle-averaged kinetic energy spectra for the 3D KHI problem on the 128^3 grid resolution at t = 5 and $u_{KHI} = 1.0$ obtained by different schemes. Left: Comparison of ILES and eddy viscosity model with the LDS model. Right: Comparison of CS + RF models with LDS model. HRRS: High Resolution Reference Simulation, LDS: Localized Dynamic Smagorinsky and LDS+RF: Localized Dynamic Smagorinsky with Relaxation Filtering.

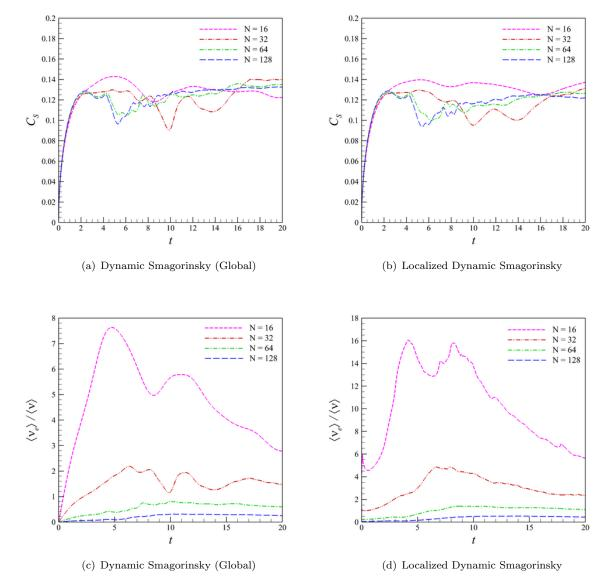


Figure 31. Evolution of Smagorinsky constant, C_s and eddy viscosity behavior for the TGV problem with varying grid resolution, N.

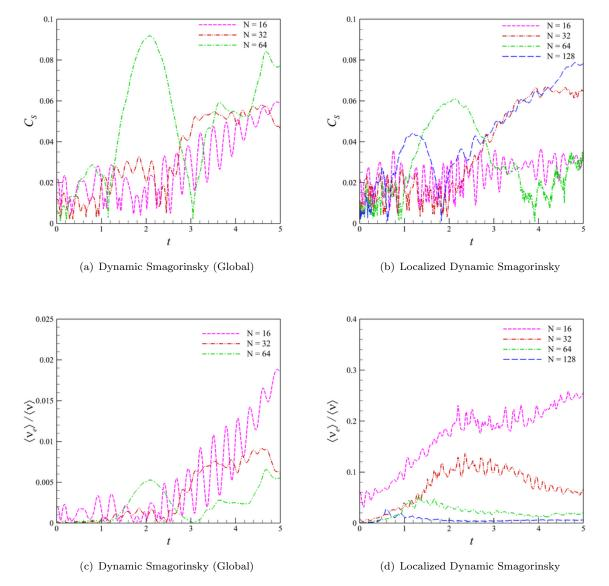


Figure 32. Evolution of Smagorinsky constant, C_s and eddy viscosity behavior for the KHI problem ($u_{KHI} = 0.1$) with varying grid resolution, N.

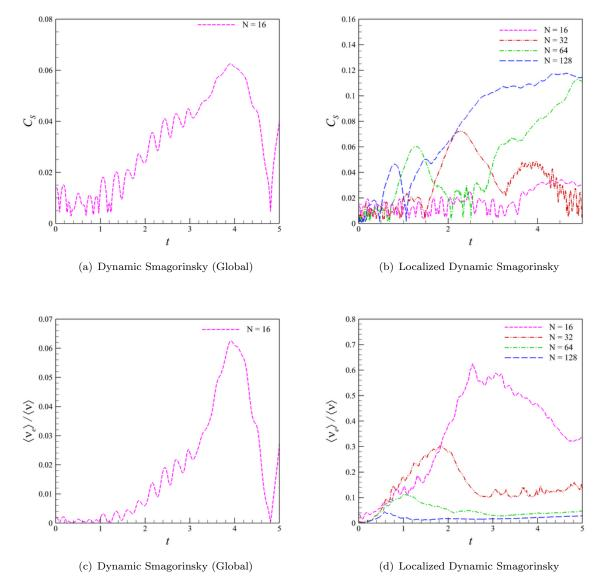


Figure 33. Evolution of Smagorinsky constant, C_s and eddy viscosity behavior for the KHI problem ($u_{KHI} = 0.25$) with varying grid resolution, N.

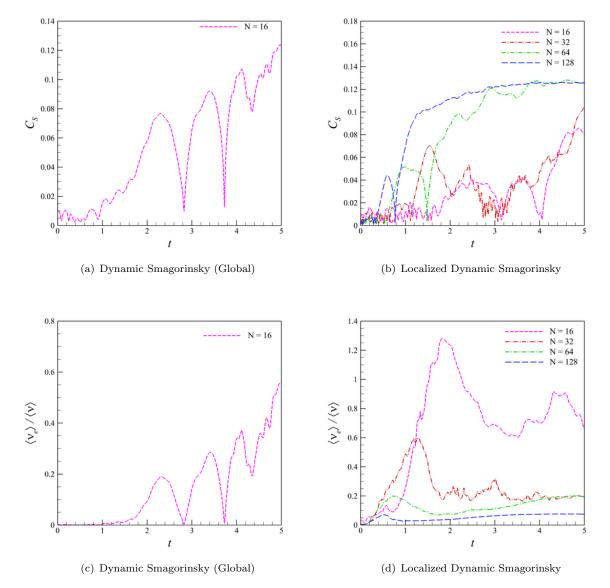


Figure 34. Evolution of Smagorinsky constant, C_s and eddy viscosity behavior for the KHI problem ($u_{KHI} = 0.5$) with varying grid resolution, N.

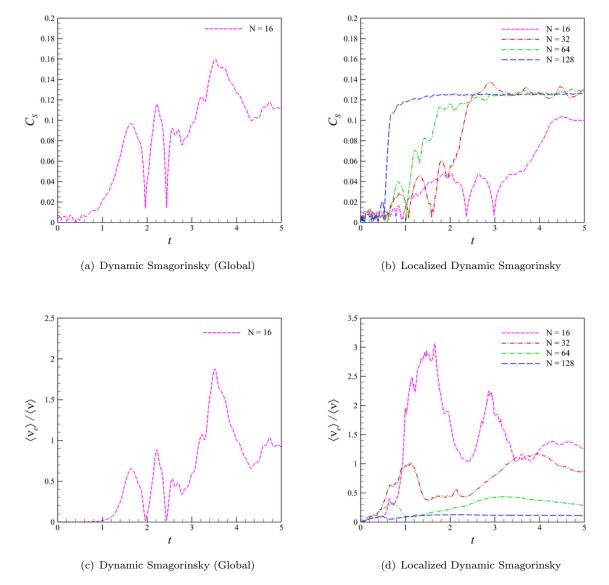


Figure 35. Evolution of Smagorinsky constant, C_s and eddy viscosity behavior for the KHI problem ($u_{KHI} = 1.0$) with varying grid resolution, N.

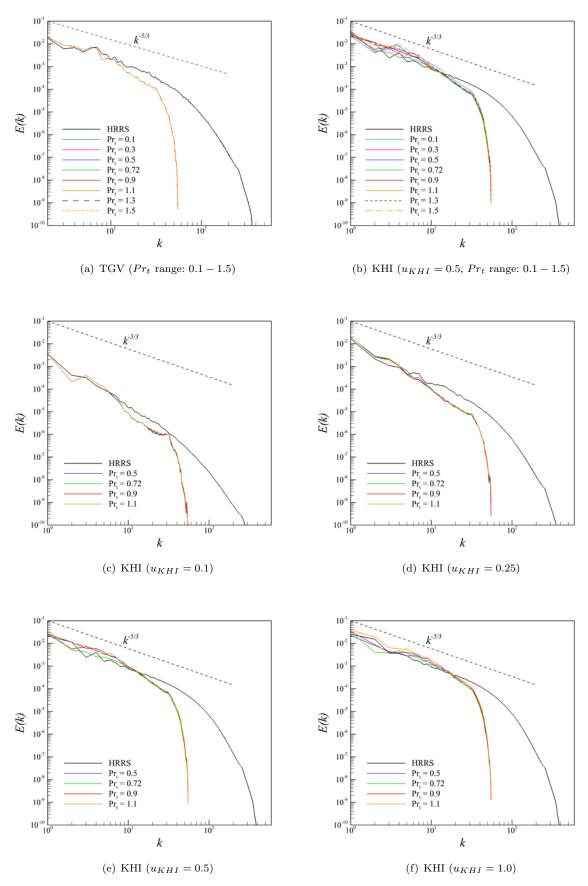


Figure 36. Angle-averaged kinetic energy spectra for TGV and KHI problem with varying Turbulent Prandtl number obtained by localized dynamic eddy viscosity model on 64^3 grid resolutions. HRRS: High Resolution Reference Simulation.