Perfect weak modular product graphs

Danial Dervovic*

September 27, 2018

Abstract

In this paper we enumerate the necessary and sufficient conditions for the weak modular product of two simple graphs to be perfect. The weak modular product differs from the direct product by also encoding non-adjacencies of the factor graphs in its edges. This work is motivated by the following: a 1978 theorem of Kozen states that two graphs on n vertices are isomorphic if and only if there is a clique of size n in the weak modular product between the two graphs. Furthermore, a straightforward corollary of Kozen's theorem and Lovász's sandwich theorem is if the weak modular product between two graphs is perfect, then checking if the graphs are isomorphic is polynomial in n. Interesting cases include complete multipartite graphs and disjoint unions of cliques. All perfect weak modular products have factors that fall into classes of graphs for which testing isomorphism is already known to be polynomial in the number of vertices.

1 Introduction

Graph products have been extensively studied and are of vast theoretical and practical interest, see, e.g., Hammack, Imrich and Klavžar [HIK11]. A common problem is to determine how graph invariants such as the independence number and clique number behave under the action of a particular graph product. For instance, a famous result of Lovász [Lov79] states that for graphs G and H, $\vartheta(G \boxtimes H) = \vartheta(G)\vartheta(H)$, where $\vartheta(\cdot)$ denotes the Lovász number and \boxtimes is the strong graph product. There are three graph products that have received most attention in the literature: the aforementioned strong graph product, the direct (or tensor) product and the Cartesian product. These three graph products are the most studied as they satisfy the following: they are associative and projections onto the factors are weak homomorphisms. Loosely speaking, the second property means that the adjacency structure of the product graph allows one to approximately infer the adjacency structure of the factor graphs.

^{*}Department of Computer Science, University College London, Gower Street, London WC1E 6BT, United Kingdom; mailto: d.dervovic@cs.ucl.ac.uk.

One can consider graph products that do not satisfy these two properties. One such product is the *weak modular product*, whose adjacency structure also includes information about non-adjacency in the factor graphs. Interestingly, as originally proved by Kozen [Koz78], a clique of a certain size exists in the product graph if and only if the factors are isomorphic. Since the decision version of finding the clique number of a general graph is NP-complete, this result has largely been ignored in the literature with reference to graph isomorphism.

The graph isomorphism problem (GI) has been studied extensively for decades, but its complexity status remains unknown. Clearly, $GI \in NP$ as one can check easily if a given candidate isomorphism preserves all adjacencies and nonadjacencies between the two graphs at hand. However, it is unlikely that GI is NP-complete as this would imply collapse of the polynomial hierarchy [GMW91]. The question of whether $GI \in$ P remains open. There has been a considerable research effort to find a polynomialtime algorithm for GI, culminating recently in the recent quasi-polynomial algorithm by Babai [Bab15]. However, there are many classes of graph for which GI admits a polynomial-time algorithm, for instance, graphs with a forbidden minor [Pon91, Gro10], including planar graphs and graphs of bounded genus. In practice, the approach of McKay and Piperno [MP14] works efficiently on almost all graphs and so efficiently solving GI "in the wild" is all but solved.

Many of the recent advances in GI, including Babai's recent breakthrough [Bab15] and the nauty/traces programs of McKay and Piperno [MP14] use a group theoretic approach. In this paper we consider a combinatorial approach, which was the primary method for GI in the earlier days of its study. The combinatorial construction we consider is the weak modular product, mentioned earlier. This construction has been used in the pattern recognition community under the label *association graph* to solve graph matching problems [PSZ99, CFSV04]. Indeed, Pelillo [Pel99] uses a heuristic inspired by theoretical biology to find cliques in the weak modular product as an approach to inexact graph matching, a problem that can be interpreted as an approximation to GI. He provides computational evidence that this technique is tractable for this problem in certain regimes.

We take an analytical approach, inspired by the following observation: a direct corollary of the Lovász sandwich theorem gives us that the Lovász number of a perfect graph is the same as its clique number [Lov79]. Since the Lovász number can be computed in polynomial time, if the weak modular product of two graphs is perfect, testing if they are isomorphic is polynomial. Note that GI for perfect graphs is GI-complete, since deciding if two bipartite graphs are isomorphic is GI-complete [UTN05] and all bipartite graphs are perfect. We enumerate all pairs of graphs for which the weak modular product is perfect, using theoretical tools that were not available to Kozen in 1978, including the Strong Perfect Graph Theorem [CRST06] amongst others. This adds to a tradition of enumerating perfect product graphs; Ravindra and Parthasarathy [RP77] and Ravindra [Rav78] found all perfect Cartesian, direct and strong product graphs. This results in the following theorem. **Theorem 1** The graph $G = G_0 \nabla G_1$ is perfect if and only if one of the following holds:

- 1. $G_z \in \{K_1, K_2, E_2\}, G_{\overline{z}}$ arbitrary;
- 2. $G_z \cong P_4, G_{\overline{z}} \in \{K_{1,r}, K_r \uplus K_1, P_4\};$
- 3. $G_z \cong C_5, G_{\overline{z}} \in \{P_3, K_2 \uplus E_1, P_4, C_5\};$
- 4. $G_z \cong K_r \uplus K_s$, $G_{\overline{z}}$ is a disjoint union of stars and cliques;
- 5. $G_z \cong K_{m,n}, G_{\overline{z}}$ is connected and $(P_4, \text{cricket}, \text{dart}, \text{hourglass})$ -free;
- 6. $G_z \cong K_n, G_{\overline{z}} \text{ (odd hole, paw)-free;}$
- 7. $G_z \cong E_n, G_{\overline{z}}$ (odd antihole, co-paw)-free;
- 8. G_z , $G_{\overline{z}}$ are complete multipartite;
- 9. G_z , $G_{\overline{z}}$ are disjoint unions of cliques;
- 10. $G_z \cong K_r \uplus K_s, G_{\overline{z}} \cong K_{m,n};$

for any m, n, r, s, z, where $m, n, r, s \in \mathbb{N}$, and $z \in \{0, 1\}$, with its (Boolean) negation denoted by \overline{z} .

The remainder of this work constitutes the proof and necessary ingredients.

2 Preliminaries

We consider only finite, simple graphs, i.e. graphs with finite number of vertices and no self-loops or multiple edges. A graph G = (V(G), E(G)) consists of a set V(G) of nvertices and a set of edges $E(G) \subseteq \{\{x, x'\} : x, x' \in V(G), x \neq x'\}$.

We write $x \sim y$ to denote that vertices x and y are adjacent.

We denote by \overline{G} the *complement* of G, $V(\overline{G}) = V(G)$ and $x \sim x'$ in \overline{G} if and only if $x \not\sim x'$ in G and $x \neq x'$. For a named graph, we prepend the prefix "co-" to denote its complement, e.g., the complement of a bipartite graph is a co-bipartite graph. The *union* of graphs G and H is the graph $G \cup H$ with vertex set $V(G \cup H) = V(G) \cup V(H)$ and edge set $E(G \cup H) = E(G) \cup E(H)$. The *disjoint union* of graphs G and H is the graph $G \cup H$ with vertex set $V(G \cup H) = E(G) \cup V(H)$ and edge set $E(G \cup H) = E(G) \cup E(H)$. The *disjoint union* of graphs G and H is the graph $G \cup H$ with vertex set $V(G \uplus H) = E(G) \uplus E(H)$. For a graph G, we denote the disjoint union of k copies of G by kG.

A graph G' is a subgraph of another graph $G,\,G'\subseteq G$, if and only if $V(G')\subseteq V(G),$ and

 $E(G') \subseteq E(G) \text{ and for all } \{x, x'\} \in E(G'), \quad x, x' \in V(G').$ (1)

Suppose we have a subset of the vertices $U \subseteq V(G)$. An *induced subgraph* of G, G[U], is the graph with vertex set V(G[U]) = U and edge set

$$\{\{x, x'\} \mid x, x' \in U, \ \{x, x'\} \in E(G)\}.$$
(2)

We say G[U] is *induced* by $U \subseteq V(G)$.

We now define two closely related graph products. The *direct*, or *tensor product* of graphs G and H, denoted by $G \otimes H$, has vertex set $V(G) \times V(H)$ and an edge $\{(x, y), (x', y')\}$ if and only if $\{x, x'\} \in E(G)$ and $\{y, y'\} \in E(H)$.

The weak modular product (see, e.g., Hammack, Imrich and Klavžar [HIK11]) of graphs G and H, denoted by $G \nabla H$, has vertex set $V(G \nabla H) = V(G) \times V(H)$ and an edge $\{(x, y), (x', y')\}$ if and only if

- 1. either $\{x, x'\} \in E(G)$ and $\{y, y'\} \in E(H)$;
- 2. or $\{x, x'\} \in E(\overline{G})$ and $\{y, y'\} \in E(\overline{H})$.

The next statement is a direct consequence of the definitions of the weak modular product and the tensor product.

Lemma 1 For graphs G and H,

$$G \nabla H = G \otimes H \cup \overline{G} \otimes \overline{H}. \tag{3}$$

Given graphs G and H, we say that G and H are *isomorphic*, $G \cong H$, whenever there is a bijection $f: V(G) \to V(H)$ such that $x \sim y$ if and only if $f(x) \sim f(y)$ for every $x, y \in V(G)$. A *clique* is a subset of the vertices of a graph such that every two distinct vertices in the clique are adjacent. The *clique number* of a graph G, $\omega(G)$, is the cardinality of its largest clique.

An *independent set* in a graph is a subset of the vertices such that no two vertices in the subset are adjacent. The *independence number* of a graph G, $\alpha(G)$, is the cardinality of its largest independent set. Clearly, $\alpha(G) = \omega(\overline{G})$.

The chromatic number of a graph $\chi(G)$ is the minimum number of colours for which every pair of adjacent vertices has a different colour when we give every vertex a colour.

A graph is *perfect* if the chromatic number of every induced subgraph equals its clique number. Lovász's famous 'sandwich theorem' states that for any graph G, $\omega(G) \leq \vartheta(G) \leq \chi(G)$, where $\vartheta(G)$ is the Lovász number of the graph G, which can be computed in polynomial time [Lov79]. Thus, for perfect graphs one can compute $\omega(G)$ and $\chi(G)$ in polynomial time.

3 The weak modular product and isomorphism

For completeness we state and prove Kozen's theorem, in modern language.

Proposition 1 (Kozen [Koz78]). Let G and H be graphs on n vertices. Then $\omega(G \nabla H) \leq n$. Moreover, $\omega(G \nabla H) = n$ if and only if $G \cong H$.

Proof. To see that there is no clique in $G \nabla H$ larger than n consider the following. First lay the vertices of $G \nabla H$ in an $n \times n$ grid so that the vertex (x, y) is in the same row as (x', y') if x = x', and in the same column if y = y'. Then by the definition of the weak

modular product there can be no edges between vertices in the same row or in the same column. The vertices of an n-clique thus will occupy positions on the grid such that no two vertices are in the same row or column. No larger clique can exist since there is no position in the grid where one can place a new vertex such that it does not share a row or column with any of the vertices already in the clique.

Now suppose there is an *n*-clique in $G \nabla H$. The vertices (x, y) in the clique represent the bijection $x \mapsto y$ for all $x \in V(G)$, $y \in V(H)$, which we denote σ . We can see that σ is an isomorphism because for all $x, x' \in V(G)$, $\sigma(x) \sim \sigma(x')$ if and only if $x \sim x'$, from the definition of the weak modular product. For the converse, suppose that $G \cong H$, with $\sigma : V(G) \to V(H)$ an isomorphism. Then from the definition of the weak modular product, we will have the collection of edges

$$\{\{(x,\sigma(x)),(x',\sigma(x'))\} \mid x,x' \in V(G), \ x' \neq x\} \subseteq E(G \nabla H).$$

This collection of edges induces an *n*-clique in $G \nabla H$ from the definitions of the weak modular product and isomorphism, so an *n*-clique exists if and only if $G \cong H$.

Thus, for two graphs on n vertices G and H, deciding if an n-clique exists in $G \nabla H$ is equivalent to deciding if $G \cong H$. It is well known that computing the clique number of a perfect graph is polynomial-time in n for perfect graphs, via the Lovász sandwich theorem as discussed in Section 3. For a pair of graphs (G, H), if $G \nabla H$ is perfect, deciding if $G \cong H$ is polynomial-time in n.

4 Perfect weak modular products

In this section, we prove Theorem 1, namely we enumerate the pairs (G, H) for which $G \nabla H$ is perfect. We will need some further definitions and results.

4.1 Classes of graphs

We now provide definitions and characterisations of families of graphs that will be of use later.

We use standard notation for named graphs; for instance, the complete, empty and path graphs on n vertices are denoted by K_n , E_n and P_n respectively.

A graph G on n vertices is said to be *bipartite* if $V(G) = V_0(G) \cup V_1(G)$ such that if $x \sim x'$ then $x \in V_0(G)$ and $x' \in V_1(G)$ or $x \in V_1(G)$ and $x' \in V_0(G)$, for every $x, x' \in V(G)$. The sets $V_0(G)$ and $V_1(G)$ are said to be the *partite sets* of G. A complete *bipartite* graph $K_{m,n}$, where $|V_0(G)| = m$, $|V_1(G)| = n$, is a bipartite graph G for which every vertex in $V_0(G)$ is connected to every vertex in $V_1(G)$. A star is a complete bipartite graph where at least one of the partite sets has only one vertex. Bipartite graphs are well known to be perfect. A complete multipartite graph K_{n_1,n_2,\dots,n_k} is defined similarly, with the relaxation that there are now $k \geq 2$ partite sets. Any induced subgraph covering two different partite sets of a complete multipartite graph is complete bipartite. The diamond or $K_{1,1,2}$, paw or Y, cricket, dart and hourglass graphs are defined in Figure 1.

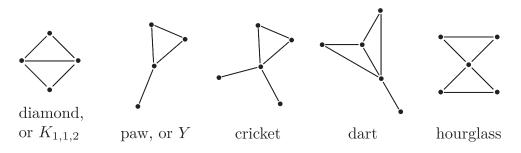


Figure 1: Some named graphs.

Observation 1. The complements of the diamond, paw, cricket, dart and hourglass are respectively: $K_2 \uplus E_2$, $P_3 \uplus E_1$, $K_{1,1,2} \uplus E_1$, $Y \uplus E_1$ and $C_4 \uplus E_1$.

Lemma 2 Let G be nonbipartite and triangle-free. Then, G has an induced odd cycle of order ≥ 5 .

Proof. Since G is not bipartite it contains an odd cycle. Moreover, G is triangle-free so this odd cycle must have order ≥ 5 . Call C the smallest odd cycle in G. Consider a chord e in C: since C has an odd number of vertices, the subgraph induced on the union of C and e contains two cycles: an even cycle and an odd cycle. This gives a contradiction since the odd cycle is smaller than C, but C is the smallest odd cycle in G. Thus, there is no chord in C and C is an induced subgraph.

Lemma 3 A graph G is a disjoint union of cliques if and only if it has no induced P_3 .

Proof. Suppose G is the disjoint union of cliques. Then, every induced subgraph on 3 vertices is either: K_3 , $K_2 \oplus E_1$, or E_3 , so clearly is P_3 -free. Now suppose G contains P_3 as an induced subgraph. Then, we have two vertices in the same connected component that are not connected, and so G is not the disjoint union of cliques.

The following lemma is a direct consequence of the relevant definitions.

Lemma 4 A graph G is complete multipartite if and only if its complement is a disjoint union of cliques.

Corollary 1 A graph G is complete multipartite if and only if it is $(K_2 \uplus E_1)$ -free.

Proof. Combine Lemma 3 with Lemma 4.

Lemma 5 Any connected bipartite graph G that is not complete has an induced P_4 .

Proof. Let $u \in V_0(G)$ and $v \in V_1(G)$. The shortest path P(u, v) between u and v is odd length. If the length of this path is 1 for all pairs (u, v), G is complete bipartite; else, the length of P(u, v) is 3 or greater for some pair (u, v), and so we have an induced P_{2k} for some $k \geq 2$, proving the lemma.

Lemma 6 A complete multipartite graph G is diamond-free if and only if it is a clique or complete bipartite.

Proof. (\Rightarrow) We prove the contrapositive. Suppose G is complete multipartite and not bipartite and not a clique. G must have at $k \geq 3$ partite sets, for if it has two partite sets it would be complete bipartite. Now if every partite set in G has one vertex then $G \cong K_k$, but G is not a clique by assumption. So, G has an induced $K_{1,1,2}$, a diamond.

(\Leftarrow) If G is a clique then any induced subgraph on 4 vertices is isomorphic to $K_4 \not\cong K_{1,1,2}$. Bipartite graphs are triangle-free so are trivially diamond-free.

Lemma 7 (Paw-free graphs [Ola88, Theorem 1]) A graph G is a paw-free graph if and only if each component of G is triangle-free or complete multipartite.

Lemma 8 If G is connected and (P_4, paw) -free, then it is complete multipartite.

Proof. From Lemma 7, if G is connected and paw-free, then it is complete multipartite or triangle-free. If G is triangle-free then it is bipartite, for otherwise it has an odd hole, but G is P_4 -free and every odd hole has an induced P_4 . So, G must be bipartite if it is triangle-free. Moreover, since G is P_4 -free, if it is bipartite then it is complete bipartite from Lemma 5.

Lemma 9 A graph G is a disjoint union of cliques and stars with two or more connected components if and only if its complement \overline{G} is connected and $(P_4, \text{cricket}, \text{dart}, \text{hourglass})$ -free.

Proof. (\Rightarrow) If G is a disjoint union of two or more cliques and stars, \overline{G} is connected, by the following: suppose G has $k \geq 2$ connected components, i.e. $V(G) := V_1 \uplus \cdots \uplus V_k$ where the V_i are pairwise disconnected. If we have $x \in V_i, x' \in V_j$ for $i \neq j$, then $x \sim_{\overline{G}} x'$. If $x, x' \in V_i$, choose any $x'' \in V_j$ for $i \neq j$ and (x, x'', x') is a path in \overline{G} . Since there is a path between any $x, x' \in V(\overline{G})$, \overline{G} is connected. We have that \overline{G} is P_4 -free, since a disjoint union of cliques is P_3 -free, disjoint unions of complete bipartite graphs are P_4 -free by Lemma 5 and P_4 is self-complementary. Now, \overline{G} is (cricket, dart, hourglass)free if and only if G is $(K_{1,1,2} \uplus E_1, Y \uplus E_1, C_4 \uplus E_1)$ -free, which is necessarily true if G is (diamond, paw, $K_{2,2}$)-free. This is satisfied when G is a disjoint union of stars and cliques, by considering each of the components piecewise with Lemmas 7 and 5.

(\Leftarrow) We prove the contrapositive. Suppose G has one connected component. Then, \overline{G} is disconnected or contains an induced P_4 , since by [Sei74, Aux. Thm.], [Ler72], the complement of a connected P_4 -free graph is disconnected. Now suppose G has two or more components. If G has an induced paw then it also has an induced $Y \uplus E_1$ and so \overline{G} contains an induced dart by Observation 1. If G is paw-free then G is a disjoint union of complete multipartite graphs by Lemma 8. Let G be paw-free. If G has an induced diamond then it contains an induced $K_{1,1,2} \uplus E_1$ and so \overline{G} contains an induced cricket. If G has no induced diamond then it is a disjoint union of cliques and complete bipartite graphs by Lemma 6. If G contains an induced $K_{2,2} \cong C_4$ then it has an induced $C_4 \uplus E_1$ and so \overline{G} has an induced hourglass by Observation 1. We are left with G being the disjoint union of two or more stars and cliques, which we have already proved to be $(P_4, \text{cricket}, \text{dart}, \text{hourglass})$ -free and connected, so the result is proven.

Lemma 10 Let G be a complete multipartite graph. Then it is connected and $(P_4, \text{dart}, \text{cricket}, \text{hourglass})$ -free.

Proof. Trivially, G is connected. Now, observe that every induced subgraph of a complete multipartite graph is complete multipartite. Equivalently, if G has an induced subgraph that is not complete multipartite, G is not complete multipartite. If G contains an induced $X \in \{P_4, \text{dart}, \text{cricket}, \text{hourglass}\}$, then we have a contradiction, since X is not complete multipartite.

Lemma 11 A graph G is (odd-hole, paw)-free if and only if each component of G is bipartite or complete multipartite.

Proof. (\Rightarrow) If G is paw-free then by Lemma 7 each component is triangle-free or complete multipartite. Let X be any triangle-free component of G. Since X is odd-hole free, X is bipartite by Lemma 2.

 (\Leftarrow) Let X be a given component of G. Suppose *i*. X is bipartite. By definition, X has no odd hole since it contains no odd cycles. Moreover, the paw contains a triangle as an induced subgraph so it cannot be an induced subgraph of X; *ii*. X is complete multipartite. Whence, every induced subgraph of X is complete multipartite also. An induced odd hole or paw in X gives a contradiction, since neither of these graphs is complete multipartite.

4.2 Auxiliary results

We list in this section results that will be used throughout the proof of Theorem 1. Proposition 2, the strong perfect graph theorem, will be of particular utility. The sequel follows directly from definitions.

Lemma 12 The product graph $G \nabla H$ is perfect if and only if $\overline{G} \nabla \overline{H}$ is perfect.

A *hole* is an induced cycle. An *antihole* is an induced co-cycle. An *odd* (anti)hole has an odd number of vertices.

Proposition 2 (Strong Perfect Graph Theorem [CRST06]) A graph G is perfect if and only if it has no odd holes or odd antiholes.

Corollary 2 A graph G is perfect if and only if both G and \overline{G} have no odd holes.

The sequel follows as a corollary of the strong perfect graph theorem, but was originally proved by Lovász in 1972 [Lov72].

Proposition 3 (Weak Perfect Graph Theorem) A graph G is perfect if and only if \overline{G} is perfect.

Proposition 4 (Cameron, Edmonds and Lovász [CEL86, Theorem 1']) Let G_1 and G_2 be perfect graphs and $G := G_1 \cup G_2$ be their union with $V(G_1) = V(G_2) = V(G)$. Suppose that for any $x, x', x'' \in V(G)$, $\{x, x'\} \in E(G_1)$ and $\{x', x''\} \in E(G_2)$ implies that $\{x, x''\} \in E(G)$. Then, G is perfect.

Proposition 5 (Ravindra, Parthasarathy [RP77, Theorem 3.2]) The graph $G_1 \otimes G_2$ is perfect if and only if either

- 1. G_1 or G_2 is bipartite, or
- 2. both G_1 and G_2 are (odd hole, paw)-free.

Corollary 3 The graph $G \nabla K_n$ is perfect if and only if either: n = 1, n = 2, or G is (odd hole, paw)-free.

Proof. From definitions, $G \nabla K_n = G \otimes K_n$. For n = 1 and n = 2, K_n is bipartite. For $n \ge 3$, observe that K_n is (odd hole, paw)-free.

4.2.1 Imperfect weak modular products

For the proof of Theorem 1, we will need to enumerate many pairs of graphs whose weak modular product is not perfect. The main proof technique used is to find an offending odd hole or antihole in a given product graph. By the strong perfect graph theorem (Proposition 2), the product is thus not perfect. The following observation drastically reduces the work required.

Observation 2. Suppose X is an induced subgraph of G and Y is an induced subgraph of H. Then, if $X \nabla Y$ is not perfect, $G \nabla H$ is not perfect. Conversely, if $G \nabla H$ is perfect, then $X \nabla Y$ is perfect.

Thus if we have graph families Γ_X and Γ_Y such that every $G \in \Gamma_X$ contains an induced X and every $H \in \Gamma_Y$ contains an induced Y, where $X \nabla Y$ is not perfect, every pair in $\Gamma_X \times \Gamma_Y$ has an imperfect weak modular product.

For the upcoming results, we require the notion of an *augment* of a graph.

Definition 1 (Augment of a graph). Let G be a graph on n vertices. A graph G' is an *augment* of G if |V(G')| = n + 1 and G is an induced subgraph of G'.

Lemma 13 Let G be a triangle-free augment of C_5 . Then, $G \nabla P_3$ is not perfect.

Proof. Figure 2 shows the relevant graph products with induced odd holes and antiholes. The lemma follows from the strong perfect graph theorem.

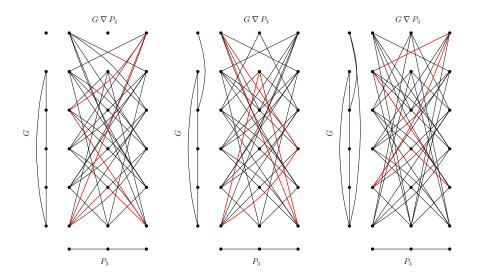


Figure 2: Weak modular product of G and P_3 , where G is a triangle-free augment of C_5 . An induced odd hole/antihole is denoted by a red, thick line.

Lemma 14 Let G be a triangle-free augment of C_5 . Then, $G \nabla (K_2 \uplus E_1)$ is not perfect.

Proof. Figure 3 shows the relevant graph products with induced odd holes and antiholes. The lemma follows from the strong perfect graph theorem.

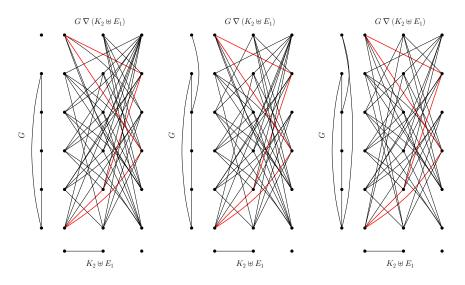


Figure 3: Weak modular product of G and $K_2 \uplus E_1$, where G is a triangle-free augment of C_5 . An induced odd hole/antihole is denoted by a red, thick line.

Lemma 15 Let G be a bipartite augment of P_4 . Then, $G \nabla P_3$ is not perfect.

Proof. Figure 4 shows the relevant graph products with induced odd holes and antiholes. The lemma follows from the strong perfect graph theorem.

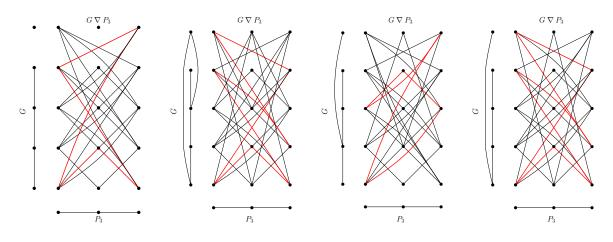


Figure 4: Weak modular product of G and P_3 , where G is a bipartite augment of P_4 . An induced odd hole/antihole is denoted by a red, thick line.



Lemma 16 Let G be a bipartite augment of P_4 . Then, $G \nabla (K_2 \uplus E_1)$ is not perfect.

Proof. Figure 5 shows the relevant graph products with induced odd holes and antiholes. The lemma follows from the strong perfect graph theorem.

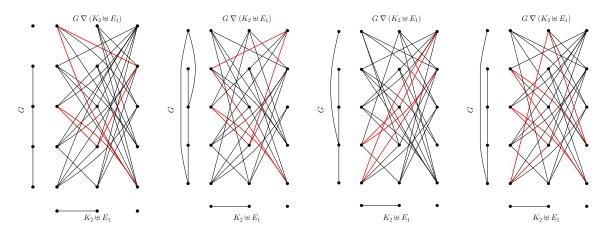


Figure 5: Weak modular product of G and $K_2 \uplus E_1$, where G is a bipartite augment of P_4 . An induced odd hole/antihole is denoted by a red, thick line.

Lemma 17 Let $G \in \{\text{cricket, dart, hourglass}\}$. Then, $G \nabla P_3$ is not perfect.

Proof. Figure 6 shows the relevant graph products with induced odd holes and antiholes. The lemma follows from the strong perfect graph theorem.

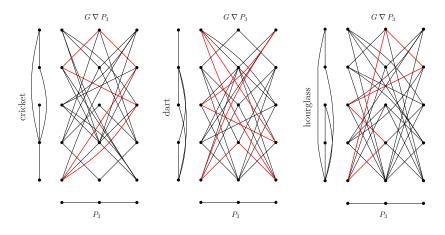


Figure 6: Weak modular product of G and P_3 , where $G \in \{\text{cricket, dart, hourglass}\}$. An induced odd hole/antihole is denoted by a red, thick line.

Lemma 18 Let $G \in \{K_{1,1,2}, Y, P_4 \uplus E_1, K_{2,2} \uplus E_1, P_5\}$. Then $(K_2 \uplus E_1) \nabla G$ is not perfect.

Proof. Figure 7 shows the relevant graph products with induced odd holes and antiholes. The lemma follows from the strong perfect graph theorem.

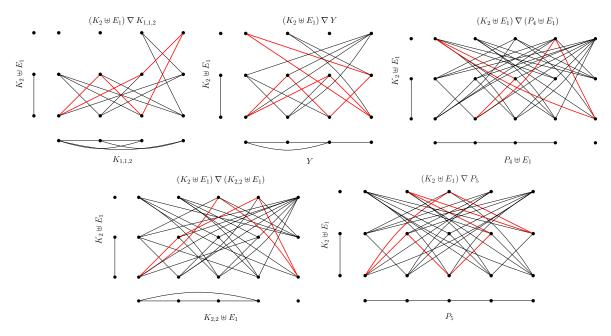


Figure 7: Weak modular product of G and $K_2 \oplus E_1$, where $G \in \{K_{1,1,2}, Y, P_4 \oplus E_1, K_{2,2} \oplus E_1, P_5\}$. An induced odd hole/antihole is denoted by a red, thick line.

Lemma 19 Let $G \in \{K_2 \uplus E_2, P_3 \uplus E_1, P_5, K_{1,1,2} \uplus E_1, 3K_2\}$. Then $P_3 \nabla G$ is not perfect.

Proof. Figure 8 shows the relevant graph products with induced odd holes and antiholes. The lemma follows from the strong perfect graph theorem.

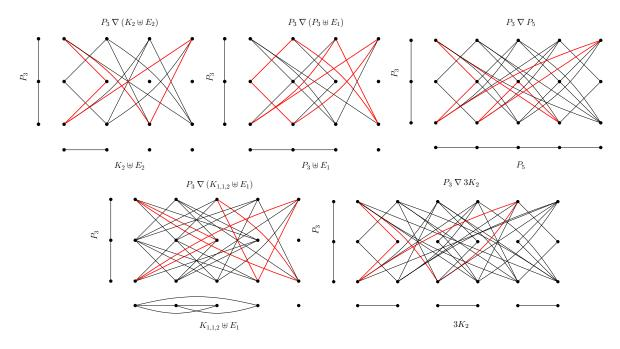


Figure 8: Weak modular product of G and P_3 , where $G \in \{K_2 \uplus E_2, P_3 \uplus E_1, P_5, K_{1,1,2} \uplus E_1, 3K_2\}$. An induced odd hole/antihole is denoted by a red, thick line.

Lemma 20 Let $G \in \{2K_2, Y, K_{2,2}, K_{1,1,2}\}$. Then $P_4 \nabla G$ is not perfect.

Proof. Figure 9 shows the relevant graph products with induced odd holes and antiholes. The lemma follows from the strong perfect graph theorem.

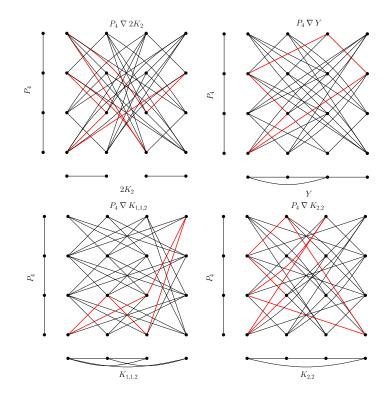


Figure 9: Weak modular product of G and P_4 , where $G \in \{2K_2, Y, K_{2,2}, K_{1,1,2}\}$. An induced odd hole/antihole is denoted by a red, thick line.

Lemma 21 Let $G \in \{P_3 \uplus E_1, K_2 \uplus E_2\}$. Then $K_{2,2} \nabla G$ is not perfect.

Proof. Figure 10 shows the relevant graph products with induced odd holes and antiholes. The lemma follows from the strong perfect graph theorem.

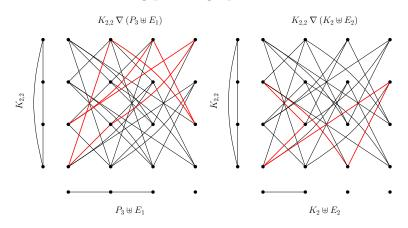


Figure 10: Weak modular product of G and $K_{2,2}$, where $G \in \{P_3 \uplus E_1, K_2 \uplus E_2\}$. An induced odd hole/antihole is denoted by a red, thick line.

Lemma 22 Let $G \in \{K_3, 2K_2, K_{1,3}, K_{2,2}\}$. Then $C_5 \nabla G$ is not perfect.

Proof. Figure 11 shows the relevant graph products with induced odd holes and antiholes. The lemma follows from the strong perfect graph theorem.

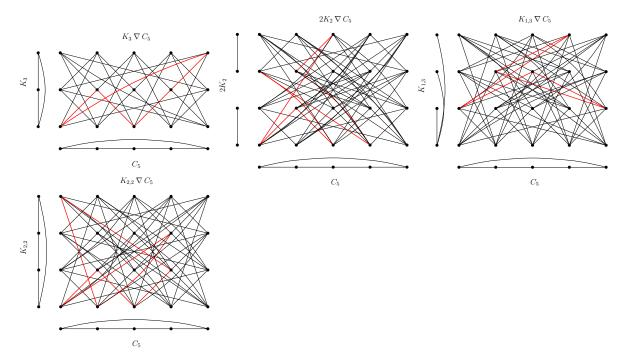


Figure 11: Weak modular product of G and C_5 , where $G \in \{K_3, 2K_2, K_{1,3}, K_{2,2}\}$. An induced odd hole/antihole is denoted by a red, thick line.

4.2.2 Perfect weak modular products

In this section we find perfect weak modular product graphs, using tools from previous sections, notably Proposition 4.

For the next lemma, we require the concept of a *line graph*. For a graph G, its line graph L(G) is the graph where V(L(G)) = E(G) and $\{e_1, e_2\} \in E(L(G))$ if and only if the edges $e_1, e_2 \in E(G)$ share a vertex in V(G).

Lemma 23 Suppose G is a graph containing an induced P_3 . Then, $G \nabla C_5$ is perfect if and only if $G \in \{P_3, P_4, C_5\}$.

Proof. (\Leftarrow) As demonstrated by Figure 12 and Table 1, $C_5 \nabla C_5$ is the line graph L(M) of the graph M, where M is defined in Figure 12. Observe further that M is bipartite, with partite sets $\{0, 3, 5, 7, 8\}$ and $\{1, 2, 4, 6, 9\}$ using the labelling of Figure 12. It is a well-known result that line graphs of bipartite graphs are perfect, and so $C_5 \nabla C_5$ is perfect. Moreover, since P_3 and P_4 are induced subgraphs of C_5 , $P_3 \nabla C_5$ and $P_4 \nabla C_5$ are perfect.

(⇒) We prove the contrapositive. First observe that $C_5 \nabla K_3$ is not perfect, by Proposition 5. Let *G* be triangle-free and suppose *G* is not bipartite. Then, by Lemma 2 *G* has an induced odd hole, in which case *G* contains an induced C_5 or an induced P_5 . In the former case, $G \nabla C_5$ is perfect only if $G \cong C_5$, for if *G* contains a triangle-free augment of C_5 , then $G \nabla C_5$ is not perfect by Lemma 13. In the latter case, from Lemma 19 $P_4 \nabla P_5$ is not perfect and so $C_5 \nabla G$ is not perfect. Now suppose *G* is bipartite. Then, by Lemma 5 *G* either has an induced P_4 or is a disjoint union of complete bipartites. In the former case we see $G \nabla C_5$ is perfect only if $G \nabla P_4$, for if *G* contains a bipartite augment of P_4 , then $G \nabla P_4$ is not perfect by Lemma 15. In the latter case, *G* either contains an induced $K_{2,2}$ or is a disjoint union of stars. If *G* contains an induced $K_{2,2}$, $G \nabla C_5$ is not perfect by Lemma 22. If *G* is a disjoint union of stars and $G \ncong P_3$, *G* contains either an induced $P_3 \uplus E_1$ or an induced $K_{1,3}$. Then, $G \nabla C_5$ is not perfect by Lemmas 19 and 22 respectively.

	$ $ $(\cdot, 1)$	$(\cdot, 2)$	$(\cdot,3)$	$(\cdot, 4)$	$(\cdot, 5)$
$(1, \cdot)$	$\{0,1\}$	$\{5, 6\}$	$\{2, 8\}$	$\{3, 9\}$	$\{4,7\}$
$(2, \cdot)$	$\{6,7\}$	$\{0, 2\}$	$\{5, 9\}$	$\{4, 8\}$	$\{1, 3\}$
$(3, \cdot)$	$\{2,3\}$	$\{7, 9\}$	$\{0, 4\}$	$\{1, 5\}$	$\{6, 8\}$
$(4, \cdot)$	$\{8,9\}$	$\{3, 4\}$	$\{1,7\}$	$\{0, 6\}$	$\{2, 5\}$
$(5, \cdot)$	$\{4, 5\}$	$\{1, 8\}$	$\{3, 6\}$	$\{2,7\}$	$\{0,9\}$

Table 1: Assignment of vertices in $C_5 \nabla C_5$ to edges in M, with vertex labels imposed in Figure 12. Two vertices in $C_5 \nabla C_5$ are adjacent if and only if the corresponding edges in M per the table share a common vertex. Thus $C_5 \nabla C_5 \cong L(M)$, where L(M) is the line graph of M.

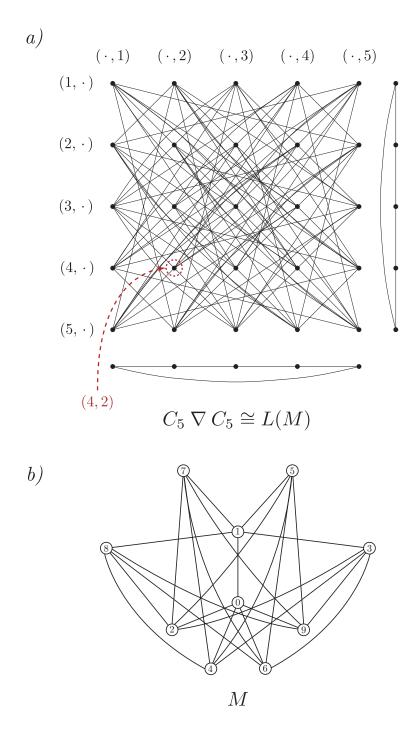


Figure 12: a) The graph $C_5 \nabla C_5$ with vertex labelling indicated. b) The graph we denote by M, with vertex labels. The graph $C_5 \nabla C_5$ is isomorphic to the line graph of M, i.e. $C_5 \nabla C_5 \cong L(M)$. The assignment of vertices in $C_5 \nabla C_5$ to edges in M is given by Table 1.

It is interesting to note that the graph $C_5 * C_5$ is not perfect, where * is the strong, direct, Cartesian or associative product [RP77, Rav78].

Corollary 4 The graph $C_5 \nabla (K_2 \uplus E_1)$ is perfect.

Proof. The graph $C_5 \nabla P_3$ is perfect taken with Lemma 12.

Lemma 24 Let G and H be the disjoint union of cliques. Then, $G \nabla H$ is perfect.

Proof. We shall proceed by using Proposition 4, taking G_1 in the theorem statement as $G \otimes H$ and correspondingly, G_2 as $\overline{G} \otimes \overline{H}$. The assumptions of the theorem are satisfied, namely, G_1 and G_2 are perfect. This follows from Proposition 5, since G, \overline{G} , H and \overline{H} are (odd hole, paw)-free.

Now call $G = \bigcup_{i}^{k} K_{r_{i}}$ and $H = \bigcup_{j}^{\ell} K_{s_{j}}$. It remains to show that $(x, y) \sim_{G \otimes H} (x', y')$ and $(x', y') \sim_{\overline{G} \otimes \overline{H}} (x'', y'')$ implies $(x, y) \sim_{G \otimes H \cup \overline{G} \otimes \overline{H}} (x'', y'') \equiv (x, y) \sim_{G \nabla H} (x'', y'')$, where $x, x', x'' \in V(G)$ and $y, y', y'' \in V(H)$. Now, denote the subsets of vertices comprising the cliques in G by U_{i} respectively, that is, the *i*th clique of G is induced on the vertex set U_{i} . The *j*th clique of H, $K_{n_{i}}$, is induced on the vertex set V_{j} .

From definitions, we have that $(x, y) \sim_{G \otimes H} (x', y')$ if and only if $x \in U_i$, $x' \in U_i$, $x \neq x'$ for some $i \in [k]$, and $y \in V_j$, $y' \in V_j$, $y \neq y'$ for some $j \in [\ell]$. Moreover, we have that $(x, y) \sim_{\overline{G} \otimes \overline{H}} (x', y')$ if and only if $x \in U_i$, $x' \in U_{i'}$ for $i \neq i'$, $i, i' \in [k]$ and $y \in V_j$, $y' \in V_{j'}$ for $j \neq j', j, j' \in [\ell]$.

Suppose the edge $\{(x, y), (x', y')\}$ exists in $G \otimes H$ and $\{(x', y'), (x'', y'')\}$ exists in $\overline{G} \otimes \overline{H}$. We have that $x \in U_i, x' \in U_i$ for $x \neq x', x'' \in U_{\overline{i}}$ for $i \neq \overline{i}$ and $y \in V_j, y' \in V_j$ for $y \neq y', y'' \in V_{\overline{j}}$ for $j \neq \overline{j}$. Clearly, we have that $(x, y) \sim_{\overline{G} \otimes \overline{H}} (x'', y'')$, giving that $(x, y) \sim_{\overline{G} \otimes \overline{H}} (x'', y'')$, and so $G \nabla H$ is perfect by Proposition 4.

Corollary 5 Let G and H be complete multipartite graphs. Then, $G \nabla H$ is perfect.

Proof. Take complements and use Lemmas 12 and 4.

Lemma 25 The graph $(K_r \uplus K_s) \nabla K_{m,n}$ is perfect.

Proof. Let $G = (K_r \uplus K_s)$ and $H = K_{m,n}$. Call the vertices comprising the cliques in G U_0 and U_1 respectively, such that $V(G) = U_0 \cup U_1$. Likewise, for brevity call the vertices comprising the partite sets in $H V_0$ and V_1 respectively, so that $V(H) = V_0 \cup V_1$. From the definition of the weak modular product $G \nabla H$, we have that a vertex $(x, y) \in U_{z_1} \times V_{z_2}$ is adjacent to a vertex in $(x', y') \in U_{z_3} \times V_{z_4}$ if and only if $x \neq x', y \neq y'$ and either: $z_1 = z_3$ and $z_2 \neq z_4$; or $z_1 \neq z_3$ and $z_2 = z_4$ for $z_1, z_2, z_3, z_4 \in \{0, 1\}$. There are no other edges. Notice that $G \nabla H$ comprises a complete bipartite graph with partite sets $U_0 \times V_0 \cup U_1 \times V_1$ and $U_0 \times V_1 \cup U_1 \times V_0$, with a perfect matching removed. Since $G \nabla H$ is bipartite, it is perfect.

We now require a number of auxiliary lemmas to prove Proposition 6.

Lemma 26 Suppose $(K_r \uplus K_s) \nabla (G \uplus K_1)$ and $(K_r \uplus K_s) \nabla (H \uplus K_1)$ are perfect. Then, $(K_r \uplus K_s) \nabla (G \uplus H)$ is perfect.

Proof. For brevity, we denote $(K_r \uplus K_s) \nabla (G \uplus H)$ by Λ and $V(\Lambda)$ by U. We draw the structure of Λ in Figure 13 Observe that U is partitioned into four disjoint subsets of vertices: $V(K_r) \times V(G)$, $V(K_r) \times V(H)$, $V(K_s) \times V(G)$ and $V(K_s) \times V(H)$, which we respectively denote U_1, U_2, U_3 and U_4 . Now for the sake of contradiction suppose Λ is not perfect. Then, by the strong perfect graph theorem it contains an induced odd hole or antihole, which we call X. The vertices of X, V(X), cannot lie solely in one partitioned subset of U, for in this case X is an induced subgraph of a perfect graph and we have a contradiction.

Suppose now X has vertices in two of the partitioned subsets, *i.e.* $V(X) \subseteq U_i \cup U_j$ for $i, j \in \{1, 2, 3, 4\}$, $i \neq j$ and $V(X) \not\subseteq U_i$, $V(X) \not\subseteq U_j$. If $V(X) \subseteq U_1 \cup U_2$ or $V(X) \subseteq U_3 \cup U_4$, then X is an induced subgraph of a disjoint union of perfect graphs and we have a contradiction. If $V(X) \subseteq U_1 \cup U_3$ or $V(X) \subseteq U_2 \cup U_4$ then X is an induced subgraph of $(K_r \uplus K_s) \nabla G$ or $(K_r \uplus K_s) \nabla H$ respectively, which are perfect by assumption, yielding a contradiction. We also obtain a contradiction when $V(X) \subseteq U_1 \cup U_4$ or $V(X) \subseteq U_2 \cup U_3$, as $\overline{\Lambda}[U_1 \cup U_4]$ and $\overline{\Lambda}[U_2 \cup U_3]$ are disjoint unions of perfect graphs and so $\Lambda[U_1 \cup U_4]$, $\Lambda[U_2 \cup U_3]$ are perfect by the weak perfect graph theorem.

Assume now that X has vertices lying in three of the partitioned subsets, *i.e.* $V(X) \cap U_i = \emptyset$ for exactly one $i \in \{1, 2, 3, 4\}$. Furthermore, let i = 4 without loss of generality, so that $V(X) \subseteq U_1 \cup U_2 \cup U_3$. Observe that every vertex of U_2 is adjacent to every vertex of U_3 in Λ by definition, and vice versa. Moreover, U_2 is adjacent to every vertex of U_1 in $\overline{\Lambda}$ and vice versa. Suppose now that at least two vertices of X lie in U_2 . By assumption there is at least one vertex of X in each of U_3 and U_1 . Thus, $\Lambda[V(X)]$ and $\overline{\Lambda}[V(X)]$ both contain a triangle and we have a contradiction with Corollary 2, as neither X nor X are an odd hole. Now suppose one vertex of X lies in U_2 . Thus, X is an induced subgraph of $(K_r \uplus K_s) \nabla (G \uplus K_1)$ and we have a contradiction since $(K_r \uplus K_s) \nabla (G \uplus K_1)$ is perfect by assumption.

Finally, assume there is a vertex from X in every partition of U, *i.e.* $V(X) \cap U_i \neq \emptyset$ for every $i \in \{1, 2, 3, 4\}$. By the pigeonhole principle, there is at least one $j \in \{1, 2, 3, 4\}$ such that U_j has two or more vertices from X. Moreover, for any j there exist $j', j'' \in \{1, 2, 3, 4\}$ where $j \neq j', j \neq j'', j' \neq j''$ such that every vertex in U_j is connected to every vertex in $U_{j'}$ in Λ and every vertex in U_j is connected to every vertex in $U_{j''}$ in $\overline{\Lambda}$. By the argument in the previous paragraph, this contradicts the assumption that X is an odd hole or antihole.

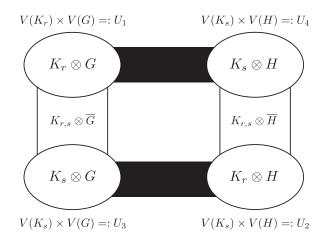


Figure 13: Structure of the graph $(K_r \uplus K_s) \nabla (G \uplus H)$ with the vertex set partition (U_1, U_2, U_3, U_4) defined in the proof of Lemma 26. Every vertex in U_1 is adjacent to every vertex in U_4 and vice versa. Every vertex in U_2 is adjacent to every vertex in U_3 and vice versa.

Corollary 6 Suppose $(K_r \uplus K_s) \nabla (G \uplus K_1)$ and $(K_r \uplus K_s) \nabla (H \uplus K_1)$ are perfect. Then, $(K_r \uplus K_s) \nabla (\biguplus_{i=1}^{k_1} G \uplus \biguplus_{i=1}^{k_2} H)$ is perfect for any $k_1, k_2 \in \mathbb{N}$.

Lemma 27 The graph $(K_r \uplus K_s) \nabla (K_{1,m} \nabla K_1)$ is perfect.

Proof. For brevity we denote the graph $(K_r \uplus K_s) \nabla (K_{1,m} \uplus K_1)$ by G. Furthermore, we impose the vertex labelling of Figure 14. We show that G satisfies the definition of a perfect graph, namely that $\omega(X) = \chi(G)$ for all induced subgraphs X. First, observe that $\chi(G)$ is 3-colourable, according to the colouring in Figure 14. Now, let $z \in \{0, 1\}$ and \overline{z} be its binary complement and let X be an induced subgraph of G. Suppose Xincludes a vertex from $U_z \times V_{1,2}$, a vertex from $U_z \times V_0$ and a vertex from $U_{\overline{z}} \times V_{1,1}$. Then X contains a triangle. From inspection of Figure 14 one sees that G is K_4 -free, so $\omega(X) = 3$ in this case. Moreover, since G has a 3-colouring, $\omega(X) = \chi(X) = 3$ as $\omega(H) \leq \chi(H)$ for any graph H. If X contains no three such vertices, we see from Figure 14 that X is bipartite and so $\omega(X) = \chi(X) = 2$.

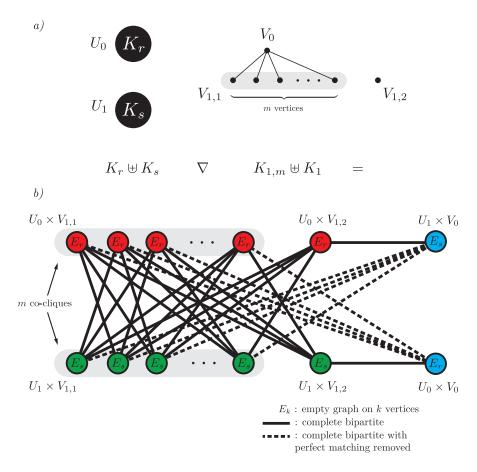


Figure 14: a) Illustration of the graphs $K_r \uplus K_s$ and $K_{1,m} \uplus K_1$ with vertex labellings indicated. Illustration of the graph $(K_r \uplus K_s) \nabla (K_{1,m} \uplus K_1)$, with vertex labelling and a 3-colouring indicated. Each node represents an empty graph on either r or s vertices. A full line represents a fully bipartite graph induced over the end nodes and a dashed line represents a complete bipartite graph with a perfect matching removed.

Proposition 6 Let $G = K_r \uplus K_s$ and let H be a disjoint union of stars and cliques. Then, $G \nabla H$ is perfect.

Proof. Follows immediately from Corollary 6, Lemma 27 and Lemma 24.

Lemma 28 The graph $P_4 \nabla K_{1,r}$ is perfect for any $r \ge 1$.

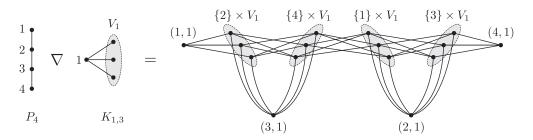


Figure 15: Illustration of the graph $P_4 \nabla K_{1,r}$, with r = 3 for concreteness. The sets $\{i\} \times V_1$ for $i \in \{1, 2, 3, 4\}$ each have cardinality r. The subgraphs of $P_4 \nabla K_{1,r}$ induced on the sets $\{2, 4\} \times V_1$, $\{1, 3\} \times V_1$ and $\{1, 4\} \times V_1$ are complete bipartite graphs with a perfect matching removed. The vertex (1, 1) is connected to all vertices in $\{2\} \times V_1$. The vertex (4, 1) is connected to all vertices in $\{2\} \times V_1$ and $\{4\} \times V_1$. The vertex (2, 1) is connected to all vertices in $\{1\} \times V_1$ and $\{4\} \times V_1$.

Proof. The case r = 1 is trivial by Corollary 3. Impose now the vertex labelling from Figure 15. We have drawn $P_4 \nabla K_{1,r}$ for r = 3 in Figure 15, the result readily generalises to any $r \geq 2$. We now use the strong perfect graph theorem. Observe that any induced subgraph of $P_4 \nabla K_{1,r}$ not including both vertices (3, 1) and (2, 1) is bipartite, so is perfect. Thus, any induced subgraph containing an odd hole or antihole must include either (3, 1) or (2, 1). Without loss of generality, consider an odd cycle $C = x_1, x_2, \ldots, x_{2k+2}$ (for $k \geq 2$) starting and beginning at vertex (3, 1), i.e. $x_1 = x_{2k+2} = (3, 1)$. Clearly, either $x_2 \in \{2\} \times V_1$ and $x_{2k+1} \in \{4\} \times V_1$ or $x_2 \in \{4\} \times V_1$ and $x_{2k+1} \in \{2\} \times V_1$. Then, the vertices $\{x_1, x_2, x_{2k+1}\}$ induce a triangle and so $(P_4 \nabla K_{1,r})[C]$ is not an odd hole. Thus, $P_4 \nabla K_{1,r}$ is odd hole-free. Furthermore, observe that the only neighbour common to x_2 and x_{2k+1} is x_1 . Thus, there is no diamond in $P_4 \nabla K_{1,r}$ with a degree-2 vertex at (3, 1). But every vertex in an odd antihole on 7 or more vertices is a degree-2 vertex in some diamond, so (3, 1) cannot be a vertex of an odd antihole, and so $P_4 \nabla K_{1,r}$ is odd antihole-free.

Corollary 7 The graph $P_4 \nabla (K_1 \uplus K_r)$ is perfect for any $r \ge 1$.

Proof. Lemma 28 along with Lemma 12.

4.2.3 Full case analysis

We have finally gathered the required ingredients to prove Theorem 1. The proof constitutes a case analysis over all pairs of finite, simple graphs, which has been split into Lemmas 29-41. They are tied up in the proof of Theorem 1.

In this subsection we let the binary variable $z \in \{0, 1\}$ be arbitrary and \overline{z} be its complement. We do this for brevity, so we can make statements such as " $G_z \nabla G_{\overline{z}}$ is perfect if and only if G_z has property \mathcal{P}_A and $G_{\overline{z}}$ has property \mathcal{P}_B , for any $z \in \{0, 1\}$ ". The above statement is equivalent to the statements: " $G_0 \nabla G_1$ is perfect if and only if either: G_0 has property \mathcal{P}_A and G_1 has property \mathcal{P}_B , or G_1 has property \mathcal{P}_A and G_0 has property \mathcal{P}_B ".

Lemma 29 Suppose $G_z \cong K_r \uplus K_s$ for $r + s \ge 3$ and $G_{\overline{z}}$ is paw-free. Then $G_z \nabla G_{\overline{z}}$ is perfect if and only if either

- 1. $G_z \cong K_2 \uplus E_1$ and $G_{\overline{z}} \cong C_5$; or
- 2. $G_z \cong K_m \uplus K_1$ for $m \in \mathbb{N}$ and $G_{\overline{z}} \cong P_4$; or
- 3. $G_{\overline{z}} \in \{K_m, K_{m,n}\}$ for $m, n \in \mathbb{N}$; or
- 4. $G_{\overline{z}}$ is a disjoint union of cliques and stars with two or more connected components.

Proof. $G_{\overline{z}}$ is paw-free, so by Lemma 7, it is a disjoint union of complete multipartite and triangle-free graphs. Moreover, by assumption G_z has an induced $K_2 \uplus E_1$.

First, suppose that $G_{\overline{z}}$ has a triangle-free component X. Moreover, suppose that X is bipartite and not complete. Then, by Lemma 5 X has an induced P_4 . Lemma 16 states that the weak modular product of a bipartite augment of P_4 with $K_2 \uplus E_1$ is not perfect, so if $G_{\overline{z}} \ncong P_4$, $G_z \nabla G_{\overline{z}}$ is not perfect. Suppose $G_{\overline{z}} \cong P_4$. If r = 1 or s = 1, then $G_z \nabla G_{\overline{z}} \cong (K_1 \uplus K_n) \nabla P_4$ for some n and so is perfect by Corollary 7, giving case (2). If $r \ge 2$ and $s \ge 2$, then G_z has an induced $2K_2$ and $G_z \nabla G_{\overline{z}}$ is not perfect by Lemma 20.

Suppose now that X is nonbipartite, so has an odd hole by Lemma 2. Moreover, suppose the largest hole has length greater than 6. Then, X has an induced P_5 and by Lemma 18 $G_z \nabla G_{\overline{z}}$ is not perfect. Now suppose that the largest odd hole in X is a C_5 . If $G_z \not\cong K_2 \uplus E_1$ then G_z contains either $2K_2$ or K_3 by assumption. Thus, $G_z \nabla G_{\overline{z}}$ is not perfect by Lemma 22. If $G_z \cong (K_2 \uplus E_1)$, by Corollary 4 and Lemma 14 $G_z \nabla G_{\overline{z}}$ is perfect if and only if $G_{\overline{z}} \cong C_5$, giving case (1).

Now suppose $G_{\overline{z}}$ is a disjoint union of complete multipartite graphs. If $G_{\overline{z}}$ has an induced diamond then $G_z \nabla G_{\overline{z}}$ is not perfect by Lemma 18. By Lemma 6, a complete multipartite graph is diamond-free if it is a disjoint union of cliques and complete bipartites. Suppose $G_{\overline{z}}$ is diamond-free. If $G_{\overline{z}}$ is connected, then $G_{\overline{z}} \in \{K_m, K_{m,n}\}$ for $m, n \in \mathbb{N}$ and $G_z \nabla G_{\overline{z}}$ is perfect by Lemmas 24 and 25, giving case (3). Now suppose $G_{\overline{z}}$ has two or more connected components. If $G_{\overline{z}}$ has an induced $K_{2,2}$, then $G_z \nabla G_{\overline{z}}$ is not perfect by Lemma 18; else $G_{\overline{z}}$ is a disjoint union of stars and cliques, in which case $G_z \nabla G_{\overline{z}}$ is perfect by Proposition 6, giving case (4).

Lemma 30 Suppose G_z is a disjoint union of cliques with k connected components, where $k \in \mathbb{N} \setminus \{2\}$. Moreover, suppose $G_{\overline{z}}$ has an induced P_3 . Then $G_z \nabla G_{\overline{z}}$ is perfect if and only if either

1. $G_z \in \{K_1, K_2\}$; or

- 2. $G_z \cong K_r$ for $r \in \mathbb{N}$ and $G_{\overline{z}}$ is (odd hole, paw)-free; or
- 3. $G_z \cong E_k$ and $G_{\overline{z}}$ is (odd antihole, co-paw)-free

Proof. Suppose $k \geq 3$. If G_z is empty we get case (3) from Corollary 3 and Lemma 12. Assume G_z is nonempty. Then, G_z has an induced $K_2 \uplus E_2$ and $G_z \nabla G_{\overline{z}}$ is not perfect by Lemma 19. Now assume k = 1, i.e. $G_z \cong K_r$ for some $r \in \mathbb{N}$. Then we get cases (1) and (2) from Corollary 3.

Lemma 31 Suppose G_z is a disjoint union of complete multipartite graphs and trianglefree graphs. Moreover, suppose that $G_{\overline{z}}$ is connected, $(P_4, \text{cricket}, \text{dart}, \text{hourglass})$ -free and contains an induced paw. Then $G_z \nabla G_{\overline{z}}$ is perfect if and only if $G_z \cong K_{m,n}$.

Proof. Suppose $G_{\overline{z}}$ has an induced $K_2 \uplus E_1$. Then, by Lemma 18 $G_z \nabla G_{\overline{z}}$ is not perfect. Now, assume G_z is $(K_2 \uplus E_1)$ -free. By Corollary 1, a $(K_2 \uplus E_1)$ -free graph is complete multipartite. Moreover, assume that G_z has an induced diamond. $G_z \nabla G_{\overline{z}}$ contains $Y \nabla K_{1,1,2}$, so is not perfect by Lemma 18 as the paw contains $K_2 \uplus E_1$ as an induced subgraph. We now assume G_z is diamond-free, so is a clique or complete bipartite by Lemma 6. If G_z is a clique, then from Corollary 3 $G_z \nabla G_{\overline{z}}$ is not perfect. If G_z is complete bipartite then $G_z \nabla G_{\overline{z}}$ is perfect, from taking complements and using Proposition 6 along with Lemmas 9 and 12.

Lemma 32 Suppose G_z is a disjoint union of complete multipartite graphs and trianglefree graphs, containing an induced P_4 . Moreover, suppose that $G_{\overline{z}}$ is complete multipartite and contains an induced P_3 . Then $G_z \nabla G_{\overline{z}}$ is perfect if and only if either

1. $G_z \cong C_5, G_{\overline{z}} \in \{P_3, K_2\};$ or

2.
$$G_z \cong P_4$$
, $G_{\overline{z}} \in \{K_n, K_{1,n}\}$.

Proof. We denote by X a component of G_z containing an induced P_4 . Suppose X is bipartite. By Lemma 15, if $G_z \ncong P_4 G_z \nabla G_{\overline{z}}$ is not perfect. We thus assume $G_z \cong P_4$. If $G_{\overline{z}}$ has an induced diamond, $G_z \nabla G_{\overline{z}}$ is not perfect by Lemma 20. In accordance with Lemma 6, we thus let $G_{\overline{z}}$ be a clique or complete bipartite. If $G_{\overline{z}}$ is a clique $G_z \nabla G_{\overline{z}}$ is perfect by Corollary 3. If $G_{\overline{z}}$ is complete bipartite it either contains $K_{2,2}$ or is a star. In the former case $G_z \nabla G_{\overline{z}}$ is not perfect by Lemma 20; in the latter case is perfect by Lemma 28. This gives us case (2).

We now assume that X is nonbipartite, so by Lemma 2 X contains an odd hole. If the largest odd hole in X has length greater than 6, then X has an induced P_5 and $G_z \nabla G_{\overline{z}}$ is not perfect by Lemma 19. We thus assume X contains C_5 as an induced subgraph. By Lemma 13, if $G_z \not\cong C_5$, $G_z \nabla G_{\overline{z}}$ is not perfect. Now let $G_z \cong C_5$, which contains P_4 as an induced subgraph. Recall that $G_{\overline{z}}$ is complete multipartite. If $G_{\overline{z}}$ has an induced diamond, $G_z \nabla G_{\overline{z}}$ is not perfect by Lemma 20. With regard to Lemma 6, we thus let $G_{\overline{z}}$ be complete bipartite since $G_{\overline{z}}$ being a clique contradicts Lemma 3. Hence, $G_{\overline{z}}$ either contains $K_{2,2}$ or is a star. In the former case $G_z \nabla G_{\overline{z}}$ is not perfect by Lemma 20. In the latter, if $G_{\overline{z}} \cong K_{1,r}$ for $r \geq 3$ then $G_z \nabla G_{\overline{z}}$ is not perfect by Lemma 22. $C_5 \nabla K_{1,2}$ is perfect by Lemma 23 and we have case (1).

Lemma 33 Suppose G_z is a disjoint union of complete multipartite graphs. Moreover, suppose that $G_{\overline{z}}$ is complete multipartite. Then $G_z \nabla G_{\overline{z}}$ is perfect if and only if either

- 1. $G_{\overline{z}} \cong K_n$
- 2. $G_z \cong K_r \uplus K_s, G_{\overline{z}} \cong K_{m,n}$; or
- 3. G_z and $G_{\overline{z}}$ are complete multipartite; or

Proof. If G_z is connected, $G_z \nabla G_{\overline{z}}$ is perfect by Corollary 5 and we get case (3). We now assume G_z has more than one connected component, so from Corollary 1 G_z has an induced $K_2 \uplus E_1$. If $G_{\overline{z}}$ has an induced diamond, $G_z \nabla G_{\overline{z}}$ is not perfect by Lemma 18. Suppose now $G_{\overline{z}}$ is diamond-free. From Lemma 6, $G_{\overline{z}}$ is either a clique or complete bipartite. If $G_{\overline{z}}$ is a clique $G_z \nabla G_{\overline{z}}$ is perfect by Corollary 3, as G_z , being a disjoint union of complete multipartites, is (odd hole, paw)-free. This falls into case (1). We assume now that $G_{\overline{z}} \cong K_{m,n}$. If G_z has an induced diamond then G_z has an induced $K_{1,1,2} \uplus E_1$, as it has more than one connected component, in which case $G_z \nabla G_{\overline{z}}$ is not perfect by Lemma 19 (observe that $G_{\overline{z}}$ has an induced P_3 by Lemma 3). Now assume G_z is a disjoint union of cliques and complete bipartites. If G_z contains an induced P_3 , it contains $P_3 \uplus E_1$ and $G_z \nabla G_{\overline{z}}$ is not perfect by Lemma 19. Finally, we let G_z be a disjoint union of cliques. If $G_z \cong K_m \boxplus K_n$, then $G_z \nabla G_{\overline{z}}$ is not perfect, since G_z contains $K_2 \amalg E_2$ as an induced subgraph and from Lemma 19, $P_3 \nabla (K_2 \boxplus E_2)$ is not perfect. This gives us case (2) and completes the proof. □

Lemma 34 Suppose G_z has an induced paw. Furthermore, suppose $G_{\overline{z}}$ is connected and $(P_4, \text{cricket}, \text{dart}, \text{hourglass})$ -free. Then $G_z \nabla G_{\overline{z}}$ is perfect if and only if either

- 1. $G_{\overline{z}} \cong K_{m,n}, G_z$ is connected and $(P_4, \text{cricket}, \text{dart}, \text{hourglass})$ -free; or
- 2. $G_{\overline{z}} \in \{K_1, K_2\}.$

Proof. First, suppose that $G_{\overline{z}}$ has an induced $K_2
in E_1$, in which case $G_z \nabla G_{\overline{z}}$ is not perfect by Lemma 18. From Corollary 1, a connected $(K_2
in E_1)$ -free graph is complete multipartite. We thus assume $G_{\overline{z}}$ is complete multipartite. If $G_{\overline{z}} \cong K_n$, we get case (2) from Corollary 3. We then let $G_{\overline{z}} \not\cong K_n$ for any $n \in \mathbb{N}$. Either $G_{\overline{z}}$ has an induced $K_{1,1,2}$ or is a clique or complete bipartite by Lemma 6. In the former case $G_z \nabla G_{\overline{z}}$ is not perfect by Lemma 18, using the fact that Y contains $K_2
in E_1$ as an induced subgraph. In the latter case we have two scenarios: *i*. G_z is connected and $(P_4, \text{cricket}, \text{dart}, \text{hourglass})$ free, in which case $G_z \nabla G_{\overline{z}}$ is perfect from Proposition 6 taken with Lemmas 12 and 9. In scenario *ii*. G_z is either disconnected or has an induced P_4 , cricket, dart or hourglass. If G_z is disconnected it contains an induced $P_3
in E_1$. Recall that $G_{\overline{z}}$ contains an induced P_3 by Lemma 3, so $G_z \nabla G_{\overline{z}}$ is not perfect by Lemma 19. If G_z contains any of $\{P_4, \text{cricket}, \text{dart}, \text{hourglass}\}$, then by Lemmas 20 and 17 $G_z \nabla G_{\overline{z}}$ is not perfect. This gives us case (1). **Lemma 35** Suppose G_z has an induced P_3 and $\overline{G_z} \cong rK_2$. Then, $G_z \nabla G_{\overline{z}}$ is perfect if and only if

- 1. $\overline{G_z}$ is a disjoint union of cliques (equiv. G_z is complete multipartite); or
- 2. $\overline{G_{\overline{z}}} \cong K_2$ (equiv. $G_{\overline{z}} \cong E_2$); or
- 3. $\overline{G_z}$ is a disjoint union of stars and cliques and $\overline{G_z} \cong 2K_2$ (equiv. G_z is connected and $(P_4, \text{cricket}, \text{ dart}, \text{ hourglass})$ -free, $G_{\overline{z}} \cong K_{2,2}$).
- 4. $\overline{G_z} \cong K_{m,n}$ for $m, n \in \mathbb{N}$ and $\overline{G_z} \cong 2K_2$ (equiv. $G_z \cong K_m \uplus K_n$ and $\overline{G_z} \cong K_{2,2}$).

Proof. If $\overline{G_z}$ is a disjoint union of cliques, we have that G_z and $G_{\overline{z}}$ are both complete multipartite by Lemma 4. Corollary 5 gives us perfection of $G_z \nabla G_{\overline{z}}$, case (1). Now suppose $\overline{G_z}$ has an induced P_3 . If $r \geq 3$, $G_z \nabla G_{\overline{z}}$ is not perfect by Lemma 19 and Lemma 12. If $\overline{G_{\overline{z}}} \cong K_2$, we have case (2) from Corollary 3. Now suppose $\overline{G_{\overline{z}}} \cong 2K_2$. If we suppose that $\overline{G_{\overline{z}}}$ is paw-free we have case (3) and (4) from Lemma 29. If $\overline{G_{\overline{z}}}$ has an induced paw $G_z \nabla G_{\overline{z}}$ is not perfect by Lemma 19, as $G_{\overline{z}}$ has an induced $P_3 \uplus E_1$ (by Observation 1).

Lemma 36 Suppose G_z has an induced P_3 and is triangle-free. Moreover, suppose that $\overline{G_z}$ is a disjoint union of stars with induced P_3 . Then, $G_z \nabla G_{\overline{z}}$ is perfect if and only if

- 1. $G_z \cong C_5, \overline{G_z} \cong P_3$ (equiv. $G_{\overline{z}} \cong K_2 \uplus E_1$); or
- 2. $G_z \cong K_{m,n}$ for $m, n \ge 2$; or
- 3. G_z is a disjoint union of stars with two or more connected components, $\overline{G_{\overline{z}}} \cong K_{1,r}$ (equiv. $G_{\overline{z}} \cong K_1 \uplus K_r$); or
- 4. $G_z \cong K_{1,r}$; or
- 5. $G_z \cong P_4$, $\overline{G_{\overline{z}}} \cong K_{1,r}$ (equiv. $G_{\overline{z}} \cong K_1 \uplus K_r$).

Proof. First suppose that G_z is nonbipartite, so by Lemma 2 it has an odd hole. If the largest odd hole in G_z has size six or larger, then G_z has an induced P_5 . By Lemmas 3, 4 and Corollary 1, $G_{\overline{z}}$ has an induced P_3 if and only if $\overline{G_{\overline{z}}}$ is disconnected. Thus, $G_z \nabla G_{\overline{z}}$ is not perfect by Lemma 19 if $\overline{G_{\overline{z}}}$ is disconnected. Let $\overline{G_{\overline{z}}}$ be connected. Then, $G_{\overline{z}} \cong K_r \uplus K_1$ for some $r \geq 2$ and so $G_{\overline{z}}$ contains an induced $K_2 \uplus E_1$. In this case $G_z \nabla G_{\overline{z}}$ is not perfect by Lemma 16 as P_5 is a bipartite augment of P_4 .

Now suppose G_z has an induced C_5 . If $G_z \not\cong C_5$, then $G_z \nabla G_{\overline{z}}$ is not perfect by Lemma 13. We now let $G_z \cong C_5$, in which case $\overline{G_z} \cong C_5$. If $\overline{G_{\overline{z}}} \not\cong K_{1,2}$, then either it contains an induced $P_3 \uplus E_1$, or it contains an induced $K_{1,3}$. By Lemmas 19 and 22 respectively, $G_z \nabla G_{\overline{z}}$ is not perfect in both cases. If $\overline{G_{\overline{z}}} \cong K_{1,2}$, $G_{\overline{z}} \cong K_2 \uplus E_1$ and $G_z \nabla G_{\overline{z}}$ is perfect by Corollary 4, giving case (1).

Now we suppose G_z is bipartite. Suppose also that it has an induced P_4 , so has a connected component that is not complete bipartite by Lemma 5. Moreover, $\overline{G_z}$ also

has an induced P_4 since P_4 is self-complementary. Now assume that $\overline{G_{\overline{z}}}$ has two or more connected components, in which case it has an induced $P_3 \uplus E_1$ and thus $G_{\overline{z}}$ has an induced paw by Observation 1. Then, $G_z \nabla G_{\overline{z}}$ is not perfect by Lemma 20. Now suppose that $\overline{G_{\overline{z}}}$ is connected, so $\overline{G_{\overline{z}}} \cong K_{1,r}$ and $G_{\overline{z}} \cong K_r \uplus E_1$. If $\overline{G_z} \ncong P_4$, by Lemmas 12 and 15 $G_z \nabla G_{\overline{z}}$ is not perfect. If $\overline{G_z} \cong P_4$, $G_z \cong P_4$ and $G_z \nabla G_{\overline{z}}$ is perfect by Corollary 7, giving case (5).

Now we suppose G_z is a disjoint union of complete bipartites. First suppose G_z has an induced $K_{2,2}$. If it has two or more connected components then G_z contains an induced $K_{2,2}
mathbf{H} E_1$ and $G_z \nabla G_{\overline{z}}$ contains an induced $P_3 \nabla (P_3
mathbf{H} E_1)$, so is not perfect by Lemma 19. If G_z is connected, then $G_z \cong K_{m,n}$, $\overline{G_z} \cong K_m
mathbf{H} K_n$. By Proposition 6 and Lemma 12 $G_z \nabla G_{\overline{z}}$ is perfect, giving case (2). Now let G_z be a disjoint union of stars. Moreover, suppose G_z has two or more connected components so has induced $2K_2$; equivalently $\overline{G_z}$ has an induced $K_{2,2}$. Also, let $\overline{G_{\overline{z}}}$ have two or more connected components so has induced $2K_2$; equivalently $\overline{G_z}$ has an induced $K_{2,2}$. Also, let $\overline{G_{\overline{z}}}$ have two or more connected components so has induced $2K_2$; equivalently $\overline{G_z}$ has an induced $K_{2,2}$. Also, let $\overline{G_{\overline{z}}}$ have two or more connected components so has induced $2K_2$; equivalently $\overline{G_z}$ has an induced $K_{2,2}$. Also, let $\overline{G_{\overline{z}}}$ have two or more connected components so has induced $2K_2$; equivalently $\overline{G_z}$ has an induced $K_{2,2}$. Also, let $\overline{G_{\overline{z}}}$ have two or more connected components so has induced $2K_2$; equivalently $\overline{G_z}$ has an induced $K_{2,2}$. Also, let $\overline{G_{\overline{z}}}$ have two or more connected components so has induced $2K_2$; equivalently $\overline{G_z}$ has an induced $K_{2,2}$. Also, let $\overline{G_{\overline{z}}}$ have two or more connected components so has induced $P_3 \oplus E_1$. From Lemma 21 we have that $K_{2,2} \nabla (P_3 \oplus E_1)$ is not perfect, and so by Lemma 12 $G_z \nabla G_{\overline{z}}$ is not perfect. If $\overline{G_{\overline{z}}}$ is connected $\overline{G_{\overline{z}}} \cong K_1 \oplus K_r$, so by Proposition 6 and Lemma 12 $G_z \cong K_{1,r}, \overline{G_z} \cong K_1 \oplus K_r$ and $G_z \nabla G_{\overline{z}}$ is perfect by Proposition 6 and Lemma 12, giving case (4). This completes the proof.

Lemma 37 Let G be a $(K_2 \uplus E_2)$ -free graph such that $\alpha(G) \ge 3$. Then $G \nabla P_3$ is perfect if and only if either: G is connected and $(P_4, cricket, dart, hourglass)$ -free; or $G \cong E_n$.

Proof. (\Rightarrow) If $G \cong E_n$ then $G \nabla P_3$ is perfect, since $E_n \nabla P_3 \cong K_n \nabla (K_2 \uplus E_1)$ and the latter is perfect by Corollary 3. Moreover, one can see that if G is connected and $(P_4, \text{cricket}, \text{ dart}, \text{ hourglass})$ -free, $G \nabla H$ is perfect by taking complements and using Lemmas 12 and 9 with Proposition 6.

(\Leftarrow) We prove the contrapositive, namely that $G \nabla P_3$ is not perfect, where G is a $(K_2 \uplus E_2)$ -free graph such that $\alpha(G) \ge 3$ that is disconnected, or contains an induced P_4 , cricket, dart or hourglass. If $G \cong P_4$, then $\alpha(G) = 2$ and we have a contradiction. If G is an augment of P_4 , then $G \nabla P_3$ is not perfect unless $G \cong C_5$, in which case $\alpha(G) = 2$ and we have a contradiction. Thus, for any G satisfying the conditions of the proposition containing an induced P_4 , $G \nabla P_3$ is not perfect. For $X \in \{\text{cricket, dart, hourglass}\}$, $X \nabla P_3$ is not perfect by Lemma 17, so for any G such that $X \subseteq G$, $G \nabla P_3$ is not perfect. Suppose G is disconnected and nonempty. Then, if G has more than three connected components, it has an induced $K_2 \uplus E_2$, a contradiction. So G must have a contradiction, so at least one components of G contains a P_3 . Now, since $(P_3 \uplus E_1) \nabla P_3$ is not perfect from Lemma 19, G is not perfect and the lemma is proved.

Lemma 38 Suppose G_z has an induced P_3 and contains a triangle. Moreover, suppose that $\overline{G_{\overline{z}}}$ is a disjoint union of stars with induced P_3 . Then, $G_z \nabla G_{\overline{z}}$ is perfect if and only if $\overline{G_z}$ is connected and $(P_4, \text{cricket}, \text{ dart}, \text{ hourglass})$ -free and $\overline{G_{\overline{z}}} \cong K_{1,r}$ (equiv. G_z is a disjoint union of stars and cliques and $G_{\overline{z}} \cong K_1 \uplus K_r$). Proof. Suppose $\overline{G_z}$ has an induced $K_2
in E_2$. Then, $G_z \nabla G_{\overline{z}}$ is not perfect by Lemma 12 and 19. Now suppose that $\overline{G_z}$ is $(K_2
in E_2)$ -free. By Lemma 12 and Lemma 37 $G_z \nabla G_{\overline{z}}$ is not perfect if $\overline{G_z}$ is disconnected or contains an induced P_4 , cricket, dart or hourglass. We thus assume that $\overline{G_z}$ is connected and $(P_4, \text{cricket}, \text{ dart}, \text{ hourglass})$ -free. Now if $\overline{G_{\overline{z}}}$ is connected we have that $G_{\overline{z}} \cong K_1
in K_r$ and G_z is a disjoint union of cliques and stars by Lemma 9, and so by Proposition 6 $G_z \nabla G_{\overline{z}}$ is perfect, yielding case (1). Now assume $\overline{G_{\overline{z}}}$ is disconnected. If $\overline{G_z} \cong K_n$, then $G_z \cong E_n$ contradicting the assumptions of the lemma. Finally, suppose $\overline{G_z} \not\cong K_n$, in which case $\overline{G_z}$ has an induced P_3 by Lemma 3. Recall that $\overline{G_{\overline{z}}}$ has an induced $P_3
in E_1$. From Lemmas 12 and 19 $G_z \nabla G_{\overline{z}}$ is not perfect.

Lemma 39 Suppose G_z has an induced P_3 and $\overline{G_z}$ is a disjoint union of complete bipartites, containing an induced $K_{2,2}$. Then $G_z \nabla G_{\overline{z}}$ is perfect if and only if $\overline{G_z}$ is connected and $(P_4, \text{cricket}, \text{ dart}, \text{ hourglass})$ -free and $\overline{G_{\overline{z}}} \cong K_{m,n}$ (equiv. G_z is a disjoint union of stars and cliques, $G_{\overline{z}} \cong K_m \uplus K_n$).

Proof. Observe that $\overline{G_z}$ has an induced $K_2
in E_1$. Now suppose $\overline{G_z}$ has two or more connected components. Then, $\overline{G_z}$ has an induced $K_{2,2}
in E_1$. Thus, by Lemmas 18 and 12 $G_z \nabla G_{\overline{z}}$ is not perfect. Now suppose $\overline{G_z}$ is connected, i.e. $\overline{G_z} \cong K_{m,n}$. Moreover, suppose that $\overline{G_z}$ is not connected. Either $\overline{G_z}$ is a disjoint union of cliques or has an induced $P_3
in E_1$, by Lemma 3. In the former case, we contradict Lemma 3. In the latter case Lemmas 19 and 12 give that $G_z \nabla G_{\overline{z}}$ is not perfect.

Now suppose that $\overline{G_z}$ is connected. If $\overline{G_z}$ contains an induced P_4 , $G_z \nabla G_{\overline{z}}$ is not perfect by Lemmas 20 and 12. Let $\overline{G_z}$ be P_4 -free. If $\overline{G_z}$ contains an induced cricket, dart, or hourglass then by Lemmas 17 and 12 $G_z \nabla G_{\overline{z}}$ is not perfect, since $K_{2,2}$ contains P_3 . Otherwise, Lemma 12 and Proposition 6 give that $G_z \nabla G_{\overline{z}}$ is perfect.

Lemma 40 Suppose G_z has an induced P_3 and $\overline{G_z}$ is bipartite with induced P_4 . Then $G_z \nabla G_{\overline{z}}$ is perfect if and only if $\overline{G_z} \cong P_4$ and $\overline{G_z} \in \{C_5, P_4, K_1 \uplus K_s\}$ (equiv. $G_{\overline{z}} \cong P_4$ and $G_z \in \{C_5, P_4, K_{1,s}\}$).

Proof. Observe that $\overline{G_z}$ has an induced $K_2 \oplus E_1$. Let us suppose that $\overline{G_z} \ncong P_4$. Then, by Lemmas 16 and 12 $G_z \nabla G_{\overline{z}}$ is not perfect. Thus, we suppose that $\overline{G_z} \cong P_4$. Suppose that $\overline{G_z}$ has an induced paw. Then, by Lemmas 20 and 12 $G_z \nabla G_{\overline{z}}$ is not perfect. Now let $\overline{G_z}$ be paw-free, that is, by Lemma 7 $\overline{G_z}$ is a disjoint union of complete multipartite and triangle-free graphs.

First, assume that $\overline{G_z}$ has triangle-free component X, that is not complete bipartite. If X is bipartite, $G_z \nabla G_{\overline{z}}$ is perfect if and only if $\overline{G_z} \cong P_4$, from Lemmas 15, 23 and 12. Now suppose X is nonbipartite. By Lemma 2 it contains an odd hole. If the largest odd hole in X has seven or more vertices, X contains an induced P_5 and so by Lemmas 19 and 12 $G_z \nabla G_{\overline{z}}$ is not perfect. Now suppose the largest odd hole in X is a C_5 . By Lemmas 13, 23 and 12 $G_z \nabla G_{\overline{z}}$ is perfect if and only if $\overline{G_z} \cong C_5$.

Now assume $\overline{G_z}$ is a disjoint union of complete multipartites. $\overline{G_z}$ is disconnected, for otherwise; by Lemma 1 it is $(K_2 \uplus E_1)$ -free. However, $\overline{G_z}$ has an induced $K_2 \uplus E_1$

by assumption. If $\overline{G_z}$ has three or more components, it contains an induced $K_2 \uplus E_2$, and so by Lemmas 20 and 12 $G_z \nabla G_{\overline{z}}$ is not perfect. We thus assume $\overline{G_z}$ has two connected components. By Lemma 6 $\overline{G_z}$ has an induced diamond or is a disjoint union of cliques and complete bipartite graphs. In the former case, $G_z \nabla G_{\overline{z}}$ is not perfect by Lemmas 20 and 12. We now assume the latter. If $\overline{G_z}$ contains $K_{2,2}$ as an induced subgraph, $G_z \nabla G_{\overline{z}}$ is not perfect by Lemmas 20 and 12. Moreover, if $\overline{G_z}$ contains a star (that is not also a clique) then it contains P_3 and thus $P_3 \uplus E_1$, since it has two components. Lemmas 19 and 12 give us that $G_z \nabla G_{\overline{z}}$ is not perfect in this case. Assume $\overline{G_z}$ is a disjoint union of cliques. If $\overline{G_z}$ contains $2K_2$, $G_z \nabla G_{\overline{z}}$ is not perfect from Lemmas 20 and 12. This leaves $\overline{G_z} \cong K_1 \uplus K_s$, in which case $G_z \nabla G_{\overline{z}}$ is perfect from Corollary 7.

Lemma 41 Suppose G_z has an induced P_3 and $\overline{G_z}$ is nonbipartite and triangle-free. Then, $G_z \nabla G_{\overline{z}}$ is perfect if and only if $\overline{G_z} \cong C_5$ and $\overline{G_z} \in \{K_2 \uplus E_1, P_4, C_5\}$ (equiv. $G_{\overline{z}} \cong C_5$ and $G_z \in \{P_3, P_4, C_5\}$).

Proof. Note that $\overline{G_z}$ has an induced $K_2 \uplus E_1$. By Lemma 2, $\overline{G_z}$ has an odd hole. If the largest odd hole has seven or more vertices, $\overline{G_z}$ contains an induced P_5 . Then, by Lemmas 18 and 12 $G_z \nabla G_{\overline{z}}$ is not perfect. Now suppose $\overline{G_z}$ contains an induced C_5 . By Lemmas 14 and 12, $G_z \nabla G_{\overline{z}}$ is not perfect if $\overline{G_z} \not\cong C_5$. So we assume $\overline{G_z} \cong C_5$, in which case $G_{\overline{z}} \cong C_5$. Then, Lemmas 23 and 12 give the result.

Theorem 1 (Restated for convenience) The graph $G = G_0 \nabla G_1$ is perfect if and only if one of the following holds:

- 1. $G_z \in \{K_1, K_2, E_2\}, G_{\overline{z}}$ arbitrary;
- 2. $G_z \cong P_4, G_{\overline{z}} \in \{K_{1,r}, K_r \uplus K_1, P_4\};$
- 3. $G_z \cong C_5, G_{\overline{z}} \in \{P_3, K_2 \uplus E_1, P_4, C_5\};$
- 4. $G_z \cong K_r \uplus K_s$, $G_{\overline{z}}$ is a disjoint union of stars and cliques;
- 5. $G_z \cong K_{m,n}, G_{\overline{z}}$ is connected and $(P_4, \text{cricket}, \text{dart}, \text{hourglass})$ -free;
- 6. $G_z \cong K_n, G_{\overline{z}} \text{ (odd hole, paw)-free;}$
- 7. $G_z \cong E_n, G_{\overline{z}}$ (odd antihole, co-paw)-free;
- 8. G_z , $G_{\overline{z}}$ are complete multipartite;
- 9. G_z , $G_{\overline{z}}$ are disjoint unions of cliques;
- 10. $G_z \cong K_r \uplus K_s, \ G_{\overline{z}} \cong K_{m,n};$

for any m, n, r, s, z, where $m, n, r, s \in \mathbb{N}$, and $z \in \{0, 1\}$, with its (Boolean) negation denoted by \overline{z} .

Proof. (\Rightarrow) We prove the forward direction for each case in turn: Case (1) follows directly from Corollary 3 and Lemma 12. For case (2), perfection of $P_4 \nabla P_4$ follows as a direct corollary of Lemma 23, as C_5 contains P_4 as an induced subgraph. $P_4 \nabla K_{1,r}$ and $P_4 \nabla (K_1 \uplus K_r)$ are perfect by Lemma 28 and Corollary 7 respectively. Case (3) follows directly from Lemma 23 and Corollary 4. Proposition 6 gives case (4). Proposition 6 taken with Lemmas 12 and 9 give case (5). Corollary 3 yields (6). For case (7), combine Corollary 3 and Lemma 12. Corollary 5 gives (8). Lemma 24 yields (9). Finally, (10) is proven by Lemma 25.

(\Leftarrow) We show that the weak modular product of any pair of graphs not falling into cases (1)–(10) is not perfect. First suppose G_z is P_3 -free. Then, by Lemma 3 G_z is a disjoint union of cliques. If $G_{\overline{z}}$ is a disjoint union of cliques then we have case (9). Thus we suppose $G_{\overline{z}}$ is not a disjoint union of cliques, so has an induced P_3 by Lemma 3. If G_z has k connected components, where $k \in \mathbb{N} \setminus \{2\}$, by Lemma 30, the only cases where $G_z \nabla G_{\overline{z}}$ is perfect belong to cases (1), (6) and (7). If k = 2, either $G_z \cong E_2$, and we have case (1), or G_z is nonempty and contains an induced $K_2 \uplus E_1$. If $G_{\overline{z}}$ has an induced paw, then $G_z \nabla G_{\overline{z}}$ is not perfect by Lemma 18. If $G_{\overline{z}}$ is paw-free then by Lemma 29 the only pairs which give a perfect product fall under cases (3), (2), (10) and (4). This completes the proof for the case when G_z is P_3 -free.

Now, suppose G_z contains an induced P_3 . If $G_{\overline{z}}$ is empty we have a perfect product only under the conditions of case (7), so assume $G_{\overline{z}}$ is nonempty. Furthermore, suppose $\alpha(G_{\overline{z}}) \geq 3$. By Lemma 19, $G_z \nabla G_{\overline{z}}$ is not perfect if $G_{\overline{z}}$ has an induced $K_2 \uplus E_2$, as G_z contains an induced P_3 . We thus consider the case when $G_{\overline{z}}$ is $(K_2 \uplus E_2)$ -free. By Lemma 37, $G_z \nabla G_{\overline{z}}$ is not perfect if $G_{\overline{z}}$ is disconnected or contains an induced P_4 , cricket, dart, or hourglass. So we assume $G_{\overline{z}}$ is connected and $(P_4, \text{cricket}, \text{dart}, \text{hourglass})$ -free. Now, if G_z has an induced paw, by Lemma 34 the only cases when $G_z \nabla G_{\overline{z}}$ is perfect belong to cases (5) and (1). We thus assume G_z is paw free, so is a disjoint union of complete multipartite and triangle-free graphs by Lemma 7. If $G_{\overline{z}} \cong K_n$, it is P_3 -free by Lemma 3. Then, we have a perfect product if and only if the conditions of case (6)are satisfied. Suppose $G_{\overline{z}}$ has induced P_3 . Furthermore, if $G_{\overline{z}}$ has an induced paw, by Lemma 31 $G_z \nabla G_{\overline{z}}$ is perfect only in case (5). Now let $G_{\overline{z}}$ be paw-free, so by Lemma 8 is complete multipartite. We now suppose G_z has a triangle-free component X that is not complete bipartite, and so has an induced P_4 by Lemmas 5 and 2. We then have $G_z \nabla G_{\overline{z}}$ is perfect only in cases (3), (1) and (2) from Lemma 32. Assume G_z is P_4 -free, so by Lemma 8 is a disjoint union of complete multipartites. Then, from Lemma 33 $G_z \nabla G_{\overline{z}}$ only in cases (6), (10) and (8). This covers the case when G_z contains an induced P_3 and $G_{\overline{z}}$ is nonempty with $\alpha(G_{\overline{z}}) \geq 3$.

We now consider the case when G_z contains an induced P_3 and $G_{\overline{z}}$ is nonempty with $\alpha(G_{\overline{z}}) \leq 2$. If $\alpha(G_{\overline{z}}) = 1$, $G_{\overline{z}} \cong K_n$ and by Corollary 3 is perfect if and only if G_z is (odd hole, paw)-free, falling into case (6). We are left with $\alpha(G_{\overline{z}}) = 2$ or, equivalently, $\omega(\overline{G_{\overline{z}}}) = 2$. Since $\omega(\overline{G_{\overline{z}}}) = 2$, $\overline{G_{\overline{z}}}$ is triangle-free. Let us first consider the case when $\overline{G_{\overline{z}}}$ is nonbipartite. Then, by Lemma 41 $G_z \nabla G_{\overline{z}}$ is only perfect in case (3). Now suppose $\overline{G_{\overline{z}}}$ is bipartite. If $\overline{G_{\overline{z}}}$ contains an induced P_4 , by Lemma 40 $G_z \nabla G_{\overline{z}}$ is only perfect in cases

(2) and (3). Thus we suppose $\overline{G_z}$ is a disjoint union of complete bipartite graphs, as from Lemma 5 these are the only bipartite graphs that are P_4 -free. Now suppose $\overline{G_z}$ has an induced $K_{2,2}$. Then, by Lemma 39, $G_z \nabla G_{\overline{z}}$ is only perfect in case (4). We thus assume that $\overline{G_z}$ is a disjoint union of stars. If $\overline{G_z} \cong rK_2$, by Lemma 35, $G_z \nabla G_{\overline{z}}$ is only perfect in cases (9), (1), (5) and (10). Now assume that $\overline{G_z}$ is a disjoint union of stars with an induced P_3 . Since G_z has an induced P_3 , $\overline{G_z}$ is nonempty. We then consider three scenarios: *i*. $\alpha(\overline{G_z}) = 1$, *ii*. $\alpha(\overline{G_z}) = 2$ and *iii*. $\alpha(\overline{G_z}) \ge 3$. In scenario *i*., $G_z \cong K_n$, yet G_z has an induced P_3 by assumption, contradicting Lemma 3. In scenario *ii*., $\omega(G_z) = 2$ and so G_z is triangle-free. Lemma 36 gives us that $G_z \nabla G_{\overline{z}}$ is only perfect in cases (3), (5), (4) and (2). Finally, in scenario *iii*., $\omega(G_z) \ge 3$ so G_z contains a triangle. From Lemma 38, $G_z \nabla G_{\overline{z}}$ is only perfect in case (4).

This completes the proof as we have enumerated all pairs of graphs.

5 Discussion

Theorem 1 gives us a characterisation of all pairs of graphs whose weak modular product is perfect. In light of the discussion of Section 3, it is natural to ask if any of the cases (1)-(10) fall into classes of graphs for which there is no existing efficient graph isomorphism algorithm. We analyse each case in turn. Cases (1)-(3) admit trivial algorithms to check isomorphism. In case (4), there is a simple algorithm: find the connected components, in the case when the disjoint union of stars and cliques has two connected components, count the neighbours of each vertex and compare; otherwise the graphs are trivially non-isomorphic. In case (5), one can use use the previous algorithm after taking complements, or, observe that the two graphs in question are cographs and so admit an efficient GI algorithm [CLB81]. Cases (6) and (7) admit trivial algorithms by counting vertex neighbours. Cases (8) and (9) are cographs so have an efficient algorithm. Case (10) is trivial by counting connected components. Thus, this technique does not lead to an algorithm for GI on any new graph families.

Acknowledgements

Thanks to Simone Severini for providing the initial question directing this work, and to anonymous reviewers for commentary on a previous version of the manuscript. This research was funded by the Engineering and Physical Sciences Research Council (EP-SRC). The software SageMath [Sage] has been invaluable to this work, alongside the ISGCI graph database [ISGCI].

References

[Bab15] L. Babai. Graph Isomorphism in Quasipolynomial Time (2015). arXiv: 1512.03547.

- [CEL86] K. Cameron, J. Edmonds and L. Lovász. A note on perfect graphs. Period. Math. Hungarica, 17, 173 (1986).
- [CFSV04] D. Conte, P. Foggia, C. Sansone and M. Vento. Thirty Years of Graph Matching in Pattern Recognition. Int. J. Pattern Recognit. Artif. Intell., 18, 265 (2004).
- [CLB81] D. Corneil, H. Lerchs and L. Burlingham. Complement reducible graphs. Discret. Appl. Math., 3, 163 (1981).
- [CRST06] M. Chudnovsky, N. Robertson, P. Seymour and R. Thomas. The strong perfect graph theorem. Ann. Math., 164, 51 (2006).
- [ISGCI] H. N. de Ridder et al. Information System on Graph Classes and their Inclusions (ISGCI) (2014). http://www.graphclasses.org.
- [GMW91] O. Goldreich, S. Micali and A. Wigderson. Proofs that yield nothing but their validity or all languages in NP have zero-knowledge proof systems. J. ACM, 38, 690 (1991).
- [Gro10] M. Grohe. Fixed-Point Definability and Polynomial Time on Graphs with Excluded Minors. In 2010 25th Annu. IEEE Symp. Log. Comput. Sci., 179– 188 (2010).
- [HIK11] R. H. Hammack, W. Imrich and S. Klavžar. *Handbook of product graphs*. CRC Press (2011).
- [Koz78] D. Kozen. A clique problem equivalent to graph isomorphism. ACM SIGACT News, 10, 50 (1978).
- [Ler72] H. Lerchs. On the clique-kernel structure of graphs. Tech. Report Dept. of Comp. Sci., Univ. of Toronto (1972).
- [Lov72] L. Lovász. A characterization of perfect graphs. J. Comb. Theory, Ser. B, 13, 95 (1972).
- [Lov79] L. Lovász. On the Shannon capacity of a graph. IEEE Trans. Inf. Theory, 25, 1 (1979).
- [MP14] B. D. McKay and A. Piperno. Practical graph isomorphism, II. J. Symb. Comput., 60, 94 (2014).
- [Ola88] S. Olariu. *Paw-free graphs*. Inf. Process. Lett., 28, 53 (1988).
- [Pel99] M. Pelillo. Replicator Equations, Maximal Cliques, and Graph Isomorphism. Neural Comput., 11, 1933 (1999).

- [Pon91] I. N. Ponomarenko. The isomorphism problem for classes of graphs closed under contraction. J. Sov. Math., 55, 1621 (1991).
- [PSZ99] M. Pelillo, K. Siddiqi and S. Zucker. Matching hierarchical structures using association graphs. IEEE Trans. Pattern Anal. Mach. Intell., 21, 1105 (1999).
- [Rav78] G. Ravindra. Perfectness of normal products of graphs. Discrete Math., 24, 291 (1978).
- [RP77] G. Ravindra and K. Parthasarathy. Perfect product graphs. Discrete Math., 20, 177 (1977).
- [Sei74] D. Seinsche. On a property of the class of n-colorable graphs. J. Comb. Theory, Ser. B, 16, 191 (1974).
- [Sage] The Sage Developers. SageMath, the Sage Mathematics Software System (Version 8.1) (2017). http://www.sagemath.org.
- [UTN05] R. Uehara, S. Toda and T. Nagoya. Graph isomorphism completeness for chordal bipartite graphs and strongly chordal graphs. Discret. Appl. Math., 145, 479 (2005).