A Chandra X-ray census of the interacting binaries in old open clusters—NGC 188

Smriti Vats¹,* Maureen van den Berg² and Rudy Wijnands¹

¹ Anton Pannekoek Institute for Astronomy, University of Amsterdam, Science Park 904, 1098 XH Amsterdam, The Netherlands ² Harvard-Smithsonian Center for Astrophysics, 60 Garden Street, Cambridge, MA 02138, USA

Accepted 2018 August 17. Received 2018 August 17; in original form 2018 June 21.

ABSTRACT

We present a new X-ray study of NGC 188, one of the oldest open clusters known in our Galaxy (7 Gyr). Our observation with the Chandra X-ray Observatory is aimed at uncovering the population of close interacting binaries in NGC 188. We detect 84 sources down to a luminosity of $L_X \approx 4 \times 10^{29} \text{ erg s}^{-1}$ (0.3–7 keV), of which 73 are within the half-mass radius r_h . Of the 60 sources inside r_h with more than 5 counts, we estimate that ~ 38 are background sources. We detected 55 new sources, and confirmed 29 sources previously detected by ROSAT and/or XMM-Newton. A total of 13 sources detected are cluster members, and 7 of these are new detections: four active binaries, two blue straggler stars (BSSs), and, surprisingly, an apparently single cluster member on the main sequence (CX 33/WOCS 5639). One of the BSSs detected (CX 84/WOCS 5379) is intriguing as its X-ray luminosity cannot be explained by its currently understood configuration as a BSS/white-dwarf binary in an eccentric orbit of \sim 120 days. Its X-ray detection, combined with reports of short-period optical variability, suggests the presence of a close binary, which would make this BSS system a hierarchical multiple. We also classify one source as a new cataclysmic-variable candidate; it is identified with a known short-period optical variable, whose membership to NGC 188 is unknown. We have compared the X-ray emissivity of NGC 188 with those of other old Galactic open clusters. Our findings confirm the earlier result that old open clusters have higher X-ray emissivities than other old stellar populations.

Key words: open clusters and associations: individual (NGC 188); X-rays: binaries; binaries; close; stars: activity; cataclysmic variables; blue stragglers

1 INTRODUCTION

X-ray production in single late-type stars is powered by a dynamo mechanism in their convective zones, which means that the faster the star rotates, the higher is its X-ray luminosity. According to the Skumanich law (Skumanich 1972), the rotational velocities of single low-mass stars are proportional to the reciprocal of the square root of their age: as stars get older, they tend to slow down due to magnetic braking (Pallavicini 1989), and correspondingly their X-ray emission decreases. Our Sun is one such old star (~ 4.5 Gyr) that has an X-ray luminosity of about 10^{26-27} erg (0.1–2.4 keV; Peres et al. 2000). Such X-ray luminosities are nearly undetectable beyond distances of about a kiloparsec with the current generation of X-ray telescopes, not even with the sensitivity of the Chandra X-ray Observatory. However, X-ray observations of old (age $\gtrsim 1$ Gyr) open clusters have detected a rich population of X-ray sources that are associated with these clusters. Follow-up studies showed many of these sources to be close binaries of late-type stars that have been spun up by tidal interaction (Belloni et al. 1993; Gondoin 2005; Giardino et al. 2008; Gosnell et al. 2012; van den Berg et al. 2004, 2013; Vats & van den Berg 2017). Such tidally interacting binaries, also known as active binaries (ABs), can have either two detached stars comprising the binary, or can have a contact or semi-detached configuration like W UMa and Algol binaries, respectively. X-ray sources in old clusters can also be accretion-powered, as in the case of cataclysmic variables (CVs), where a white-dwarf primary accretes matter from a late-type main-sequence donor. These CVs are typically found to the blue of the main sequence in the colourmagnitude diagram (CMD) due to the light from the accretion disk or stream, and possibly due to the contribution from the white dwarf itself. There are also some exotic Xray sources found in old open clusters, like blue straggler stars (BSSs) and sub-subgiants (SSGs), however the origin of the X-ray emission from these sources, as well as the

^{*} E-mail: s.vats@uva.nl; mvandenberg@cfa.harvard.edu

evolutionary status of these stars themselves, is not well understood (e.g. Geller et al. 2017). Old open clusters are very good laboratories to study binaries, such as ABs, CVs, SSGs and BSSs, as it is possible to obtain cluster membership information—and therefore age and distance—for a large number of sources with much less effort than for Xray sources in the Galactic field. Also, the stellar densities of open clusters lie between those of dense globular clusters (GCs; $\gtrsim 10^4 M_{\odot}~{\rm pc}^{-3}$) and the solar neighbourhood ($\sim 0.1 M_{\odot}~{\rm pc}^{-3}$). Hence, studying old open clusters aids us in understanding the role of stellar density in stellar and binary evolution. Verbunt (2000) found that the old open cluster M67 has a higher X-ray emissivity than most GCs. Ge et al. (2015) demonstrated the elevated X-ray emissivity of two open clusters, viz. NGC 6791 and M 67, with respect to old stellar populations other than GCs, like dwarf galaxies and the local solar neighbourhood. In Vats & van den Berg (2017) we were further able to improve the statistics when we found that the old open cluster Collinder 261 (Cr 261; age ~ 7 Gyr) is also over-luminous in X-rays compared to a few dense GCs.

To expand our understanding of open-cluster X-ray sources and the evolution of binaries in different environments, we are undertaking a survey with Chandra of old open clusters with ages between 3.5 Gyr and 10 Gyr. The observations are designed to reach a limiting luminosity of at least $L_X \approx 10^{30} \text{ erg s}^{-1}$ (0.3 – 7 keV). In the current pa per, we focus on the binary population of NGC 188, which at an estimated age of ~ 7 Gyr (Sarajedini et al. 1999), is one of the oldest open clusters in the Galaxy. It lies at a distance of 1650±50 pc, has half-mass and core radii of $r_h = 8.3 \pm 0.6$ and $r_c = 4.4 \pm 0.1$ respectively, and a reddening of E(B - V) = 0.083 (Chumak et al. 2010). NGC 188 was first observed in X-rays using the ROSAT Position Sensitive Proportional Counter (PSPC) with a flux detection limit of $\sim 10^{-14}$ erg cm⁻² s⁻¹ in the energy range 0.1– 2.4 keV (Belloni et al. 1998), equivalent to a luminosity limit of $\sim 4 \times 10^{30} \text{ erg s}^{-1}$ for the quoted distance. The cluster was re-observed with XMM-Newton as a performance verification object with a luminosity threshold of $\sim 10^{30}$ erg s^{-1} (0.5–2.0 keV; Gondoin 2005), but the cluster was not centred at the aimpoint during the observation, leading to asymmetric coverage of the cluster. Recent studies by the WIYN Open Cluster Survey (WOCS) have led to significant progress in our knowledge of NGC 188. Membership of the cluster was established using proper-motion studies performed by Platais et al. (2003) and stellar radial-velocity measurements performed by Geller et al. (2008). We use both of these studies for determining cluster membership of the likely and candidate optical counterparts to the Chandra sources detected in the study we present here.

NGC 188 hosts one of the best-studied populations of BSSs (e.g. Geller & Mathieu 2011, Gosnell et al. 2014, 2015). BSSs are stars that are bluer and brighter than the main-sequence turnoff point of a coeval population. They were first discovered in the globular cluster M 3 by Sandage (1953), however, our understanding of their formation is still quite poor. There are currently three suggested scenarios for how BSSs are formed – mass transfer in a binary system, merger of two (or more) stars due to a direct collision, and merger of the inner close binary induced by a tertiary companion in a hierarchical triple (see Davies (2015) for a re-

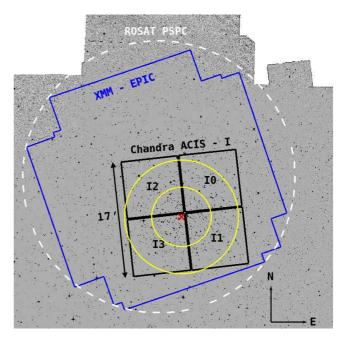


Figure 1. V-band image of NGC 188 and its surroundings from Stetson et al. (2004). The white dashed circle shows the central 20′ of the ROSAT PSPC observation of NGC 188. The blue composite region shows the area covered by the XMM-Newton EPIC-PN and EPIC-MOS detectors. The black squares show the area covered by the Chandra ACIS-I chips. The red cross marks the centre of the cluster, and the outer and inner yellow circles mark the half-mass radius, r_h , and the core radius, r_c , respectively.

view). Uncovering blue-straggler formation scenarios therefore contributes to our understanding of stellar encounters in clusters. Not all BSSs are expected to be sources of X-ray emission. However, if X-rays are observed from a particular BSS this could give away valuable clues to its current configuration (e.g. it may indicate the presence of a close binary in the system) and thereby constrain its past evolution.

In Section 2 we describe the observations and analysis. In Section 3 we explain how we performed the source classification and we present our results. In Section 4 we discuss our findings, and give details about two particularly interesting sources, including a BSS (WOCS 5379) whose X-ray emission is not well understood. Section 5 is a summary of this work.

2 OBSERVATIONS AND ANALYSIS

2.1 X-ray Observations

NGC 188 was observed with the Advanced CCD Imaging Spectrometer (ACIS; Garmire et al. 2003) on board Chandra starting on 2013 July 6 10:25 UTC and the total exposure time of the observation was 24.7 ks (ObsID 14939). The observation was made in very-faint, timed exposure mode, with a single frame exposure time of 3.1 s. The CCDs used were 10, I1, I2 and I3 from the ACIS-I array, and S3 from the ACIS-S array. The centre of the cluster ($\alpha_{2000} = 0^h 47^m 12.5^s$, $\delta_{2000} = +85^\circ 14' 49''$; Chumak et al. (2010)) was placed close to the Chandra aimpoint on the ACIS I3 chip, so that most of the cluster area within the

half-mass radius r_h was imaged on the ACIS-I chips (see Figure 1 for the chip layout).

We reduced the level-1 event file created by the standard processing pipeline of the Chandra X-ray Center using the CIAO 4.5 routines and the CALDB 4.5.5.1 calibration files. We use the chandra_repro reprocessing script to obtain the level-2 event file. A background light curve for the energy range 0.3–7 keV was created with the dmextract routine in CIAO using source-free areas of the ACIS-I chips, and was analysed with the lc_sigma_clip routine. We did not observe any background flares with more than 3σ variations from the average background count rate. Therefore, we used events detected during the entire observation for our further analysis.

2.2 X-ray Source Detection and Source Characterisation

X-ray source detection and characterisation was performed in a similar manner as was done for the cluster Cr 261 by Vats & van den Berg (2017). We summarise the method here. X-ray analysis was performed only on data obtained from chips I0, I1, I2 and I3, within the energy range of 0.3–7 keV (broad energy band). This energy range was further divided into soft (0.3–2 keV) and hard (2–7 keV) energy bands for our analysis. We did not use data from chip S 3, as S 3 lies far from the aimpoint, leading to large positional errors on sources detected on this chip. These large errors make it difficult to securely identify optical counterparts, and thus to classify the sources.

The CIAO source detection routine wavdetect was run for eight wavelet scales ranging from 1.0 to 11.3 pixels, each increasing by a factor of $\sqrt{2}$. Exposure maps were computed for an energy value of 1.5 keV. The wavdetect detection threshold (sigthresh) was set at 10^{-7} , for which the total number of spurious detections expected is 3.35 for all four ACIS chips and eight wavelet scales combined. For the three energy bands, we detected 72 distinct X-ray sources with more than 2 counts (0.3-7 keV). To check if we had missed any real sources, we ran wavdetect again for a more lenient detection threshold of 10⁻⁶, and found 84 distinct X-ray sources. The number of spurious detections expected for this threshold for all wavelet scales, over all four chips is 33.5. One of the twelve extra sources found for the detection threshold of 10^{-6} matches with the known variable V 04 (Hoffmeister 1964), which is a short-period W UMa variable and a plausible X-ray source. We flagged these extra twelve sources, because the majority are likely to be spurious, but have kept them in the master X-ray source list.

For cross-correlating the optical and X-ray catalogues, we calculate the positional uncertainties on the X-ray sources by using the 95% confidence radius on their wavdetect positions, P_{err} (Hong et al. 2005). We determined the net source counts using ACIS Extract (AE) (Broos et al. 2010, version 2013mar6) as wavdetect is not optimised for this task. All events in the energy range of 0.3–7 keV were extracted. The extraction regions enclose $\sim 90\%$ of the PSF at 1.5 keV. For sources with five counts or more that spend more than 90% of the total exposure time on the ACIS-I detector (56 sources in total), AE performs variability characterisation based on a Kolmogorov-Smirnov (K-S) test on the event arrival times. Based on the K-S variability

test, there are 52 sources with no evidence for variability $(0.05 < P_{KS})$; two sources that showed possible variability $(0.005 < P_{KS} < 0.05; \text{ CX } 66, \text{ CX } 75)$ and two that were definitely variable $(P_{KS} < 0.005; \text{ CX } 1, \text{ CX } 11)$, where P_{KS} is the probability of having a constant count rate. Neither CX 1 nor CX 11 is a member of NGC 188. The optical counterpart of CX 1 is an optical photometric variable—V 08 (Kaluzny & Shara 1987)—for which a binary origin was considered in Mazur & Kaluzny (1990). We classify CX 11 as a likely background active galactic nucleus (AGN; Section 3.3).

Only two sources in our catalogue (CX 1 and CX 2) have more than 100 net counts (0.3-7 keV) with the brightest source CX1 having 256 net counts. For most of the other sources, the spectral shape of the X-ray emission is poorly constrained because of the low number of counts detected. We calculated the unabsorbed X-ray fluxes, $F_{X,u}$, using the Sherpa package in CIAO. We assumed a 2 keV MeKaL model (xsmekal) and a neutral hydrogen column density, $N_H = 5 \times 10^{20} \text{ cm}^{-2}$ (obtained using the adopted E(B-V)for NGC 188, and the conversion between A_V and N_H given in Predehl & Schmitt 1995), using the xstbabs model. A MeKaL model is appropriate for ABs as it describes the emission from a hot, diffuse gas or optically thin plasma typical for stellar coronae (Güdel 2004). Since we do not know the underlying spectrum of many of our sources, we explored the effect of using different spectral models on the values of $F_{X,u}$. We compared the values of the unabsorbed flux obtained using the 2 keV MeKaL model with those obtained using a 1 keV MeKaL model (xsmekal), a 10 keV thermal bremsstrahlung model (xsbrems) and a power law model (xspowerlaw) having a photon index $\Gamma = 1.4$. We used the same absorption model and value in all cases (xstbabs). The unabsorbed flux values were, on average, about 14% smaller, 26% larger and 33% larger than the value for the 2 keV MeKaL model, respectively.

We characterise the spectral properties of our X-ray sources using the method of quantile analysis (Hong et al. 2004). In this method, the median energy, E_{50} , and 25% and 75% quartile energies of the event energy distribution (E_{25} and E_{75} , respectively) of a source are used to determine its hardness and spectral shape. For sources with few photon counts, conventional hardness ratios, which use pre-defined hard and soft energy bands, may not give meaningful results if all those events lie only in either one of the bands. Details of the source properties are presented in Table 1, and the quantile diagrams are shown in Figure 2.

2.3 Optical Source Catalogue and X-ray and Optical Cross-matching

We created an optical master catalogue for NGC 188 by combining the catalogues provided in Platais et al. (2003) and Stetson et al. (2004). The positional errors in Platais et al. (2003) are different for each source and are between 1.9 mas and about 100 mas, both in right ascension and declination. The Stetson et al. (2004) catalogue is a combined catalogue from 11 older data sets, leading to different positional errors for different sources. However, they are expected to be less that 0''.1 in both right ascension and declination. The photometry provided in both catalogues was calibrated onto the standard Johnson BV system. The B and V magnitudes,

4

and the optical coordinates used in our study are obtained from Platais et al. (2003) except for the sources that are only present in Stetson et al. (2004). The range in V magnitude in the Platais et al. (2003) catalogue is 9.0 < V < 22.0 and in B magnitude it is 9.0 < B < 23.1.

Despite the fact that Chandra sources have good absolute astrometric accuracy¹, there is still a chance that there is a systematic offset in Chandra source positions compared to our optical positions that have been calibrated to the International Celestial Reference System (ICRS), i.e. a boresight, which complicates the search for optical counterparts if not corrected for. To calculate the boresight, we first identified 66 known short-period (P < 5 days) variables and one FK Com source among the sources in our optical master catalogue that lie within the Chandra field of view of NGC 188. Many surveys for optical variables in NGC 188 have been performed, and we have compiled a list of variables from the following references: Kaluzny & Shara (1987), Kafka & Honeycutt (2003), Zhang et al. (2004), and Mochejska et al. (2008). Short-period binaries are expected to be tidally locked, increasing their X-ray activity. FK Com sources are rapidly rotating single stars believed to be the outcome of a binary merger, and this rapid rotation leads to increased X-ray emission. Hence, short-period variables and FK Com stars are likely X-ray emitters and have lower chances of being spurious matches to X-ray sources (see also Section 2.4). We then cross-matched the ICRS-calibrated optical positions of these variables with our Chandra catalogue using a 95% match radius, which is the combination of the error in the optical positions given in the Platais et al. catalogue scaled to a 95% confidence radius, and the random error on the X-ray positions (P_{err}) . Thus, we found 16 counterparts to the X-ray sources which we then used to calculate the boresight. Once an initial boresight was calculated, the cross-matching is repeated and the match radii are augmented with the boresight error. This step was repeated until the net boresight converged. The boresight was found to be 0.12 ± 0.11 in right ascension and -0.14 ± 0.13 in declination, which is consistent with zero. These values were then added to the old X-ray positions. The method for calculating and correcting for the boresight can be found in more detail in Section 3.3.1 of van den Berg et al. (2013).

We matched the boresight-corrected X-ray source list with the optical source list using 95% error radii. Of the 84 unique X-ray sources detected within the field of view, 35 were matched with a single optical counterpart while one source (CX 76) was matched with two optical counterparts. A complete list of candidate counterparts for these 36 X-ray sources can be found in Table 2. Candidate optical counterparts are presented in the CMD of Figure 3.

On manual inspection of the V image provided by Stetson et al. (2004), we find that CX 76 appears to have four more faint optical counterparts, including two that look extended. Of the 48 X-ray sources without any counterparts in the optical catalogue, 12 sources appear to have optical counterparts that were too faint to be reported by Platais et al. (2003) or Stetson et al. (2004). However, we do not report these sources in Table 2 as we do not have photometric information for these faint optical sources.

False Positives Test and Background Galaxies

To estimate the number of spurious matches between our X-ray and optical sources, we calculated the stellar density of optical sources in the cluster field using our optical source catalogue. Inside the core radius r_c as measured by Chumak et al. (2010), the average density is 0.0023 $\operatorname{arcsec}^{-2}$, while in the annulus between r_c and the half-mass radius r_h the average density is 0.001 arcsec⁻².

Multiplying the stellar densities with the area covered by the 95% match radii around the X-ray sources within these regions we expect 0.24 spurious matches among the thirteen matches that we find in the central region, and 0.98 spurious matches among the seventeen matches in the outer region. We perform the same calculations in order to estimate the number of spurious matches between X-ray sources and photometric variables. The stellar density of variables inside r_c is 0.00012 arcsec⁻², while between r_c and r_h the average density is 5.6×10^{-5} arcsec⁻². We expect 0.013 spurious matches among the nine matches that we find in the central region, and 0.040 spurious matches among the six matches that we find in the outer region. Therefore, all matches with short-period variables are likely real.

To estimate the number of background galaxies N_B among the sources in our X-ray catalogue, we used the relation for the cumulative number density of high-galacticlatitude X-ray sources above a given flux limit (Eq. 5 in Kim et al. 2007). We adopted the $\log N - \log S$ relation for the B band (0.3–8 keV), which is closest to our broad band (0.3–7 keV). To convert counts to fluxes we assumed a power-law spectrum with $\Gamma = 1.4$. As NGC 188 lies far above the plane of the Galaxy, the integrated Galactic column density in the direction of NGC 188 is the same as the Galactic column density towards the cluster itself (Drimmel et al. 2003); therefore we assume N_H = $N_{H,NGC\,188}$. Closer to the cluster centre, the density of cluster stars is higher and mass segregation makes the radial distribution of binaries more concentrated (Sarajedini et al. 1999; Kafka & Honeycutt 2003; Geller et al. 2008). So we calculated N_B for $r < r_c$, where most X-ray sources that are truly associated with NGC 188 are expected to be. For a detection limit of 5 counts, we expect $N_B \approx 9.3\pm3.1$ versus 21 sources actually detected. For a detection limit of 10 counts, it is expected that $\sim 4.9 \pm 2.2$ of the eight sources detected within r_c are extragalactic. In the region $r_c < r \le r_h$, 21.9 \pm 4.7 of the 39 sources detected above 5 counts, or 11.3±3.4 of the 29 sources detected above 10 counts are expected to be extragalactic.

2.5Comparison with other X-ray observations

observed with ROSAT NGC 188 was previously (Belloni et al. 1998) with a detection limit of $\sim 4 \times 10^{30}$ erg s⁻¹ (0.1–2.4 keV), and with XMM-Newton (Gondoin 2005) with a limit of $\sim 1 \times 10^{30} \text{ erg s}^{-1} (0.5-2.0 \text{ keV}).$ Both observations were less sensitive compared to our Chandra observation in which the faintest detected cluster

¹ The 95% confidence radius on absolute positions from *Chandra* ACIS-I is $0\rlap.{''}9-1\rlap.{''}$ within a distance of $3\rlap.{'}$ from the aimpoint; see http://cxc.harvard.edu/cal/ASPECT/celmon.

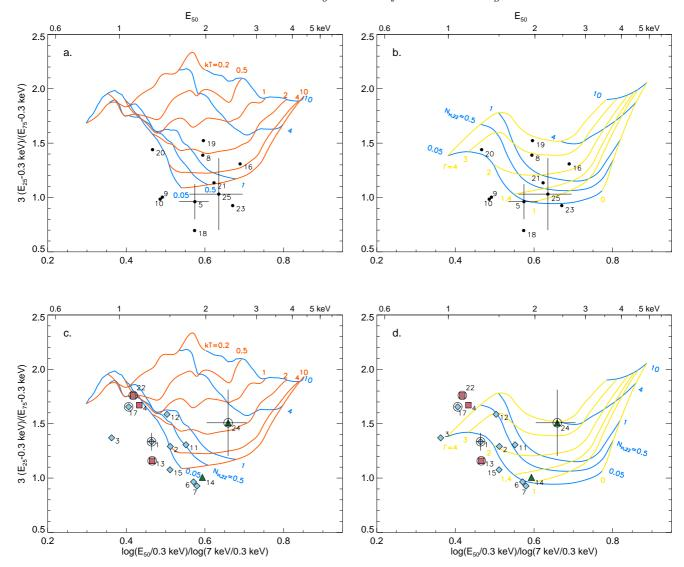


Figure 2. Quantile diagrams with model grids representing a MeKaL plasma (left) and a power-law spectrum (right). The top panels show sources without candidate optical counterparts and the bottom panels show sources with candidate optical counterparts (see Table 2). For a certain choice of model, the plasma temperature (kT) or photon index (Γ) , and the column density (N_H) can be estimated from the location of a source inside the grid. The median energy E_{50} can be read off from the top x-axis. Blue lines in all the four quantile diagrams represent different values of N_H normalised in units of 10^{22} $(N_{H,22})$, where $N_{H,22} \approx 0.05$ cm⁻² is the cluster value. Here we show sources with 20 net counts (0.3-7 keV) or more; error bars are shown only for the sources with the highest and lowest number of counts. In the bottom panels, red squares are members, green triangles have uncertain membership and blue diamonds are likely non-members. Sources with known periodic photometrically variable counterparts are circled with a larger black open circle.

member has $L_X \approx 4 \times 10^{29}$ erg s⁻¹ (0.3–7 keV)². We looked for X-ray counterparts to our *Chandra* sources in these two catalogues. Out of the 34 *ROSAT* sources, nine are within the field of view (FOV) of our *Chandra* observation and one is partially within the FOV. We find that eight sources from the Belloni et al. catalogue (sources labelled with 'X') match with nine of our *Chandra* sources (sources labelled with 'CX') within a 95% match radius (X 19/CX 2, X 20/CX 5 X 30/CX 3, X 29/CX 4, X 21/CX 21+CX 22, X 25/CX 25, X 17/CX 39, X 32/CX 56) and one more source matches within a ~3.6- σ match radius (CX 1 matches with

X 26 within 6".8; see Table 1). The 95% match radius is a combination of the 95% error radius on the Chandra source position and the 90% error radius on the ROSAT source position, scaled to 95%. However, one source (X 27) in the Belloni et al. catalogue, that lies within the field of view of our Chandra observation, has no counterparts in our X-ray catalogue. This is unexpected as the detection limit of the ROSAT observation is an order of magnitude higher than that of our Chandra observation. It is plausible that X 27 is a variable source in, or projected onto, the cluster. Gondoin (2005) finds 58 sources in NGC 188 of which 31 are within the Chandra FOV. In the case of the Gondoin catalogue (sources labelled with 'GX'), errors on source position are not provided, because of which finding cross-matches is not straightforward. However, after recent refinements in the

 $^{^2\,}$ All luminosities are normalized to our adopted cluster distance of 1650 pc.

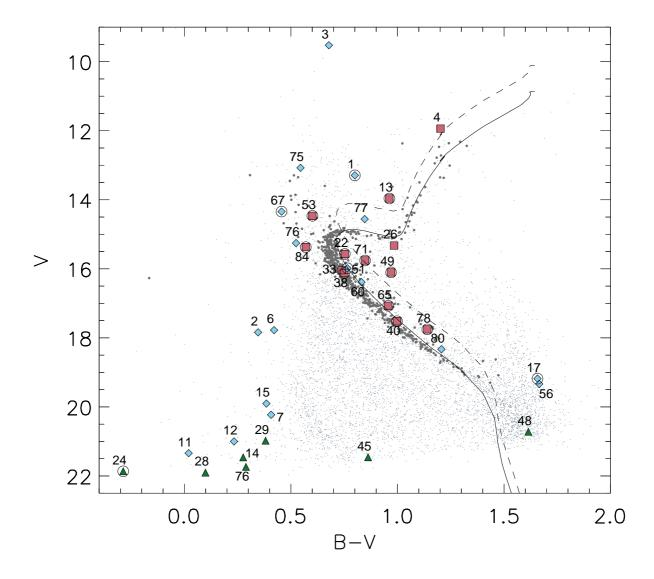


Figure 3. Colour-magnitude diagram of NGC 188. Stars with confirmed membership based on proper-motion (MP $_{PM} > 90\%$) are marked with a bold grey dot while the remaining are marked with normal grey dots. Filled colour symbols are candidate optical counterparts to Chandra sources. Among them red squares are cluster members, green triangles have uncertain membership and blue diamonds are likely non-members (MP $_{PM}$ and/or MP $_{RV}$ is 0%). Furthermore, candidate counterparts that are known binary counterparts are circled with a larger black open circle. The solid line represents the isochrone (Bressan et al. 2012; Chen et al. 2014; Tang et al. 2014; Chen et al. 2015) for the reddening associated with the cluster (E(B-V)=0.083). The dashed line represents the isochrone shifted upwards by -0.75 magnitudes to indicate the limit for photometric main sequence binaries.

XMM-Newton data reduction algorithms, a catalogue of all X-ray sources detected in XMM-Newton observations has been compiled by the XMM-Newton Survey Science Centre. To find cross-matches between XMM-Newton detections and Chandra detections, we made use of the sixth data release of the 3XMM XMM-Newton serendipitous source catalogue (3XMM-DR6) which contains source detections from all XMM-Newton EPIC observations made between February 3, 2000 and June 4, 2015 (Rosen et al. 2016). We find 91 3XMM sources in our Chandra FOV (compared to the 31 reported by Gondoin 2005; both source lists for this field are based on the same observations), of which 41

get matched with 40 of the *Chandra* sources within a 95% matching radius (six more 3XMM sources lie within a 3σ radius of another six of the *Chandra* sources). Of these 41 matched sources, only nineteen were previously reported by Gondoin (2005); see Table 3.

3 RESULTS

For classifying our X-ray sources, we use three diagnostics, details of which can be found in Vats & van den Berg (2017). In short, we first look at the hardness of the X-ray

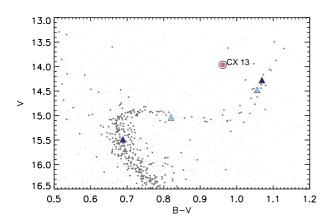


Figure 4. Photometric decomposition of the optical counterpart of CX 13 into its plausible components. The two light blue triangles represent one pair of plausible binary components and the two dark blue triangles represent another pair.

spectrum, which can be inferred from the position of the source in the quantile diagram (Figure 2). For sources with fewer than 20 counts we infer the hardness from the median energy, E_{50} , as the quantile diagram no longer provides reliable information about the underlying spectral shape of sources with few net X-ray counts. As the integrated Galactic N_H is the same as the N_H towards the cluster, Galactic X-ray sources without any intrinsic absorption should not have an N_H larger than the cluster value. Also, coronally active stars and binaries usually have temperatures of about 3–4 keV or less. In the MeKaL grid in Figure 2, one can see that a combination of these temperature and N_H constraints gives $E_{50} \lesssim 1.5$ keV. For CVs and AGNs E_{50} may be higher due to their harder intrinsic spectra.

Next, we looked at the ratio of the unabsorbed X-ray flux to optical flux $(F_X/F_V)_u$ for sources with candidate optical counterparts, or the lower limit on this ratio for sources without optical counterparts. We adopted a 2 keV MeKaL model to calculate X-ray fluxes, assuming $N_H = N_{H,NGC\,188}$ to correct for absorption, and using $V_0 = V - N_{H,NGC\,188}/(1.79 \times 10^{21})$ (Predehl & Schmitt 1995) for the unabsorbed V magnitude. The calculated flux ratio is overestimated if the adopted N_H is lower than the actual N_H or underestimated if the adopted N_H is higher than the actual N_H . This situation may arise as we do not know the N_H for most sources beforehand. The $\log(F_X/F_V)_u$ ratio also helps us distinguish between coronal and accretion-powered sources. Typically, active stars and binaries have $\log(F_X/F_V)_u \lesssim -1$, while accretion-powered sources have $\log(F_X/F_V)_u \gtrsim -1$ (Stocke et al. 1991).

Finally, for sources with candidate optical counterparts we also look at the position of these optical sources in the CMD. In most cases, this works reasonably well to separate active stars and binaries from AGNs (which often have blue optical colours and lie far off the stellar main sequence in the CMD) and CVs (which typically are blue, too).

3.1 Cluster Members

To classify sources as cluster members or non-members, we considered the membership probabilities of their candidate optical counterparts from both proper-motion studies (MP $_{PM}$; Platais et al. 2003) and radial-velocity studies (MP $_{RV}$; Geller et al. 2008). All optical sources that matched with our *Chandra* sources and for which membership information is available, fall in two well-separated membership categories. Thirteen X-ray sources have optical counterparts with MP $_{PM}$ and/or MP $_{RV}$ larger than 90%; we consider these as probable cluster members. For sixteen X-ray sources MP $_{PM}$ and/or MP $_{RV}$ is 0%; these sources are briefly discussed in Section 3.3. In almost all cases, MP $_{PM}$ and MP $_{RV}$ are consistent; the only exception is CX 51 (Section 3.3).

Of the thirteen X-ray sources that are likely members, six had previously been detected by ROSAT or XMM-Newton or both, and seven are new detections (CX 33, CX 40, CX 53, CX 65, CX 71, CX 78, CX 84). All new detections lie within r_h , with four lying within r_c . In the following subsections, we first discuss the ABs (Section 3.1.1), and then the anomalous stars like BSSs (Section 3.1.2) and an uncertain classification (Section 3.1.3).

3.1.1 Active binaries

For selecting possible ABs in NGC 188, we picked sources with optical counterparts that lie along the cluster main sequence or sub-giant branch in the CMD. We allowed for the possible contribution to the optical light from binary companions. For a binary with two companions of the same mass, the maximum decrease in V magnitude is 0.75 and the resulting binary sequence is indicated by the dotted isochrone in Figure 3. We also considered their X-ray properties, and photometric or radial-velocity periods. Seven Chandra sources were thus selected as likely ABs, of which the brightest three were detected before (CX 13/GX 18, CX 22/X 21, CX 38/GX 20). All have E_{50} values $\lesssim 1.5$ keV, $\log F_X/F_V \lesssim -1.8$, and are matched with short-period ($\lesssim 11$ days) photometric or radial-velocity variables. We have classified these sources as ABs in NGC 188, and classify them as 'AB's in column 14 of Table 2.

We add a few notes on individual sources. CX71 is matched to the WUMa-type contact binary V04 (Hoffmeister 1964; Mochejska et al. 2008); we confirm its cluster membership using the period-colour relationship for W UMa's (Rucinski 1994). The counterpart to the AB CX 13 (V11) lies in a region of the CMD that is ~ 0.15 mag bluer than the red giant branch. As noted by several authors, this location can be explained by a combination of a relatively unevolved red giant and a less-evolved member. We illustrate this in Figure 4, where we photometrically decompose the optical source in to its plausible binary components, i.e. we investigate the fluxes of different types of stars that can be combined to give a total flux equal to the flux of CX 13. We further discuss this source in Section 4.1. The counterpart to CX 22 (V 21) was classified by Zhang et al. (2004) as a W UMa binary based on its light curve; with a photometric period of $P_{ph} \approx 1.17$ days, they note it is the longest-period W UMa in NGC 188. Mochejska et al. (2008), however, find a period of $P_{ph} \approx 1.38$ days (assuming one maximum/minimum per cycle, instead of two as would be the case for WUMa's) and classify it as a BYDra system. To be a WUMa, its period would have to be ~ 2.77 days, which is decisively too large for a WUMa star. We thus adopt the period by Mochejska et al., also because the light curve shown in Zhang et al. (2004) does not show the typical W UMa-type shape.

3.1.2 Blue stragglers, sub-subgiants and FK Com stars

The two BSSs in NGC 188 detected by Chandra are both new X-ray detections. The BSS counterpart of CX 53 $(WOCS\,5078$ or $V\,34)$ was first observed as a variable by Mochejska et al. (2008) with a period of ~ 4.5 days. Geller et al. (2008) found it to be a double-lined spectroscopic binary with a period of \sim 4.8 days. The orbital period is short enough for strong tidal coupling and enhanced X-ray emission, but interestingly, the orbit is eccentric ($e \approx 0.12$) pointing at a recent dynamical encounter or a third companion (see discussion in Geller et al. 2009). CX 84 (WOCS 5379 or WV3) is a BSS with a white-dwarf companion (Gosnell et al. 2014). The difference between the reported radial-velocity ($P_{sp} \approx 120$ days; Geller et al. 2009) and photometric ($P_{ph} \approx 0.18$ or $P_{ph} \approx 0.36$ days; Kafka & Honeycutt 2003) periods is intriguing. We discuss CX 84 in more detail in Section 4.2.

CX 26 (GX 28) and CX 49 (GX 45) are classified as SSGs. This nomenclature arises from their location on the CMD, wherein they lie below the subgiant branch and to the red of the main sequence. Several scenarios have been proposed for how SSGs arrive at their current CMD position (see Geller et al. (2017) and the references within). CX 49 is the variable V 05 discovered by Kaluzny & Shara (1987) with $P_{ph} \approx 0.59$ days. The lightcurve for V 05 does not appear to have equal maxima and minima, suggesting it may not be a WUMa binary as suggested in Mochejska et al. (2008), but a semi-detached binary.

CX 4 (X 29) is a red giant and the brightest cluster member detected in X-rays; it was classified as an FK Com variable by Harris & McClure (1985) and a single cluster member by Geller et al. (2009).

3.1.3 CX 33: uncertain classification

The optical counterpart to the new source CX 33 lies on the cluster main sequence, has a median energy value of $E_{50} \approx$ 1.5 keV, and an X-ray-to-optical flux ratio $\log(F_X/F_V)_u$ = -2.14. These properties seem to suggest an AB nature. However, according to Geller et al. (2008), the optical counterpart to this source (WOCS 5639) is a single cluster member. They note that stars classified as single may be binaries that cannot be detected as such because they have low-amplitude radial-velocity variations and/or long orbital periods. A long-period binary with main-sequence components, however, is not expected to be an X-ray source as there is little interaction between the two stars in such a system. Hence, we place CX 33 under the category of 'uncertain classification'.

3.2Uncertain Membership

Sources that do not have a membership probability based on either proper motion or radial velocity, are classified as uncertain members of the cluster. We found seven such sources of which two were detected previously by XMM-Newton

(CX 24/GX 57; CX 28/GX 31) and five are newly detected sources (CX 14; CX 29; CX 45; CX 48; CX 76).

Six of the seven uncertain members are proposed as CV or AGN candidates as they lie to the blue of the cluster main sequence and have $\log(F_X/F_V)_u > -0.46$. Of these six, CX 24 has the highest possibility of being a CV, as it is also matched with the short-period variable WV 2 (Kafka & Honeycutt 2003) with a photometric period of 0.15049 days. For these sources, either confirmation of cluster membership (or non-membership) or optical spectroscopy can help establish their nature.

For the one remaining source, classification is uncertain. CX 48 is found at the lower end of the cluster main sequence and has a high value of the median energy, $E_{50} = 4.3 \pm 0.7$ keV. Also, its X-ray-to-optical flux ratio, $\log(F_X/F_V)_u \approx$ -0.7, lies in the range for accreting binaries, or active Mstars. If CX 48 is at the distance of NGC 188, its X-ray luminosity is 1.4×10^{30} erg s⁻¹. This source could be an AB that underwent a flare during the Chandra observation. AcisExtract did not detect X-ray variability from CX48, but with only 10 counts the sensitivity for detecting variability is low.

3.3 Cluster non-members

Sixteen sources with candidate counterparts that have $MP_{PM} = 0\%$ or $MP_{RV} = 0\%$ are considered to be nonmembers. These sources are most likely a mix of foreground stars (those with bright counterparts and soft X-ray spectra) and AGNs (with blue/faint counterparts, e.g. the X-ray variable CX 11). In case of CX 51, where MP_{PM} is 98% but MP_{RV} is 0%, we consider the radial-velocity information to be more constraining and hence, classify the source as a non-member. No proper motion or radial velocity has been reported for the counterpart to CX 3, but at V = 9.5 this star is too bright to be a cluster member.

Sources without candidate optical counterparts

For 48 sources we do not find any candidate optical counterparts in the Platais et al. or the Stetson et al. catalogues. The detection limit ($V \approx 22$) of the Platais et al. catalogue allows us to place approximate lower limits on their X-ray-to-optical flux ratios. These limits range from $\log(F_X/F_V)_{u,lim} \approx -0.15$ for the faintest (CX 83) to $\log(F_X/F_V)_{u,lim} \approx 1.2$ for the brightest (CX 5) unmatched source. The average E_{50} for the unmatched sources is 2.2±0.6 keV (versus 1.6±0.8 keV for sources that do have candidate counterparts). These properties are consistent with an AGN nature, an explanation that also looks plausible when considering the number of unmatched sources. Among the 60 sources inside r_h with ≥ 5 net counts, 30 do not have any candidate optical counterparts. Given that we expect 31.2 \pm 5.6 AGNs in this area with \geq 5 counts (see Section 2.4), and that we have identitifed <10 candidate AGNs among the sources with candidate counterparts inside r_h , it is likely that the majority of the sources without an optical match are AGNs.

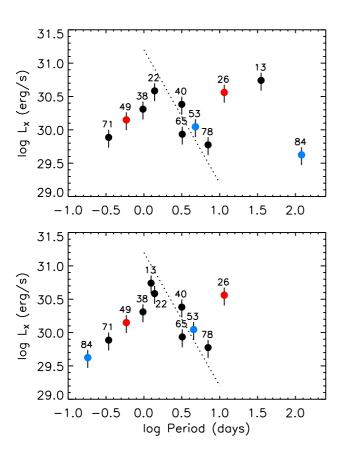


Figure 5. X-ray luminosity (L_X) versus rotation period (P_{rot}) plot, where either P_{ph} or P_{sp} is taken as a measure of P_{rot} . In the top panel, P_{rot} is based on radial velocities (P_{sp}) if available, and otherwise on variability studies. In the bottom panel, the periods are from variability studies (P_{ph}) if available, and otherwise from radial velocities. Blue stragglers are marked with blue circles, subsubgiants with red circles. The dashed line shows the relation $L_X \propto P_{rot}^{-2}$ with an arbitrary vertical offset; note this is not a fit to the data. L_X is based on fluxes computed for an assumed 2 keV MeKaL spectrum and the cluster N_H ; errors on L_X stem mostly from the unknown underlying spectrum, and are of the order of up to 20–30%. Error bars of 30% in L_X are plotted, while the formal errors on the periods are negligible.

4 DISCUSSION

We conducted an X-ray study of the old open cluster NGC 188 using *Chandra*. Our study is several times more sensitive than observations of the cluster done with *ROSAT* (Belloni et al. 1998) and *XMM-Newton* (Gondoin 2005). Unlike in these previous studies, the *Chandra* pointing was centred on the cluster centre, providing a more symmetric coverage of the cluster. Also, the positional accuracy of *Chandra* helps us in identifying candidate optical counterparts to the X-ray sources. Of the 84 X-ray sources detected by *Chandra*, 35 unique X-ray sources have a single candidate optical counterpart, while one X-ray source (CX 76) has at least two candidate optical counterparts. Of the remaining 48 X-ray sources, 12 appear to have candidate optical counterparts in the V-band image by Stetson et al. (2004), however, these

faint sources are neither included in the Stetson et al. (2004) nor in the Platais et al. (2003) catalogue.

As shown by Mathieu et al. (2004), late-type mainsequence binaries in NGC 188 show a transition around $P_{sp} = 15.0$ days from circular orbits (below this period) to eccentric orbits (for longer periods). This demonstrates that at 7 Gyr (i.e. the age of NGC 188) tidal interaction has had sufficient time to circularise orbits up to this cutoff perriod. Since tidal synchronisation of the stars' rotation occurs before circularisation (e.g. Zahn 1989), we expect late-type binaries with orbital periods at least up to 15 days to have achieved tidal coupling ($P_{rot} = P_{sp}$) and have enhanced levels of X-ray emission compared to single stars of similar age and mass. Indeed, all the ABs discussed in Section 3.1.1 have periods shorter than 15 days, except CX 13 for which the radial-velocity period is longer (discussed below).

The X-ray activity of a late-type main-sequence star is related to its rotation period (Pizzolato et al. 2003). Generally, the X-ray luminosity increases with decreasing rotation period and follows the relation $L_X \propto P_{rot}^{-2}$. However, for short periods a star reaches a "saturated" regime, where L_X no longer depends on P_{rot} , but instead flattens to $L_X/L_{bol} \sim 10^{-3}$ with L_{bol} being the bolometric luminosity of the star (Randich 1998; Güdel 2004). Stars with the shortest periods appear to emit X-rays at a level even lower than predicted by this saturated luminosity relation. Such stars are said to be "super-saturated" (Prosser et al. 1996) and this behaviour has been ascribed to either a change in the dynamo action of the star or the reduction in the area of the active regions (see Sect. 5.4 in Güdel 2004). In Figure 5, we plotted L_X versus a measure of P_{rot} for cluster members that were matched with a Chandra source to see if we observe this behaviour in NGC 188. The periods used for the sources on the top panel were taken from the radial-velocity orbital solutions from Geller et al. (2009) if available (CX 13, CX 26, CX 53, CX 84), and otherwise from variability surveys (Mochejska et al. 2008; Zhang et al. 2004). We can see that the overall behaviour of L_X as function of period is in line with the trend described above, albeit with significant scatter. Moving from ~ 7 days to shorter periods, L_X reaches higher values until ~ 1.3 days; this is similar to what we see for the ABs in M67 (van den Berg et al. 2004). For shorter periods, L_X starts diminishing again—this may correspond to the super-saturation regime. Three sources are outliers: CX 13, CX 26 and CX 84. For CX 13 and CX 84 the period from radial velocities is different from the reported photometric period. If we plot the latter instead (bottom panel), these two sources are more in line with the trend described. CX 13 and CX 84 are described in more detail in Sections 4.1 and 4.2. The SSG CX 26 is more X-ray luminous for its period compared to the overall trend; the spectroscopic period is the only measure for the rotation period available.

There are nine cluster members within the *Chandra* FOV with orbital periods from Geller et al. (2009) below ~ 15 days, that were not detected in X-rays. Six of these sources could simply have X-ray luminosities below our detection limit as their periods are relatively long (8 days $< P_{sp} < 15$ days). In addition, WOCS 5762 ($P_{sp} = 6.5$ days) and WOCS 5147 ($P_{sp} = 6.7$ days) are found further away from the aimpoint where the X-ray detection limit is higher. However, we cannot explain the non-detection of WOCS 5052. This spectroscopic binary lies closer to the aim-

point; it has a 3.85 day spectroscopic period and a near-circular orbit ($e = 0.05 \pm 0.03$; Geller et al. 2009).

4.1 CX 13

The optical counterpart to CX 13 (WOCS 4705) is an eccentric ($e = 0.487 \pm 0.005$), double-lined spectroscopic binary with an orbital period of $P_{sp} \approx 35.2$ days Geller et al. (2009). Its orbital parameters set this X-ray source apart from typical ABs, which have shorter orbital periods and circular orbits. Indeed, the location of this binary in the diagnostic diagrams of Verbunt & Phinney (1995, Figures 5a and 5b) indicate the orbit is too wide for the primary to have circularised the orbit within the age of the cluster. However, since the time scale for tidal synchronisation is shorter than for circularisation, the rotation of one or both stars in this binary can already be faster compared to single (sub-)giants or turnoff stars in NGC 188, which would explain the X-ray emission. The pseudo-synchronisation period, defined in Hut (1981) to be the spin period of the star if it corotates with the average orbital speed around periastron, is 13.1 days in this binary. This is a bit longer than the corotation period at periastron passage (10.6 days). CX 13 may be an RS CVnlike system like the binary and X-ray source S 1242 in M 67, which is an eccentric (e = 0.66) $P_{sp} = 31.8$ day period binary on the subgiant branch.

WOCS 4705 is the optical variable V11. The observed 0.4 mag drop in brightness led Kaluzny (1990) to postulate that V11 is a possible eclipsing RSCVn binary. Interestingly, Geller et al. (2009), based on their orbital ephemeris, found that this dip in brightness occurred at the orbital phase where an eclipse would indeed be expected to occur. Subsequent variability studies (Mazur & Kaluzny 1990; Zhang et al. 2004) only observed small-amplitude variations (0.03-0.08 mag). Zhang et al. (2004) reported a possible photometric period of 1.2 days. We note that folding the published photometry for V11 on this period does not produce a smooth light curve; on the other hand, this period does give a better match to the L_X versus P_{rot} trend in Figure 5. If real, the origin of this period is unexplained. CX 13 lies within the core radius of the cluster, where the number of spurious matches between X-ray sources and photometric variables is expected to be ~ 0.013 , making the chance alignment of CX 13 with a variable very unlikely.

$4.2\quad CX\,84$

CX 84 is a source located 3'.7 from the cluster centre that is identified with the BSS WOCS 5379. From radial velocities Geller et al. (2009) derived an eccentric ($e=0.24\pm0.03$) orbit with a period of $P_{sp}=120.21$ days. It is one of the seven BSSs in NGC 188 for which FUV observations with the Hubble Space Telescope uncovered an excess flux compared to what is expected from the BSS alone, showing that the companion in these systems (all spectroscopic binaries) is a white dwarf (Gosnell et al. 2014, 2015). From the temperature of the white dwarf in WOCS 5379 ($T\approx17,600$ K) it was derived that it formed only $\sim77\pm7$ Myr ago. Gosnell et al. (2014) sketched a possible evolutionary scenario, in which the original secondary became a BSS after mass accretion from the white-dwarf progenitor. However,

there are two aspects left unexplained by this evolutionary path. It fails to explain the highly eccentric orbit, as mass transfer via Roche-lobe overflow should circularise the orbit of the binary quite rapidly (although under certain circumstances this is not necessarily the case, see Sepinsky et al. (2007, 2009)). Also, the nature of the binary components does not account for the X-rays: the white dwarf is not hot enough for thermal X-ray emission, and it is not obvious why the BSS would be an X-ray source. Another cluster BSS within the *Chandra* FOV, WOCS 4540, with an age (70 \pm 7 Myr; Gosnell et al. 2014) similar to WOCS 5379, was not detected as an X-ray source.

The key to solving this puzzle may lie in the optical variability that was detected for WOCS 5379. Kafka & Honeycutt (2003) found this source to be a photometric variable (WV3) with a V amplitude of 0.22 mag and a period of $P_{ph} = 0.18148$ days (if the light curve has one maximum/minimum per period), or instead $P_{ph} = 0.36296$ days if there are two maxima/minima per period. What is the origin of this variability? According to Geller et al. (2009), WOCS 5379 lies outside the instability strip, ruling out pulsations as a likely explanation. Alternatively, the variability may be the signature of a short-period binary "hiding" in the system. The distribution of the data points around photometric minimum when folded on the shorter period (Kafka & Honeycutt 2003) looks bimodal, which may be a sign that the actual period is ~ 0.36 days and that the two minima are uneven. The presence of a short-period binary in the system would provide possible explanations for the X-rays (coronal activity, low-level mass transfer). On the other hand, it remains unclear what the exact configuration of such a hierarchical multiple system would be and whether any of the observed system components (the BSS and the white dwarf) are part of the short-period binary. Geller et al. (2009) report that they were unable to derive a kinematic orbital solution for a period of 0.18148 days, and also do not find a sign of rapid rotation in the spectrum of WOCS 5379. This implies that the BSS, which dominates the optical spectrum, is not part of the short-period binary. The white dwarf could have a close companion, perhaps similar to the precataclysmic variables. But if mass transfer from the whitedwarf progenitor to the BSS progenitor in the wide orbit ended only ~ 77 Myr ago (as inferred from the cooling age of the white dwarf), then this close companion entered the system only recently (in an encounter that perhaps also induced the eccentricity), complicating this speculative formation scenario even more. An extensive exploration of conceivable evolutionary scenarios is beyond the scope of this paper. In light of our findings, which suggest that CX 84/WOCS 5379 is not a binary but a triple or higher-order multiple, we conclude that its actual formation may be more complicated than the scenario of mass transfer between two binary components as sketched by Gosnell et al. (2014). In star clusters with a binary frequency exceeding 10% (such as in NGC 188 where the frequency of main-sequence binaries with periods up to 10^4 days is $29\% \pm 3\%$; Geller & Mathieu 2012), binary-binary encounters typically dominate over binary-single-star encounters (Sigurdsson & Phinney 1993; Leigh & Sills 2011), producing, among others, hierarchical triples. Leigh & Geller (2013) have demonstrated the significance of dynamical encounters involving triple systems, especially in open clusters. In fact, as has been argued

by Leigh & Sills (2011), a considerable fraction of the blue stragglers in NGC 188 could have a dynamical origin. Such dynamical encounters can become quite complex: in lowmass star clusters such as old open clusters or low-mass globular clusters, the encounter durations are comparable to the time scale for another encounter to happen. As a result, the probability of an ongoing encounter being interrupted by a subsequent encounter can be up to a few tens of percent (Geller & Leigh 2015). The same is found when binaries of hydrogen-rich, non-degenerate stars undergoing stable mass transfer are considered: in low-mass clusters. the encounter time scale is comparable to the duration of the mass-transfer phase, resulting in a significant probability that a mass-transfer binary could be disrupted or affected by other nearby stars (Leigh, Geller & Toonen 2016). The outcomes of such events, or sequence of events, are difficult to predict for individual cases, but the point is that the possibility of dynamical interactions playing a role in the formation of CX $84/\mathrm{WOCS}\,5379$ should not be neglected.

We conclude that WOCS 5379 is an interesting target for follow-up studies to improve the current light-curve and period measurements. Also, high-signal-to-noise high-resolution spectra would enable a search for activity or accretion signatures. By subtracting a high-quality template spectrum for the BSS, one could look for any additional components contributing to the optical spectrum. A similar technique was used to uncover a close binary in the spectrum of the BSS S 1082 in M 67 (van den Berg et al. 2001), for which a long orbital period was found from radial velocities (\sim 1189 days; Sandquist et al. 2003) while at the same time eclipses on a 1-day period had been reported (Goranskij et al. 1992).

4.3 Comparison With Other Old Star Clusters

We compare the number of X-ray sources that we find in NGC 188 to those found in other old open clusters. To compare these results uniformly, we select sources brighter than $L_X \approx 1 \times 10^{30} \text{ erg s}^{-1} \text{ (0.3-7 keV)}$ that are found inside $r_h.$ For NGC 188, using a 2 keV MeKaL model to estimate the X-ray fluxes, we observe 55 such sources. Of these 55 Xray sources, 9 are confirmed cluster members, and another 3 have uncertain membership classification (the remaining ones are likely AGNs). Among these, four are ABs (CX 13, CX 22, CX 38, CX 40), two are CV/AGN candidates (CX 14, CX 28), two are SSGs (CX 26, CX 49), one is a BSS (CX 53), one an FK Com (CX 4), and two sources have uncertain classification (CX 33, CX 48). We present these numbers in Table 4, and compare them with four other old open clusters. We find that the addition of NGC 188 to the sample confirms the trend that the number of X-ray sources appears to scale with mass in open clusters when the three clusters with the highest-quality membership information (M 67, NGC 188 and NGC 6791) are considered. This is expected for a population that is (mostly) of primordial origin. The number of ABs does not show an obvious scaling with mass; the small source samples inhibit making any firm conclusions.

It has been pointed out that globular clusters and other old stellar populations appear to be deficient in X-ray luminosity per unit mass, when compared to old open clusters (e.g. Verbunt 2000, van den Berg et al. 2013, Ge et al. 2015). X-ray emissivities of various old populations have

been reported in the recent literature. Due to the variety of methods and energy bands adopted, it is not straightforward to compare the resulting values directly. The X-ray emissivities in Ge et al. (2015) were computed in a consistent manner. To enable a comparison of our result for NGC 188 with their set of X-ray emissivities of dwarf ellipticals and globular clusters, we have converted the X-ray emissivity of NGC 188 to the $0.5-2~\mathrm{keV}$ and $2-8~\mathrm{keV}$ bands for the assumption of a 2 keV MeKaL model. We find that $L_X/M \approx 15.9 \times 10^{27} \text{ erg s}^{-1} M_{\odot}^{-1} \text{ (0.5-2 keV), which is in-}$ deed higher than the X-ray emissivities in Table 2 from Ge et al. However in the $2-8~\mathrm{keV}$ band, the extrapolated NGC 188 emissivity is $L_X/M \approx 8.7 \times 10^{27} \text{ erg s}^{-1} \ M_{\odot}^{-1}$, which is included in the range of X-ray emissivities in Ge et al. (2015). We caution that our adopted spectral model to compute Xray fluxes is different than the one in their paper, which is a thermal model with a log-normal temperature distribution around a (fitted) peak temperature value. A uniform reanalysis of the X-ray data of old populations lies outside the scope of this paper, but we refer the reader to the forthcoming paper by Heinke et al. that makes an in-depth comparison of X-ray emissivities of globular clusters and those of other old stellar populations, including old open clusters.

We illustrate the elevated X-ray emission of old open clusters with concrete numbers. NGC 188 has a mass of $2600 \pm 460 \ M_{\odot}$ (Geller et al. 2008) and has two members (the FK Com star CX 4, and the subgiant AB CX 13) with $L_X \gtrsim 5 \times 10^{30} {\rm \ erg \ s^{-1}}$ (0.3–7 keV) within r_h . In M 67, with a mass of 2100^{+610}_{-550} (Geller et al. 2015) there are three members above this luminosity limit: a SSG, a BSS and an AB. Finally, in NGC 6791 (5000–7000 M_{\odot} ; Platais et al. 2011), seven to eight members are detected above this luminosity limit; they are a mix of CVs, SSGs, ABs and an apparently single red giant. In contrast, the two sparse globular clusters Terzan 3 and NGC 6535 with masses $\sim 12\,000~M_{\odot}$ were also observed down to $\sim 5 \times 10^{30} \text{ erg s}^{-1} (0.3-7 \text{ keV})$ with Chandra, and zero sources were detected inside r_h (A. Kong, private communication). Several factors can contribute to the enhanced X-ray emissivity of old open clusters, including the faster rate at which stars are lost from open clusters compared to globular clusters as a result of their shorter relaxation times (reducing their mass more severely), the higher rate of dynamical destruction in globular clusters of certain types of binaries that contribute to the X-ray source populations of open clusters, differences in age, and differences in metallicity (see also the discussion in Section 5.2 of Vats & van den Berg 2017). Further studies of more clusters with a range of properties are needed to gain more insight.

5 SUMMARY

We present the results of a new X-ray study of the 7-Gyr old open cluster NGC 188. Chandra detected 84 sources above $L_X \approx 4 \times 10^{29} \text{ erg s}^{-1}$ (0.3–7 keV), of which 73 lie within the half-mass radius. Of the thirteen cluster members that were detected by Chandra, seven are new X-ray detections. The X-ray source population of this cluster is a mix of ABs, SSGs, BSSs, and a single FK Com star. While some of these X-ray source types are frequently seen in other old open clusters, we also found a few surprises. CX 33 is an apparently single cluster star on the main sequence, and we do

12 S. Vats et al.

not understand its X-ray emission. CX 13 (V 11) is an AB that may be on its way to being circularised. The orbital parameters of the BSS and white-dwarf binary WOCS 5379 already were puzzling given the combination of an eccentric orbit in a post–mass-transfer system, but the detection of X-rays (CX 84) makes this system even more intriguing. It raises the question whether the short-period variability that has been reported for this star is coming from a close binary inside the system, which would also explain the X-ray emission. Considering the overall X-ray population in NGC 188, we confirm our findings that the X-ray emissivity of old open clusters is elevated compared to other old stellar populations.

ACKNOWLEDGMENTS

The authors would like to thank A. Kong for sharing the Chandra results for Terzan 3 and NGC 6535 prior to publication. S.V. would like to acknowledge support from NOVA (Nederlandse Onderzoekschool Voor Astronomie). This research has made use of data obtained from the 3XMM XMM-Newton serendipitous source catalogue compiled by the 10 institutes of the XMM-Newton Survey Science Centre selected by ESA. This work is supported by Chandra grant GO3-14098X.

Facilities: CXO

Table 1. Catalogue of *Chandra* sources in NGC 188

(1) CX	(2) CXOUJ	(3) $\alpha \text{ (J2000.0)}$	$\delta (J2000.0)$	(5) Error	(6) θ	$(7) \\ \mathbf{C}_{t,net}$	(8) $C_{s,net}$	$F_{X,u}^{(9)}$	(10) E_{50}	(11) Optical Match	(12) X	(13) GX
		(°)	(°)	(")	(′)			$(10^{-15} \text{ erg cm}^{-2} \text{ s}^{-1})$	(keV)	Match		
1	005124.1 + 851803	12.850489	85.300911	0.52	6.05	$256 {\pm} 16$	200 ± 14	123	1.29 ± 0.04	+	26^a	1
2	005027.5 + 852211	12.614557	85.369736	0.78	8.08	189 ± 13.5	131 ± 12	109	1.50 ± 0.04	+	19	3
3	004244.2 + 851414	10.684148	85.237289	0.63	5.47	74 ± 8.7	72 ± 9	39.1	$0.94 {\pm} 0.07$	+	30	2
4	004757.0 + 851456	11.987457	85.248873	0.35	1.16	63 ± 8.0	56 ± 8	27.9	1.17 ± 0.07	+	29	-
5	004745.1 + 852211	11.937813	85.369615	0.97	6.97	54 ± 7	29 ± 5	32.3	1.8 ± 0.2	_	20	13
6	004127.6 + 851636	10.364926	85.276781	1.06	7.06	46 ± 6.9	26 ± 5	31.5	1.8 ± 0.2	+	-	4
7	004301.9 + 851309	10.757843	85.219053	0.75	5.44	41 ± 6.5	21 ± 5	21.2	1.9 ± 0.4	+	-	14
8	004448.3 + 850845	11.201416	85.145926	1.13	7.09	40 ± 6	21 ± 5	24.5	2.0 ± 0.2	_	-	40
9	005330.0 + 852412	13.375125	85.403279	3.79	11.90	38 ± 6.6	25 ± 5	46.3	1.4 ± 0.2	_	-	23
10	005112.8 + 851813	12.803453	85.303481	0.90	5.92	35 ± 6	25 ± 5	16.9	1.41 ± 0.19	_	-	1
11	004458.7 + 851919	11.244769	85.321953	0.70	4.80	33 ± 6	20 ± 5	15.5	1.7 ± 0.2	+	-	29
12	004611.4+851444	11.547483	85.245451	0.38	1.20	31 ± 6	24 ± 5	13.7	1.47 ± 0.13	+	_	16
13	004522.6 + 851238	11.344142	85.210584	0.53	3.36	30 ± 6	23 ± 5	16.9	1.30 ± 0.13	+	_	18
14	005212.2 + 851058	13.050737	85.182854	1.57	7.73	30 ± 6	16 ± 4	14.7	1.9 ± 0.4	+	_	_
15	004508.8+850859	11.286548	85.149710	1.21	6.72	29 ± 6	22 ± 5	14.7	1.50 ± 0.14	+	_	_
16	005247.9 + 850843	13.199496	85.145399	2.82	9.73	27 ± 6	8±3	21.1	2.6 ± 0.2	_	_	_
17	004607.5+851349	11.531248	85.230399	0.42	1.85	27 ± 5	21 ± 5	11.8	1.08 ± 0.06	+	_	_
18	004223.8 + 851515	10.599279	85.254186	1.05	5.78	23 ± 5	13 ± 4	13.2	1.8 ± 0.6	_	_	_
19	004056.4 + 851822	10.235198	85.306026	2.04	8.16	23 ± 5	13 ± 4	19.6	2.0 ± 0.3	_	_	46
20	004647.0 + 851437	11.695984	85.243501	0.38	0.73	23 ± 5	19 ± 4	10.0	1.31 ± 0.14	_	_	_
21	004956.3+852113	12.484570	85.353716	1.49	6.93	22±5	11±3	12.9	2.1 ± 0.4	_	21	17
22	005002.4+852123	12.510198	85.356311	1.58	7.13	22 ± 5	19±5	11.8	1.12 ± 0.09	+	21	17
23	004747.4+851105	11.947578	85.184604	0.72	4.28	22 ± 5	10 ± 3	10.9	2.5 ± 0.6	_	_	-
24	005229.8+852315	13.123994	85.387501	3.96	10.40	22 ± 5	10 ± 4	14.7	2.4 ± 0.4	+	_	57
25	004256.6+851821	10.735748	85.305800	1.15	5.94	21 ± 5	10 ± 3	10.7	2.2 ± 0.5	_	25	36
26	004240.0+851649	10.666620	85.280363	1.14	5.65	19±4	16 ± 4	11.2	1.23 ± 0.18	+	_	28
27	004131.7+851814	10.381958	85.303937	1.99	7.45	18±5	8±3	10.8	2.4 ± 0.5	_	_	42
28	004415.7+851811	11.065291	85.302996	0.86	4.52	17 ± 4	15 ± 4	79.9	1.13 ± 0.13	+	_	31
29	005151.5+852319	12.964422	85.388607	4.44	9.97	16±5	9±3	10.1	1.8 ± 0.3	+	_	-
30	004058.6+851859	10.244231	85.316497	2.95	8.37	15±4	9±3	10.8	1.96 ± 0.18	_	_	54
31	005107.4+851735	12.781013	85.293161	1.26	5.54	15±4	7±3	7.26	2.0 ± 0.6	_	_	_
32	004525.7+852145	11.357141	85.362564	1.91	6.79	14±4	7±3	8.60	2.0 ± 0.9	_	_	_
33	005201.6+851739	13.006512	85.294043	1.80	6.59	14±4	9±3	7.03	1.5 ± 0.3	+	_	_
34	004540.2+851616	11.417386	85.270972	0.49	1.99	14 ± 4	8±3	6.86	2.0 ± 0.5	_	_	_
35	005257.2+851160	13.238268	85.199931	2.96	8.05	13±4	9±3	7.21	1.7 ± 0.3	_	_	_
36	004334.4+851429	10.893236	85.241471	0.95	4.40	13±4	7 ± 3	6.26	1.9 ± 0.5	_	_	_
37	004752.3+852016	11.968118	85.337910	1.19	5.11	13±4	5±2	6.97	2.2 ± 0.4	_	_	_
38	004429.9+852056	11.124682	85.348783	1.89	6.48	12±4	12 ± 4	6.26	1.19 ± 0.11	+	_	20
39	004429.9 + 852329 004530.0 + 852329	11.374944	85.391295	3.56	8.44	12±4 12±4	5±3	8.83	3 ± 1	_	17	-
40	005044.9+851139	12.687138	85.194069	1.63	5.86	11±4	9±3	7.38	0.9 ± 0.5	+	-	_

14

Table 1 – continued Catalogue of Chandra sources in NGC 188

(1) CX	(2) CXOUJ	(3) $\alpha \text{ (J2000.0)}$	(4) δ (J2000.0)	(5) Error	(6) θ	(7) $C_{t,net}$	(8) $C_{s,net}$	$F_{X,u}^{(9)}$	(10) E_{50}	(11) Optical Match	(12) X	(13) GX
		(°)	(°)	(")	(′)			$(10^{-15} \text{ erg cm}^{-2} \text{ s}^{-1})$	(keV)	Waten		
41	004551.2 + 850922	11.463303	85.156187	1.75	6.08	11 ± 4	4 ± 2	5.58	2.9 ± 0.6	_	-	-
42	004507.5 + 851525	11.281261	85.256819	0.58	2.40	11 ± 3	9 ± 3	4.95	1.5 ± 0.3	-	-	25
43	005327.1 + 851516	13.362833	85.254349	3.41	7.94	11 ± 4	7 ± 3	6.36	1.7 ± 0.2	_	-	-
44	005032.7 + 850824	12.636064	85.139905	3.70	8.14	11 ± 4	3 ± 2	5.79	2.8 ± 0.7	_	-	-
45	004224.5 + 850807	10.602004	85.135169	5.46	9.23	10 ± 4	5 ± 3	6.43	1.9 ± 0.7	+	-	-
46	005352.6 + 851527	13.469009	85.257432	4.28	8.46	10 ± 4	3 ± 2	6.45	2.5 ± 0.6	_	-	-
47	004400.1 + 851534	11.000257	85.259436	0.90	3.80	10 ± 3	2 ± 2	5.52	2.5 ± 0.3	_	-	-
48	004736.2 + 851105	11.900707	85.184716	1.04	4.23	10 ± 3	2 ± 2	4.38	4.3 ± 0.7	+	-	-
49	004822.6 + 851555	12.094082	85.265166	0.54	1.76	9 ± 3	9 ± 3	4.34	1.06 ± 0.14	+	-	45
50	004508.0 + 851313	11.283363	85.220383	0.77	3.14	9 ± 3	4 ± 2	5.01	2.3 ± 0.5	_	-	-
51	005245.1 + 851214	13.187981	85.203906	3.86	7.72	9 ± 3	8±3	4.73	0.99 ± 0.07	+	_	_
52	005214.5 + 851628	13.060271	85.274553	2.65	6.54	8±3	6 ± 3	4.01	1.5 ± 0.6	_	_	_
53	004711.7 + 851332	11.798637	85.225445	0.56	1.74	8±3	8±3	3.42	1.0 ± 0.2	+	_	_
54	004511.5 + 851312	11.297759	85.219941	0.81	3.11	8±3	2 ± 2	4.03	2.3 ± 0.9	_	_	_
55	004536.0 + 851422	11.399931	85.239559	0.60	2.02	8±3	4 ± 2	3.50	2 ± 1	_	_	_
56†	004133.8+851231	10.390686	85.208479	3.65	7.38	8±3	6 ± 3	5.41	1.2 ± 0.8	+	32	47
57	004340.9+851402	10.920561	85.233950	1.24	4.37	8±3	6 ± 3	3.80	1.3 ± 0.6	_	_	_
58	005024.3 + 851407	12.601358	85.235264	1.23	4.32	8±3	3 ± 2	4.20	3.0 ± 0.7	_	_	49
59	005202.4 + 851429	13.009953	85.241512	2.62	6.24	7 ± 3	5 ± 2	3.48	1.4 ± 0.8	_	_	_
60	004612.2 + 851402	11.550944	85.233869	0.57	1.62	7 ± 3	7 ± 3	3.08	1.11 ± 0.16	+	_	_
61	005044.4+851739	12.684838	85.294036	1.85	5.14	7 ± 3	2 ± 2	3.31	2.3 ± 0.5	_	_	_
62	004506.6 + 851029	11.277525	85.174860	2.05	5.35	6 ± 3	3 ± 2	3.05	3.2 ± 1.0	_	_	_
63	005200.6+851443	13.002680	85.245233	2.81	6.18	6±3	3 ± 2	3.11	2.1 ± 0.9	_	_	_
64	004714.2+851408	11.809200	85.235518	0.56	1.15	6 ± 3	3 ± 2	2.60	2.6 ± 2.0	_	_	_
65	004704.3+851502	11.767804	85.250416	0.51	0.24	6±3	6 ± 3	2.64	1.14 ± 0.13	+	_	_
66†	004240.6+851934	10.669318	85.326108	3.90	6.90	6 ± 3	2 ± 2	3.31	3.5 ± 0.8	_	_	_
67	004654.0 + 851437	11.724808	85.243536	0.53	0.68	6 ± 3	5 ± 2	2.62	1.4 ± 0.4	+	_	_
68	004550.0 + 851257	11.458336	85.215886	0.84	2.76	6 ± 3	4 ± 2	2.64	2 ± 1	_	_	_
69†	005028.8 + 852004	12.620079	85.334540	3.47	6.40	6 ± 2	2 ± 2	3.16	2.9 ± 0.9	_	_	_
70†	005011.2+851552	12.546482	85.264322	1.42	3.93	5 ± 2	0.	4.46	3.7 ± 0.7	_	_	_
71†	005049.3+851611	12.705503	85.269756	2.02	4.76	5 ± 2	5±2	2.37	1.19 ± 0.19	+	_	_
72†	004353.5+851660	10.972969	85.283284	1.67	4.28	5 ± 2	3 ± 2	2.52	2.0 ± 0.6	_	_	_
73	004920.7+852017	12.336173	85.337920	3.07	5.75	5 ± 2	2 ± 2	2.23	3.6 ± 2.0	_	_	_
74	005138.7+851315	12.911108	85.220731	3.48	6.06	5 ± 2	3 ± 2	2.80	1.8 ± 0.5	_	_	_
75	004955.8+851910	12.482488	85.319465	2.53	5.27	5 ± 2	5 ± 2	2.34	1.3 ± 0.3	+	_	_
76†	005424.4+850928	13.601545	85.157819	19.80	10.90	5±3	6 ± 3	3.24	1.6 ± 0.3	+	_	_
77†	005348.8+851046	13.453139	85.179525	13.30	9.57	5±3	7 ± 3	2.77	0.86 ± 0.12	+	_	_
78	004413.9+851633	11.057838	85.275946	1.54	3.73	4 ± 2	4 ± 2	1.83	1.11 ± 0.05	+	_	_
79†	004454.0+851841	11.225075	85.311377	2.02	4.33	4 ± 2 4 ± 2	2 ± 2	1.74	1.5 ± 0.7	_	_	_
80†	004533.1+851343	11.387968	85.228607	1.11	2.43	3 ± 2	1 ± 1	1.35	5±1	+	_	_

Table 1 – continued Catalogue of Chandra sources in NGC 188

(1) CX	(2) CXOUJ	(3) $\alpha \text{ (J2000.0)}$	$\delta (J2000.0)$	(5) Error	(6) θ	(7) $C_{t,net}$	$C_{s,net}$	$F_{X,u}$	(10) E_{50}	(11) Optical Match	(12) X	(13) GX
		(°)	(°)	(")	(')			$(10^{-15} \text{ erg cm}^{-2} \text{ s}^{-1})$	(keV)			
81	004756.3+851610	11.984630	85.269310	0.84	1.42	3±2	1±1	1.64	3±1	-	-	-
82†	004843.3 + 851203	12.180331	85.200703	2.00	3.83	3 ± 2	0.	1.33	6 ± 1	_	-	-
83†	004916.2 + 851346	12.317489	85.229490	1.49	3.13	3 ± 2	3 ± 2	1.30	1.3 ± 0.3	_	-	-
84	005011.2 + 851439	12.546689	85.244166	2.09	3.94	3 ± 2	3 ± 2	1.29	1.17 ± 0.13	+	-	-

Col. (1): X-ray catalogue sequence number, sorted by net X-ray counts (0.3–7 keV). Sources that were detected by wavdetect using a sigthresh of 10^{-6} but not with a sigthresh of 10^{-7} have been flagged with \dagger

Col. (2): IAU designated source name

Cols. (3) and (4): Right ascension and declination (in decimal degrees) for epoch J2000.0

Col. (5): 95% confidence radius on wavdetect X-ray source position in arcseconds

Col. (6): Angular offset from the cluster centre ($\alpha_{2000} = 0^h 47^m 12.5^s$, $\delta_{2000} = +85^\circ 14' 49''$; Chumak et al. 2010) in arcminutes

Col. (7): Net counts extracted in the broad energy band (0.3–7 keV) with 1- σ errors

Col. (8): Net counts extracted in the soft energy band (0.3–2 keV) with 1- σ errors

Col. (9): Unabsorbed X-ray flux in the 0.3–7 keV energy band for a 2 keV MeKaL model and neutral hydrogen column of 5×10^{20} cm⁻²

Col. (10): Median energy E_{50} in keV and 1- σ errors on them.

Col. (11): Information about presence (+) or absence (-) of optical counterpart (details in Table 2)

Col. (12): ID of ROSAT counterpart (Belloni et al. 1998); a – outside the 95% error circle but within 4-σ match radius

Col. (13): ID of XMM-Newton counterpart (Gondoin 2005)

(1) CX	(2) OID	(3) Dox	(4) V	(5) B – V	(6) Var	(7) P_{Ph}	(8) P_{Sp}	(9) MP _{PM}	(10) MP_{RV}	(11) RV Variable	$L_{X,u}^{(12)}$	$\log(F_X/F_V)_u$	(14) Class
			·	_ ,	,	- <i>I</i> II	- 5p	T IVI	1t v	Туре	-A,u	8(- A/ - V/u	
		(")				(days)	(days)			V 1	$(10^{30} \text{ erg s}^{-1})$		
Mem	bers												
4	5027	0.0521	11.939	1.202				96	98	SM	9.08	-3.44	FK Com
13	4705	0.2194	13.964	0.962	V11	1.2433^{z}	35.1780	98	98	$_{\mathrm{BM}}$	5.51	-2.85	AB
22	5258	0.3436	15.569	0.753	V21	1.3836		92		U	3.84	-2.36	AB
26	4289	0.5519	15.326	0.984			11.4877	98	98	$_{\mathrm{BM}}$	3.64	-2.48	SSG
33	5639	0.5709	16.038	0.738				90	98	$_{\mathrm{SM}}$	2.29	-2.40	Unc
38	4508	0.8726	16.121	0.751	WV28	0.97157^k		98		$_{ m BU}$	2.04	-2.42	AB
40	5459	0.6071	17.518	0.998	V10	3.1596		94			2.41	-1.79	AB
49	4989	0.2781	16.104	0.970	V05	0.5860		95			1.41	-2.58	SSG
53	5078	0.0727	14.465	0.601	V34	4.5295	4.78303	98	97	$_{\mathrm{BM}}$	1.11	-3.34	BSS
65	5024	0.1649	17.071	0.957	V33	3.2064		93			0.860	-2.41	AB
71	5337	0.8961	15.759	0.848	V04	0.3425		96		U	0.772	-2.98	AB-WUMa
78	4603	0.5702	17.753	1.140	V37	7.0235		91			0.595	-2.30	AB
84	5379	1.0484	15.372	0.570	WV3	0.18148^k	120.2100	98	98	$_{ m BM}$	0.421	-3.40	BSS
Unce	ertain Members	s											
14	5760	1.4338	21.462	0.276							4.78	0.09	CV/AGN candidate
24	5569	1.5544	21.865	-0.287	WV2	0.15059^k					4.79	0.25	CV candidate
28	4566	0.5028	21.904	0.099							2.60	0.00	CV/AGN candidate
29	5565	1.2372	20.979	0.381							3.29	-0.27	CV/AGN candidate
45	4428	1.4499	21.460	0.862							2.09	-0.27	CV/AGN candidate
48	SMV-8056	0.5807	20.721	1.614							1.43	-0.73	Unc
76	7237	1.6723	21.737	0.289							1.06	-0.46	CV/AGN candidate
Non-	Members												
1	5629	0.0414	13.293	0.800	V08	5.2096^z	4.08675	0	0	BN		-2.26	Foreground RSCVn
2	5250	0.3049	17.840	0.346				0				-0.49	AGN candidate
3	877-000366	0.9800	9.525	0.678								-4.26	Foreground star
6	4035	0.2945	17.776	0.421				0				-1.05	AGN candidate
7	4354	0.2478	20.228	0.407				0				-0.25	AGN candidate
11	4541	0.2566	21.340	0.020				0				0.06	AGN candidate
12	4645	0.1641	21.001	0.233				0				-0.13	AGN candidate
15	4764	0.4219	19.903	0.385				0				-0.53	AGN candidate
17	4679	0.3701	19.182	1.657	WV29	0.97403^k		0				-0.92	NM
51	5733	0.9698	15.985	0.765	V29	1.1513	8.70400	98	0	BN		-2.59	AB

Table 2 – continued Primary Chandra catalogue: Optical Counterpart Properties

(1) CX	(2) OID	(3) Dox	(4) V	$(5) \\ B - V$	(6) Var	$(7) P_{Ph}$	$(8) P_{Sp}$	$^{(9)}_{\mathrm{MP}_{PM}}$	(10) MP_{RV}	(11) RV Variable Type	$L_{X,u}$	$\log(F_X/F_V)_u$	(14) Class
		(")				(days)	(days)			туре	$(10^{30} \text{ erg s}^{-1})$		
Non-	members: con	tinued											
56	4082	0.2260	19.336	1.665				0				-1.20	NM
60	5912	0.2783	16.386	0.831				0				-2.62	NM
67	5934	0.4161	14.342	0.456	V30	1.2996		0		$_{ m BU}$		-3.51	NM
75	5292	1.5376	13.075	0.545				0	0	SN		-4.06	NM
76	6203	18.5846	15.256	0.524				0				-3.05	NM
77	6193	1.0664	14.560	0.846				0		U		-3.40	NM
80	4681	0.8204	18.330	1.206				0				-2.20	Unc

Col. (1): X-ray catalogue sequence number

Col. (2): Optical source ID. For CX 48, the optical ID is from the Stetson catalogue Stetson et al. (2004) as this source was not present in the Platais catalogue Platais et al. (2003), and for CX 3, the optical ID is from the USNO CCD Astrograph Catalog (UCAC) Zacharias et al. (2013)

Col. (3): Distance between the X-ray source and its optical counterpart in arcsec.

Col. (4): V magnitude

Col. (5): B - V colour.

Col. (6): Short-period binary counterpart ID (Hoffmeister 1964; Kaluzny & Shara 1987; Kaluzny 1990; Zhang et al. 2004; Kafka & Honeycutt 2003).

Col. (7): Photometric period (in days) of the short-period binary counterpart. Values from Mochejska et al. 2008 unless specified – *Kafka & Honeycutt 2003; *Zhang et al. 2004)

Col. (8): Spectroscopic period (in days) of the short-period binary counterpart (Geller et al. 2009)

Col. (9): Membership probability determined from proper-motion studies (Platais et al. 2003)

Col. (10): Membership probability determined from radial velocity studies (Geller et al. 2008)

Col. (11): Radial-velocity (RV) variable type (Geller et al. 2008); SM - single member, BM - binary member, U - unknown class, BU - binary with unknown membership, SN - single non-member, BN - binary non-member

Col. (12): Unabsorbed X-ray luminosity (0.3–7 keV), assuming the source lies at the distance of the cluster (1650 pc)

Col. (13): Unabsorbed X-ray (0.3–7 keV) to optical (V band) flux ratio using a 2 keV MeKaL model and neutral hydrogen column of 5×10^{20} cm⁻²

Col. (14): Object classification: CV - Cataclysmic variable; AB - Active binary; SSG - Sub-subgiant; BSS - Blue straggler star; Unc - Uncertain classification; NM - Single or binary foreground or background (non-member) star; AGN - active galactic nucleus

 $\textbf{Table 3.} \ \text{Cross-reference table between our } \textit{Chandra} \ \text{catalogue and the 3XMM-DR6 catalogue}$

CX	SRCID	Flux	GX
		$(10^{-15} \text{ erg cm}^{-2} \text{ s}^{-1})$	
3	201006401010002	91±2	2
4	201006401010022	21 ± 1	-
5	201006401010014	16.3 ± 0.7	13
6	201006401010004	29.0 ± 0.9	4
7	201006401010020	24 ± 1	14
8	201006401010048	15 ± 1	40
9	201006401010038	17 ± 1	23
11	201006401010031	$8.1 {\pm} 0.5$	29
12	201006401010019	15.3 ± 0.8	16
13	201006401010027	15.2 ± 0.8	18
15	201006401010074	11 ± 1	-
17	201006401010047	6.9 ± 0.6	-
18	201006401010075	$4.5 {\pm} 0.4$	-
19	201006401010041	6.7 ± 0.5	46
24	201006401010063	$9.3 {\pm} 0.8$	57
25	201006401010045	$8.3 {\pm} 0.5$	36
26	201006401010034	11.9 ± 0.6	28
27	201006401010033	7.3 ± 0.5	42
29	201006401010101	7.9 ± 0.7	-
30	201006401010053	$6.4 {\pm} 0.5$	54
34	201006401010162	2.0 ± 0.3	-
35	201006402010183	1.6 ± 0.9	-
36	201006401010066	$3.8 {\pm} 0.5$	-
37	201006401010093	3.0 ± 0.4	-
38	201006401010026	13.0 ± 0.6	20
39	201006401010084	$5.1 {\pm} 0.5$	-
45	201006401010133	4 ± 1	-
49	201006401010055	7.1 ± 0.6	45
51	201006402010136	10 ± 2	-
55	201006402010140	$2.2 {\pm} 0.5$	-
56	201006401010046	15.0 ± 0.8	47
58	201006401010072	$6.4 {\pm} 0.7$	49
59	201006401010128	5.0 ± 0.8	-
64	201006401010119	$3.3 {\pm} 0.5$	-
72	201006401010122	$2.6 {\pm} 0.3$	-
74	201006401010148	2.7 ± 0.6	-
76	201006401010123	9 ± 2	-
76	201006402010151	7 ± 2	-
77	201006401010080	13 ± 2	-
78	201006402010175	$1.4 {\pm} 0.4$	-
79	201006401010155	$2.9 {\pm} 0.5$	-

Col. (1): Chandra ID

Col. (2): XMM-Newton serendipitous source catalogue ID

Col. (2): Alm'-Newton serendiplous source catalogue ID Col. (3): Flux obtained from XMM-Newton (0.5 – 4.5 keV) using a power law model with $\Gamma=1.7$ and $N_H=3\times10^{20}$ cm⁻² Col. (4): X-ray source ID from Gondoin (2005)

Table 4. Comparison of X-ray Sources in Old Open Clusters with $L_X \ge 10^{30} \text{ erg s}^{-1}$ (0.3–7 keV) inside r_h

Cluster	Age (Gyr)	$_{(M_{\odot})}^{\rm Mass}$	N_X	$N_{X,CV}$	$N_{X,SSG}$	$N_{X,AB}$	$\log(2L_{30}/\text{Mass})$
M 67 ¹ NGC 188 ² NGC 6819 ³ NGC 6791 ⁴ Cr 261 ^{5,a}	$ \begin{array}{r} 4 \\ 7 \\ 2 - 2.4 \\ 8 \\ 7 \end{array} $	2100^{+610}_{-550} 2300 ± 460 2600 $5000 - 7000$ $5800 - 7200$	$ \begin{array}{c} 12 \\ 9 - 12 \\ 3 - 8 \\ 15 - 19 \\ \lesssim 26 \pm 8 \end{array} $	$0 \le 2 \le 1 $ $3 - 4 \le 4$	$\begin{array}{c} 1 \\ 2 \\ \lesssim 1 \\ 3 \\ \lesssim 2 \end{array}$	$7-8$ 4 $\lesssim 4$ $7-11$ $2-23$	28.6 $28.4 - 28.5$ $28.8 - 29.3$ $28.6 - 28.8$ $\lesssim 28.6 - 28.7$

- Col. (1): Cluster name
- Col. (2): Cluster age in Gyr
- Col. (3): Mass of the cluster in M_{\odot}
- Col. (4): Number of X-ray sources within $r \leq r_h$ and $L_X \geq 1 \times 10^{30} \text{ erg s}^{-1}$
- Col. (5): Number of CVs within aforementioned radius and luminosity limit
- Col. (6): Number of SSGs within aforementioned radius and luminosity limit
- Col. (7): Number of ABs within aforementioned radius and luminosity limit
- Col. (7): Ratio of the total X-ray luminosity of sources inside r_h brighter than 1×10^{30} erg s⁻¹ (L_{30}), and cluster mass. The multiplicative factor 2 is included to scale the mass estimate to the half-mass radius.

References - ¹van den Berg et al. (2004); Geller et al. (2015), ²this work and Chumak et al. (2010), ³Gosnell et al. (2012); Platais et al. (2013), ⁴van den Berg et al. (2013); Platais et al. (2011), ⁵Vats & van den Berg (2017)

 $[^]a\mathrm{Membership}$ information is unavailable for Cr 261, leading to large uncertainties.

REFERENCES

- Belloni T., Verbunt F., Schmitt J. H. M. M., 1993, A&A, 269, 175
 Belloni T., Verbunt F., Mathieu R. D., 1998, A&A, 339, 431
- Bressan A., Marigo P., Girardi L., Salasnich B., Dal Cero C., Rubele S., Nanni A., 2012, MNRAS, 427, 127
- Broos P. S., Townsley L. K., Feigelson E. D., Getman K. V., Bauer F. E., Garmire G. P., 2010, ApJ, 714, 1582
- Chen Y., Girardi L., Bressan A., Marigo P., Barbieri M., Kong X., 2014, MNRAS, 444, 2525
- Chen Y., Bressan A., Girardi L., Marigo P., Kong X., Lanza A., 2015, MNRAS, 452, 1068
- Chumak Y. O., Platais I., McLaughlin D. E., Rastorguev A. S., Chumak O. V., 2010, MNRAS, 402, 1841
- Davies M. B., 2015, Formation Channels for Blue Straggler Stars. p. 203, doi:10.1007/978-3-662-44434-4_9
- Drimmel R., Cabrera-Lavers A., López-Corredoira M., 2003, A&A, 409, 205
- Garmire G. P., Bautz M. W., Ford P. G., Nousek J. A., Ricker G. R., 2003, Proc. SPIE, 4851, 28
- Ge C., et al., 2015, ApJ, 812, 130
- Geller A. M., Mathieu R. D., Harris H. C., McClure R. D., 2008, AJ, 135, 2264
- Geller A. M., Mathieu R. D., Harris H. C., McClure R. D., 2009, AJ, 137, 3743
- Geller A. M., Mathieu R. D., 2011, Nature, 478, 356
- Geller A. M., Mathieu R. D., 2012, AJ, 144, 54
- Geller A. M., Latham D. W., Mathieu R. D., 2015, AJ, 150, 97
- Geller A., Leigh N., 2015, ApJ, 808L, 25
- Geller A. M., et al., 2017, ApJ, 840, 66
- Giardino G., Pillitteri I., Favata F., Micela G., 2008, A&A, 490, 113
- Gondoin P., 2005, A&A, 438, 291
- Goranskij V. P., Kusakin A. V., Mironov A. V., Moshkaljov V. G., Pastukhova E. N., 1992, Astronomical and Astrophysical Transactions, 2, 201
- Gosnell N. M., Pooley D., Geller A. M., Kalirai J., Mathieu R. D., Frinchaboy P., Ramirez-Ruiz E., 2012, ApJ, 745, 57
- Gosnell N. M., Mathieu R. D., Geller A. M., Sills A., Leigh N., Knigge C., 2014, ApJ, 783, L8
- Gosnell N. M., Mathieu R. D., Geller A. M., Sills A., Leigh N., Knigge C., 2015, ApJ, 814, 163
- Güdel M., 2004, A&ARv, 12, 71
- Harris H. C., McClure R. D., 1985, PASP, 97, 261
- Hoffmeister C., 1964, Information Bulletin on Variable Stars, 67 Hong J., Schlegel E. M., Grindlay J. E., 2004, ApJ, 614, 508
- Hong J., van den Berg M., Schlegel E. M., Grindlay J. E., Koenig X., Laycock S., Zhao P., 2005, ApJ, 635, 907
- Hut P., 1981, A&A, 99, 126
- Kafka S., Honeycutt R. K., 2003, AJ, 126, 276
- Kaluzny J., 1990, Acta Astron., $40,\,61$
- Kaluzny J., Shara M. M., 1987, ${\rm ApJ},\,314,\,585$
- Kim M., Wilkes B. J., Kim D.-W., Green P. J., Barkhouse W. A., Lee M. G., Silverman J. D., Tananbaum H. D., 2007, ApJ, 659, 29
- Leigh N., Sills A., 2011, MNRAS, 410, 2370
- Leigh N., Geller A., 2013, MNRAS, 432, 2474
- Leigh N., Geller A., Toonen S., 2016, ApJ, 818, 21
- Mathieu R. D., Meibom S., Dolan C. J., 2004, ApJ, 602, L121
- Mazur B., Kaluzny J., 1990, Acta Astron., 40, 361
- Mochejska B. J., et al., 2008, Acta Astron., 58, 263
- Pallavicini R., 1989, A&ARv, 1, 177
- Peres G., Orlando S., Reale F., Rosner R., Hudson H., 2000, ApJ, 528, 537
- Pizzolato N., Maggio A., Micela G., Sciortino S., Ventura P., 2003, A&A, 397, 147
- Platais I., Kozhurina-Platais V., Mathieu R. D., Girard T. M., van Altena W. F., 2003, AJ, 126, 2922

- Platais I., Cudworth K. M., Kozhurina-Platais V., McLaughlin D. E., Meibom S., Veillet C., 2011, ApJ, 733, L1
- Platais I., Gosnell N. M., Meibom S., Kozhurina-Platais V., Bellini A., Veillet C., Burkhead M. S., 2013, AJ, 146, 43
- Predehl P., Schmitt J. H. M. M., 1995, A&A, 293, 889
- Prosser C. F., Randich S., Stauffer J. R., Schmitt J. H. M. M., Simon T., 1996, AJ, 112, 1570
- Randich S., 1998, in Donahue R. A., Bookbinder J. A., eds, Astronomical Society of the Pacific Conference Series Vol. 154, Cool Stars, Stellar Systems, and the Sun. p. 501 (arXiv:astro-ph/9709177)
- Rosen S. R., et al., 2016, A&A, 590, A1
- Rucinski S. M., 1994, PASP, 106, 462
- Sandage A. R., 1953, AJ, 58, 61
- Sandquist E. L., Latham D. W., Shetrone M. D., Milone, A. A. E., 2003, AJ, 125, 810
- Sarajedini A., von Hippel T., Kozhurina-Platais V., Demarque P., 1999, AJ, 118, 2894
- Sepinsky J. F., Willems B., Kalogera V., Rasio, F. A., 2007, ApJ, 667, 1170
- Sepinsky J. F., Willems B., Kalogera V., Rasio, F. A., 2009, ApJ, 702, 1387
- Sigurdsson S., Phinney E. S., 1993, ApJ, 415, 631
- Skumanich A., 1972, ApJ, 171, 565
- Stetson P. B., McClure R. D., VandenBerg D. A., 2004, PASP, 116, 1012
- Stocke J. T., Morris S. L., Gioia I. M., Maccacaro T., Schild R., Wolter A., Fleming T. A., Henry J. P., 1991, ApJS, 76, 813
- Tang J., Bressan A., Rosenfield P., Slemer A., Marigo P., Girardi L., Bianchi L., 2014, MNRAS, 445, 4287
- Vats S., van den Berg M., 2017, ApJ, 837, 130
- Verbunt F., 2000, in Pallavicini R., Micela G., Sciortino S., eds, Astronomical Society of the Pacific Conference Series Vol. 198, Stellar Clusters and Associations: Convection, Rotation, and Dynamos. p. 421 (arXiv:astro-ph/9907202)
- Verbunt F., Phinney E. S., 1995, A&A, 296, 709
- Zacharias N., Finch C. T., Girard T. M., Henden A., Bartlett J. L., Monet D. G., Zacharias M. I., 2013, AJ, 145, 44
- Zahn J.-P., 1989, A&A, 220, 112
- Zhang X. B., Deng L., Zhou X., Xin Y., 2004, MNRAS, 355, 1369 van den Berg M., Orosz J., Verbunt F., Stassun K., 2001, A&A, 375, 375
- van den Berg M., Tagliaferri G., Belloni T., Verbunt F., 2004, A&A, 418, 509
- van den Berg M., Verbunt F., Tagliaferri G., Belloni T., Bedin L. R., Platais I., 2013, ApJ, 770, 98

This paper has been typeset from a TEX/IATEX file prepared by the author.