# Efficient Training on Very Large Corpora via Gramian Estimation

Walid Krichene*	Nicolas Mayoraz*	Steffen Rendle*	Li Zhang*
walidk@google.com	nmayoraz@google.com	srendle@google.com	liqzhang@google.com
Xinyang Yi*	Lichan Hong*	Ed Chi*	John Anderson*
xinyang@google.com	lichan@google.com	edchi@google.com	janders@google.com

#### Abstract

We study the problem of learning similarity functions over very large corpora using neural network embedding models. These models are typically trained using SGD with sampling of random observed and unobserved pairs, with a number of samples that grows quadratically with the corpus size, making it expensive to scale to very large corpora. We propose new efficient methods to train these models without having to sample unobserved pairs. Inspired by matrix factorization, our approach relies on adding a global quadratic penalty to all pairs of examples and expressing this term as the matrix-inner-product of two generalized Gramians. We show that the gradient of this term can be efficiently computed by maintaining estimates of the Gramians, and develop variance reduction schemes to improve the quality of the estimates. We conduct large-scale experiments that show a significant improvement in training time and generalization quality compared to traditional sampling methods.

## 1 Introduction

We consider the problem of learning a similarity function  $h: \mathcal{X} \times \mathcal{Y} \to \mathbb{R}$ , that maps each pair of items, represented by their feature vectors  $(x,y) \in \mathcal{X} \times \mathcal{Y}$ , to a real number h(x,y), representing their similarity. We will refer to x and y as the left and right feature vectors, respectively. Many problems can be cast in this form: In a natural language processing setting, x represents a context (e.g. a bag of words), y represents a candidate word, and the target similarity measures the likelihood to observe y in context x [Mikolov et al., 2013, Pennington et al., 2014, Levy and Goldberg, 2014]. In recommender systems, x represents a user query (the user id and any available contextual information), y represents a candidate item to recommend, and the target similarity is a measure of relevance of item y to query x, e.g. a movie rating [Agarwal and Chen, 2009], or the likelihood to watch a given movie [Hu et al., 2008, Rendle, 2010]. Other applications include image similarity, where x and y are pixel-representations of a pair of images [Bromley et al., 1993, Chechik et al., 2010, Schroff et al., 2015], and network embedding models [Grover and Leskovec, 2016, Qiu et al., 2018], where x and y are nodes in a network and the target similarity is wheter an edge connects them.

A popular approach to learning similarity functions is to train an embedding representation of each item, such that items with high similarity are mapped to vectors that are close in the embedding space. A common property of such problems is that only a very small subset of all possible pairs  $\mathcal{X} \times \mathcal{Y}$  is present in the training set, and those examples typically have high similarity. Training exclusively on observed examples has been demonstrated to yield poor generalization performance. Intuitively, when trained only on observed pairs, the model places

<sup>\*</sup>Google Research.

the embedding of a given item close to similar items, but does not learn to place it far from dissimilar ones [Shazeer et al., 2016, Xin et al., 2017].

Taking into account unobserved pairs is known to improve the embedding quality in many applications, including recommendation [Hu et al., 2008, Yu et al., 2017] and word analogy tasks [Shazeer et al., 2016]. This is often achieved by adding a low-similarity prior on all pairs, which acts as a repulsive force between all embeddings. But because it involves a number of terms quadratic in the corpus size, this term is computationally intractable (except in the linear case), and it is typically optimized using sampling: for each observed pair in the training set, a set of random unobserved pairs is sampled and used to compute an estimate of the repulsive term. But as the corpus size increases, the quality of the estimates deteriorates unless the sample size is increased, which limits scalability. In this paper, we address this issue by developing new methods to efficiently estimate the repulsive term without having to sample a large number of unobserved pairs.

#### Related work

Our approach is inspired by matrix factorization models, which correspond to the special case of linear embedding functions. They are typically trained using alternating least squares [Hu et al., 2008], or coordinate descent methods [Bayer et al., 2017], which circumvent the computational burden of the repulsive term by writing it as a matrix-inner-product of two Gramians, and computing the left Gramian before optimizing over the right embeddings, and vice-versa.

Unfortunately, in non-linear embedding models, each update of the model parameters induces a simulateneous change in all embeddings, making it impractical to recompute the Gramians at each iteration. As a result, the Gramian formulation has been largely ignored in the non-linear setting. Instead, non-linear embedding models are trained using stochastic gradient methods with sampling of unobserved pairs, see Chen et al. [2016]. In its simplest variant, the sampled pairs are taken uniformly at random, but more sophisticated schemes have been proposed, such as adaptive sampling [Bengio and Senecal, 2008, Bai et al., 2017], and importance sampling [Bengio and Senecal, 2003, Mikolov et al., 2013] to account for item frequencies. We also refer to Yu et al. [2017] for a comparative study of sampling methods in recommender systems. Vincent et al. [2015] were, to our knowledge, the first to attempt leveraging the Gramian formulation in the non-linear case. They consider a model where only one of the embedding functions is non-linear, and show that the gradient can be computed efficiently in that case. Their result is remarkable in that it allows exact gradient computation, but this unfortunately does not generalize to the case where both embedding functions are non-linear.

#### Our contributions

We propose new methods that leverage the Gramian formulation in the non-linear case, and that, unlike previous approaches, are efficient even when both left and right embeddings are non-linear. Our methods operate by maintaining stochastic estimates of the Gram matrices, and using different variance reduction schemes to improve the quality of the estimates. Perhaps most importantly, they do not require sampling large numbers of unobserved pairs, and experiments show that they scale far better than traditional sampling approaches when the corpus is very large.

We start by reviewing preliminaries in Section 2, then derive the methods and analyze them in Section 3. Finally, we conduct large-scale experiments in Section 4, on a classification task on the Wikipedia dataset and a regression task on the MovieLens dataset. All the proofs are deferred to the appendix.

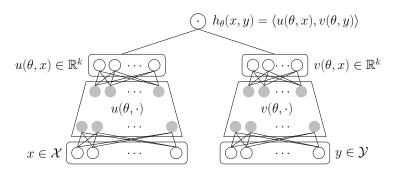


Figure 1: An inner-product embedding model for learning a similarity function on  $\mathcal{X} \times \mathcal{Y}$ .

## 2 Preliminaries

## 2.1 Notation and problem formulation

We consider embedding models that consist of two embedding functions  $u: \mathbb{R}^d \times \mathcal{X} \to \mathbb{R}^k$  and  $v: \mathbb{R}^d \times \mathcal{Y} \to \mathbb{R}^k$ , which map a parameter vector  $\theta \in \mathbb{R}^d$  and feature vectors x, y to embeddings  $u(\theta, x), v(\theta, y) \in \mathbb{R}^k$ . The output of the model is the inner product  $\theta$  of the embeddings

$$h_{\theta}(x,y) = \langle u(\theta,x), v(\theta,y) \rangle, \tag{1}$$

where  $\langle \cdot, \cdot \rangle$  denotes the usual inner-product on  $\mathbb{R}^k$ . Low-rank matrix factorization is a special case of (1), in which the left and right embedding functions are linear in x and y. Figure 1 illustrates a non-linear model, in which each embedding function is given by a feed-forward neural network. We denote the training set by

$$T = \{(x_i, y_i, s_i) \in \mathcal{X} \times \mathcal{Y} \times \mathbb{R}\}_{i \in \{1, \dots, n\}},$$

where  $x_i, y_i$  are the feature vectors and  $s_i$  is the target similarity for example i. To make notation more compact, we will use  $u_i(\theta), v_i(\theta)$  as a shorthand for  $u(\theta, x_i), v(\theta, y_i)$ , respectively.

As discussed in the introduction, we also assume that we are given a low-similarity prior  $p_{ij} \in \mathbb{R}$  for all pairs  $(i,j) \in \{1,\ldots,n\}^2$ . Given a scalar loss function  $\ell : \mathbb{R} \times \mathbb{R} \to \mathbb{R}$ , the objective function is given by

$$\min_{\theta \in \mathbb{R}^d} \frac{1}{n} \sum_{i=1}^n \ell\left(\langle u_i(\theta), v_i(\theta) \rangle, s_i\right) + \frac{\lambda}{n^2} \sum_{i=1}^n \sum_{j=1}^n (\langle u_i(\theta), v_j(\theta) \rangle - p_{ij})^2, \tag{2}$$

where  $\lambda$  is a positive hyper-parameter. To simplify the discussion, we will assume a uniform zero prior  $p_{ij}$  as in [Hu et al., 2008], but we relax this assumption in Appendix C.

The last term in (2) is a double-sum over the training set and can be problematic to optimize efficiently. We will denote it by

$$g(\theta) := \frac{1}{n^2} \sum_{i=1}^n \sum_{j=1}^n \langle u_i(\theta), v_j(\theta) \rangle^2.$$

Existing methods typically rely on sampling to approximate  $g(\theta)$ , and are usually referred to as negative sampling or candidate sampling, see Chen et al. [2016], Yu et al. [2017] for recent surveys. Due to the double sum, the quality of the sampling estimates degrades as the corpus size increases, which can significantly increase training times. This can be alleviated by increasing the sample size, but does not scale to very large corpora.

<sup>&</sup>lt;sup>1</sup>In many applications, it is desirable for the two embedding functions u, v to share certain parameters, e.g. embeddings of categorical features common to left and right items; hence, we use the same  $\theta$  for both.

<sup>&</sup>lt;sup>2</sup>This also includes cosine similarity models when the embedding functions u, v are normalized.

<sup>&</sup>lt;sup>3</sup>One advantage of an inner-product model is that it allows for efficient retrieval: given a query item x, the problem of retrieving items y with high similarity to x is a maximum inner product search problem (MIPS), which can be approximated efficiently [Shrivastava and Li, 2014, Neyshabur and Srebro, 2015].

#### 2.2 Gramian formulation

A different approach to optimizing (2), widely popular in matrix factorization, is to rewrite  $g(\theta)$  as the inner product of two Gram matrices. Let us denote by  $U_{\theta} \in \mathbb{R}^{n \times k}$  the matrix of all left embeddings such that  $u_i(\theta)$  is the *i*-th row of  $U_{\theta}$ , and similarly for  $V_{\theta} \in \mathbb{R}^{n \times k}$ . Then denoting the matrix inner-product by  $\langle A, B \rangle = \sum_{i,j} A_{ij} B_{ij}$ , we can rewrite  $g(\theta)$  as:

$$g(\theta) = \frac{1}{n^2} \sum_{i=1}^n \sum_{j=1}^n \langle u_i(\theta), v_j(\theta) \rangle^2 = \frac{1}{n^2} \sum_{i=1}^n \sum_{j=1}^n (U_\theta V_\theta^\top)_{ij}^2 = \frac{1}{n^2} \langle U_\theta V_\theta^\top, U_\theta V_\theta^\top \rangle.$$
 (3)

Now, using the adjoint property of the inner product, we have  $\langle U_{\theta}V_{\theta}^{\top}, U_{\theta}V_{\theta}^{\top} \rangle = \langle U_{\theta}^{\top}U_{\theta}, V_{\theta}^{\top}V_{\theta} \rangle$ , and if we denote by  $u \otimes u$  the outer product of a vector u by itself, and define the Gram matrices<sup>4</sup>

$$\begin{cases}
G_u(\theta) := \frac{1}{n} U_{\theta}^{\top} U_{\theta} = \frac{1}{n} \sum_{i=1}^n u_i(\theta) \otimes u_i(\theta), \\
G_v(\theta) := \frac{1}{n} V_{\theta}^{\top} V_{\theta} = \frac{1}{n} \sum_{i=1}^n v_i(\theta) \otimes v_i(\theta),
\end{cases}$$
(4)

we have

$$g(\theta) = \langle G_u(\theta), G_v(\theta) \rangle. \tag{5}$$

The Gramians are  $k \times k$  PSD matrices, where k, the dimension of the embedding space, is much smaller than n – typically k is smaller than 1000, while n can be arbitrarily large. Thus, the Gramian formulation (5) has a much lower computational complexity than the double sum formulation (3), and this transformation is at the core of alternating least squares and coordinate descent methods [Hu et al., 2008, Bayer et al., 2017], which operate by computing the exact Gramian for one side, and solving for the embeddings on the other. However, these methods do not apply in the non-linear setting due to the dependence on  $\theta$ , as a change in the model parameters simultaneously changes all embeddings, making it intractable to recompute the Gramians at each iteration, so the Gramian formulation has not been used when training non-linear models. In the next section, we will show that it can in fact be leveraged in the non-linear case, and leads to significant speed-ups in numerical experiments.

# 3 Training Embedding Models using Gramian Estimates

Using the Gramians defined in (4), the objective function (2) can be rewritten as a sum over examples  $\frac{1}{n} \sum_{i=1}^{n} [f_i(\theta) + \lambda g_i(\theta)]$ , where

$$f_{i}(\theta) := \ell \left( \left\langle u_{i}(\theta), v_{i}(\theta) \right\rangle, s_{i} \right)$$

$$g_{i}(\theta) := \frac{1}{2n} \sum_{j=1}^{n} \left[ \left\langle u_{i}(\theta), v_{j}(\theta) \right\rangle^{2} + \left\langle u_{j}(\theta), v_{i}(\theta) \right\rangle^{2} \right]$$

$$= \frac{1}{2} \left[ \left\langle u_{i}(\theta), G_{v}(\theta) u_{i}(\theta) \right\rangle + \left\langle v_{i}(\theta), G_{u}(\theta) v_{i}(\theta) \right\rangle \right].$$

$$(6)$$

Intuitively, for each example i,  $-\nabla f_i(\theta)$  pulls the embeddings  $u_i$  and  $v_i$  close to each other (assuming a high similarity  $s_i$ ), while  $-\nabla g_i(\theta)$  creates a repulsive force between  $u_i$  and all embeddings  $\{v_j\}_{j\in\{1,\dots,n\}}$ , and between  $v_i$  and all embeddings  $\{u_j\}_{j\in\{1,\dots,n\}}$ . Due to this interpretation, we will refer to  $g(\theta) = \sum_{i=1}^n g_i(\theta)$  as the gravity term, as it pulls the embeddings towards certain regions of the embedding space. We further discuss its properties and interpretations in Appendix B.

We start from the observation that, while the Gramians are expensive to recompute at each iteration, we can maintain PSD estimates  $\hat{G}_u$ ,  $\hat{G}_v$  of the true Gramians  $G_u(\theta)$ ,  $G_v(\theta)$ ,

 $<sup>^4</sup>$ Note that a given left item x may appear in many example pairs (and similarly for right items), one can define the Gram matrices as a sum over unique items. The two formulations are equivalent up to reweighting of the embeddings.

#### Algorithm 1 SAGram (Stochastic Average Gramian)

```
1: Input: Training data \{(x_i, y_i, s_i)\}_{i \in \{1, ..., n\}}, learning rate \eta > 0.

2: Initialization phase

3: draw \theta randomly

4: \hat{u}_i \leftarrow u_i(\theta), \hat{v}_i \leftarrow v_i(\theta) \quad \forall i \in \{1, ..., n\}

5: \hat{S}_u \leftarrow \frac{1}{n} \sum_{i=1}^n \hat{u}_i \otimes \hat{u}_i, \quad \hat{S}_v \leftarrow \frac{1}{n} \sum_{i=1}^n \hat{v}_i \otimes \hat{v}_i

6: repeat

7: Update Gramian estimates (i \sim \text{Uniform}(n))

8: \hat{G}_u \leftarrow \hat{S}_u + \beta[u_i(\theta) \otimes u_i(\theta) - \hat{u}_i \otimes \hat{u}_i], \quad \hat{G}_v \leftarrow \hat{S}_v + \beta[v_i(\theta) \otimes v_i(\theta) - \hat{v}_i \otimes \hat{v}_i]

9: Update model parameters then update caches (i \sim \text{Uniform}(n))

10: \theta \leftarrow \theta - \eta \nabla_{\theta}[f_i(\theta) + \lambda \hat{g}_i(\theta, \hat{G}_u, \hat{G}_v)]

11: \hat{S}_u \leftarrow \hat{S}_u + \frac{1}{n}[u_i(\theta) \otimes u_i(\theta) - \hat{u}_i \otimes \hat{u}_i], \quad \hat{S}_v \leftarrow \hat{S}_v + \frac{1}{n}[v_i(\theta) \otimes v_i(\theta) - \hat{v}_i \otimes \hat{v}_i]

12: \hat{u}_i \leftarrow u_i(\theta), \quad \hat{v}_i \leftarrow v_i(\theta)

13: until stopping criterion
```

respectively. Then the gradient of  $g(\theta)$  (equation (3)) can be approximated by the gradient (w.r.t.  $\theta$ ) of

$$\hat{g}_i(\theta, \hat{G}_u, \hat{G}_v) := \left\langle u_i(\theta), \hat{G}_v u_i(\theta) \right\rangle + \left\langle v_i(\theta), \hat{G}_u v_i(\theta) \right\rangle, \tag{8}$$

as stated in the following proposition.

**Proposition 1.** If i is drawn uniformly from  $\{1, ..., n\}$ , and  $\hat{G}_u, \hat{G}_v$  are unbiased estimates of  $G_u(\theta), G_v(\theta)$  and independent of i, then  $\nabla_{\theta} \hat{g}_i(\theta, \hat{G}_u, \hat{G}_v)$  is an unbiased estimate of  $\nabla g(\theta)$ .

In a mini-batch setting, these estimates can be further averaged over a batch of examples  $i \in B$  (which we do in our experiments), but we will omit batches to keep the notation concise. Next, we propose several methods for maintaining the Gramian estimates  $\hat{G}_u$ ,  $\hat{G}_v$ , and discuss their tradeoffs.

## 3.1 Stochastic Average Gramian

Inspired by variance reduction for Monte Carlo integrals [Hammersley and Handscomb, 1964, Evans and Swartz, 2000], many variance reduction methods have been developed for stochastic optimization. In particular, stochastic average gradient methods [Schmidt et al., 2017, Defazio et al., 2014] work by maintaining a cache of individual gradients, and estimating the full gradient using this cache. Since each Gramian is a sum of outer-products (see equation (4)), we can apply the same technique to estimate Gramians. For all  $i \in \{1, \ldots, n\}$ , let  $\hat{u}_i, \hat{v}_i$  be a cache of the left and right embeddings respectively. We will denote by a superscript (t) the value of a variable at iteration t. Let  $\hat{S}_u^{(t)} = \frac{1}{n} \sum_{i=1}^n \hat{u}_i^{(t)} \otimes \hat{u}_i^{(t)}$ , which corresponds to the Gramian based on the current caches. At each iteration t, an example i is drawn uniformly at random and the estimate of the Gramian is given by

$$\hat{G}_{u}^{(t)} = \hat{S}_{u}^{(t)} + \beta [u_{i}(\theta^{(t)}) \otimes u_{i}(\theta^{(t)}) - \hat{u}_{i}^{(t)} \otimes \hat{u}_{i}^{(t)}], \tag{9}$$

and similarly for  $\hat{G}_v^{(t)}$ . This is summarized in Algorithm 1, where the model parameters are updated using SGD (line 10), but can be replaced with any first-order method. Note that for efficient implementation, the sums  $\hat{S}_u$ ,  $\hat{S}_v$  are not recomputed at each step, they are updated in an online fashion (line 11). Here  $\beta$  can take one of the following values:

- 1.  $\beta = \frac{1}{n}$ , following SAG [Schmidt et al., 2017], or
- 2.  $\beta = 1$ , following SAGA [Defazio et al., 2014].

The choice of  $\beta$  comes with trade-offs that we briefly discuss below. We will denote the cone of positive semi-definite  $k \times k$  matrices by  $\mathcal{S}^k_{\perp}$ .

**Proposition 2.** Suppose  $\beta = \frac{1}{n}$  in (9). Then for all t,  $\hat{G}_u^{(t)}$ ,  $\hat{G}_v^{(t)}$  remain in  $\mathcal{S}_+^k$ .

**Proposition 3.** Suppose  $\beta = 1$  in (9). Then for all t,  $\hat{G}_u^{(t)}$  is an unbiased estimate of  $G_u(\theta^{(t)})$ .

While taking  $\beta = 1$  gives an unbiased estimate, note that it does not guarantee that the estimates remain in  $\mathcal{S}_{+}^{k}$ . In practice, this can cause numerical issues, but can be avoided by projecting the estimates (9) on  $\mathcal{S}_{+}^{k}$ , using the eigenvalue decomposition of each estimate. The per-iteration computational cost of maintaining the Gramian estimates is  $\mathcal{O}(k)$  to update the caches,  $\mathcal{O}(k^2)$  to update the estimates  $\hat{S}_u, \hat{S}_v, \hat{G}_u, \hat{G}_v$ , and  $\mathcal{O}(k^3)$  for projecting on  $\mathcal{S}_{+}^{k}$ . Given the small size of k,  $\mathcal{O}(k^3)$  remains tractable. The memory cost is  $\mathcal{O}(nk)$ , since each embedding needs to be cached (plus a negligible  $\mathcal{O}(k^2)$  for storing the Gramian estimates). Note that this makes SAGram much less expensive than applying the original SAG(A) methods, which require maintaining caches of the gradients, which would incur a  $\mathcal{O}(nd)$  memory cost, where d is the number of parameters of the model, and can be several orders of magnitude larger than the embedding dimension k. However,  $\mathcal{O}(nk)$  can still be prohibitively expensive when n is very large. In the next section, we propose a different method which does not incur this additional memory cost, and does not require projection.

## 3.2 Stochastic Online Gramian

To derive the second method, we reformulate problem (2) as a two-player game. The first player optimizes over the parameters of the model  $\theta$ , the second player optimizes over the Gramian estimates  $\hat{G}_u, \hat{G}_v \in \mathcal{S}_+^k$ , and they seek to minimize the respective losses

$$\begin{cases} L_1^{\hat{G}_u, \hat{G}_v}(\theta) = \frac{1}{n} \sum_{i=1}^n [f_i(\theta) + \lambda \hat{g}_i(\theta, \hat{G}_u, \hat{G}_v)] \\ L_2^{\theta}(\hat{G}_u, \hat{G}_v) = \frac{1}{2} ||\hat{G}_u - G_u(\theta)||_F^2 + \frac{1}{2} ||\hat{G}_v - G_v(\theta)||_F^2, \end{cases}$$
(10)

where  $\hat{g}_i$  is defined in (8), and  $\|\cdot\|_F$  denotes the Frobenius norm. To simplify the discussion, we will assume in this section that  $f_i$  is differentiable. This reformulation can then be justified by characterizing its first-order stationary points, as follows.

**Proposition 4.**  $(\theta, \hat{G}_u, \hat{G}_v) \in \mathbb{R}^d \times \mathcal{S}_+^k \times \mathcal{S}_+^k$  is a first-order stationary point for (10) if and only if  $\theta$  is a first-order stationary point for problem (2) and  $\hat{G}_u = G_u(\theta), \hat{G}_v = G_v(\theta)$ .

Several stochastic first-order dynamics can be applied to the problem, and Algorithm 2 gives a simple instance where each player implements SGD with constant learning rates,  $\eta$  for player 1 and  $\alpha$  for player 2. In this case, the updates of the Gramian estimates (line 7) have a particularly simple form, since  $\nabla_{\hat{G}_u} L_2^{\theta}(\hat{G}_u, \hat{G}_v) = \hat{G}_u - G_u(\theta)$ , which can be estimated by  $\hat{G}_u - u_i(\theta) \otimes u_i(\theta)$ , resulting in the update

$$\hat{G}_{u}^{(t)} = (1 - \alpha)\hat{G}_{u}^{(t-1)} + \alpha u_{i}(\theta^{(t)}) \otimes u_{i}(\theta^{(t)}), \tag{11}$$

and similarly for  $\hat{G}_v$ . One advantage of this form is that each update performs a convex combination between the current estimate and a rank-1 PSD matrix, thus guaranteeing that the estimates remain in  $\mathcal{S}_+^k$ , without the need to project. The per-iteration cost of updating the estimates is  $\mathcal{O}(k^2)$ , and the memory cost is  $\mathcal{O}(k^2)$  for storing the Gramians, which are both negligible.

The update (11) can also be interpreted as computing an online estimate of the Gramian by averaging rank-1 terms with decaying weights, thus we call the method Stochastic Online Gramian. Indeed, we have by induction on t,

$$\hat{G}_u^{(t)} = \sum_{\tau=1}^t \alpha (1-\alpha)^{t-\tau} u_{i_\tau}(\theta^{(\tau)}) \otimes u_{i_\tau}(\theta^{(\tau)}).$$

Intuitively, the averaging reduces the variance of the estimator but introduces a bias, and the choice of the hyper-parameter  $\alpha \in (0,1)$  trades-off bias and variance. Similar smoothing of

#### Algorithm 2 SOGram (Stochastic Online Gramian)

```
1: Input: Training data \{(x_i, y_i, s_i)\}_{i \in \{1, ..., n\}}, learning rates \eta > 0, \alpha \in (0, 1).

2: Initialization phase

3: draw \theta randomly

4: \hat{G}_u, \hat{G}_v \leftarrow 0^{k \times k}

5: repeat

6: Update Gramian estimates (i \sim \text{Uniform}(n))

7: \hat{G}_u \leftarrow (1 - \alpha)\hat{G}_u + \alpha u_i(\theta) \otimes u_i(\theta), \quad \hat{G}_v \leftarrow (1 - \alpha)\hat{G}_v + \alpha v_i(\theta) \otimes v_i(\theta)

8: Update model parameters (i \sim \text{Uniform}(n))

9: \theta \leftarrow \theta - \eta \nabla_{\theta} [f_i(\theta) + \lambda \hat{g}_i(\theta, \hat{G}_u, \hat{G}_v)]

10: until stopping criterion
```

estimators has been observed to empirically improve convergence in other contexts, e.g. [Mandt and Blei, 2014]. We give coarse estimates of this tradeoff under mild assumptions in the next proposition.

**Proposition 5.** Let  $\bar{G}_u^{(t)} = \sum_{\tau=1}^t \alpha(1-\alpha)^{t-\tau} G_u(\theta^{(\tau)})$ . Suppose that there exist  $\sigma, \delta > 0$  such that for all t,  $\mathbb{E}_{i \sim Uniform} \|u_i(\theta^{(t)}) \otimes u_i(\theta^{(t)}) - G_u(\theta^{(t)})\|_F^2 \leq \sigma^2$  and  $\|G_u(\theta^{(t+1)}) - G_u(\theta^{(t)})\|_F \leq \delta$ . Then  $\forall t$ ,

$$\mathbb{E} \|\hat{G}_{u}^{(t)} - \bar{G}_{u}^{(t)}\|_{F}^{2} \le \sigma^{2} \frac{\alpha}{2 - \alpha} \tag{12}$$

$$\|\bar{G}_{u}^{(t)} - G_{u}^{(t)}\|_{F} \le \delta(1/\alpha - 1) + (1 - \alpha)^{t} \|G_{u}^{(t)}\|_{F}. \tag{13}$$

The first assumption simply bounds the variance of single-point estimates, while the second bounds the distance between two consecutive Gramians (a reasonable assumption, since in practice the changes in Gramians vanish as the trajectory  $\theta^{(\tau)}$  converges). In the limiting case  $\alpha = 1$ ,  $\hat{G}_u^{(t)}$  reduces to a single-point estimate, in which case the bias (13) vanishes and the variance (12) is maximal, while smaller values of  $\alpha$  decrease variance and increase bias. This is confirmed in our experiments, as discussed in Section 4.

### 3.3 Comparison with sampling methods

We conclude this section by observing that traditional sampling methods can be recast in terms of the Gramian formulation (5), and implementing them in this form can decrease their computional complexity in the large batch regime. Indeed, suppose a batch  $B \subset \{1, \ldots, n\}$  is sampled, and the gravity term  $g(\theta)$  is approximated by

$$\tilde{g}(\theta) = \frac{1}{|B|^2} \sum_{i \in B} \sum_{j \in B} \langle u_i(\theta), v_j(\theta) \rangle^2.$$
(14)

Then applying a similar transformation to Section 2.2, one can show that

$$\tilde{g}(\theta) = \left\langle \frac{1}{|B|} \sum_{i \in B} u_i(\theta) \otimes u_i(\theta), \frac{1}{|B|} \sum_{j \in B} v_j(\theta) \otimes v_j(\theta) \right\rangle. \tag{15}$$

The double-sum formulation (14) involves a sum of  $|B|^2$  inner products of vectors in  $\mathbb{R}^k$ , thus computing its gradient costs  $\mathcal{O}(k|B|^2)$ . The Gramian formulation (15), on the other hand, is the inner product of two  $k \times k$  matrices, each involving a sum of |B| terms, thus computing the gradient in this form costs  $\mathcal{O}(k^2|B|)$ , which can give significant computational savings when |B| is larger than the embedding dimension k, a common situation in practice. Incidentally, given expression (15), sampling methods can be interpreted as implicitly computing Gramian estimates, using a sum of rank-1 terms over the batch. Intuitively, one advantage of SOGram and SAGram is that they take into account many more embeddings (by caching or online averaging) than is possible using plain sampling.

## 4 Experiments

In this section, we conduct large-scale experiments on the Wikipedia dataset [Wikimedia Foundation]. Additional experiments on the MovieLens dataset [Harper and Konstan, 2015] are given in Appendix E.

## 4.1 Experimental setup

Datasets We consider the problem of learning the intra-site links between Wikipedia pages. Given a pair of pages  $(x,y) \in \mathcal{X} \times \mathcal{X}$ , the target similarity is 1 if there is a link from x to y, and 0 otherwise. Here a page is represented by a feature vector  $x = (x_{id}, x_{ngrams}, x_{cats})$ , where  $x_{id}$  is (a one-hot encoding of) the page URL,  $x_{ngrams}$  is a bag-of-words representation of the set of n-grams of the page's title, and  $x_{cats}$  is a bag-of-words representation of the categories the page belongs to. Note that the left and right feature spaces coincide in this case, but the target similarity is not necessarily symmetric (the links are directed edges). We carry out our experiments on subsets of the Wikipedia graph corresponding to three languages: Simple English, French, and English, denoted respectively by simple, fr, and en. These subgraphs vary in size, and Table 1 shows some basic statistics for each set. Each set is partitioned into training and validation using a (90%, 10%) split.

language	# pages	# links	# ngrams	# cats
simple	85K	4.6M	8.3K	6.1K
fr	1.8M	142M	167.4K	125.3K
en	5.3M	490M	501.0K	403.4K

Table 1: Corpus sizes for each training set.

Model We train a non-linear embedding model consisting of a two-tower neural network as in Figure 1, where the left and right embedding functions map, respectively, the source and destination page features. Both networks have the same structure: the input feature embeddings are concatenated then mapped through two hidden layers with ReLU activations. The input feature embeddings are shared between the two networks, and their dimensions are 50 for simple, 100 for fr, and 120 for en. The sizes of the hidden layers are [256, 64] for simple and [512, 128] for fr and en.

**Training** The model is trained using SAGram, SOGram, and batch negative sampling as a baseline. We use a learning rate  $\eta=0.01$  and a gravity coefficient  $\lambda=10$  (cross-validated). All of the methods use a batch size 1024. For SAGram and SOGram, a batch B is used in the Gramian updates (line 8 in Algorithm 1 and line 7 in Algorithm 2, where we use a sum of rank-1 terms over the batch), and another batch B' is used in the gradient computation<sup>5</sup>. For the sampling method, the gravity term is approximated by all cross-pairs  $(i,j) \in B \times B'$ , and for efficiency, we implement it using the Gramian formulation as discussed in Section 3.3, since we operate in a regime where the batch size is an order of magnitude larger than the embedding dimension k (equal to 64 for simple and 128 for fr and en).

## 4.2 Quality of Gramian estimates

In the first set of experiments, we evaluate the quality of the Gramian estimates using each method. In order to have a meaningful comparison, we fix a trajectory of model parameters  $(\theta^{(t)})_{t \in \{1,\dots,T\}}$ , and evaluate how well each method tracks the true Gramians  $G_u(\theta^{(t)}), G_v(\theta^{(t)})$  on that common trajectory. This experiment is done on simple, the smallest of the datasets, so that we can compute the exact Gramians by periodically computing the embeddings  $u_i(\theta^{(t)}), v_i(\theta^{(t)})$  on the full training set at a given time t. We report the estimation error for each method, measured by the normalized Frobenius distance  $\frac{\|\hat{G}_u^{(t)} - G_u(\theta^{(t)})\|_F}{\|G_u(\theta^{(t)})\|_F}$  in Figure 2. We

 $<sup>^5\</sup>mathrm{We}$  use two separate batches to ensure the independence assumption of Proposition 1

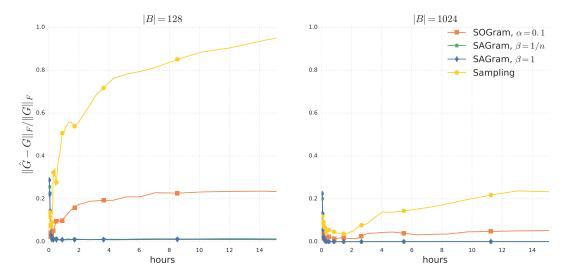


Figure 2: Gramian estimation error on a common trajectory  $(\theta^{(t)})$ , for SAGram, SOGram and sampling.

can observe that both variants of SAGram yield the best estimates, and that SOGram yields better estimates than sampling. We also vary the batch size to evaluate its impact: increasing the batch size from 128 to 1024 improves the quality of all estimates, as expected. It is worth noting that the estimates of SOGram with |B| = 128 have comparable quality to sampling estimates with |B| = 1024.

In Figure 3, we evaluate the bias-variance tradeoff discussed in Section 3.2, by comparing the estimates of SOGram with different learning rates  $\alpha$ . We observe that for the initial iterations, higher values of  $\alpha$  yield better estimates, but as training progresses, the errors decay to a lower value for lower  $\alpha$  (observe in particular how all the plots intersect). This is consistent with the results of Proposition 5: higher values of  $\alpha$  induce higher variance which persists throughout training, while a lower value of  $\alpha$  reduces the variance but introduces a bias, which is mostly visible during the early iterations, but decreases as the trajectory converges. We further study the SOGram estimates on the larger datasets in Appendix D.

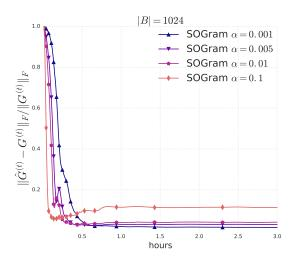


Figure 3: Gramian estimation error of SOGram, for different values of  $\alpha$ .

## 4.3 Impact on training speed and generalization quality

In order to evaluate the impact of the Gramian estimation quality on training speed and generalization quality, we compare the validation performance of batch sampling and SOGram with different Gramian learning rates  $\alpha$ , on each dataset (we do not use SAGram due to its prohibitive memory cost for corpus sizes of 1M or more). We estimate the mean average precision (MAP) at 10, by periodically (every 5 minutes) scoring left items in the validation set against 50K random candidates – exhuastively scoring all candidates is prohibitively expensive at this scale, but this gives a reasonable approximation.

The results are reported in Figure 4. While SOGram does not improve the MAP on the training set compared to the baseline sampling method, it consistently achieves the best validation performance, by a large margin for the larger sets. This discrepancy between training and validation can be explained by the fact that the gravity term  $g(\theta)$  has a regularizing effect, and by better estimating this term, SOGram improves generalization. Table 2 summarizes the relative improvement of the final validation MAP.

language	Sampling	SOGram (0.001)	SOGram (0.005)	SOGram (0.01)	SOGram (0.1)
simple	0.0319	0.0306 (-4.0%)	0.0317 (-0.6%)	$0.0325 \; (+1.8\%)$	0.0324 (+1.5%)
fr	0.0886	$0.1158 \; (+30.7 \; \%)$	0.1049 (+18.4 %)	0.0983 (+10.9 %)	0.0857 (-3.3 %)
en	0.1352	$0.1801 \; (+33.2 \; \%)$	0.1725 (+27.6 %)	0.1593 (+17.8 %)	0.1509 (+11.6 %)

Table 2: Final validation MAP on each dataset, and relative improvement compared to batch sampling.

The improvement on simple is modest (1.8%), which can be explained by the relatively small corpus size (85K unique pages), in which case the baseline sampling already yields decent estimates. On the larger corpora, we obtain a much more significant improvement of 30.7% on fr and 33.2% on en. The plots for en and fr also reflect the bias-variance tradeoff dicussed in Proposition 5: with a lower  $\alpha$ , progress is initially slower (due to the bias introduced in the Gramian estimates), but the final performance is better. Given a limited training time budget, one may prefer a higher  $\alpha$ , and it is worth observing that with  $\alpha = 0.01$  on en, SOGram achieves a better performance under 2 hours of training, than batch sampling in 50 hours. This tradeoff also motivates the use of decaying Gramian learning rates, which we leave for future experiments.

### 5 Conclusion

We showed that the Gramian formulation commonly used in low-rank matrix factorization can be leveraged for training non-linear embedding models, by maintaining estimates of the Gram matrices and using them to estimate the gradient. By applying variance reduction techniques to the Gramians, one can improve the quality of the gradient estimates, without relying on large sample size as is done in traditional sampling methods. This leads to a significant impact on training time and generalization quality, as indicated by our experiments. An important direction of future work is to extend this formulation to a larger family of penalty functions, such as the spherical loss family studied in [Vincent et al., 2015, de Brébisson and Vincent, 2016].

#### References

- D. Agarwal and B.-C. Chen. Regression-based latent factor models. In *Proceedings of the 15th ACM SIGKDD International Conference on Knowledge Discovery and Data Mining*, KDD '09, pages 19–28, New York, NY, USA, 2009. ACM.
- Y. Bai, S. Goldman, and L. Zhang. Tapas: Two-pass approximate adaptive sampling for softmax. CoRR, abs/1707.03073, 2017.

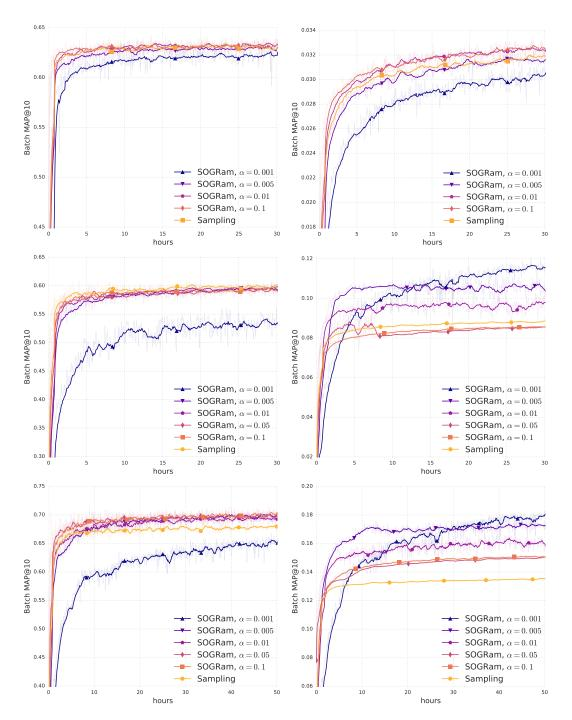


Figure 4: Mean average precision at 10 on the training set (left), and the validation set (right), for different methods, on simple (top), fr (middle), and en (bottom).

- I. Bayer, X. He, B. Kanagal, and S. Rendle. A generic coordinate descent framework for learning from implicit feedback. In *Proceedings of the 26th International Conference on World Wide Web*, WWW '17, pages 1341–1350, 2017.
- Y. Bengio and J. Senecal. Quick training of probabilistic neural nets by importance sampling. In Proceedings of the Ninth International Workshop on Artificial Intelligence and Statistics, AISTATS 2003, Key West, Florida, USA, January 3-6, 2003, 2003.

- Y. Bengio and J. Senecal. Adaptive importance sampling to accelerate training of a neural probabilistic language model. *IEEE Trans. Neural Networks*, 19(4):713–722, 2008.
- J. Bromley, J. W. Bentz, L. Bottou, I. Guyon, Y. LeCun, C. Moore, E. Säckinger, and R. Shah. Signature verification using a "siamese" time delay neural network. *International Journal of Pattern Recognition and Artificial Intelligence*, 7(4):669–688, 1993.
- G. Chechik, V. Sharma, U. Shalit, and S. Bengio. Large scale online learning of image similarity through ranking. *J. Mach. Learn. Res.*, 11:1109–1135, Mar. 2010.
- W. Chen, D. Grangier, and M. Auli. Strategies for training large vocabulary neural language models. In Proceedings of the 54th Annual Meeting of the Association for Computational Linguistics, ACL 2016, 2016.
- A. de Brébisson and P. Vincent. An exploration of softmax alternatives belonging to the spherical loss family. *CoRR*, abs/1511.05042, 2016.
- A. Defazio, F. Bach, and S. Lacoste-Julien. Saga: A fast incremental gradient method with support for non-strongly convex composite objectives. In Z. Ghahramani, M. Welling, C. Cortes, N. D. Lawrence, and K. Q. Weinberger, editors, Advances in Neural Information Processing Systems 27, pages 1646–1654. Curran Associates, Inc., 2014.
- M. Evans and T. Swartz. Approximating Integrals via Monte Carlo and Deterministic Methods. Oxford Statistical Science Series. Oxford University Press, Oxford, 2000.
- A. Grover and J. Leskovec. Node2vec: Scalable feature learning for networks. In Proceedings of the 22Nd ACM SIGKDD International Conference on Knowledge Discovery and Data Mining, KDD '16, pages 855–864, New York, NY, USA, 2016. ACM. ISBN 978-1-4503-4232-2.
- J. Hammersley and D. Handscomb. Monte Carlo Methods. Monographs on Applied Probability and Statistics Series. John Wiley & Sons, Incorporated, 1964.
- F. M. Harper and J. A. Konstan. The movielens datasets: History and context. ACM Transactions on Interactive Intelligent Systems, 2015.
- Y. Hu, Y. Koren, and C. Volinsky. Collaborative filtering for implicit feedback datasets. In Proceedings of the 2008 Eighth IEEE International Conference on Data Mining, ICDM '08, pages 263–272, 2008.
- O. Levy and Y. Goldberg. Neural word embedding as implicit matrix factorization. In Z. Ghahramani, M. Welling, C. Cortes, N. D. Lawrence, and K. Q. Weinberger, editors, Advances in Neural Information Processing Systems 27, pages 2177–2185. Curran Associates, Inc., 2014.
- S. Mandt and D. Blei. Smoothed gradients for stochastic variational inference. In Z. Ghahramani, M. Welling, C. Cortes, N. D. Lawrence, and K. Q. Weinberger, editors, Advances in Neural Information Processing Systems 27, pages 2438–2446. Curran Associates, Inc., 2014.
- T. Mikolov, K. Chen, G. Corrado, and J. Dean. Efficient estimation of word representations in vector space. *CoRR*, abs/1301.3781, 2013.
- B. Neyshabur and N. Srebro. On symmetric and asymmetric lshs for inner product search. In *Proceedings of the 32Nd International Conference on International Conference on Machine Learning Volume 37*, ICML'15, pages 1926–1934. JMLR.org, 2015.
- J. Pennington, R. Socher, and C. D. Manning. Glove: Global vectors for word representation. In Empirical Methods in Natural Language Processing (EMNLP), pages 1532–1543, 2014.

- J. Qiu, Y. Dong, H. Ma, J. Li, K. Wang, and J. Tang. Network embedding as matrix factorization: Unifying deepwalk, line, pte, and node2vec. In *Proceedings of the Eleventh ACM International Conference on Web Search and Data Mining*, WSDM '18, pages 459–467, New York, NY, USA, 2018. ACM. ISBN 978-1-4503-5581-0.
- S. Rendle. Factorization machines. In Proceedings of the 2010 IEEE International Conference on Data Mining, ICDM '10, pages 995–1000, Washington, DC, USA, 2010. IEEE Computer Society.
- M. Schmidt, N. Le Roux, and F. Bach. Minimizing finite sums with the stochastic average gradient. *Math. Program.*, 162(1-2):83–112, Mar. 2017.
- F. Schroff, D. Kalenichenko, and J. Philbin. Facenet: A unified embedding for face recognition and clustering. In 2015 IEEE Conference on Computer Vision and Pattern Recognition (CVPR), pages 815–823, June 2015.
- N. Shazeer, R. Doherty, C. Evans, and C. Waterson. Swivel: Improving embeddings by noticing what's missing. *CoRR*, abs/1602.02215, 2016.
- A. Shrivastava and P. Li. Asymmetric lsh (alsh) for sublinear time maximum inner product search (mips). In *Proceedings of the 27th International Conference on Neural Information Processing Systems Volume 2*, NIPS'14, pages 2321–2329, Cambridge, MA, USA, 2014. MIT Press.
- P. Vincent, A. de Brébisson, and X. Bouthillier. Efficient exact gradient update for training deep networks with very large sparse targets. In C. Cortes, N. D. Lawrence, D. D. Lee, M. Sugiyama, and R. Garnett, editors, Advances in Neural Information Processing Systems 28, pages 1108–1116. Curran Associates, Inc., 2015.
- Wikimedia Foundation. Wikimedia downloads. https://dumps.wikimedia.org/.
- D. Xin, N. Mayoraz, H. Pham, K. Lakshmanan, and J. R. Anderson. Folding: Why good models sometimes make spurious recommendations. In *Proceedings of the Eleventh ACM Conference on Recommender Systems*, RecSys '17, pages 201–209, New York, NY, USA, 2017. ACM.
- H.-F. Yu, M. Bilenko, and C.-J. Lin. Selection of negative samples for one-class matrix factorization. In *Proceedings of the 2017 SIAM International Conference on Data Mining*, pages 363–371, 2017.

## A Proofs

**Proposition 1.** If i is drawn uniformly in  $\{1, ..., n\}$ , and  $\hat{G}_u, \hat{G}_v$  are unbiased estimates of  $G_u(\theta), G_v(\theta)$  and independent of i, then  $\nabla_{\theta} \hat{g}_i(\theta, \hat{G}_u, \hat{G}_v)$  is an unbiased estimate of  $\nabla g(\theta)$ .

*Proof.* Starting from the expression (7) of  $g(\theta) = \langle G_u(\theta), G_v(\theta) \rangle$ , and applying the chain rule, we have

$$\nabla g(\theta) = \nabla \langle G_u(\theta), G_v(\theta) \rangle$$
  
=  $J_u(\theta)[G_v(\theta)] + J_v(\theta)[G_u(\theta)],$  (16)

where  $J_u(\theta)$  denotes the Jacobian of  $G_u(\theta)$ , an order-three tensor given by

$$J_u(\theta)_{l,i,j} = \frac{\partial G_u(\theta)_{i,j}}{\partial \theta_l}, \qquad l \in \{1,\dots,d\}, i,j \in \{1,\dots,n\},$$

and  $J_u(\theta)[G_v(\theta)]$  denotes the vector  $[\sum_{i,j} J_u(\theta)_{l,i,j} G_v(\theta)_{i,j}]_{l \in \{1,\dots,d\}}$ .

Observing that  $\hat{g}_i(\theta, \hat{G}_u, \hat{G}_v) = \left\langle \hat{G}_u, u_i(\theta) \otimes u_i(\theta) \right\rangle + \left\langle \hat{G}_v, v_i(\theta) \otimes v_i(\theta) \right\rangle$ , and applying the chain rule, we have

$$\nabla_{\theta} \hat{g}_i(\theta, \hat{G}_u, \hat{G}_v) = J_{u,i}(\theta)[\hat{G}_v] + J_{v,i}(\theta)[\hat{G}_u], \tag{17}$$

where  $J_{u,i}(\theta)$  is the Jacobian of  $u_i(\theta) \otimes u_i(\theta)$ , and

$$\underset{i \sim \text{Uniform}}{\mathbb{E}} [J_{u,i}(\theta)] = \frac{1}{n} \sum_{i=1}^{n} J_{u,i}(\theta) = J_u(\theta),$$

an similarly for  $J_{v,i}$ . We conclude by taking expectations in (17) and using assumption that  $\hat{G}_u, \hat{G}_v$  are independent of i.

**Proposition 2.** Suppose  $\beta = \frac{1}{n}$  in (9). Then for all t,  $\hat{G}_{u}^{(t)}$ ,  $\hat{G}_{v}^{(t)}$  remain in  $\mathcal{S}_{+}^{k}$ .

*Proof.* From (9) and the definition of  $\hat{S}_u^{(t)}$ , we have,

$$\hat{G}_{u}^{(t)} = \frac{1}{n} \sum_{i \neq i} \hat{u}_{j}^{(t)} \otimes \hat{u}_{j}^{(t)} + \frac{1}{n} u_{i}(\theta^{(t)}) \otimes u_{i}(\theta^{(t)}),$$

which is a sum of matrices in the PSD cone  $\mathcal{S}_{+}^{k}$ .

**Proposition 3.** Suppose  $\beta = 1$  in (9). Then for all t,  $\hat{G}_u^{(t)}$  is an unbiased estimate of  $G_u(\theta^{(t)})$ , and similarly for  $\hat{G}_v^{(t)}$ .

*Proof.* Denoting by  $(\mathcal{F}_t)_{t\geq 0}$  the filtration generated by the sequence  $(\theta^{(t)})_{t\geq 0}$ , and taking conditional expectations in (9), we have

$$\mathbb{E}[\hat{G}_{u}^{(t)}|\mathcal{F}_{t}] = \hat{S}_{u}^{(t)} + \underset{i \sim \text{Uniform}}{\mathbb{E}} [u_{i}(\theta^{(t)}) \otimes u_{i}(\theta^{(t)}) - \hat{u}_{i}^{(t)} \otimes \hat{u}_{i}^{(t)}|\mathcal{F}_{t}]$$

$$= \hat{S}_{u}^{(t)} + \frac{1}{n} \sum_{i=1}^{n} [u_{i}(\theta^{(t)}) \otimes u_{i}(\theta^{(t)}) - \hat{u}_{i} \otimes \hat{u}_{i}]$$

$$= \frac{1}{n} \sum_{i=1}^{n} u_{i}(\theta^{(t)}) \otimes u_{i}(\theta^{(t)}) = G_{u}(\theta^{(t)}).$$

**Proposition 4.**  $(\theta, \hat{G}_u, \hat{G}_v) \in \mathbb{R}^d \times \mathcal{S}_+^k \times \mathcal{S}_+^k$  is a first-order stationary point for (10) if and only if  $\theta$  is a first-order stationary point for problem (2) and  $\hat{G}_u = G_u(\theta), \hat{G}_v = G_v(\theta)$ .

*Proof.*  $(\theta, \hat{G}_u, \hat{G}_v) \in \mathbb{R}^d \times \mathcal{S}_+^k \times \mathcal{S}_+^k$  is a first-order stationary point of the game if and only if

$$\nabla f(\theta) + \lambda (J_u(\theta)[\hat{G}_v] + J_v(\theta)[\hat{G}_u]) = 0$$
(18)

$$\left\langle \hat{G}_u - G_u(\theta), G' - \hat{G}_u \right\rangle \ge 0, \quad \forall G' \in \mathcal{S}_+^k$$
 (19)

$$\left\langle \hat{G}_v - G_v(\theta), G' - \hat{G}_v \right\rangle \ge 0, \quad \forall G' \in \mathcal{S}_+^k$$
 (20)

The second and third conditions simply states that  $\nabla_{\hat{G}_u} L_2^{\theta}(\hat{G}_u, \hat{G}_v)$  and  $\nabla_{\hat{G}_v} L_2^{\theta}(\hat{G}_u, \hat{G}_v)$  define supporting hyperplanes of  $\mathcal{S}_+^k$  at  $\hat{G}_u, \hat{G}_v$ , respectively.

Since  $G_u(\theta) \in \mathcal{S}_+^k$ , condition (19) is equivalent to  $\hat{G}_u = G_u(\theta)$  (and similarly, (20) is equivalent to  $\hat{G}_v = G_v(\theta)$ ). Using the expression (16) of  $\nabla g$ , we get that (18-20) is equivalent to  $\nabla f(\theta) + \lambda \nabla g(\theta) = 0$ .

**Proposition 5.** Let  $\bar{G}_u^{(t)} = \sum_{\tau=1}^t \alpha(1-\alpha)^{t-\tau} G_u(\theta^{(\tau)})$ . Suppose that there exist  $\sigma, \delta > 0$  such that for all t,  $\mathbb{E}_{i \sim Uniform(n)} \|u_i(\theta^{(t)}) \otimes u_i(\theta^{(t)}) - G_u(\theta^{(t)})\|_F^2 \leq \sigma^2$  and  $\|G_u(\theta^{(t+1)}) - G_u(\theta^{(t)})\|_F \leq \delta$ . Then  $\forall t$ ,

$$\mathbb{E} \|\hat{G}_{u}^{(t)} - \bar{G}_{u}^{(t)}\|_{F}^{2} \le \sigma^{2} \frac{\alpha}{2 - \alpha}$$
(21)

$$\|\bar{G}_u^{(t)} - G_u^{(t)}\|_F \le \delta(1/\alpha - 1) + (1 - \alpha)^t \|G_u^{(t)}\|_F.$$
(22)

*Proof.* We start by proving the first bound (21). As stated in Section 3.2, we have, by induction on t,  $\hat{G}_{u}^{(t)} = \sum_{\tau=1}^{t} a_{t-\tau} u_{i_{\tau}}(\theta^{(t)}) \otimes u_{i_{\tau}}(\theta^{(t)})$ , where  $a_{\tau} = \alpha (1-\alpha)^{\tau}$ . And by definition of  $\bar{G}^{(t)}$ , we have  $\bar{G}_{u}^{(t)} = \sum_{\tau=1}^{t} a_{t-\tau} G_{u}(\theta^{(\tau)})$ . Thus,

$$\hat{G}_{u}^{(t)} - \bar{G}_{u}^{(t)} = \sum_{\tau=1}^{t} a_{t-\tau} \Delta_{u}^{(\tau)}$$

where  $\Delta_u^{(\tau)} = u_{i_{\tau}}(\theta^{(\tau)}) \otimes u_{i_{\tau}}(\theta^{(\tau)}) - G_u(\theta^{(\tau)})$  are zero-mean random variables. Thus, taking the second moment, and using the first assumption (which simply states that the variance of  $\Delta_u^{(\tau)}$  is bounded by  $\sigma^2$ ), we have

$$\mathbb{E} \|\hat{G}_{u}^{(t)} - \bar{G}_{u}^{(t)}\|_{F}^{2} = \mathbb{E} \left\| \sum_{\tau=1}^{t} a_{t-\tau} \Delta_{u}^{(\tau)} \right\|_{F}^{2} = \sum_{\tau=1}^{t} a_{t-\tau}^{2} \mathbb{E} \|\Delta_{u}^{(\tau)}\|_{F}^{2}$$

$$\leq \sigma^{2} \alpha^{2} \sum_{\tau=0}^{t-1} (1-\alpha)^{2\tau} = \sigma^{2} \alpha^{2} \frac{1-(1-\alpha)^{2t}}{1-(1-\alpha)^{2}}$$

$$\leq \sigma^{2} \frac{\alpha}{2-\alpha},$$

which proves the first inequality (21).

To prove the second inequality, we start from the definition of  $\bar{G}_u^{(t)}$ :

$$\|\bar{G}_{u}^{(t)} - G_{u}^{(t)}\|_{F} = \|\sum_{\tau=1}^{t} a_{t-\tau} (G_{u}^{(\tau)} - G_{u}^{(t)}) - (1-\alpha)^{t} G_{u}^{(t)}\|_{F}$$

$$\leq \sum_{\tau=1}^{t} a_{t-\tau} \|G_{u}^{(\tau)} - G_{u}^{(t)}\|_{F} + (1-\alpha)^{t} \|G_{u}^{(t)}\|_{F}, \tag{23}$$

where the first equality uses that fact that  $\sum_{\tau=1}^{t} a_{t-\tau} = 1 - (1-\alpha)^{t}$ . Focusing on the first term, and bounding  $\|G_{u}^{(\tau)} - G_{u}^{(t)}\|_{F} \leq (t-\tau)\delta$  by the triangle inequality, we get

$$\sum_{\tau=1}^{t} a_{t-\tau} \|G_u^{(\tau)} - G_u^{(t)}\|_F \le \delta \sum_{\tau=1}^{t} a_{t-\tau} (t-\tau) = \delta \alpha \sum_{\tau=0}^{t-1} \tau (1-\alpha)^{\tau}$$

$$= \delta \alpha (1-\alpha) \frac{d}{d\alpha} \left[ -\sum_{\tau=0}^{t-1} (1-\alpha)^{\tau} \right]$$

$$= \delta \alpha (1-\alpha) \frac{d}{d\alpha} \left[ -\frac{1-(1-\alpha)^t}{\alpha} \right]$$

$$\le \delta \alpha (1-\alpha) \frac{1}{\alpha^2}.$$
(24)

Combining (23) and (24), we get the desired inequality (22).

## B Interpretation of the gravity term

In this section, we briefly discuss different interpretations of the gravity term. Starting from the expression (5) of  $g(\theta)$  and the definition (4) of the Gram matrices, we have

$$g(\theta) = \langle G_u(\theta), G_v(\theta) \rangle = \left\langle \frac{1}{n} \sum_{i=1}^n u_i(\theta) \otimes u_i(\theta), G_v(\theta) \right\rangle = \frac{1}{n} \sum_{i=1}^n \left\langle u_i(\theta), G_v(\theta) u_i(\theta) \right\rangle, \quad (25)$$

which is a quadratic form in the left embeddings  $u_i$  (and similarly for  $v_j$ , by symmetry). In particular, the partial derivative of the gravity term with respect to an embedding  $u_i$  is

$$\frac{\partial g(\theta)}{\partial u_i} = \frac{2}{n} G_v(\theta) u_i(\theta) = \frac{2}{n} \left[ \frac{1}{n} \sum_{j=1}^n v_j(\theta) \otimes v_j(\theta) \right] u_i(\theta).$$

Each term  $(v_j \otimes v_j)u_i = v_j \langle v_j, u_i \rangle$  is simply the projection of  $u_i$  on  $v_j$  (scaled by  $||v_j||^2$ ). Thus the gradient of  $g(\theta)$  with respect to  $u_i$  is an average of scaled projections of  $u_i$  on each of the right embeddings  $v_j$ , and moving in the direction of the negative gradient simply moves  $u_i$  away from regions of the embedding space with a high density of left embeddings. This corresponds to the intuition discussed in the introduction: the purpose of the gravity term  $g(\theta)$  is precisely to push left and right embeddings away from each other, to avoid placing embeddings of dissimilar items near each other, a phenomenon referred to as folding of the embedding space [Xin et al., 2017].

In order to illustrate this effect of the gravity term on the embeddings, we visualize, in Figure 5, the distribution of the inner product  $\langle u_i(\theta^{(t)}), v_j(\theta^{(t)}) \rangle$ , for random pairs (i,j), and for observed pairs (i=j), and how these distributions change as t increases. The plots are generated for the Wikipedia en model described in Section 4, trained with SOGram  $(\alpha=0.01)$ , with two different values of the gravity coefficient,  $\lambda=10^{-2}$  and  $\lambda=10$ . In both cases, the distribution for observed pairs remains concentrated around values close to 1, as one expects (recall that the target similarity is 1 for observed pairs, i.e. pairs of connected pages in the Wikipedia graph). The distributions for random pairs, however, are very different: with  $\lambda=10$ , the distribution quickly concentrates around a value close to 0, while with  $\lambda=10^{-2}$  the distribution is more flat, and a large proportion of pairs have a high inner-product. This indicates that with a lower  $\lambda$ , the model is more likely to fold, i.e. place embeddings of unrelated items near each other. This is consistent with the validation MAP, reported in Figure 6. With  $\lambda=10^{-2}$ , the validation MAP increases very slowly, and remains two orders of magnitude smaller than the model trained with  $\lambda=10$ . The figure also shows that when the gravity coefficient is too large, the model is over-regularized and the MAP decreases.

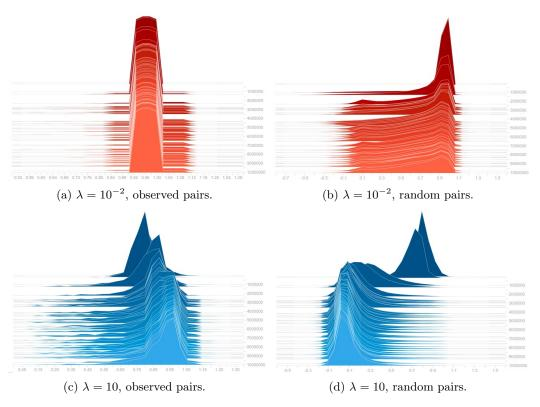


Figure 5: Evolution of the inner product distribution  $\langle u_i(\theta^{(t)}), v_j(\theta^{(t)}) \rangle$  in the Wikipedia en model trained with different gravity coefficients  $\lambda$ , for observed pairs (left) and random pairs (right).

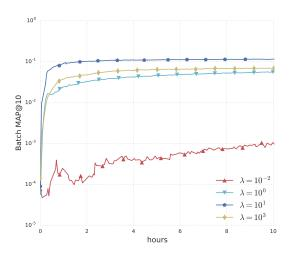


Figure 6: Mean Average Precision of the Wikipedia en model, trained with different values of the gravity coefficient  $\lambda$ .

To conclude this section, we also note that equation (25) gives an intuitive motivation for the algorithms developed in this paper. Since the same quadratic form  $\langle \cdot, G_v(\theta) \cdot \rangle$  applies to all left embeddings  $u_i$ , maintaining an estimate  $\hat{G}_v$  of  $G_v(\theta)$  is much more efficient than estimating individual gradients (if one were to apply variance reduction to the gradients instead of the Gramians).

## C Generalization to low-rank priors

So far, we have assumed a uniform zero prior to simplify the notation. In this section, we relax this assumption. Suppose that the prior is given by a low-rank matrix  $P = QR^{\top}$ , where  $Q, R \in \mathbb{R}^{n \times k_P}$ . In other words, the prior for a given pair (i, j) is given by the dot product of two vectors  $p_{ij} = \langle q_i, r_j \rangle$ . In practice, such a low-rank prior can be obtained, for example, by first training a simple low-rank matrix approximation of the similarity matrix S.

Given this low-rank prior, the penalty term (3) becomes

$$\begin{split} g^P(\theta) &= \frac{1}{n^2} \sum_{i=1}^n \sum_{j=1}^n [U_\theta V_\theta^\top - Q R^\top]_{ij}^2 \\ &= \frac{1}{n^2} \left\langle U_\theta V_\theta^\top - Q R^\top, U_\theta V_\theta^\top - Q R^\top \right\rangle \\ &= \frac{1}{n^2} \left[ \left\langle U_\theta^\top U_\theta, V_\theta^\top V_\theta \right\rangle - 2 \left\langle U_\theta^\top Q, V_\theta^\top R \right\rangle + c \right], \end{split}$$

where  $c = \langle Q^{\top}Q, R^{\top}R \rangle$  is a constant that does not depend on  $\theta$ . Here, we used a superscript P in  $g^P$  to disambiguate the zero-prior case.

Now, if we define weighted embedding matrices

$$\begin{cases} H_u(\theta) \coloneqq \frac{1}{n} U_{\theta} Q = \frac{1}{n} \sum_{i=1}^n u_i(\theta) \otimes q_i \\ H_v(\theta) \coloneqq \frac{1}{n} V_{\theta} R = \frac{1}{n} \sum_{i=1}^n v_i(\theta) \otimes r_i, \end{cases}$$

the penalty term becomes

$$g^{P}(\theta) = \langle G_{u}(\theta), G_{v}(\theta) \rangle - 2 \langle H_{u}(\theta), H_{v}(\theta) \rangle + c.$$

Finally, if we maintain estimates  $\hat{H}_u$ ,  $\hat{H}_v$  of  $H_u(\theta)$ ,  $H_v(\theta)$ , respectively (using the methods proposed in Section 3), we can approximate  $\nabla g^P(\theta)$  by the gradient of

$$\hat{g}_{i}^{P}(\theta, \hat{G}_{u}, \hat{G}_{v}, \hat{H}_{u}, \hat{H}_{v}) \coloneqq \left\langle u_{i}(\theta), \hat{G}_{v}u_{i}(\theta) \right\rangle + \left\langle v_{i}(\theta), \hat{G}_{u}v_{i}(\theta) \right\rangle - 2\left\langle u_{i}(\theta), \hat{H}_{v}q_{i} \right\rangle - 2\left\langle v_{i}(\theta), \hat{H}_{u}r_{i} \right\rangle.$$
(26)

Proposition 1 and Algorithms 1 and 2 can be generalized to the low-rank prior case by adding updates for  $\hat{H}_u$ ,  $\hat{H}_v$ , and by using expression (26) of  $\hat{g}_i^P$  when computing the gradient estimate.

**Proposition 6.** If i is drawn uniformly in  $\{1, ..., n\}$ , and  $\hat{G}_u$ ,  $\hat{G}_v$ ,  $\hat{H}_u$ ,  $\hat{H}_v$  are unbiased estimates of  $G_u(\theta)$ ,  $G_v(\theta)$ ,  $H_u(\theta)$ ,  $H_v(\theta)$ , respectively, then  $\nabla_{\theta} \hat{g}_i^P(\theta, \hat{G}_u, \hat{G}_v, \hat{H}_u, \hat{H}_v)$  is an unbiased estimate of  $\nabla g^P(\theta)$ .

*Proof.* Similar to the proof of Proposition 1.

The generalized versions of SOGram and SAGram are stated below, where we highlight the differences compared to the zero-prior versions.

## Algorithm 3 SAGram (Stochastic Average Gramian) with low-rank prior

```
1: Input: Training data \{(x_i, y_i, s_i)\}_{i \in \{1, \dots, n\}}, low-rank priors \{q_i, r_i\}_{i \in \{1, \dots, n\}}
  2: Initialization phase
              draw \theta randomly

\hat{u}_i \leftarrow u_i(\theta), \ \hat{v}_i \leftarrow v_i(\theta) \quad \forall i \in \{1, \dots, n\} 

\hat{S}_u \leftarrow \frac{1}{n} \sum_{i=1}^n \hat{u}_i \otimes \hat{u}_i, \ \hat{S}_v \leftarrow \frac{1}{n} \sum_{i=1}^n \hat{v}_i \otimes \hat{v}_i 

\hat{T}_u \leftarrow \frac{1}{n} \sum_{i=1}^n \hat{u}_i \otimes q_i, \ \hat{T}_v \leftarrow \frac{1}{n} \sum_{i=1}^n \hat{v}_i \otimes r_i

  7: repeat
              Update Gramian estimates (i \sim \text{Uniform}(n))
  8:
                    \hat{G}_u \leftarrow \hat{S}_u + \beta[u_i(\theta) \otimes u_i(\theta) - \hat{u}_i \otimes \hat{u}_i], \quad \hat{G}_v \leftarrow \hat{S}_v + \beta[v_i(\theta) \otimes v_i(\theta) - \hat{v}_i \otimes \hat{v}_i]
  9:
              Update weighted embedding estimates
10:
                    \hat{H}_u \leftarrow \hat{T}_u + \lambda [(u_i(\theta) - \hat{u}_i) \otimes q_i]
11:
                    \hat{H}_v \leftarrow \hat{T}_v + \lambda [(v_i(\theta) - \hat{v}_i) \otimes r_i]
12:
              Update model parameters then update caches (i \sim \text{Uniform}(n))
13:
                    \theta \leftarrow \theta - \eta \nabla_{\theta} [f_i(\theta) + \lambda \hat{g}^P(\theta, \hat{G}_u, \hat{G}_v, \hat{H}_u, \hat{H}_v)]
14:
                    \hat{S}_u \leftarrow \hat{S}_u + \frac{1}{n} [u_i(\theta) \otimes u_i(\theta) - \hat{u}_i \otimes \hat{u}_i], \quad \hat{S}_v \leftarrow \hat{S}_v + \frac{1}{n} [v_i(\theta) \otimes v_i(\theta) - \hat{v}_i \otimes \hat{v}_i]
15:
                    \hat{T}_u \leftarrow \hat{T}_u + \frac{1}{n} [(u_i(\theta) - \hat{u}_i) \otimes q_i], \quad \hat{T}_v \leftarrow \hat{T}_v + \frac{1}{n} [(v_i(\theta) - \hat{v}_i) \otimes r_i]
\hat{u}_i \leftarrow u_i(\theta), \ \hat{v}_i \leftarrow v_i(\theta)
16:
17:
18: until stopping criterion
```

## Algorithm 4 SOGram (Stochastic Online Gramian) with low-rank prior

```
1: Input: Training data \{(x_i, y_i, s_i)\}_{i \in \{1, \dots, n\}}, low-rank priors \{q_i, r_i\}_{i \in \{1, \dots, n\}}
 2: Initialization phase
          draw \theta randomly
 3:
          \hat{G}_u, \hat{G}_v \leftarrow 0^{k \times k}
 4:
 5: repeat
          Update Gramian estimates (i \sim \text{Uniform}(n))
 6:
              \hat{G}_u \leftarrow (1 - \alpha)\hat{G}_u + \alpha u_i(\theta) \otimes u_i(\theta), \quad \hat{G}_v \leftarrow (1 - \alpha)\hat{G}_v + \alpha v_i(\theta) \otimes v_i(\theta)
 7:
          Update weighted embedding estimates
 8:
              \hat{H}_u \leftarrow (1 - \alpha)\hat{H}_u + \alpha u_i(\theta) \otimes q_i, \quad \hat{H}_v \leftarrow (1 - \alpha)\hat{H}_v + \alpha v_i(\theta) \otimes r_i
 9:
          Update model parameters (i \sim \text{Uniform}(n))
10:
              \theta \leftarrow \theta - \eta \nabla_{\theta} [f_i(\theta) + \lambda \hat{g}^P(\theta, \hat{G}_u, \hat{G}_v, \hat{H}_u, \hat{H}_v)]
12: until stopping criterion
```

## D Further experiments on quality of Gramian estimates

In addition to the experiment on Wikipedia simple, reported in Section 4, we also evaluated the quality of the Gramian esimates on Wikipedia en. Due to the large number of embeddings, computing the exact Gramians is no longer feasible, so we approximate it using a large sample of 1M embeddings. The results are reported in Figure 7, which shows the normalized Frobenius distance between the Gramian estimates  $\hat{G}_u$  and (the large sample approximation of) the true Gramian  $G_u$ . The results are similar to the experiment on simple: with a lower  $\alpha$ , the estimation error is initially high, but decays to a lower value as training progresses, which can be explained by the bias-variance tradeoff discussed in Proposition 5.

The tradeoff is affected by the trajectory of the true Gramians: smaller changes in the Gramians (captured by the parameter  $\delta$  in Proposition 5) induce a smaller bias. In particular, changing the learning rate  $\eta$  of the main algorithm can affect the performance of the Gramian estimates by affecting the rate of change of the true Gramians. To investigae this effect, we ran the same experiment with two different learning rates,  $\eta = 0.01$  as in Section 4, and a lower learning rate  $\eta = 0.002$ . The errors converge to similar values in both cases, but the error decay occurs much faster with smaller  $\eta$ , which is consistent with our analysis.

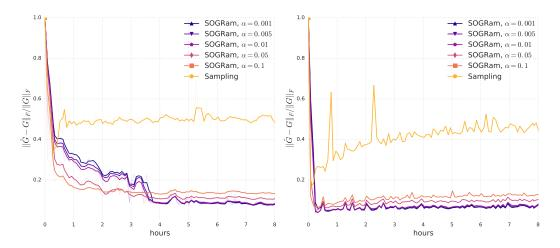


Figure 7: Gramian estimation error on en, for SOGram with different values of  $\alpha$ , and different learning rates. The left and right figures correspond respectively to  $\eta = 0.01$  and  $\eta = 0.002$ .

# E Experiment on MovieLens data

In this section, we report experiments on a regression task on MovieLens.

**Dataset** The MovieLens dataset consists of movie ratings given by a set of users. In our notation, the left features x represent a user, the right features y represent an item, and the target similarity is the rating of movie y by user x. The data is partitioned into a training and a validation set using a (80%-20%) split. Table 3 gives a basic description of the data size. Note that it is comparable to the simple dataset in the Wikipedia experiments.

Dataset	# users	# movies	# ratings
MovieLens	72K	10K	10M

Table 3: Corpus size of the MovieLens dataset.

**Model** We train a two-tower neural network model, as described in Figure 1, where each tower consists of an input layer, a hidden layer, and output embedding dimension k=35. The left tower takes as input a one-hot encoding of a unique user id, and the right tower takes as input one-hot encodings of a unique movie id, the release year of the movie, and a bag-of-words representation of the genres of the movie. These input embeddings are concatenated and used as input to the right tower.

**Methods** The model is trained using SOGram with different values of  $\alpha$ , and sampling as a baseline. We use a learning rate  $\eta = 0.05$ , and gravity coefficient  $\lambda = 1$ . We measure mean average precision on the training set and validation set, following the same procedure described in Section 4. The results are given in Figure 8.

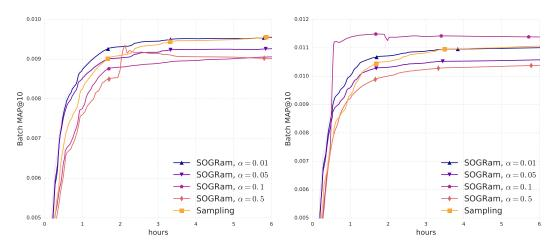


Figure 8: Mean average precision at 10 on the training set (left) and the validation set (right), for different methods, on the MovieLens dataset.

Results The results are similar to those reported on the Wikipedia simple dataset, which is comparable in corpus size and number of observations to MovieLens. The best validation mean average precision is achieved by SOGram with  $\alpha=0.1$  (for an improvement of 2.9% compared to the sampling baseline), despite its poor performance on the training set, which indicates that better estimation of the gravity term  $g(\theta)$  induces better regularization. The impact on training speed is also remarkable in this case, SOGram with  $\alpha=0.1$  achieves a better validation performance in under 1 hour of training than the sampling baseline in 6 hours.