#### DISCOVERY OF EXTENDED MAIN SEQUENCE TURN OFFS IN GALACTIC OPEN CLUSTERS

A. F. MARINO,<sup>1</sup> A. P. MILONE,<sup>2</sup> L. CASAGRANDE,<sup>1</sup> N. PRZYBILLA,<sup>3</sup> L. BALAGUER-NÚÑEZ,<sup>4,5</sup> M. DI CRISCIENZO,<sup>6</sup> A. SERENELLI,<sup>5,7</sup> AND F. VILARDELL<sup>5</sup>

<sup>1</sup>Research School of Astronomy & Astrophysics, Australian National University, Canberra, ACT 2611, Australia

<sup>2</sup>Dipartimento di Fisica e Astronomia "Galileo Galilei" - Univ. di Padova, Vicolo dell'Osservatorio 3, Padova, IT-35122

<sup>3</sup>Institut für Astro- und Teilchenphysik, Universität Innsbruck, Technikerstrasse 25, 6020, Innsbruck, Austria

<sup>4</sup>Departament de Fisica Quantica i Astrofísica (Facultat de Fisica), Universitat de Barcelona, Marti i Franques 1, 08028, Barcelona, Spain

<sup>5</sup>Institut d'Estudis Espacials de Catalunya (IEEC), C/Gran Capita, 2-4, E-08034, Barcelona, Spain

<sup>6</sup>INAF - Osservatorio Astronomico di Roma, Monte Porzio, Italy

<sup>7</sup>Institute of Space Sciences (ICE, CSIC) Campus UAB, Carrer de Can Magrans, s/n, E-08193, Barcelona, Spain

(Accepted 06/08/2018)

# ABSTRACT

By far, the color-magnitude diagrams (CMDs) of Galactic open clusters have been considered prototypes of single stellar populations. By using photometry in ultraviolet and optical bands we discovered that the nearby young cluster NGC 6705 (M11) exhibits an extended main-sequence turn off (eMSTO) and a broadened main-sequence (MS). This is the first evidence of multiple stellar populations in a Galactic open cluster. By using high-resolution VLT spectra we provide direct evidence that the multiple sequences along the CMD correspond to stellar populations with different rotation rates. Specifically, the blue MS is formed of slow-rotating stars, while red-MS stars are fast rotators. Moreover, we exploit photometry from Gaia DR2 to show that three Galactic open clusters, namely NGC 2099, NGC 2360, and NGC 2818, exhibit the eMSTO, thus suggesting that it is a common feature among these objects.

Our previous work on the Large Magellanic Cloud star cluster NGC 1818 shows that slowly and rapidly-rotating stars populate the blue and red MS observed in its CMD. The similarities between M11 and the young clusters of the Magellanic Clouds suggest that rotation is responsible for the appearance of multiple populations in the CMDs of both Milky Way open clusters and Magellanic Clouds young clusters.

Keywords: open clusters: individual (NGC 6705) – Hertzsprung-Russell diagram

#### 1. INTRODUCTION

The Galactic open clusters are considered proto-types of simple stellar populations. This assumption was supported by color-magnitude diagrams (CMDs) often well reproduced by single isochrones (e.g. Kalirai et al. 2003; Bedin et al. 2010). In contrast, the CMDs of young and intermediate-age star clusters in both Magellanic Clouds (MCs) are not consistent with single isochrones. Nearly all these clusters with ages between  $\sim$ 700 Myrs and  $\sim$ 2 Gyrs exhibit extended main sequence turn off (eMSTO, e.g. Mackey & Broby Nielsen 2007; Milone et al. 2009; Goudfrooij et al. 2011, 2014); and clusters younger than  $\sim$ 700 Myrs show both split main sequence (MS) and eMSTO (e.g. Milone et al. 2013, 2015, 2018; Correnti et al. 2015, 2017; Bastian et al. 2017; Li et al. 2017).

Stellar rotation plays a major role in the split MS and the eMSTO. The comparison between the observed CMDs of young MCs clusters and isochrones indicates that the blue MS (bMS) is consistent with a population of non-rotating or slow-rotating stars, while red-MS (rMS) stars rotate close to the critical value. According to this scenario, the fainter

part of the MSTO is mainly populated by fast rotators, while the upper MSTO should host slow rotators (e.g. D'Antona et al. 2015). This scenario is confirmed by the large fraction of Be stars in young MCs clusters (e.g. Keller et al. 2000; Bastian et al. 2017), mostly populating the rMS and the faint MSTO (Milone et al. 2018). Spectroscopic analysis of the Large Magellanic Cloud (LMC) cluster NGC 1866 has provided direct evidence that its eMSTO hosts stars with different rotations, and that the faint MSTO is mostly populated by fast rotators (Dupree et al. 2017). High-resolution spectra have shown that the split MS of the LMC cluster NGC 1818 hosts a bMS made of slow rotators, and a rMS of stars with high rotation (Marino et al. 2018).

Stellar rotation is a common phenomenon that affects many aspects of stellar evolution, in particular for stars with  $\mathcal{M} > 1.5$ -1.7  $\mathcal{M}_{\odot}$  (Meynet & Maeder 2000, and references therein). Stars with rotation rates from slow to nearly critical have been indeed reported both in field and open cluster stars (e.g. Huang et al. 2010), and the possible role of stellar rotation in causing color spreads in some open clusters was suggested by Brandt et al. (2015a, 2015b).

We combine Strömgren photometry and spectra of the Galactic open cluster NGC 6705 (M 11) to investigate its MSTO and upper MS. As estimated by Cantat-Gaudin et al. (2014), the age of this cluster ranges from 250 to 320 Myr, and its mass is between 3700 and 11000  $\mathcal{M}_{\odot}$ . We further exploit photometry, proper motions and parallaxes from Gaia data release 2 (DR2, Gaia collaboration et al. 2018) to search for multiple populations in Galactic open clusters NGC 2099, NGC 2360, and NGC 2818.

#### 2. DATA AND ANALYSIS

To search for multiple sequences along the CMD of M 11 we used images collected with the Isaac Newton Telescope (INT) through the uvy filters as part of the Strömgren survey for asteroseismology and Galactic archaeology (Casagrande et al. 2014). Specifically, we used  $10s+2\times20s+2\times50s+2\times120s u$  band,  $5s+2\times10s+2\times40s+2\times120s v$  band, and  $3\times3s+2\times5s+2\times50s y$  band images; stellar photometry and proper motions are from Gaia DR2.

The photometry and astrometry of the INT images was carried out using kitchensync (Anderson et al. 2008) modified for INT images. For each exposure we derived a grid of  $3\times3$  empirical PSFs by using the available isolated, bright, and non-saturated stars. We accounted for the spatial variation of the PSF by assuming that each star of each image is associated to a bi-linear weighted interpolation of the four nearest PSFs (Anderson & King 2000).

The fluxes of bright and faint stars have been derived by using distinct procedures. Bright stars have been measured in each exposure independently by using the best PSF model, and then averaged together. To derive fluxes and positions of faint stars, poorly constrained in the single exposures, we fitted all the pixels of all the exposures simultaneously (see Anderson et al. 2008). The photometry has been calibrated as in Casagrande et al. (2014, see their Sec. 2).

Cluster members have been selected by using proper motions and parallaxes from Gaia DR2 (see Sec. 3). The photometry of the cluster members has been corrected for differential reddening as in Milone et al. (2012).

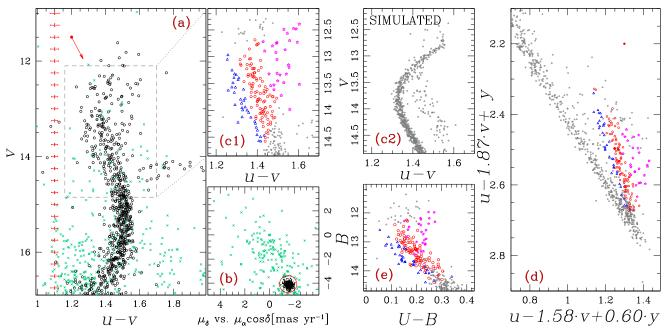
The spectroscopic data consist of FLAMES/GIRAFFE data (Pasquini et al. 2002), with setup H665 ( $R \sim \lambda/\Delta\lambda \sim 17000$ ), collected under the Gaia-ESO Survey (Gilmore et al. 2012) and publicly available on the ESO archive<sup>1</sup>. From the available sample of stars observed in M 11, we have selected those in the magnitude range  $12.0 \leq v \leq 14.5$ , which is the interval where the spread MS and MSTO is observed (see Sec. 3). At the H $\alpha$  line wavelength, the typical signal-to-noise of the fully reduced spectra is ~100.

Projected rotational velocities ( $v \sin i$ ) were determined by fitting the H $\alpha$  core. A grid of hybrid non-local thermodynamic equilibrium (non-LTE) model spectra was computed using the approach discussed by Przybilla & Butler (2004a,b) based on ATLAS9 model atmospheres (Kurucz 1993). Non-LTE level populations were calculated using DETAIL and synthetic spectra using SURFACE (Giddings 1981; Butler & Giddings 1985, both updated by K. Butler). The grid covers effective temperatures T<sub>eff</sub> from 6400 K to 8800 K (step width of 200 K), with surface gravity fixed to log g=4.0, which is the typical value found in the Gaia-ESO survey for these stars. The consideration of non-LTE effects, yielding a pronounced strengthening of the H $\alpha$  Doppler core, is important for avoiding a systematic bias of the  $v \sin i$  in particular for slower rotators. The model spectra were convolved with a Gaussian profile to account for instrumental broadening and a rotational profile  $v \sin i$  from 0 to 300 km s<sup>-1</sup> (step width of 20 km s<sup>-1</sup>).

We employed a  $\chi^2$  minimisation of each observed spectrum around the H $\alpha$  line to simultaneously infer T<sub>eff</sub>, primarily affecting the wings, and  $v \sin i$ , which has a major impact on the core. The inferred  $v \sin i$  values are listed in Table 1.

The choice of atmospheric parameters has little impact on the  $v \sin i$  determination. Varying log g by  $\pm 0.5$  dex has negligible effect, while changes in T<sub>eff</sub> by  $\pm 200$  K result in  $v \sin i$  variations of  $\mp 20$  km s<sup>-1</sup>. The major contribution

<sup>&</sup>lt;sup>1</sup> http://archive.eso.org/cms.html



**Figure 1.** Panel a:  $v \cdot (u - v)$  CMD corrected for differential reddening of stars in the M 11 field. Cluster members and field stars are plotted with black circles and aqua crosses, respectively. The red arrow indicates the reddening vector. Typical photometric uncertainties are plotted on the left. Panel b: vector-point diagram of proper motions for the stars in the CMD. The red circle separates the bulk of cluster members from field stars. Panel c1: Zoom-in of the CMD around the MSTO. bMS, rMS and eMSTO stars are represented with blue, red, and magenta symbols, respectively. The same colors are used in the other panels. Panel c2: Synthetic  $v \cdot (u - v)$  CMD for one non-rotating population from a Geneva isochrone (Georgy et al. 2013) with age=250 Myr, Z = 0.014,  $(m - M)_0 = 10.85$ , E(B - V) = 0.40. Panel d: Reddening-free diagram for cluster members. Panels e: Differential-reddening corrected  $B \cdot (U - B)$  CMD (photometry by Sung et al. 1999).

to the errors is associated with the continuum placement, which introduces an internal uncertainty of  $\pm 30-40$  km s<sup>-1</sup>. Conservatively, we associate an internal error of  $\pm 40$  km s<sup>-1</sup> to our  $v \sin i$  estimates.

## 3. THE EXTENDED MAIN-SEQUENCE TURN OFF OF M11

The v-(u - v) CMD of stars in the M11 field is plotted in Fig. 1a. The vector-point diagram of proper motions plotted in Fig. 1b reveals that M11 stars are clearly clustered around  $(\mu_{\alpha} \cos\delta; \mu_{\delta}) = (\sim -1.57; -4.12)$  mas yr<sup>-1</sup>, while the proper motions of field stars exhibit a broadened distribution. As a further membership criterium, we estimated the median parallax of the proper-motion selected stars ( $< \omega > = 0.42$  mas) and considered as members of M11 only stars with parallaxes within 0.17 mas (corresponding to three times the dispersion) from the median value. We verified that the selected sample of cluster members matches the M11 stars selected by Cantat-Gaudin et al. (2018).

The CMD of cluster members reveals that M 11 hosts an eMSTO and a broadened, possibly split, upper MS, in close analogy with MC clusters at similar ages. The color and magnitude broadening of the eMSTO and of the upper MS are significantly larger than those expected by observational errors. The presence of these features is confirmed by the synthetic v vs. (u - v) CMD (Fig. 1c2) corresponding to one single non-rotating population, which does not show any evidence of neither eMSTO nor spread MS. The MS region with v > 14.5 is consistent with a single stellar sequence.

To further demonstrate that the eMSTO and the broadened MS are not artifacts due to residual differential reddening we selected three groups of bMS stars, rMS stars, and eMSTO stars by hand in the v vs. u-v CMD plotted in Fig. 1c1. In Fig. 1d we plotted the magnitude combination  $u - 1.87 \cdot v + y$  against  $u - 1.58 \cdot v + 0.60 \cdot y$  for cluster members. This diagram is reddening-free by assuming for the M 11 field of view the absorption coefficients by Schlegel et al. (1998). If the eMSTO and broadened MS are due to residual differential reddening, we would expect that the three stellar groups exhibit random values of the reddening-free quantities  $u - 1.87 \cdot v + y$  and  $u - 1.58 \cdot v + 0.60 \cdot y$ . The fact that the three groups of bMS, rMS, and eMSTO stars are clearly separated in the reddening-free diagram demonstrates that eMSTO and broadened MS are intrinsic features of M 11. Panels (e) shows the B vs. (U - B) CMD from Sung et al. (1999) corrected for differential reddening. The selected bMS, rMS, and eMSTO stars populate distinct regions of this diagram thus corroborating the presence of multiple stellar populations in M 11.

#### A.F. MARINO, ET AL.

## 4. ROTATION

The position of our spectroscopically analyzed stars on the v-(u-v) CMD is shown in the left-upper panel of Fig. 2. They are distributed along the eMSTO and the broadened MS of M11, discussed in Sec. 3. The side-bar shows the color scale indicative of the inferred  $v \sin i$ . Stars exhibiting a H $\alpha$  emission core have been clearly indicated. Our projected rotational velocities results suggest that  $v \sin i$  values span a large range, from a few tens to more than 250 km s<sup>-1</sup>, and that stars with slower rotation are distributed on the bluer side of the CMD.

For comparison reasons, the synthetic CMD of Fig. 1c2 for a no-rotating stellar population has been reproduced in the left-bottom panel of Fig. 2. To this no-rotating population we have added a synthetic coeval rapidly-rotating population, with  $\omega=0.9\omega_{crit}$  (Georgy et al. 2013). If a rotation regime close to the critical velocity can account for a spread in the MSTO, the split MS can only be reproduced by two stellar populations with intrinsic different stellar rotation rates.

The right panels of Fig. 2 illustrate some examples of our spectral fitting. Specifically, upper and middle panels show two bMS and rMS stars, respectively, chosen to have similar luminosities. The best-fit synthetic spectra are super-imposed to each spectrum. The lower panels display the spectra of two H $\alpha$ -emission stars in our sample, for which we could not infer any  $v \sin i$ . A visual inspection of these spectra immediately suggests a different  $v \sin i$  for the bMS and rMS stars, having similar luminosity, but different color. The spectral profiles of the two rMS stars are significantly broader than those of the bMS ones.

Figure 3 is a closer look at MS. The location on the CMD of the MS stars with available spectroscopy is displayed for stars with  $v \gtrsim 13$ . Our targets are clearly distributed on the split MS of M11, and the association with the bMS and rMS is straightforward (right-upper panel).

The  $v \sin i$  histogram distributions, shown in the lower-left panel, illustrate the quite wide range for both the bMS and rMS. Blue-MS stars do not show any value  $\gtrsim 150 \text{ km s}^{-1}$ . As  $v \sin i$  values are lower limits to the real stellar rotation, depending on the inclination, more likely, a fast-rotating star has a higher  $v \sin i$  than a slow rotator. Although a certain degree of overlap in  $v \sin i$  between bMS and rMS might be expected because of projection effects, we cannot exclude some slower rotators among the rMS.

The left-upper panel of Fig. 3 displays the v magnitude versus  $v \sin i$  for rMS and bMS stars. Clearly, bMS stars are slower rotators, while the rMS hosts stars with higher rotation. In the right panels we analyze the color of the MS stars as a function of  $v \sin i$ . To this aim we have drawn a fiducial line by eye defining the rMS on the  $v \cdot (u - v)$ CMD (upper-right panel). The difference in color between each MS star and the fiducial,  $\Delta_{u-v}$ , does not show any significant trend with  $v \sin i$  (lower-right panel).

The average  $v \sin i$  we obtain for the 12 bMS and the 23 rMS are  $\langle v \sin i \rangle_{\text{bMS}} = 83 \pm 14 \text{ km s}^{-1}$  ( $\sigma = 46 \text{ km s}^{-1}$ ) and  $\langle v \sin i \rangle_{\text{rMS}} = 194 \pm 15 \text{ km s}^{-1}$  ( $\sigma = 68 \text{ km s}^{-1}$ ), respectively, meaning that a difference in the rotation regimes of the two MSs exists. The mean  $v \sin i$  difference is  $\langle \Delta_v \sin i_{\text{rMS}} - v \sin i_{\text{bMS}} \rangle = 111 \pm 21 \text{ km s}^{-1}$ .

# 5. EXTENDED MAIN-SEQUENCE TURN OFF AS A COMMON FEATURE OF OPEN CLUSTERS. THE CASES OF NGC 2099, NGC 2360, AND NGC 2818.

Ultraviolet and optical filters are efficient tools to identify multiple sequences in the CMDs of young clusters. Although in optical filters the split MS and the eMSTO are less prominent than in the ultraviolet, these features can be detected also in purely optical photometric diagrams (e.g. Milone et al. 2013, 2016; Correnti et al. 2015). As an example, in the upper-left panel of Fig. 4, we plot the  $G_{\rm RP}$  vs.  $G_{\rm BP} - G_{\rm RP}$  CMD of M 11 cluster members from Gaia DR2 photometry. The three groups of bMS, rMS and eMSTO stars exhibit different colors, further confirming that the CMD of M 11 is not consistent with a single isochrone, and demonstrating that Gaia photometry is able to detect eMSTOs.

Driven by this result, we started inspecting the Gaia DR2 database to search for multiple populations in open clusters. Our first results are shown in Fig. 4, where we plot the CMDs for three Galactic open clusters, namely NGC 2099, NGC 2360, and NGC 2818. As for M 11, cluster members were selected from Gaia DR2 proper motions and parallaxes, and the CMDs were corrected for differential reddening. Noticeably, these clusters exhibit an eMSTO. The MS is much narrower than the eMSTO and its color spread is generally consistent with observational errors, thus demonstrating that the eMSTO is not due to photometric uncertainties or residual differential reddening.

The analysis of a large sample of MCs clusters with ages of  $\sim 40$  Myr-2.5 Gyr, has demonstrated that eMSTOs are common among these objects, while split MSs are observed in clusters younger than  $\sim 700$  Myr (e.g. Milone et

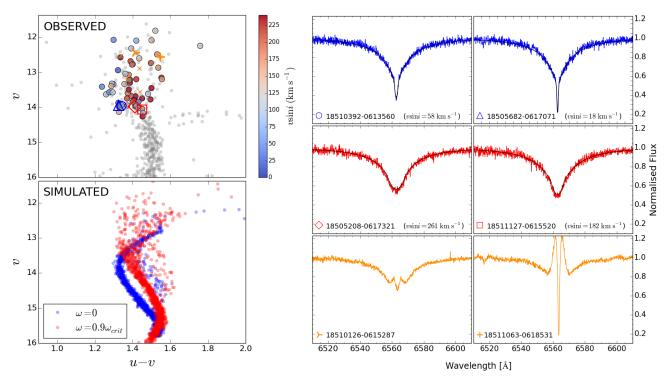


Figure 2. Left-upper panel: observed  $v \cdot (u - v)$  CMD of M 11. Spectroscopically analyzed stars are marked with large circles. The color of each circle is associated with the corresponding value of  $v \sin i$  as indicated by the color-scale on the right. Left-lower panel:  $v \cdot (u - v)$  synthetic CMD corresponding to two coeval populations (age=250 Myr), one with no rotation (blue) and the other with high rotation ( $\omega = 0.9\omega_{crit}$ , red). The expected photometric error has been added to the simulations Right panels: some examples of our spectra. From the upper to lower panels we show two bMS and two rMS at similar magnitude, and two H $\alpha$  core emission stars. For each bMS and rMS spectrum, we super-impose to the observed spectra the best-fitting non-LTE model in black.

al. 2009, 2018), among stars with masses  $\gtrsim 1.6 \mathcal{M}_{\odot}$ . Such mass corresponds to the MS kink associated to the onset of the envelope convection due to the opacity peak of partial H ionization (e.g. D'Antona et al. 2003).

Although a eMSTO is displayed by all the clusters shown in Fig. 4, remarkably a broaden MS is present only in M 11 and NGC 2099. By comparing the CMDs of Fig. 4 with isochrones from Marigo et al. (2017), we find that these two clusters have ages of  $\sim$ 300 Myr  $\sim$ 500 Myr, respectively; NGC 2818 and NGC 2360 are well fitted by  $\sim$ 800 Myr and  $\sim$ 1.1 Gyr isochrones. This fact corroborates the conclusion that the eMSTOs and broaden/split MSs observed in the Milky Way clusters originate from the same physical mechanism responsible for the appearance of similar features in the MCs clusters.

#### 6. CONCLUSIONS

The eMSTO has been first discovered as a common feature in the CMD of the Large and Small MCs clusters younger than  $\sim 2.5$  Gyr (e.g. Mackey & Broby Nielsen 2007; Glatt et al. 2008; Milone et al. 2009, 2018; Goudfrooij et al. 2011, 2014). This finding and the evidence of split MSs in MC clusters younger than  $\sim 800$  Myrs (e.g. Milone et al. 2015; 2018; Correnti et al. 2017; Bastian et al. 2017) has challenged the theories on the formation and evolution of these objects.

The eMSTO has been first interpreted as the signature of an extended star-formation history, with young MC clusters considered as the counterparts of the old GCs with multiple populations (e.g. Conroy et al. 2011; Keller et al. 2011). Alternatively, the eMSTO is due to coeval stellar populations with different rotation (e.g. Bastian & De Mink 2009).

Recent studies have provided strong evidence that rotation plays a major role in shaping the split MS and the eMSTO. Direct evidence that the rMS is populated by fast rotators while the bMS hosts stars with low rotation comes from spectroscopic measurements of MS stars in the LMC cluster NGC 1818 (Marino et al. 2018), while evidence on the connection between the eMSTO and stars with different rotation rates has been provided for NGC 1866 (Dupree et al. 2017).

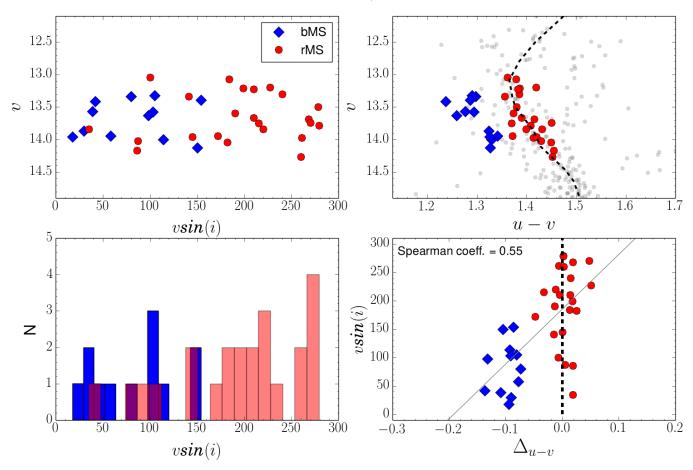


Figure 3. Left:  $v \mod vs. v \sin i$  for MS stars in M11 (upper panel); on the lower panel we show the histogram distribution of  $v \sin i$  for rMS (red) and bMS (blue). Right:  $v \cdot (u - v)$  CMD zoomed on the MS. The black-dashed line is a fiducial for the rMS (upper panel). The lower panel shows  $v \sin i$  as a function of the difference between the (u - v) color of each MS star and the color of the fiducial  $(\Delta_{u-v})$ . The black-dashed line corresponds to  $\Delta_{u-v}=0$ . In all the panels rMS and bMS are represented with red-filled circles, and blue diamonds, respectively.

We have combined uvy Strömgren photometry and Gaia DR2 proper motions and parallaxes to search for multiple populations in the Galactic open cluster M11. The v vs. (u - v) CMD shows an eMSTO and a broadened, possibly split, MS in the magnitude interval  $12.0 \leq v \leq 14.5$ . We have demonstrated that these are intrinsic features of the M11 CMD, in close analogy with what was previously observed in nearly all the young clusters of both MCs. This is the first evidence of a connection between the eMSTO in MCs and in Galactic open clusters.

We have exploited GIRAFFE data to derive projected rotational velocities for a sample of stars in M11. Our analysis shows a clear difference in the mean  $v \sin i$  between bMS and rMS stars, having average values of  $\langle v \sin i \rangle_{\text{bMS}} = 83 \pm 14 \text{ km s}^{-1}$  ( $\sigma = 46 \text{ km s}^{-1}$ ) and  $\langle v \sin i \rangle_{\text{rMS}} = 194 \pm 15 \text{ km s}^{-1}$  ( $\sigma = 68 \text{ km s}^{-1}$ ). A large range in  $v \sin i$  is also present among eMSTO stars, with some of them showing H $\alpha$  emission.

We show that the eMSTO of M11 is visible in the  $G_{\rm RP}$  vs.  $G_{\rm BP} - G_{\rm RP}$  CMD from Gaia DR2 photometry. Driven by this finding, we started to search for multiple populations in Galactic open clusters by using this dataset and found eMSTOs in NGC 2099, NGC 2360, and NGC 2818.

Our results indicate that the eMSTO is not a peculiarity of the extragalactic MC clusters but is a common feature of Galactic open clusters, thus challenging the traditional idea that these objects are the proxy of single isochrone. High-resolution spectroscopy has provided direct evidence that stellar rotation is the major responsible for the split MS and the eMSTO in open clusters, making these objects similar to MCs clusters.

The authors thank the referee for her/his insightful comments. AFM and LC acknowledge support by the Australian Research Council through Discovery Early Career Researcher Award DE160100851 and the Future Fellowship

**Table 1.** Identifiers from the Gaia-ESO survey, projected rotational velocities  $(v \sin i)$  and photometry (v - (u - v)) for our spectroscopic targets.

ID (Cuita FSO)	$v \sin i$	v	u - v	CMD regi
(Gaia-ESO)	$[\mathrm{km \ s^{-1}}]$		mag	
18510414-0616202	270	12.57	1.34	eMSTO
18510358-0616573	178	12.07 12.77	1.40	eMSTO
	212			
18511514-0614431		12.74	1.50	eMSTO
18505981-0615291	138	12.09	1.50	eMSTO
18505829-0615284	139	12.60	1.43	eMSTO
18510593-0614348	130	11.82	1.52	eMSTO
18505407-0616503	76	12.10	1.42	eMSTO
18510656-0614562	47	12.08	1.30	eMSTO
18510793-0617217	99	12.32	1.39	eMSTO
18505098-0615314	176	12.87	1.54	eMSTO
18505254-0617374	180	12.49	1.53	eMSTC
18510577 - 0615230	220	12.68	1.39	eMSTC
18505436 - 0614545	202	12.78	1.40	eMSTC
18510462-0616124	17	12.94	1.32	eMSTC
18511517 - 0615541	117	12.25	1.76	eMSTO
18510512-0614075	30	13.87	1.32	bMS
18510368-0617353	42	13.41	1.24	bMS
18510392-0613560	58	13.94	1.34	bMS
18510407-0618579	114	14.00	1.33	bMS
18505693-0616214	80	13.34	1.30	bMS
18505473-0615364	98	13.63	1.26	bMS
18510907-0618579	105	13.03 13.32	1.20	bMS
18510214-0616502				
	154	13.39	1.29	bMS
18511287-0617194	150	14.13	1.33	bMS
18505682-0617071	18	13.96	1.33	bMS
18511086-0616295	39	13.57	1.28	bMS
18511441-0614423	103	13.57	1.29	bMS
18510255-0614488	240	13.30	1.39	rMS
18505208-0617321	261	13.97	1.41	rMS
18511127-0615520	182	14.04	1.45	rMS
18510452-0615406	268	13.68	1.42	rMS
18510092-0618029	172	13.95	1.37	rMS
18510099 - 0616523	184	13.07	1.38	rMS
18505944-0618212	210	13.67	1.39	rMS
18510522-0615219	145	13.96	1.42	rMS
18510572-0617177	199	13.21	1.39	rMS
18510687-0617537	190	13.59	1.37	rMS
18505345-0616096	215	13.75	1.37	rMS
18510143-0617510	270	13.74	1.45	rMS
18510176-0614073	100	13.04	1.36	rMS
18510737-0618226	279	13.04 13.79	1.41	rMS
18511195-0618463	279	13.79 13.50	1.41	rMS
18505296-0617402	218 87	13.50 14.02	1.38 1.43	
				rMS rMS
18510286-0615250	86 227	14.17	1.46	rMS
18505244-0618002	227	13.20	1.42	rMS
18510891-0616433	210	13.22	1.38	rMS
18505573-0617293	220	13.84	1.40	rMS
18511094-0615043	35	13.84	1.43	rMS
18511164-0618114	260	14.26	1.45	m rMS
18511196-0619220	141	13.33	1.36	m rMS
18510126-0615287	_	12.44	1.41	$H\alpha \text{ emission}$
18510488-0614370	_	12.89	1.44	$H\alpha \text{ emission}$
18505844 - 0613451	_	12.53	1.34	$H\alpha$ emissi
18511063-0618531	_	12.56	1.55	$H\alpha \text{ emission}$
18505950-0615397	_	13.56	1.44	$H\alpha$ emissi
18505883-0616295	_	13.22	1.38	$H\alpha$ emissi

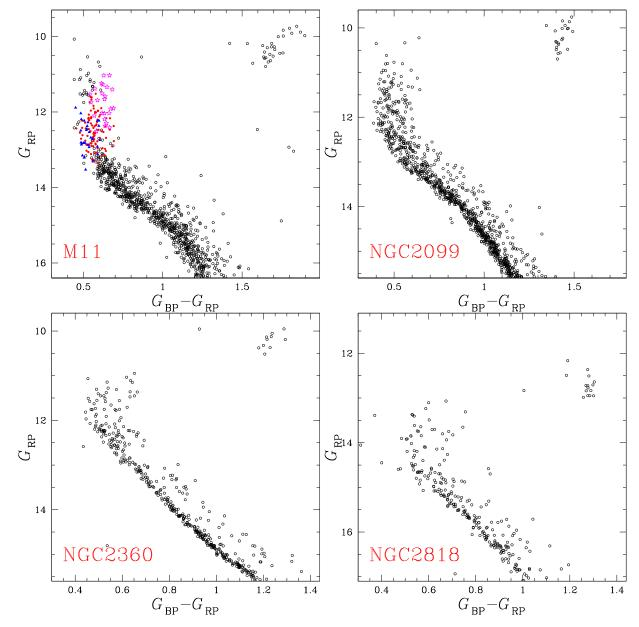


Figure 4. CMDs from Gaia DR2 photometry of Galactic open M11, NGC 2099, NGC 2360, and NGC 2818, exhibiting a eMSTO. The three groups of bMS, rMS, and eMSTO stars of M11, selected in Fig. 1, are colored blue, red, and magenta, respectively. The binaries sequence is clearly distinguishable in the CMDs of NGC 2099, NGC 2360 and NGC 2818.

FT160100402. APM has been supported by the European Research Council through the Starting Grant "GAL-FOR" (716082) and the FARE-MIUR project R164RM93XW "SEMPLICE". AS, LBN, and FV are partially supported by the MINECO (Spanish Ministry of Economy) through grants ESP2017-82674-R and ESP2016-80079-C2-1-R (MINECO/FEDER, UE), SGR-1131 (Generalitat Catalunya), and MDM-2014-0369 of ICCUB (Unidad de Excelencia 'Maríe Maeztu')

# REFERENCES

Anderson, J., & King, I. R. 2000, PASP, 112, 1360
Anderson, J., Sarajedini, A., Bedin, L. R., et al. 2008, AJ, 135, 2055

 Bastian, N., & de Mink, S. E. 2009, MNRAS, 398, L11
 Bastian, N., Cabrera-Ziri, I., Niederhofer, F., et al. 2017, MNRAS, 465, 4795

- Bedin, L. R., Salaris, M., King, I. R., et al. 2010, ApJL, 708, L32
- Brandt, T. D., & Huang, C. X. 2015a, ApJ, 807, 24
- Brandt, T. D., & Huang, C. X. 2015b, ApJ, 807, 58
- Butler, K., & Giddings, J. R. 1985, in Newsletter of Analysis of Astronomical Spectra, No. 9 (Univ. London)
- Kalirai, J. S., Fahlman, G. G., Richer, H. B., & Ventura, P. 2003, AJ, 126, 1402
- Cantat-Gaudin, T., Vallenari, A., Zaggia, S., et al. 2014, A&A, 569, A17
- Cantat-Gaudin, T., Jordi, C., Vallenari, A., et al. 2018, arXiv:1805.08726
- Casagrande, L., Silva Aguirre, V., Stello, D., et al. 2014, ApJ, 787, 110
- Conroy, C., & Spergel, D. N. 2011, ApJ, 726, 36
- Correnti, M., Goudfrooij, P., Puzia, T. H., & de Mink, S. E. 2015, MNRAS, 450, 3054
- Correnti, M., Goudfrooij, P., Bellini, A., Kalirai, J. S., & Puzia, T. H. 2017, MNRAS, 467, 3628
- D'Antona, F., Montalbán, J., Kupka, F., & Heiter, U. 2002, ApJL, 564, L93
- D'Antona, F., Di Criscienzo, M., Decressin, T., et al. 2015, MNRAS, 453, 2637
- Dupree, A. K., Dotter, A., Johnson, C. I., et al. 2017, ApJL, 846, L1
- Gaia Collaboration, Brown, A. G. A., Vallenari, A., et al. 2018, https://doi.org/10.1051/0004-6361/201833051
- Georgy, C., Ekström, S., Eggenberger, P., et al. 2013, A&A, 558, A103
- Giddings, J. R. 1981, Ph.D. Thesis (Univ. London)
- Gilmore, G., Randich, S., Asplund, M., et al. 2012, The Messenger, 147, 25
- Glatt, K., Grebel, E. K., Sabbi, E., et al. 2008, AJ, 136, 1703-1727
- Goudfrooij, P., Puzia, T. H., Kozhurina-Platais, V., & Chandar, R. 2011, ApJ, 737, 3
- Goudfrooij, P., Girardi, L., Kozhurina-Platais, V., et al. 2014, ApJ, 797, 35

- Huang, W., Gies, D. R., & McSwain, M. V. 2010, ApJ, 722, 605
- Keller, S. C., Bessell, M. S., & Da Costa, G. S. 2000, AJ, 119, 1748
- Keller, S. C., Mackey, A. D., & Da Costa, G. S. 2011, ApJ, 731, 22
- Kurucz, R. L. 1993, CD-ROM No. 13 (Cambridge, Mass.: SAO)
- Li, C., de Grijs, R., Deng, L., & Milone, A. P. 2017, ApJ, 844, 119
- Mackey, A. D., & Broby Nielsen, P. 2007, MNRAS, 379, 151
- Marigo, P., Girardi, L., Bressan, A., et al. 2017, ApJ, 835, 77
- Marino, A. F., Przybilla, N., Milone, A. P., et al. 2018, arXiv:1807.04493
- Meynet, G., & Maeder, A. 2000, A&A, 361, 101
- Milone, A. P., Bedin, L. R., Piotto, G., & Anderson, J. 2009, A&A, 497, 755
- Milone, A. P., Piotto, G., Bedin, L. R., et al. 2012, A&A, 540, A16
- Milone, A. P., Bedin, L. R., Cassisi, S., et al. 2013, A&A, 555, A143
- Milone, A. P., Marino, A. F., Piotto, G., et al. 2015, ApJ, 808, 51
- Milone, A. P., Marino, A. F., D'Antona, F., et al. 2016, MNRAS, 458, 4368
- Milone, A. P., Marino, A. F., Di Criscienzo, M., et al. 2018, MNRAS, 477, 2640
- Pasquini, L., Avila, G., Blecha, A., et al. 2002, The Messenger, 110, 1
- Przybilla, N., & Butler, K. 2004a, ApJ, 609, 1181
- Przybilla, N., & Butler, K. 2004b, ApJL, 610, L61
- Schlegel, D. J., Finkbeiner, D. P., & Davis, M. 1998, ApJ, 500, 525
- Sung, H., Bessell, M. S., Lee, H.-W., Kang, Y. H., & Lee, S.-W. 1999, MNRAS, 310, 982