Calibrating magnification bias for the E_G statistic to test general relativity

Shengqi Yang^{$\star 1$} and Anthony R. Pullen¹

¹Center for Cosmology and Particle Physics, Department of Physics, New York University, 726 Broadway, New York, NY, 10003, U.S.A.

Accepted XXX. Received YYY; in original form ZZZ

ABSTRACT

We assess the effect of magnification bias on the E_G statistic for probing gravity. E_G , a statistic constructed from power spectrum estimates of both weak lensing and redshift space distortions (RSD), directly tests general relativity (GR) while in principle being independent of clustering bias. This property has motivated its recent use in multiple tests of GR. Recent work has suggested that the magnification bias of galaxies due to foreground matter perturbations breaks the bias-independence of the E_G statistic. The magnitude of this effect is very sensitive to the clustering and magnification biases of the galaxy sample. We show that for realistic values of the clustering and magnification biases, the effect for magnification bias is small relative to statistical errors for most spectroscopic galaxy surveys but large for photometric galaxy surveys. For the cases with significant magnification bias, we propose a method to calibrate magnification bias using measurements of the lensing auto-power spectrum. We test this calibration method using simulations, finding that our calibration method can calibrate E_G from 2-4 times the simulation error to well within the errors, although its accuracy is sensitive to the precision of the measured redshift distribution and magnification bias, but not the clustering bias. This work gives strong evidence that this method will work increasingly well in future CMB lensing surveys.

Key words: cosmology: theory, cosmology: observations – gravitation – gravitational lensing: weak – large scale structure of the universe – cosmic microwave background

1 INTRODUCTION

The discovery of cosmic acceleration (Reyes et al. 2010a; Perlmutter et al. 1999) is a phenomenon in search of a theoretical explanation. On one hand, the acceleration can be explained by introducing dark energy which provides negative pressure (Peebles & Ratra 2003). On the other hand, on cosmological scales, the dynamics of gravity are untested and may deviate from general relativity (GR). Various models with modified gravity (Dvali et al. 2000; Carroll et al. 2004) are degenerate with dark energy models and can also explain the cosmic acceleration. One of the major interests of large-scale structure (LSS) surveys is to break the degeneracy between these two explanations.

An additional gravitational process that can break this degeneracy is the growth of structure. The growth rate, measured through redshift space distortions (RSD) (Kaiser 1987; Hamilton 1998), has been constrained by various analyses (Beutler et al. 2012; Samushia et al. 2014; Alam et al. 2015b; Ruggeri et al. 2018; Zarrouk et al. 2018; Hou et al. 2018; Gil-Marín et al. 2018; Zhao et al. 2018). However, the

growth rate estimated from its effect on the power spectrum suffers from a degeneracy with clustering bias and the scalar amplitude A_s , or equivalently σ_8 . Since the clustering bias is very galaxy sample-specific and not simple to measure, an estimate of the growth rate independent of clustering bias is advantageous.

To remedy this, Zhang et al. (2007) introduce the E_G statistic to probe gravity. E_G is a statistic constructed from the ratio between Laplacian of the sum of two curvature fields $\nabla^2(\Phi + \Psi)$ and the velocity divergence field $\theta = \nabla \cdot \vec{v}/H(z)$, where \vec{v} is the comoving peculiar velocity. While $\nabla^2(\Phi + \Psi)$ is probed through lensing measurements, originally through galaxy lensing, θ is probed through the RSD measurements of the growth rate. Not only is this statistic independent of clustering bias on large scales, but also GR predicts this ratio to be scale-independent. If E_G is measured to be scale-dependent, and not in agreement with the prediction from ACDM cosmogony, then modified gravity would become a promising solution for cosmic acceleration. In addition, various factors which may contribute to uncertainty of E_G were analyzed in Leonard et al. (2015). E_G was first measured by Reves et al. (2010b) at redshift z = 0.32 using galaxy-galaxy lensing information traced by

^{*} Email: sy1823@nyu.edu

the Luminous Red Galaxy (LRG) sample (Eisenstein et al. 2001) from the Sloan Digital Sky Survey (SDSS) (York et al. 2000). Blake et al. (2016) then measured E_G at redshifts z = 0.32 and z = 0.57 using galaxy lensing information from multiple datasets. Giannantonio et al. (2016) measure D_g , a modified E_G in which the growth rate is not used in the estimator. Pullen et al. (2015) discuss that $\nabla^2(\Phi + \Psi)$ can be estimated through CMB lensing cross-correlated with galaxies to allow measurement of E_G at higher redshifts, a measurement which was first demonstrated in Pullen et al. (2016).

All previous measurements of E_G have assumed that the galaxy sample is only correlated with the lensing perturbations at that redshift. However, Moradinezhad Dizgah & Durrer (2016), hereafter D16, point out that the magnification bias, in which foreground density perturbations both magnify the regions around galaxies and distort the selection of galaxies near the survey flux limit, can bias the galaxy-convergence and galaxygalaxy angular power spectra. It was predicted in D16 that E_G could deviate by around 2% for current surveys but up to 40% from the theoretical value for upcoming high-redshift surveys. Recently, Singh et al. (2018) consider magnification bias for an E_G measurement using galaxy lensing and CMB lensing in real space with data from CMASS and LOWZ (Alam et al. 2015a), also finding an expected deviation $\sim 2\%$.

It is worth mentioning that since surface brightness is conserved, an E_G measurement is free from magnification bias if the galaxy survey is replaced by an intensity mapping survey in the E_G estimator Pourtsidou (2016). However, measuring E_G through 21 cm emission is unlikely to be possible because continuum foregrounds and calibration errors may prevent the measurement of the global intensity signal to the accuracy necessary to measure the growth rate. It may still be possible to measure E_G through CO rotation line and CII line since they are less contaminated by foreground.

In this paper, we test how significantly magnification bias will affect upcoming measurements of E_G , specifically E_G estimated from CMB lensing. We start by giving the derivation for the magnification bias effect on E_G , finding that the bias is very sensitive to the assumed clustering and magnification biases. We then apply redshift and scale-dependent clustering bias calibrations proposed by Pullen et al. (2016) based on calibrations from Reyes et al. (2010b) to study how E_G is biased for CMB lensing maps from Planck (Planck Collaboration et al. 2016a) and Advanced ACT (Adv. ACT) (Henderson et al. 2016) cross-correlated with both spectroscopic and photometric galaxy surveys, including the Baryon Oscillation Spectroscopic Survey (BOSS) (Dawson et al. 2013) and the Extended Baryon Oscillation Spectroscopic Survey (eBOSS) (Dawson et al. 2016), the Dark Energy Spectroscopic Instrument (DESI) (Levi et al. 2013), the Dark Energy Survey (DES) (The Dark Energy Survey Collaboration 2005), the Large Synoptic Survey Telescope (LSST) (LSST Dark Energy Science Collaboration 2012),and Euclid (Laureijs et al. 2011). We confirm that the proposed CMB "Stage 4" survey (CMB-S4) (Abazajian et al. 2016) does not significantly decrease the errors on E_G further, and thus do not display specific results from this survey. We find through theoretical analysis and simulations that the deviation of E_G should be less than 5% in guasi-linear scales for spectroscopic and photometric galaxy surveys. We find that most spectroscopic galaxy surveys, except for the DESI luminous red galaxy (LRG) and emission line galaxy (ELG) surveys cross-correlated with CMB lensing maps from Adv. ACT, do not have magnification biases large enough to significantly contaminate E_G . On the other hand, we find that the photometric galaxy surveys, including DES, LSST, and Euclid, will have large magnification biases that will contaminate E_G . In these cases, we propose a method to clean the higher-order terms contributed by the lensing magnification effect with observable angular power spectrum, finding it calibrates E_G effectively. We believe this calibration will work well in future surveys with higher precision.

The plan of this paper is as follows: In section 2 we briefly review the E_G estimator, present our formalism for the magnification bias of E_G , and construct our calibrations to remove the bias. Section 3 uses simulations to test its performance of our calibration method as well as its stability relative to errors in modeling the calibration. We conclude in section 4. In this work we assume the following cosmological parameters: $\Omega_m = 0.309$, $\Omega_b h^2 = 0.02226$, $\Omega_c h^2 = 0.1193$, $\Omega_k = 0$, h = 0.679, $n_s = 0.9667$, and $\sigma_8 = 0.8$ given in Planck Collaboration et al. (2016b), Alam et al. (2017).

2 E_G FORMALISM AND CALIBRATION METHOD

The first part of this section derives the formalism for the distortion of E_G due to magnification bias. Although this is mostly derived in D16, we do make some small corrections to their derivation that do not on their own affect the final results for $\Delta E_G/E_G$. In the second part of this section we present our method to calibrate the magnification bias in E_G , which we test in Section 3.

2.1 E_G statistic review

The expression for E_G without magnification bias was derived previously in the literature, so we just review the main points here; see Pullen et al. (2015) and Pullen et al. (2016) for a complete review. Note that we assume flat space for all E_G analyses. E_G is defined in Fourier space for any metric theory of gravity Zhang et al. (2007) as

$$E_G \equiv \frac{c^2 k^2 (\Phi + \Psi)}{3H_0^2 (1 + z)\theta(k)},$$
 (1)

where H_0 is the Hubble expansion rate today, Φ and Ψ are the weak-field potentials in the space and time metric components, respectively, and θ is the velocity divergence perturbation. Both the numerator and denominator can be related to the matter overdensity $\delta_m = \delta \rho / \bar{\rho}$: the potentials through the field equations of the theory and $\theta = f(z)\delta_m$, where f(z) is the growth rate. For GR, we write

$$E_G = \frac{\Omega_{m0}}{f(z)},\tag{2}$$

where Ω_{m0} is the relative matter density today, while for other theories of gravity the expression for E_G will be altered and potentially even attain scale-dependence on large scales. We state that E_G can be estimated (Pullen et al. 2015)

as

$$\hat{E}_G(\ell, \bar{z}) = \Gamma(\bar{z}) \frac{C_\ell^{\kappa g}}{\beta(\bar{z}) C_\ell^{gg}}, \qquad (3)$$

where \bar{z} is the mean redshift of the galaxy survey, $C_{\ell}^{\kappa g}$ is the measured lensing convergence-galaxy angular cross-power spectrum, C_{ℓ}^{gg} is the measured galaxy angular auto-power spectrum, $\beta = f(z)/b(z)$, where b(z) is the clustering bias as a function of redshift z and β is usually fitted from measurements of the monopole and quadrupole moments of the anisotropic correlation function $\xi(r, \mu)$, and $\Gamma(\bar{z})$ is a calibration factor. The expressions for $C_{\ell}^{\kappa g}$ and C_{ℓ}^{gg} can be written as

$$C_{\ell}^{AB} = \frac{2}{\pi} \int_{0}^{\infty} k^{2} dk P(k, z = 0) W_{\ell}^{A}(k) W_{\ell}^{B}(k) , \qquad (4)$$

where P(k, z) is the matter power spectrum and W_{ℓ}^{A} is a window function for observable A. The window functions for both lensing convergence κ and galaxy overdensity δ_{g} (assuming no magnification bias) are given by

$$W_{\ell}^{\kappa}(k,z) = \frac{3\Omega_{m0}H_0^2}{2c^2} \int_0^z dz' \frac{c}{H(z')} W(z,z') D(z') \times (1+z') j_{\ell}(k\chi(z')), \qquad (5)$$

and

$$W_{\ell}^{g}(k) = \int dz f_{g}(z)b(z)D(z)j_{\ell}(k\chi(z)), \qquad (6)$$

where χ is the comoving distance given by

$$\chi = \int_0^z \frac{cdz'}{H(z')},\tag{7}$$

 f_g is the galaxy redshift distribution, D(z) is the normalized growth factor, and W(z, z') is the lensing kernel for a lens redshift z' and a source redshift z written as

$$W(z, z') = \chi(z') \frac{\chi(z) - \chi(z')}{\chi(z)}.$$
(8)

Note that unlike most treatments we keep the source redshift explicit, which will be helpful later. The calibration factor Γ is given by

$$\Gamma(z) = C_{\Gamma} C_b \frac{2c}{3H_0} \left[\frac{H(z) f_g(z)}{H_0(1+z) W(z_{CMB}, z)} \right],$$
(9)

where C_{Γ} and C_b are extra calibrations for the broad redshift distribution and lensing kernel and for the scale-dependent bias due to nonlinear clustering, respectively, given by

$$C_{\Gamma}(\ell, z) = \frac{W(z_{CMB}, z)(1+z)}{2f_g(z)} \frac{c}{H(z)} \frac{C_{\ell}^{mg}}{Q_{\ell}^{mg}}$$
$$C_b(\ell) = \frac{C_{\ell}^{gg}}{b(z)C_{\ell}^{mg}}, \qquad (10)$$

where

$$C_{\ell}^{mg} = \int_{0}^{\infty} dz \frac{H(z)}{c} f_{g}^{2}(z) \chi^{-2}(z) P_{mg} \left(k = \frac{\ell}{\chi(z)}, z\right)$$
$$Q_{\ell}^{mg} = \frac{1}{2} \int_{0}^{\infty} dz W(z_{CMB}, z) f_{g}(z) \chi^{-2}(z) (1+z)$$
$$\times P_{mg} \left(k = \frac{\ell}{\chi(z)}, z\right), \qquad (11)$$

and $P_{mg}(k, z) = b(z)P(k, z)$.

MNRAS 000, 1-14 (2016)

2.2 E_G distortion due to magnification bias

The effect of magnification bias on $C_{\ell}^{\kappa g}$ and C_{ℓ}^{gg} are given in D16, so we do not give a full derivation here. Instead, we just state the main points. The correct expression for the observed galaxy overdensity Δ_g in terms of the matter overdensity δ_m , including only magnification bias and not other relativistic effects, is given by

$$\Delta_g(\mathbf{\hat{n}}, z) = b(z)\delta_m(\mathbf{\hat{n}}, z) + (5s - 2)\kappa(\mathbf{\hat{n}}, z), \qquad (12)$$

where $\kappa(\mathbf{\hat{n}}, z)$ is the lensing convergence map with a source redshift z and s is the slope of the cumulative magnitude function, also called the *magnification bias*, given by

$$s = \left. \frac{d \log_{10} n_g(m < m_*)}{dm} \right|_{m = m_*} \tag{13}$$

where $n_g(m < m_*)$ is the number density of galaxies with an apparent magnitude m less than m_* . Note that the magnification bias term differs from the same in Eq. 2.13 in D16 by a minus sign, although it does not affect the magnitude of $\Delta E_G/E_G$ because the minus cancels with a second minus sign error in D16 for $C_{\ell}^{\kappa g}$. Also, we see here the well-known result that the magnification bias vanishes for s = 0.4 which will be important in our analysis. Substituting δ_g for Δ_g , we find that the window function for W_{ℓ}^g gains an extra term such that $W_{\ell}^g = W_{\ell}^{g1} + W_{\ell}^{g2}$ where W_{ℓ}^{g1} is the expression without magnification bias and

$$W_{\ell}^{g2}(k) = (5s-2) \int dz \, f_g(z) W_{\ell}^{\kappa}(k,z) \,. \tag{14}$$

Putting them back to the general expression of angular power spectrum gives

$$C_{\ell}^{gg} = C_{\ell}^{g1g1} + 2C_{\ell}^{g1g2} + C_{\ell}^{g2g2}$$
(15)

where

$$C_{\ell}^{gigj} = \frac{2}{\pi} \int_0^\infty k^2 dk P(k, z=0) W_{\ell}^{gi}(k) W_{\ell}^{gj}(k) , \qquad (16)$$

and

$$C_{\ell}^{\kappa g} = C_{\ell}^{\kappa g 1} + C_{\ell}^{\kappa g 2} \tag{17}$$

where

$$C_{\ell}^{\kappa g i} = \frac{2}{\pi} \int_{0}^{\infty} k^{2} dk P(k, z=0) W_{\ell}^{g i} W_{\ell}^{\kappa}(k, z*)$$
(18)

Note that to compute these C_{ℓ} s we will use the Limber approximation (Loverde & Afshordi 2008), which works well on scales $l + 1/2 \gtrsim \bar{r}/\sigma$, where \bar{r} and σ are the peak and width of radial selection function. Since \bar{r}/σ for all the redshift distributions and lensing kernels we consider in this work is less than 10, to avoid expensive spherical Bessel function integration we apply the Limber approximation to compute angular power spectra at scales l > 10. Note that scales l < 10 will not be used in this work. We present the Limber approximation expressions in Appendix A.

These expressions now allow us to predict how significantly magnification bias will distort our measurement. While we will consider this for specific surveys in the next section, here we consider a more general case. D16 performed a similar analysis, and found that C_{12}^{gg} , C_{22}^{gg} and $C_2^{\kappa g}$ contributed by magnification bias could considerably distort E_G and ruin its independence from clustering bias.

We consider redshift distributions identical to those in D16:

$$f(z) \propto \left(\frac{z}{z_g}\right)^2 \exp\left[-\left(\frac{z}{z_g}\right)^2\right], z_g = 0.57$$
$$f(z) = \frac{1}{\sigma\sqrt{2\pi}} \exp\left(-\frac{(z-z_g)^2}{2\sigma^2}\right), z_g = 1.5, \sigma = 0.68.$$
(19)

where we limit the redshift range to $z \in [0.47 - 0.67]$ for the first distribution and $z \in [1.4, 1.6]$ for the second one as analogs of BOSS+eBOSS LRG and DESI ELG survey, respectively. In both cases, we assume a clustering bias b = 1and s = 0 for simplicity as in D16. We use the notation:

$$E_{G0} = \Gamma(\bar{z}) \frac{C_1^{\kappa g}}{\beta(\bar{z})C_{11}^{gg}}, E_{G1} = \Gamma(\bar{z}) \frac{C^{\kappa g}}{\beta(\bar{z})C^{gg}}$$

$$\Delta C_l^{\kappa g} = C_{l1}^{\kappa g} - C_l^{\kappa g}$$

$$\Delta C_l^{gg} = C_{l11}^{gg} - C_l^{gg}$$

$$\Delta E_G = E_{G0} - E_{G1}$$
(20)

The deviations for C_{ℓ}^{gg} and $C_{\ell}^{\kappa g}$ are shown in Figure 1. While these results are not exactly the same as in D16, they are broadly similar. One source of the small deviations between our results and those from D16 is the different cosmological parameters we use. Also, D16 does not specify the redshift distribution range it uses. In this section we integrate for angular power spectrum over redshift range $z \in [\bar{z} - 0.1, \bar{z} + 0.1]$, which might be different to what D16 uses and could cause disagreement between our results. As mentioned in D16, we expect choosing different b and s values will change the deviations in $C_{\ell}^{\kappa g}$ and C_{ℓ}^{gg} by the factor (2 - 5s)/(2b), which we will consider further in regards to the fractional deviation of E_G .

The deviation in E_G due to magnification bias is shown in Figure 3. Using the fiducial values s = 0 and b = 1, we see significant deviations $\langle \Delta E_G / E_{G0}(\bar{z} = 0.57) \rangle = 4.37\%$ and $\langle \Delta E_G / E_{G0}(\bar{z} = 1.5) \rangle = 39.35\%$. However, more common values for the magnification bias for upcoming surveys are s = 0.2 and 0.48, as shown in Table 1. Setting s = 0.2 and b = 2.3 decreases the deviations significantly to $\langle \Delta E_G / E_{G0}(\bar{z} = 0.57) \rangle = 0.91\%$ and $\langle \Delta E_G / E_{G0}(\bar{z} =$ (1.5) = 8.27%. Setting s = 0.48 and b = 2.3 changes the deviations to $\langle \Delta E_G / E_{G0}(\bar{z} = 0.57) \rangle = -0.36\%$ and $\langle \Delta E_G/E_{G0}(\bar{z}=1.5)\rangle = -3.23\%$. This indicates that the magnification effect is unlikely to cause a significant problem for E_G measurements from galaxy surveys with large clustering bias and magnification factor s close to 0.4. We do expect that for emission line galaxies, which tend to have lower clustering biases, the magnification bias effect will be larger and potentially significant. We will test E_G deviations under various galaxy and CMB survey cross-correlations using realistic redshift ranges and galaxy clustering and magnification biases in section 3.1.

2.3 Calibration method for magnification bias

The true E_G should be estimated using $C_{\ell}^{\kappa g1}$ and C_{ℓ}^{g1g1} which are not contaminated by magnification bias. Since we cannot estimate these directly from data, we have to instead find a way to subtract the higher order terms in Eq. 15 and Eq. 17 for each C_{ℓ} from magnification bias. Since we are testing cosmology, we cannot just compute them theoretically; however, by looking at the expressions in Eqs. 16 and 18, we see that $C_{\ell}^{\kappa\kappa}$, given by Eq. 4 for $A = B = \kappa$, shares a very similar form with $C_{\ell}^{\kappa g^2}$ and $C_{\ell}^{g^2g^2}$ while $C_{\ell}^{\kappa g^1}$ has a similar form to $C_{\ell}^{g^1g^2}$. This implies that these spectra should be highly correlated, such that we can use the measured $C_{\ell}^{\kappa\kappa}$ to predict the correlations to $C_{\ell}^{\kappa g}$ and C_{ℓ}^{gg} .

In order to predict these correlations, we propose the following scaling formulae:

$$\tilde{C}_{\ell}^{\kappa g^2} = \left(\frac{C_{\ell}^{\kappa g^2}}{C_{\ell}^{\kappa \kappa}}\right) \hat{C}_{\ell}^{\kappa \kappa} \tag{21}$$

$$\tilde{C}_{\ell}^{g2g2} = \left(\frac{C_{\ell}^{g2g2}}{C_{\ell}^{\kappa\kappa}}\right) \hat{C}_{\ell}^{\kappa\kappa}$$
(22)

$$\tilde{C}_{\ell}^{g1g2} = \left(\frac{C_{\ell}^{g1g2}}{C_{\ell}^{\kappa g1}}\right) \tilde{C}_{\ell}^{\kappa g1} \\
= \left(\frac{C_{\ell}^{g1g2}}{C_{\ell}^{\kappa g1}}\right) \times \left[\hat{C}_{\ell}^{\kappa g} - \left(\frac{C_{\ell}^{\kappa g2}}{C_{\ell}^{\kappa \kappa}}\right) \hat{C}_{\ell}^{\kappa \kappa}\right] (23)$$

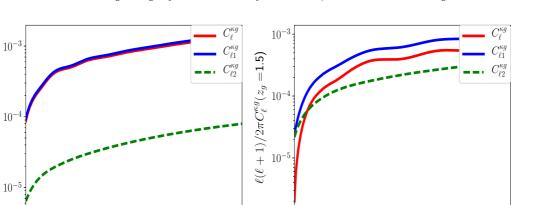
Here we use hats to denote quantities estimated from data. We use tildes to denote the scaled correlations. Quantities without a marker are computed from theory. These estimated terms will then be subtracted from measured $\hat{C}_{\ell}^{\kappa g}$ and \hat{C}_{ℓ}^{gg} to estimate $C_{\ell}^{\kappa g_1}$ and $C_{\ell}^{g_1g_1}$ to compute E_G . In principle, there should be better ways to reduce magnification bias. For example, we could instead perform an Monte Carlo Markov Chain (MCMC) analysis where we fit for E_G and the magnification bias terms in the C_{ℓ} s simultaneously. However, the goal of our analysis is to find the simplest way to calibrate magnification bias. The next section uses simulations to determine how well these calibrations work. Also, we expect these correlations to vary slightly with cosmological parameters, which must be set to construct simulations to compute the correlations. Thus, we also test how sensitive the calibrations are to the assumed cosmologies, and specifically how much bias is introduced by using cosmological parameters that are not the true values but are still within known uncertainties.

3 RESULTS

In this section we compute the deviation of E_G due to magnification bias for multiple spectroscopic and photometric surveys cross-correlated with CMB lensing maps from Planck and Adv. ACT. We find that most of the cases where there are significant deviations are from photometric surveys, although DESI can also exhibit a deviation. We also test our calibration method, finding that it is efficient in removing magnification bias and it is stable with regard to small deviations in the parameters used to construct the calibration.

3.1 Testing E_G calibrations using simulations

We use theoretical angular power spectra of the CMB lensing convergence and galaxy overdensity to construct simulated maps. We use these maps for two purposes. The first purpose is to construct errors on E_G . E_G , being a ratio between 3 measured quantities, is inherently non-Gaussian. While we can use error propagation to get a relatively accurate estimate of the statistical error on E_G , simulations can



0.9

0.8

0.7

0.6

0.5

0.4

0.3

100

200

300

l

400

500

 $\Delta C_{\ell}^{\kappa g}/C_{\ell 1}^{\kappa g}(z_g=1.5)$

100

200

300

l

400

500

Figure 1. $C_l^{\kappa g}$ deviation at redshifts centered at z = 0.57 (left) and z = 1.5 (right). The first row shows the absolute deviation and the second row shows the fractional deviation. Dashed line denotes negative correlations. Galaxy bias and magnification bias parameter are set as b = 1 and s = 0 in the calculation.

naturally capture the additional contribution to the statistical fluctuations due to this non-Gaussianity. The second purpose of these simulations is to test our proposed calibration method to remove significant magnification bias. In particular, we expect the measured $C_{\ell}^{\kappa g}$ and calibration terms scaled to $C_{\ell}^{\kappa\kappa}$ to be correlated, and simulations allow us to capture this effect naturally.

The pipeline of the simulation process we use is described in Serra et al. (2014). In short, we compute all the correlation terms listed in Eqs. A1-A6 and follow Eqs. 15-17 to obtain theoretical values of observables C_{ℓ}^{gg} , $C_{\ell}^{\kappa g}$ and $C_{\ell}^{\kappa\kappa}$. In each simulation, we construct the covariance matrix C and decompose it using Cholesky decomposition as $C = LL^{T}$ with L, a lower triangular matrix, given by

$$C = \begin{pmatrix} C_l^{\kappa\kappa} + N_l^{\kappa} & C_l^{\kappa g} \\ C_l^{\kappa g} & C_l^{gg} + N_l^{g} \end{pmatrix} = LL^T$$
(24)

Here N_l^{κ} and N_l^g are lensing noise and shot noise of CMB and galaxy surveys cross-correlated in the simulation. Spherical harmonic coefficients are then obtained through

$$\begin{pmatrix} a_{lm}^{\kappa} \\ a_{lm}^{g} \end{pmatrix} = L \begin{pmatrix} \xi_1 \\ \xi_2 \end{pmatrix}$$
 (25)

Here ξ_1 and ξ_2 are arrays of random numbers with zero mean and unit variance.

We use a_{lm}^{κ} and a_{lm}^{g} to compute full sky galaxy maps

 $\ell(\ell+1)/2\pi C_{\ell}^{\kappa g}(z_{g}=0.57)$

100

0.065

0.060

0.055

0.050

0.045

100

200

300

l

400

500

 $\Delta C_{\ell}^{\kappa g}/C_{\ell 1}^{\kappa g}(z_g=0.57)$

200

300

l

400

500

and CMB lensing maps through functions provided by the HEALPix package (Górski et al. 2005). We apply $N_{\rm side} = 1024$ for the galaxy maps and $N_{\rm side} = 2048$ for the lensing maps, after which we then add a mask onto the full sky maps. We assume Planck and Adv. ACT survey overlap completely with galaxy surveys well except that Adv. ACT only overlaps with 75% of the DESI survey area. We correlate masked galaxy map and CMB lensing map with each other to get angular power spectra of the partial sky maps D_{ℓ}^{gg} , $D_{\ell}^{\kappa g}$ and $D_{\ell}^{\kappa \kappa}$ and then estimate \hat{C}_{ℓ}^{gg} , $\hat{C}_{\ell}^{\kappa g}$ and $\hat{C}_{\ell}^{\kappa \kappa}$ from simulated data using the naive prescription (Hivon et al. 2002)

$$\hat{C}_{\ell} = \frac{\langle D_{\ell} \rangle}{f_{\rm sky} \omega_2} \tag{26}$$

where $f_{sky}\omega_i$ is the *i*-th momentum of the mask $W(\hat{n})$

$$f_{sky}\omega_i = \frac{1}{4\pi} \int_{4\pi} d\hat{n} W^i(\hat{n}) \tag{27}$$

Following Pullen et al. (2015), we assume that scales dominated by nonlinear clustering will not be used to estimated E_G . Thus, we set the maximum wavenumber comprising linear to quasi-linear scales to k_{nl} , where $k_{nl}^3 P(k_{nl}, \bar{z})/(2\pi^2) = 1$ and set the maximum scale $\ell_{max} = \chi(\bar{z})k_{nl}$. Throughout this work we use the non-linear matter power spectrum calculated by CAMB (HALOFIT)

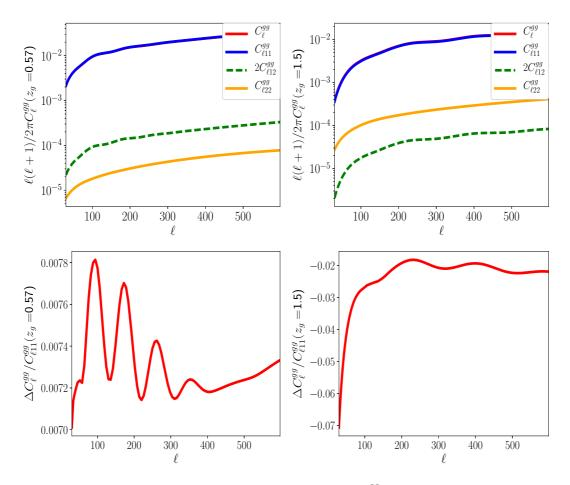


Figure 2. Same as Figure 1 except for the C_l^{gg} deviation.

Lewis et al. (2000), but removing nonlinear scales from the estimator do not significantly affect the results. We then bin the simulated angular power spectrum into 10 bins with $\Delta_{\ell} = \ell_{max}/10$, after which we remove the lowest and highest ℓ -bins, leaving us with 8 bins. Note that since the galaxy surveys each have different median redshifts, the relevant scales will vary for each survey.

In our analysis we do include scales that could be contaminated by systematic effects other than magnification bias and nonlinear clustering. These effects include redshift space distortions and stellar contamination at large scales and lensing Gaussian and point-source bias at small scales (Pullen et al. 2016). However, the main focus of this paper is on magnification bias, and we leave the mitigation of these other systematic effects to future work.

Since we are assessing the E_G calibration using simulations, we consider the total error in the simulated E_G , σ_{tot} , given by

$$\sigma_{tot} \sim \sqrt{\sigma_{stat}^2 + \sigma_{dev}^2 + \sigma_{sim}^2}$$

$$= \sigma_{stat} \sqrt{1 + \left(\frac{\sigma_{dev}}{\sigma_{stat}}\right)^2 + \left(\frac{\sigma_{sim}}{\sigma_{stat}}\right)^2} \qquad (28)$$

$$\sim \sigma_{stat} \sqrt{1 + \left(\frac{\sigma_{dev}}{\sigma_{stat}}\right)^2 + \frac{1}{N_{sim}}}$$

where σ_{stat} is the statistical E_G error, σ_{dev} is the deviation

of E_G caused by magnification bias, and σ_{sim} is the error due to using a finite number of simulations $N_{\rm sim}$, which decreases as $\sigma_{sim} \sim \frac{\sigma_{stat}}{\sqrt{N_{\rm sim}}}$. Our goal is to find E_G deviations that are at least 50% of the statistical error, which would increase the total E_G error by 10%. According to our expression, using 100 simulations should be enough such that the total error should not increase significantly; thus we choose to use 100 simulations in our analysis.

The CMB surveys we consider are the Planck satellite and Adv. ACT. It was shown recently that non-Gaussian clustering in the lenses can bias CMB lensing estimators dominated by the temperature maps at the 3%level compared to the signal (Böhm et al. 2018; Beck et al. 2018), while the bias can be as high as 7% for crosscorrelations with large-scale structure tracers (Böhm et al. 2018), though the latter prediction is still preliminary (Böhm et al. in prep). These biases should affect CMB lensing estimates from both Planck and Adv. ACT. However, it was also shown in Böhm et al. (2018) that polarizationbased estimates of CMB lensing do not have this bias. Thus, although the sensitivity of CMB-S4 is not demonstrably better than Adv. ACT, its lensing estimate would be more accurate for an E_G analysis since its polarization maps would dominate its CMB lensing estimate.

The galaxy surveys include both spectroscopic and photometric surveys listed in Table 1. Since estimating E_G

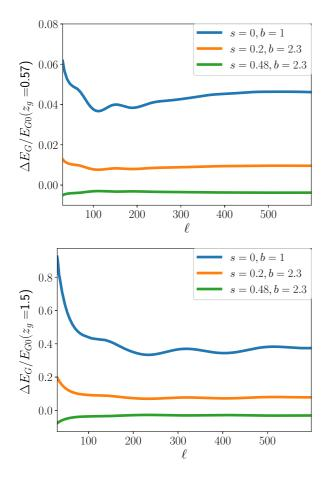


Figure 3. E_G fractional deviation at redshifts centered at z = 0.57 (top) and z = 1.5 (bottom). E_G is significantly biased when the galaxy bias and magnification bias parameter are set as b = 1 and s = 0, while for more realistic values, the E_G bias is much smaller.

requires a measurement of β , photometric galaxy surveys would normally not be considered because the lower redshift precision washes out the RSD effect. However, as argued in Pullen et al. (2015), the larger number of galaxies make photometric surveys so much more precise in measuring $C_{\ell}^{\kappa g}$ that although the precision in β from a photometric survey is lower (Ross et al. 2011; Asorey et al. 2014), the overall error in E_G could still be lower generally than in spectroscopic surveys, particularly if catastrophic redshift errors are kept to a minimum.

In all simulations in this subsection we assume a Λ CDM cosmogony. We assume an eBOSS LRG redshift distribution similar to Dawson et al. (2016) Table 1 but in the range $z \in [0.4, 0.9]$. The eBOSS QSO redshift distribution we use is similar to that in Pâris et al. (2018) but in the redshift range $z \in [0.9, 3.5]$, and we use an expression for the QSO clustering bias from Table 2 in Zhao et al. (2016). The redshift distributions for DESI survey are from DESI Collaboration et al. (2016) Table 2.5. For the Euclid spectroscopic survey we use a redshift distribution estimated from the H α luminosity function from Colbert et al. (2013) with a flux limit of 4×10^{-16} erg/s/cm². For both DES and LSST, we use the toy redshift distribution model from Font-Ribera et al. (2014), given by

$$f_g(z) = \frac{\eta}{\Gamma\left(\frac{\alpha+1}{\eta}\right) z_0} \left(\frac{z}{z_0}\right)^{\alpha} \exp^{-(z/z_0)^{\eta}}, \qquad (29)$$

where the parameter values are given by $(\alpha, \eta, z_0) =$ (1.25, 2.29, 0.88) for DES and (2.0, 1.0, 0.3) for LSST. For the Euclid photometric survey we apply estimates of redshift distributions based on Hsu et al. (2014); Guo et al. (2013).

It can be shown that $s = -(1 + \alpha_{LF})/2.5$, where s is the magnification bias factor we define in Eq. 13, and α_{LF} is the faint-end slope parameter in the Schechter luminosity function (Schechter 1976). We present the proof in Appendix B. Our s factor sources for BOSS LRG, eBOSS ELG, BOSS QSO, DESI (LRG, ELG, QSO) and Euclid spectroscopic surveys are in sequence Tal et al. (2012), Comparat et al. (2015), Ross et al. (2013), Aghamousa et al. (2016), and Colbert et al. (2013). We use the s factor from BOSS or eBOSS survey as BOSS+eBOSS combined magnification bias factor. We use (A.5) in Montanari & Durrer (2015) to estimate the s factor for all the three photometric surveys.

Since the eBOSS/BOSS areas overlap for both the LRGs and the QSOs, we use the eBOSS area as the total area. We use \bar{N} to denote galaxy number density per steradian, and we estimate galaxy shot noise for C_{ℓ}^{gg} as $N_{\ell}^{g} = 1/\bar{N}$. We assume $\bar{N}_{BOSS+eBOSS} = \bar{N}_{BOSS} + \bar{N}_{eBOSS}$ for BOSS+eBOSS survey. Since the galaxy bias we use here is no longer a constant, we use $C_{b} = C_{\ell}^{g1g1}/[b(\bar{z})C_{\ell}^{mg}]$ to calibrate E_{G} bias due to galaxy bias evolution (Reyes et al. 2010b; Pullen et al. 2016). Details we apply for different galaxy surveys including k_{nl} , ℓ_{max} and biases s and b(z)are summarized in Table 1.

The standard deviation of multiple simulations give error estimation about \hat{C}_{ℓ}^{gg} , $\hat{C}_{\ell}^{\kappa g}$ and $\hat{C}_{\ell}^{\kappa \kappa}$ as well as their covariance. We estimate E_G errors following error propagation as

$$\frac{\sigma^{2}(\hat{E}_{g})}{\hat{E}_{g}^{2}} = \frac{\sigma^{2}(\hat{C}_{\ell}^{\kappa g})}{(\hat{C}_{\ell}^{\kappa g})^{2}} + \frac{\sigma^{2}(\beta)}{\beta^{2}} + \frac{\sigma^{2}(\hat{C}_{\ell}^{gg})}{(\hat{C}_{\ell}^{gg})^{2}} - 2Cov(\beta, \hat{C}_{\ell}^{\kappa g})\frac{1}{\hat{C}_{\ell}^{\kappa g}\beta} + 2Cov(\beta, \hat{C}_{\ell}^{gg})\frac{1}{\beta\hat{C}_{\ell}^{gg}} - 2Cov(\hat{C}_{\ell}^{\kappa g}, \hat{C}_{\ell}^{gg})\frac{1}{\hat{C}_{\ell}^{\kappa g}\hat{C}_{\ell}^{gg}}$$
(30)

In our analysis we ignore the term $-2Cov(\beta, \hat{C}_{\ell}^{\kappa g})/[\hat{C}_{\ell}^{\kappa g}\beta]$ since the CMB lensing convergence field, unlike the galaxy overdensity, includes perturbations from LSS at all redshifts. $\hat{C}_{\ell}^{\kappa g}$ therefore should be much less correlated to β than \hat{C}_{ℓ}^{gg} . In order to compute the fifth term, we apply $Cov(\beta, \hat{C}_{\ell}^{gg}) = r\sigma(\hat{C}_{\ell}^{gg})\sigma(\beta)$ where the correlation coefficient r is computed using simulations of the galaxy distribution in redshift space implemented in Pullen et al. (2016). We check that the $2r\sigma(\hat{C}_{\ell}^{gg})\sigma(\beta)/(\beta\hat{C}_{\ell}^{gg})$ term only contributes less than 8% of $\sigma(\hat{E}_g)$ in all cases we consider, so we also ignore this term. A more precise analysis would use full 3D simulations along light cones in order to simulate CMB lensing, galaxy clustering, and RSD simultaneously; however, we save this for future work.

For spectroscopic surveys, we use error predictions of the β forecasted by the surveys themselves. We use $\sigma(\beta) = 0.025\beta$, $\sigma(\beta) = 0.029\beta$ and $\sigma(\beta) = 0.035\beta$ for the whole range for BOSS+eBOSS LRG, BOSS+eBOSS

	b(z)	s	Z	$\operatorname{Area}(deg^2)$	N_{gal}	$k_{nl}(h/Mpc)$	l_{max}
BOSS LRG	1.7/D(z)		0.43 - 0.7	7900	704,000	0.275	380
eBOSS LRG	1.7/D(z)		0.6 - 0.8	7500	300,000	0.299	500
BOSS+eBOSS LRG	1.7/D(z)	0.2	0.43 - 0.8	7500	968,000	0.288	450
eBOSS ELG	1/D(z)	0.48	0.6 - 1.0	1000	189,000	0.318	620
BOSS QSO	$0.53 + 0.29(1+z)^2$		2.1 - 3.5	10,200	175,000	0.611	1000
eBOSS QSO	$0.53 + 0.29(1+z)^2$		0.9 - 3.5	7500	573,000	0.450	1000
BOSS+eBOSS QSO	$0.53 + 0.29(1+z)^2$	0.2	0.9 - 3.5	7500	701,000	0.476	1000
DESI LRG	1.7/D(z)	0.87	0.6 - 1.2	14,000	4.1×10^6	0.312	580
DESI ELG	0.84/D(z)	0.1	0.6 - 1.7	14,000	1.8×10^7	0.352	810
DESI QSO	1.2/D(z)	0.29	0.6 - 1.9	14,000	1.9×10^6	0.400	1000
Euclid (spectro)	0.9 + 0.4z	0.16	0.5 - 2.0	20,000	3.0×10^7	0.326	660
DES	0.9 + 0.4z	0.29	0.0 - 2.0	5,000	2.16×10^8	0.312	580
LSST	0.9 + 0.4z	0.324	0.0 - 2.5	20,000	3.6×10^9	0.330	680
Euclid (photo)	0.9 + 0.4z	0.326	0.0 - 3.7	20,000	1.86×10^9	0.330	690

Table 1. Properties of spectroscopic and photometric surveys in our analysis.

QSO, and eBOSS ELG, respectively (Dawson et al. 2016; Zhao et al. 2016); 4% error in β within $\Delta z = 0.1$ for the DESI survey (DESI Collaboration et al. 2016), and 3% error in β within $\Delta z = 0.1$ for the Euclid spectroscopic survey (Amendola et al. 2013). For photometric surveys, we assume errors for β based on work by Ross et al. (2011) and Asorey et al. (2014). For DES, we use $\sigma(\beta)/\beta =$ $0.17\sqrt{0.1(1+1)/(z_2-z_1)}$, while for LSST and photometric Euclid we expect a volume 4 times larger and thus $\sigma(\beta)/\beta = 0.085\sqrt{0.1(1+1)/(z_2-z_1)}$, where z_2 and z_1 are the upper and lower limit of the redshift distribution.

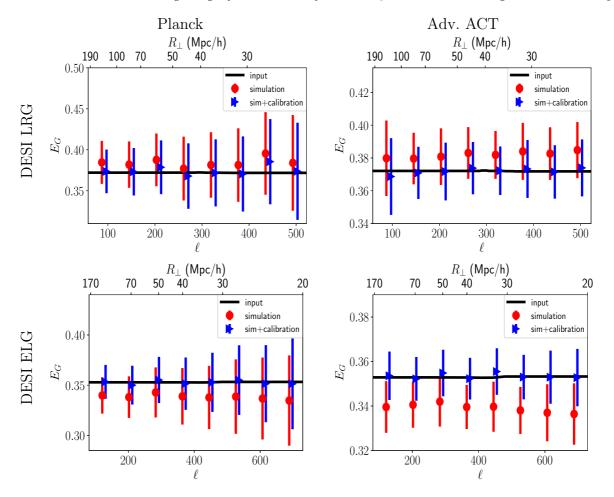
We now present results for the performance of our calibration method assuming that the parameters we use to construct the calibrations are known perfectly with no errors. We use 100 simulations in this analysis, and our results are shown in Figures 4 and 5 and Tables 2 and 3. Each error bar is the standard deviation of 100 simulations in one multipole bin in order to model the error for one realization. We find that for all spectroscopic and photometric survey cases the E_G fractional deviation is less than 5%, while photometric survey cases suffer from a larger deviation on average. Ignoring shot noise from galaxy surveys and lensing noise from CMB surveys, the E_G deviation in all spectroscopic surveys except DESI LRG and DESI ELG surveys cross-correlated with Adv. ACT is much less than the error estimated by simulation. In particular, DESI LRG and ELG may exhibit a magnification bias in E_G that is greater than twice the statistical error. This appears to be caused by DESI's high galaxy density and low clustering bias while maintaining a magnification bias parameter $s \neq 0.4$. For all the photometric surveys, the very high number density causes the magnification bias in E_G to be approximately 4%, much greater than statistical errors, even when cross-correlated with the Planck CMB lensing map. For these cases E_G after calibration is corrected from about 2-4 times the simulation error to well within the errors. We believe this calibration will work increasingly well in future surveys with lower shot noise and lensing noise.

3.2 Calibration tests under parameter uncertainties

Our calibration method depends on the parameters that construct the calibration matching the true values in nature perfectly. In reality, statistical and systematic errors will prevent this; thus, it is important to test how well our calibration method works when any parameters deviate from the true values under reasonable assumptions. The parameters that we consider for this test are cosmological parameters, GR modifications, redshift distribution parameters, and clustering and magnification biases. Although several parameters can deviate at once, biasing our calibration in unforeseen ways, we will only consider cases where one parameter deviates at a time to get a sense of the effect of each deviation.

There are multiple ways to test if our calibration method is stable with respect to these uncertainties. Intuitively, one would assume one set of theoretical parameters to calibrate C_l and multiple sets of possible true parameters to do simulations. However, we will perform the equivalent yet less time-consuming method of generating simulations of \hat{C}_l from one set of true parameters for our universe, then assume multiple sets of mis-identified theoretical parameters to construct calibrations C_l . We consider various parameter mis-identification cases by setting a baseline with all parameters as the true values then shifting them to the upper and lower bound of its uncertainty in order to produce a biased calibration for C_l . In this section we use cosmological parameters with uncertainties $\Omega_m = 0.309 \pm 0.007$, $\Omega_b h^2 = 0.02226 \pm 0.00016, \ \Omega_c h^2 = 0.1193 \pm 0.0014, \ h =$ 0.679 ± 0.007 , $\Omega_k = 0.0000 \pm 0.0020$ according to Alam et al. (2017). The upper and lower limit of each parameter is for the Planck + BOSS BAO survey. Assuming standard deviations for each parameter is proportional to $1/\sqrt{V}$, where V is the survey volume, we apply $\sigma_{DESIELG} = 0.22\sigma_{BAO}$, $\sigma_{LSST} = 0.11 \sigma_{BAO}$, where σ_{BAO} represents parameter uncertainties for Planck + BOSS BAO survey. We assume general relativity for a baseline along with the redshift distributions from DESI ELGs and LSST we use in section 3.1 and expectation values of these cosmological parameters are the true parameters and use them to produce \hat{C}_{ℓ} in simulation.

We choose f(R) gravity and Chameleon gravity to test how modified gravity can influence the calibration performance. It was shown in Pullen et al. (2015) that for functions $\mu(k, z)$ and $\gamma(k, z)$ that modify the Poisson equation and introduce large-scale anisotropic stress, respectively, E_G



Calibrating magnification bias for the E_G statistic to test general relativity 9

Figure 4. Simulated E_G measurements for spectroscopic surveys with and without magnification bias calibration. The first column includes CMB lensing noise from the Planck survey while the second column assumes Adv. ACTPol. The top row is for DESI LRG, while the bottom row is for DESI ELG. We shift data after calibration by $\Delta l = 10$ for reading convenience.

	Theoretical E_G	no noise	Planck	Adv. ACT
BOSS+eBOSS LRG	0.390, 0.89%	-1.21%, 2.28%	-0.64%, 7.13%	-0.38%, 2.77%
BOSS+eBOSS QSO	0.325, 1.22%	-0.69%, 1.08%	2.52%, 13.71%	2.98%, 8.09%
eBOSS ELG	0.369, -1.12%	0.80%, 4.13%	4.02%, 19.35%	2.05%, 7.14%
DESI LRG	0.372, -3.26%	2.95%, 1.21%	3.28%, 3.92%	2.71%, 1.64%
	7		0.64%, 4.01%	0.0032%, 1.67%
DESI ELG	0.353, 4.43%	-4.02%, 0.68%	-4.13%, 3.21%	-3.95%, 1.15%
			-0.12%, 3.06%	0.10%, 1.08%
DESI QSO	0.339, 0.628%	-0.39%, 0.52%	0.10%, 7.88%	0.035%, 3.76%
Euclid	0.365, 0.88%	-0.17%, 0.68%	0.13%, 3.05%	-0.52%, 1.02%

Table 2. Summary of simulation results for spectroscopic surveys. Theoretical E_G column shows the average of E_G from theory in all ranges on the left and averaged $\Delta E_G/E_G$ on the right. E_G values using cross-correlations between galaxy surveys and CMB surveys are averaged over 8 bins in the ranges displayed in Figure 4. The remaining columns display $(\hat{E}_g - E_G^{theory})/E_G^{theory}, \sigma(\hat{E}_g)/E_G^{theory}$ for each case. The upper line in each row corresponds to the averaged simulation result before calibration, the lower line presents averaged simulation result after calibration using Eqs. 21-23. Among all the simulation results, except for DESI LRG and DESI ELG columns, E_G fractional deviation is much smaller than 1σ before calibration, in which case the advantage of calibration is not obvious, so we don't show calibrated results for the purpose of conciseness. The "no noise" column corresponds to averaged results from simulations without considering galaxy shot noise and CMB instrumental noise.

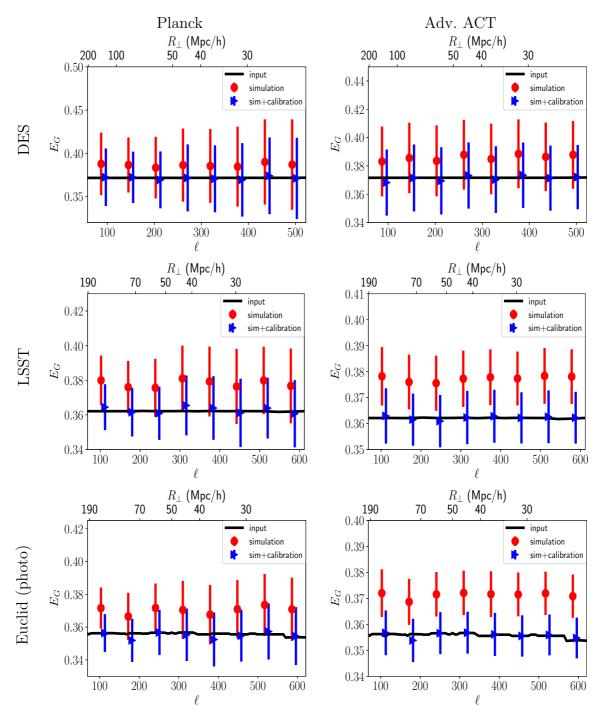


Figure 5. Same as Figure 4 except for the photometric surveys. The rows from top to bottom corresponds to DES, LSST and Euclid (photo) surveys respectively. We shift data after calibration by $\Delta l = 10$ for reading convenience.

is modified according to

$$E_G = \frac{\Omega_{m0}\mu(k,a)[1+\gamma(k,a)]}{2f},$$
 (31)

We set general relativity (GR) as the base parameters, *i.e.* $\gamma = \mu = 1$. For f(R) gravity (Carroll et al. 2004; Song et al. 2007; Tsujikawa 2007; Hojjati et al. 2011)), the relevant val-

ues for the parameters are

$$\mu^{fR}(k,a) = \frac{1}{1 - B_0^{f(R)} a^{s-1}/6} \cdot \left[\frac{1 + (2/3) B_0^{f(R)} a^s \bar{k}^2}{1 + (1/2) B_0^{f(R)} a^s \bar{k}^2} \right]$$
$$\gamma^{fR}(k,a) = \frac{1 + (1/3) B_0^{f(R)} a^s \bar{k}^2}{1 + (2/3) B_0^{f(R)} a^s \bar{k}^2}$$
$$\bar{k} = \frac{c}{H_0} k \tag{32}$$

MNRAS 000, 1–14 (2016)

	Theoretical E_G	no noise	Planck	Adv. ACT
DES	0.372, -4.09%	4.14%, 2.32%	$3.97\%, 4.05\% \\ -0.086\%, 3.69\%$	3.86%, 2.34% -0.12%, 2.22%
LSST	0.362, -4.26%	4.22%, 1.02%	4.42%, 1.83% 0.18%, 1.66%	4.20%, 1.05% 0.023%, 0.99%
Euclid (photo)	0.356, -4.40%	4.33%, 0.84%	$\begin{array}{c} 4.14\%, 1.68\% \\ -0.18\%, 1.52\% \end{array}$	$\begin{array}{c} 4.40\%, 0.86\% \\ 0.062\%, 0.81\% \end{array}$

Table 3. Same as Table 2 except for photometric surveys. We see that these surveys generally have magnification biases over 4% while the calibration removes it efficiently.

In this work we use $B_0^{f(R)} = 1.36 \times 10^{-5}$ (Bel et al. 2015; Xu 2015; Alam et al. 2016), s = 4 (not the magnification bias).

For Chameleon gravity (Khoury & Weltman 2004; Bertschinger & Zukin 2008; Hojjati et al. 2011) we set μ and γ to

$$\mu^{Ch}(k,a) = \frac{1 + \beta_1 \lambda_1^2 k^2 a^s}{1 + \lambda_1^2 k^2 a^s}$$

$$\gamma^{Ch}(k,a) = \frac{1 + \beta_2 \lambda_2^2 k^2 a^s}{1 + \lambda_2^2 k^2 a^s}$$

$$\lambda_2^2 = \beta_1 \lambda_1^2$$

$$\beta_2 = \frac{2}{\beta_1} - 1$$
(33)

In this work we use $\beta_1 = 1.2$, $\lambda_1 = \sqrt{c^2 B_0^{Ch}/(2H_0^2)}$, where $B_0^{Ch} = 0.4$.

We consider $\Omega_k \neq 0$ cases to test the stability of the calibration under Ω_k mis-identification. When the universe is not flat, the coordinate distance can be computed generally as:

$$r = \begin{cases} \chi, & \text{if } \Omega_k = 0\\ \frac{c}{H_0 \sqrt{\Omega_k}} \sinh\left[\frac{\sqrt{\Omega_k} H_0 \chi}{c}\right], & \text{if } \Omega_k > 0\\ \frac{c}{H_0 \sqrt{-\Omega_k}} \sin\left[\frac{\sqrt{-\Omega_k} H_0 \chi}{c}\right], & \text{if } \Omega_k < 0 \end{cases}$$
(34)

To test how redshift distribution parameters affect E_G measurements, we shift center of the redshift distribution μ and FWHM σ by 1%, 5% and 10% respectively to compute theoretical C_l for mis-identified galaxy survey redshift distribution. Specifically speaking, we define

$$\mu = \int f_g(z) z dz \left[\int f_g(z) dz \right]^{-1}, \qquad (35)$$

and apply $f_g(z) \to f_g(z \pm r\mu)$ where r = 1%,5% and 10%. Likewise, we apply $f_g(z) \to f_g(\mu + (z - \mu)(1 + r))$ to study impact of FWHM σ .

In this discussion we will use shorthand 'A cross B' to refer to 'survey A cross-correlated with survey B'. Taking DESI ELG cross Adv. ACT and LSST cross Adv. ACT as examples, we apply our calibration for all parameter misidentification cases and the results are shown in Figure 6 and 7. Data marked by triangle is E_G estimated from simulations where our calibration is not applied. Data marked by circles are calibrated estimation under mis-identified parameters. Data in black are results from true parameters.

For DESI, we find that our calibration method is stable with respect to shifts in most cosmological parameters, as well as for shifts in both the magnification and clustering biases. However, the parameters for the redshift distribution will need to be known at the 1%-level. LSST has a similar story, except that the magnification bias parameter s will also need to be know with 1% precision. The redshift distribution and the magnification bias parameter can be measured directly from the galaxy sample, thus knowing these values precisely enough should be feasible.

Gravity determines redshift space distortion parameter β and brings $\mu(k, a)(\gamma(k, a) + 1)/2$ factors to angular power spectra C_{ℓ} , so it has significant influence on E_G . However, since β is a measurable quantity and $\mu(k, a)(\gamma(k, a) + 1)/2$ factors are very close to unity for f(R) and Chameleon gravity, our calibration method is not sensitive to the tested GR modification.

4 CONCLUSIONS

The E_G statistic is a promising tool to probe GR deviation. Moradinezhad Dizgah & Durrer (2016) questions that E_G may be biased up to 40% due to the lensing magnification effect in surveys collecting high redshift information and therefore loses its interest.

In this work, we show that the lensing magnification is not as significant as Moradinezhad Dizgah & Durrer (2016) proposed. We also show that for BOSS+eBOSS and upcoming DESI, Euclid survey the E_G fractional bias is less than 5%. However, this bias is not necessarily small compared to measurement error due to low shot noise and lensing noise in future surveys. We therefore propose a new calibration method – using the convergence auto power spectrum $C_{\kappa\kappa}$ to estimate the higher order terms contributed by lensing magnification effect. We find the advantage of this calibration is not obvious for surveys with large noise and large growth rate uncertainty. This method calibrates E_G significantly in DESI LRG and ELG cross correlate with Adv. ACT CMB lensing since lensing noise in these surveys are much lower. Since photometric surveys contain greater galaxy number density compared to spectroscopic surveys, which largely suppresses the shot noise, this method can calibrates E_G effectively even for photometric surveys cross correlate with Planck CMB lensing. Of course the calibration performance gets better for Adv. ACT CMB lensing cases. Moreover, this method works stably under variance of H_0 , Ω_k and GR modification, but is sensitive to errors in the redshift distribution and the magnification bias parameter s which are feasible to maintain at a minimal level. This calibration method will be a promising solution to E_G bias due to lensing magnification effect as the precision of future surveys keep increasing.

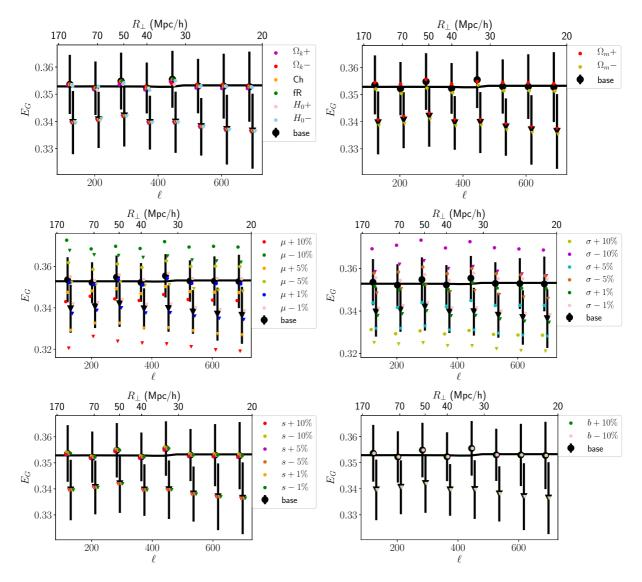


Figure 6. Calibration under cosmological parameters, redshift distribution parameters and GR modification mis-identification for DESI ELG cross Adv. ACT. The dark line is the true E_G value and dark data points are estimated from true parameters. Data marked by triangle are simulation results before calibration. Data marked with circle are simulation results after calibration. In the legend, '+/-' sign means we use upper/lower bound of parameter to compute theoretical angular power spectrum. We shift different data sets by certain amount in order to see them clearly.

ACKNOWLEDGMENTS

We wish to thank A. Dizgah for discussion about the formalism, as well as M. Blanton, S. Ho, and J. Tinker for comments on our manuscript.

$$C_{\ell}^{\kappa g1} = \frac{3H_0^2 \Omega_{m0}}{2c^2} \int_0^\infty dz \frac{W(z_{CMB}, z)}{r^2(z)} f_g(z) \\ \times (1+z)b(z) P\left[\frac{\ell}{r(z)}, z\right] \\ \times \frac{\mu(k, z)(\gamma(k, z) + 1)}{2}$$
(A2)

APPENDIX A: LIMBER APPROXIMATION EXPRESSIONS FOR C_{ℓ}

Here are the expressions we use for the Limber approximation for the various C_{ℓ} 's:

$$C_{\ell}^{g1g1} = \int_{0}^{\infty} dz \frac{H(z)}{cr^{2}(z)} f_{g}^{2}(z) b^{2}(z) P\left[\frac{\ell}{r(z)}, z\right]$$
(A1)

$$C_{\ell}^{g_{1}g_{2}} = \frac{3\Omega_{m0}H_{0}^{2}}{c^{2}} \left(\frac{5}{2}s-1\right) \int_{0}^{\infty} dz_{1}f_{g}(z_{1}) \int_{0}^{z_{1}} dz_{2} \\ \times \frac{W(z_{1}, z_{2})}{r^{2}(z_{2})} (1+z_{2})f(z_{2})b(z_{2}) \\ \times P\left[\frac{\ell}{r(z_{2})}, z_{2}\right] \frac{\mu(k, z_{2})(\gamma(k, z_{2})+1)}{2} \quad (A3)$$

MNRAS 000, 1-14 (2016)

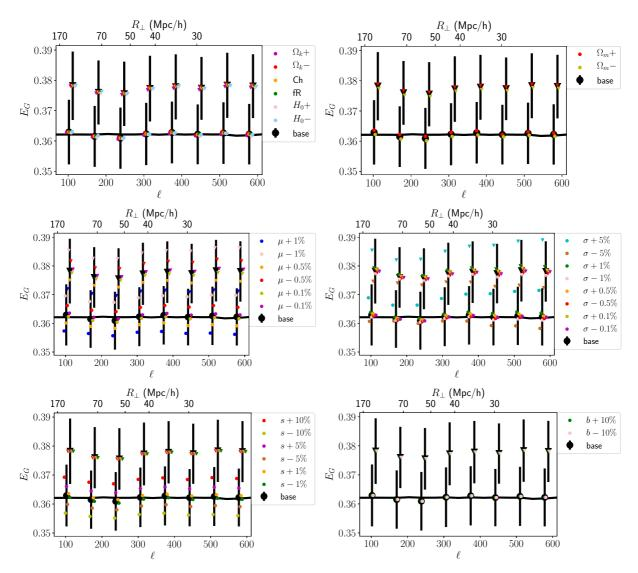


Figure 7. Calibration under cosmological parameters, redshift distribution parameters and GR modification mis-identification for LSST cross Adv. ACT. Notation conventions are same with Figure 6.

$$C_{\ell}^{g2g2} = \left(\frac{3\Omega_{m0}H_0^2}{c^2}\right)^2 \left(\frac{5}{2}s - 1\right)^2 \int_0^\infty dz_1 f_g(z_1) \\ \times \int_0^\infty dz_2 f_g(z_2) \int_0^{\min[z_1, z_2]} \frac{cdz_3}{H(z_3)} (1 + z_3)^2 \\ \times \frac{W(z_1, z_3)W(z_2, z_3)}{r^2(z_3)} P\left[\frac{\ell}{r(z_3)}, z_3\right] \\ \times \left(\frac{\mu(k, z_3)(\gamma(k, z_3) + 1)}{2}\right)^2$$
(A4)

$$C_{\ell}^{\kappa g2} = \frac{1}{2} \left(\frac{3\Omega_{m0} H_0^2}{c^2} \right)^2 \left(\frac{5}{2} s - 1 \right) \int_0^\infty dz_1 f_g(z_1) \\ \times \int_0^{\min[z_1, z_{CMB}]} dz_2 \frac{c}{H(z_2)} (1 + z_2)^2 \\ \times \frac{W(z_1, z_2) W(z_{CMB}, z_2)}{r^2(z_2)} P\left[\frac{\ell}{r(z_2)}, z_2 \right] \\ \times \left(\frac{\mu(k, z_2) (\gamma(k, z_2) + 1)}{2} \right)^2$$
(A5)

$$C_{l}^{\kappa\kappa} = \frac{1}{4} \left(\frac{3\Omega_{m0}H_{0}^{2}}{c^{2}} \right)^{2} \int_{0}^{z_{CMB}} dz \frac{c}{H(z)} \frac{W^{2}(z_{s}, z)}{r^{2}(z)}$$
$$\times (1+z)^{2} P\left[\frac{\ell}{r(z)}, z\right]$$
$$\times \left(\frac{\mu(k, z)(\gamma(k, z) + 1)}{2}\right)^{2}$$
(A6)

here r(z) is given by Eq. 34, $P[\ell/r(z), z] = P[k = \ell/r(z), z]$ and $z_{CMB} = 1100$ is the CMB redshift.

APPENDIX B: MAGNIFICATION BIAS S AND SCHECHTER LUMINOSITY FUNCTION

Following definition of Hildebrandt et al. (2009), lensed cumulative number counts of galaxies N(> f) relates to the original number counts $N_0(> f)$ as:

$$N(>f) = \mu^{-1} N_0(>\mu^{-1}f)$$
(B1)

Assume $N_0(> f)$ can be approximated by power law:

$$N_0(>f) = A f^{-\alpha} \tag{B2}$$

$$N(>f) = \mu^{-1} A \mu^{\alpha} f^{-\alpha} = \mu^{\alpha - 1} N_0(>f)$$
$$\implies \frac{d log N(>f)}{d log f} = -\alpha$$
(B3)

Notice the magnitude m relates to flux f as:

$$m = -2.5log(f) + Const.$$

$$\implies dm = -2.5dlog(f)$$

$$\implies \alpha = -\frac{dlogN(>f)}{dlogf} = 2.5\frac{dlogN(
(B4)$$

Given relation between lensing factor μ and lensing convergence κ : $\mu \approx (1 - \kappa)^{-2}$ Singh et al. (2018), Eq. B3 becomes:

$$N(>f) \approx (1-\kappa)^{-2(\alpha-1)} N_0(>f)$$

$$\approx [1+2(\alpha-1)\kappa] N_0(>f)$$
(B5)

Now it is easy to express the lensed overdensity field to the first order:

$$\delta_g = \frac{N - \bar{N}}{\bar{N}} \approx \frac{N_0 - \bar{N} + 2(\alpha - 1)\kappa N_0}{\bar{N}}$$

$$\approx \delta_{g0} + 2(\alpha - 1)\kappa = \delta_{g0} + (5s - 2)\kappa$$
(B6)

On the other hand, many works follow the definition of luminosity function on Schechter (1976):

$$\Phi(L)dL = \Phi^* \left(\frac{L}{L^*}\right)^{\alpha_{LF}} exp\left(-\frac{L}{L^*}\right) d\left(-\frac{L}{L^*}\right)$$
(B7)

Here $\Phi(L)$ is the number density of galaxies with luminosity L. To compare Eq. B7 with Eq. B2 and find relation between α and α_{LF} , let me transfer $\Phi(L)$ into cumulative number density n(> f) through:

$$n(>f) = \int_{4\pi r^2(\bar{z})f}^{\infty} \Phi(L)dL = \Phi^* \Gamma(1 + \alpha_{LF}, \frac{4\pi f r^2(\bar{z})}{L^*})$$
(B8)

$$\lim_{f \to 0} n(>f) \to -\frac{\Phi^*}{1+\alpha_{LF}} \left(\frac{f\pi r^2(\bar{z})}{L^*}\right)^{1+\alpha_{LF}}$$
(B9)

Since we are only studying a shell located at redshift \bar{z} , cumulative galaxy number counts N(> f) and number density n(> f) are proportional to each other. Compare Eq. B3 with Eq. B9, we have shown that $\alpha = -(1 + \alpha_{LF})$.

REFERENCES

Abazajian K. N., et al., 2016, preprint, (arXiv:1610.02743)

- Aghamousa A., et al., 2016
- Alam S., et al., 2015a, ApJS, 219, 12
- Alam S., Ho S., Vargas-Magaa M., Schneider D. P., 2015b, Monthly Notices of the Royal Astronomical Society, 453, 1754
- Alam S., Ho
 S., Silvestri A., 2016, MNRAS, 456, 3743
- Alam S., et al., 2017, MNRAS, 470, 2617
- Amendola L., et al., 2013, Living Reviews in Relativity, 16, 6
- Asorey J., Crocce M., Gaztaaga E., 2014, Monthly Notices of the Royal Astronomical Society, 445, 2825

- Beck D., Fabbian G., Errard J., 2018, preprint, (arXiv:1806.01216)
- Bel J., Brax P., Marinoni C., Valageas P., 2015, Phys. Rev. D, 91, 103503

Bertschinger E., Zukin P., 2008, Phys. Rev. D, 78, 024015

- Beutler F., et al., 2012, MNRAS, 423, 3430
- Blake C., et al., 2016, MNRAS, 456, 2806
- Böhm V., Sherwin B. D., Liu J., Hill J. C., Schmittfull M., Namikawa T., 2018, preprint, (arXiv:1806.01157)
- Carroll S. M., Duvvuri V., Trodden M., Turner M. S., 2004, Phys. Rev. D, 70, 043528
- Colbert J. W., et al., 2013, ApJ, 779, 34
- Comparat J., et al., 2015, Astron. Astrophys., 575, A40
- DESI Collaboration et al., 2016, preprint, (arXiv:1611.00036)
- Dawson K. S., et al., 2013, AJ, 145, 10
- Dawson K. S., et al., 2016, AJ, 151, 44
- Dvali G., Gabadadze G., Porrati M., 2000, Physics Letters B, 485, 208
- Eisenstein D. J., et al., 2001, AJ, 122, 2267
- Font-Ribera A., McDonald P., Mostek N., Reid B. A., Seo H.-J., Slosar A., 2014, J. Cosmology Astropart. Phys., 5, 023
- Giannantonio T., et al., 2016, Monthly Notices of the Royal Astronomical Society, 456, 3213
- Gil-Marín H., et al., 2018, MNRAS, 477, 1604
- Górski K. M., Hivon E., Banday A. J., Wandelt B. D., Hansen F. K., Reinecke M., Bartelmann M., 2005, ApJ, 622, 759
 Guo Y., et al., 2013, ApJS, 207, 24
- Hamilton A. J. S., 1998, in Hamilton D., ed., Astrophysics and Space Science Library Vol. 231, The Evolving Universe. p. 185 (arXiv:astro-ph/9708102), doi:10.1007/978-94-011-4960-0'17
- Henderson S. W., et al., 2016, Journal of Low Temperature Physics, 184, 772
- Hildebrandt H., van Waerbeke L., Erben T., 2009, A&A, 507, 683
- Hivon E., Górski K. M., Netterfield C. B., Crill B. P., Prunet S., Hansen F., 2002, ApJ, 567, 2
- Hojjati A., Pogosian L., Zhao G.-B., 2011, J. Cosmology Astropart. Phys., 8, 005
- Hou J., et al., 2018, preprint, (arXiv:1801.02656)
- Hsu L.-T., et al., 2014, ApJ, 796, 60
- Kaiser N., 1987, Monthly Notices of the Royal Astronomical Society, 227, 1
- Khoury J., Weltman A., 2004, Physical Review Letters, 93, 171104
- LSST Dark Energy Science Collaboration 2012, preprint, (arXiv:1211.0310)
- Laureijs R., et al., 2011, preprint, (arXiv:1110.3193)
- Leonard C. D., Ferreira P. G., Heymans C., 2015, J. Cosmology Astropart. Phys., 12, 051
- Levi M., et al., 2013, preprint, (arXiv:1308.0847)
- Lewis A., Challinor A., Lasenby A., 2000, ApJ, 538, 473
- Loverde M., Afshordi N., 2008, Phys. Rev. D, 78, 123506
- Montanari F., Durrer R., 2015, JCAP, 1510, 070
- Moradinezhad Dizgah A., Durrer R., 2016, J. Cosmology Astropart. Phys., 9, 035
- Pâris I., et al., 2018, A&A, 613, A51
- Peebles P. J., Ratra B., 2003, Reviews of Modern Physics, 75, 559
- Perlmutter S., et al., 1999, ApJ, 517, 565
- Planck Collaboration et al., 2016a, A&A, 594, A1
- Planck Collaboration et al., 2016b, A&A, 594, A13
- Pourtsidou A., 2016, MNRAS, 461, 1457
- Pullen A. R., Alam S., Ho S., 2015, Monthly Notices of the Royal Astronomical Society, 449, 4326
- Pullen A. R., Alam S., He S., Ho S., 2016, Monthly Notices of the Royal Astronomical Society, 460, 4098

- Reyes R., Mandelbaum R., Seljak U., Baldauf T., Gunn J. E., Lombriser L., Smith R. E., 2010a, Nature, 464, 256
- Reyes R., Mandelbaum R., Seljak U., Baldauf T., Gunn J. E., Lombriser L., Smith R. E., 2010b, Nature, 464, 256
- Ross A. J., Percival W. J., Crocce M., Cabré A., Gaztañaga E., 2011, MNRAS, 415, 2193
- Ross N. P., et al., 2013, ApJ, 773, 14
- Ruggeri R., et al., 2018, preprint, (arXiv:1801.02891)
- Samushia L., et al., 2014, MNRAS, 439, 3504
- Schechter P., 1976, ApJ, 203, 297
- Serra P., Lagache G., Doré O., Pullen A., White M., 2014, A&A, 570, A98
- Singh S., Alam S., Mandelbaum R., Seljak U., Rodriguez-Torres S., Ho S., 2018, preprint, (arXiv:1803.08915)

Song Y.-S., Hu W., Sawicki I., 2007, Phys. Rev. D, 75, 044004

- Tal T., Wake D. A., van Dokkum P. G., van den Bosch F. C., Schneider D. P., Brinkmann J., Weaver B. A., 2012, ApJ, 746, 138
- The Dark Energy Survey Collaboration 2005, ArXiv Astrophysics e-prints,
- Tsujikawa S., 2007, Phys. Rev. D, 76, 023514
- Xu L., 2015, Phys. Rev. D, 91, 063008
- York D. G., et al., 2000, AJ, 120, 1579
- Zarrouk P., et al., 2018, MNRAS, 477, 1639
- Zhang P., Liguori M., Bean R., Dodelson S., 2007, Phys. Rev. Lett., 99, 141302
 - Zhao G.-B., et al., 2016, MNRAS, 457, 2377
 - Zhao G.-B., et al., 2018, preprint, (arXiv:1801.03043)