# Interferometric Observations of the Quiet Sun at 20 and 25 MHz in May 2014.

V.N. Melnik<sup>1</sup> · V.A. Shepelev<sup>1</sup> · S. Poedts<sup>2</sup> · V.V. Dorovskyy<sup>1</sup> · A.I. Brazhenko<sup>3</sup> · H.O. Rucker<sup>4</sup>

© Springer ••••

Abstract Results of solar observations at 20 and 25 MHz by the UTR-2 (*Ukrainian T-shaped Radio telescope of the second modification*) radio telescope in the interferometric session from 27 May to 2 June 2014 are presented. In such a case the different baselines 225, 450, and 675 m between sections of East–West and North–South arms of the radio telescope UTR-2 were used. On 29 May 2014, strong sporadic radio emission consisting of Type III, a Type II and a Type IV bursts was observed. On other days there was no solar radio activity in the decameter range. We discuss the results of observations of such the quiet Sun. Fluxes and sizes of the Sun in East–West and North–South directions were measured. The average fluxes were 1050–1100 Jy and 1480–1570 Jy at 20 and 25 MHz, respectively. Angular sizes of the quiet Sun in equatorial and polar directions were 55' and 49' at 20 MHz and 50' and 42' at 25 MHz. Brightness temperatures of radio emission were  $T_{\rm b} = 5.1 \times 10^5$  K and  $T_{\rm b} = 5.7 \times 10^5$  K at 20 and 25 MHz, respectively.

**Keywords:** Corona, Quiet; Corona, Radio Emission; Radio Emission, Quiet; Solar Diameter

 V.N. Melnik melnik@rian.kharkov.ua
V.A. Shepelev shepelev@rian.kharkov.ua

S. Poedts stefaan.poedts@wis.kuleuven.be

- <sup>1</sup> Institute of Radio Astronomy, Kharkov, Ukraine
- <sup>2</sup> Catholic University of Leuven, Leuven, Belgium
- <sup>3</sup> Institute of Geophysics, Gravimetrical Observatory, Poltava, Ukraine
- <sup>3</sup> Commission for Astronomy, Graz, Austria

# 1. Introduction

The large size of the radio telescope UTR-2 (Ukrainian T-shaped Radio telescope of the second modification) allowed us to use it as an interferometer with baselines between its sections up to 1.6 km in the N–S direction and up to 700 m in the E–W direction (Shepelev, 2015; Melnik et al., 2017). Such interferometers provide the opportunity to define the location of radio emission sources and their sizes at decameter wavelengths if they have sizes from some minutes to tens of minutes. Such sizes are close to those of the quiet Sun (Aubier, Leblanc, and Boischot, 1971; Kundu, Erickson, and Gergely, 1977; Erickson et al., 1977; Bhonsle, Sawant, and Degaonkar, 1979; Abranin and Bazelian, 1986; Thejappa and Kundu, 1992; Sastry, 1994; Subramanian, 2004; Ramesh et al., 2006; Brazhenko et al., 2012; Stanislavsky, Koval, and Konovalenko, 2013) and the sources of Type III bursts (Abranin et al., 1976; Chen and Shawhan, 1978; Bhonsle, Sawant, and Degaonkar, 1979; Abranin et al., 1980; Suzuki and Dulk, 1985; Melnik et al., 2017), Type II bursts (Chen and Shawhan, 1978; Bhonsle, Sawant, and Degaonkar, 1979; Nelson and Melrose, 1985), and Type IV bursts (Gergely and Kundu, 1974; Chen and Shawhan, 1978) in the decameter range. Previously the sizes of these bursts were measured only occasionally at some discrete frequencies, but now we have the opportunity to observe radio emission of different bursts in the whole frequency band from 8 to 33 MHz on a regular basis.

During the period from 27 May to 2 June 2014 there was only one powerful CME on 29 May, accompanied by groups of Type III bursts, a Type II burst and a Type IV burst, which were observed by the radio telescopes UTR-2 and URAN-2 (*Ukrainian Radio interferometer of Academy of Scienses*). The frequency, temporal, and spatial properties of these bursts will be discussed in a follow-up article. On other days, 27, 28, 30, 31 May, and 2 June, the activity of the Sun was low, and only separate weak Type III bursts were observed. This opened the opportunity to study the radio emission of the quiet Sun before and after a CME.

In this article results of interferometric observations of the quiet Sun at frequencies 20 and 25 MHz are presented. Radio emission of the quiet Sun in the wide frequency band had been studied since the 1940s. Mainly it dealt with mm-, cm-, dm-, and m- wavelength bands. There were only rare observations of the quiet Sun at frequencies slightly higher and lower than 30 MHz. The article by Aubier, Leblanc, and Boishot (1971) was one of the first, in which radio emission of the quiet Sun at decameter wavelengths was analyzed. Aubier, Leblanc, and Boischot (1971) observed the Sun with the Arecibo radio telescope and obtained fluxes of  $3300 \pm 500$  Jy and  $4000 \pm 600$  Jy at frequencies 29.3 and 36.9 MHz, respectively. The angular sizes of the Sun in the equatorial plane were  $70' \pm 10'$  and  $53' \pm 5'$ ; the brightness temperatures equaled  $3.8 \times 10^5$  K and  $5 \times 10^5$  K at these frequencies.

In May–June 1976 and April 1977 Kundu, Erickson, and Gergely (1977) observed the Sun by means of the radio telescope at Clark Lake at 26.3 MHz and found the fluxes, sizes, and brightness temperatures of the quiet Sun radio emission to be equal to  $1.6 \pm 0.4 \times 10^3$  Jy,  $56.6' \pm 6'$ ,  $4.7 \times 10^5$  K, respectively.

Observations of the quiet Sun performed by Erickson *et al.* (1977) with this radio telescope in July – August 1977 gave fluxes  $< 1.1 \times 10^3$  Jy,  $1.5 \pm 0.3 \times 10^3$  Jy,  $1.2 \pm 0.2 \times 10^3$  Jy, sizes 55', 50', 48' and brightness temperatures  $5 \times 10^5$  K,  $4.4 \times 10^5$  K,  $2.6 \times 10^5$  K at frequencies 19, 25.8, and 30.9 MHz, respectively. The average angular sizes of the quiet Sun in East–West and North–South directions obtained by the radio heliograph at Clark Lake in September 1986 (Thejappa and Kundu, 1992) equaled 64' and 53', while the brightness temperatures varied from  $0.5 \times 10^5$  K to  $2.5 \times 10^5$  K at 38.5 MHz.

Observing the Sun with the UTR-2 heliograph in 1976-1977 Abranin and Bazelian (1986) found smaller fluxes of 770–990 Jy and sizes 56'-58' at frequency 25 MHz.

At a frequency of 34.5 MHz the quiet Sun was studied many times with the radio telescope in Gauribidanur (India). Observations in August 1983 (Sastry, 1994) showed that the diameter of the quiet Sun was  $3-4 \text{ R}_{\odot}$  and the brightness temperature changed from day to day in the range  $1 \times 10^5 - 7 \times 10^5$  K. Subramanian (2004) observed the angular size in the equatorial plane from 39' to 66' and brightness temperature from  $1 \times 10^5$  K to  $4.5 \times 10^5$  K during the observations in June–July 1986 and in May–June 1987.

During the last solar minimum (2008-2009) the radio emission of the quiet Sun was observed by the radio telescope URAN-2 (Poltava, Ukraine) (Brazhenko *et al.*, 2012). The fluxes obtained were relatively small and equaled 710 and 870 Jy in 2008 and 700 and 860 Jy in 2009 at frequencies 20 and 25 MHz, respectively. In September 2010 the quiet Sun was observed by the UTR-2 radio heliograph (Stanislavsky, Koval, and Konovalenko, 2013), which gave fluxes of 763 and 1094 Jy and  $(E-W) \times (N-S)$  sizes of  $60' \times 50'$  and  $58' \times 42'$  at the same set of frequencies.

We see that for the periods of deep minimum of solar activity and for the years of its increasing phase the measured fluxes, sizes, and brightness temperatures differ significantly. One can say that parameters of the quiet Sun are non-stationary. It is of interest to analyze in what way the sizes of the Sun and its brightness temperatures vary during the 11-year cycle and how these parameters are affected by such strong phenomena as CMEs, which disturb the solar corona. For this reason regular observations of the Sun by UTR-2 in interferometric mode seem to be very promising because of its high sensitivity, large sizes, and wide working frequency range.

In this article we consider the first results obtained in solar observations by UTR-2 in the interferometric regime with different baselines in East–West and North–South directions at frequencies 20 and 25 MHz aimed to obtain reliable data concerning the time before and after CME, which occurred on 29 May 2014.

#### 2. Radio Telescopes

The UTR-2 radio telescope is situated near Kharkiv (Ukraine). This is a T-shape antenna array with two arms, the East–West and North–South. The East–West arm has a length of 900 m and a width of 39.3 m and consists of 600 dipoles (Figure 1). The North-South arm with length of 1860 m and width of 53 m consists of 1440 dipoles (Braude *et al.*, 1978; Konovalenko *et al.*, 2016). All

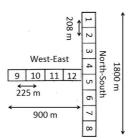


Figure 1. Layout of the UTR-2 radio telescopes.

dipoles are grouped in four (East–West) and eight (North–South) sections, which can be operated separately. The beam of each section is  $4^{\circ} \times 15^{\circ}$  and the beam of the whole antenna is  $25' \times 25'$  at a frequency 25 MHz. The total area of the radio telescope comprises about 140,000 m<sup>2</sup>. The working frequency band of the UTR-2 is 8–33 MHz. The spectral analyzers at the interferometric observations are operating at frequencies 20 and 25 MHz with frequency width of 250 kHz.

Observations in the interferometric regime by the UTR-2 radio telescope were supported by observations of the URAN-2 radio telescope.

The URAN-2 radio telescope is near Poltava (Ukraine) (Brazhenko *et al.*, 2005). This is a rectangular array with an effective area of 28,000 m<sup>2</sup> operated in the frequency band of 8–33 MHz. This antenna array has a size of 238 m in East–West direction and 118 m in North–South direction and a beam size of  $3.5^{\circ} \times 7^{\circ}$  at a frequency of 20 MHz. The recording of signals is performed with a digital spectrum analyzer (DSPz) (Ryabov *et al.*, 2010), which allows us to carry out observations with time–frequency resolution of 4 kHz – 100 ms, and dynamic range of 90 dB in the frequency band of 8–32 MHz.

Because sections of UTR-2 have independent outputs there is an opportunity to shape interferometers with different baselines. We used baselines between neighboring sections (225 m), over one section (450 m), and over two sections (675 m) of the East–West and North–South arms.

The angular size of a radio emission source is defined by the analysis of the visibility function (Thompson, Moran, and Swenson, 2001). Figure 2 shows visibility functions  $[\gamma]$  of sources with different sizes for interferometers with different baselines [L] at 25 MHz according to the equation

$$\gamma = \exp[-(\frac{\pi\theta L}{2\lambda\sqrt{\ln 2}})^2] \tag{1}$$

where  $\theta$  is the half flux angular size and  $\lambda$  is the wavelength at which observations are carried out. It can be seen that sources with angular sizes from some minutes to tens of minutes can be measured by the interferometers of UTR-2. Since the sizes of the quiet Sun at decameter wavelengths equal tens of minutes and sources of bursts are less than or equal to those of the quiet Sun (Bhonsle, Sawant, and Degaonkar, 1979) then such interferometers can be effective for measurements of sizes in the wide frequency band from 8 to 32 MHz.

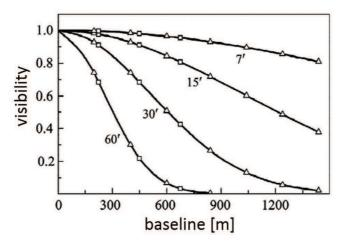


Figure 2. Dependences of visibility functions for Gaussian sources of different sizes versus baseline of UTR-2 interferometers in E–W (squares) and N–S (triangles) directions at 25 MHz.

### 3. Observations

Observations were carried out from 27 May to 2 June 2014 by ten minute scans at angles  $\pm$  two hours from culmination. For calibration the source 3C144 was used. In the observational period this source had the same declination and one hour separation in right ascension from the Sun, so after every two solar scans the interferometer beam was directed to the 3C144.

As has been said above, these observations were supported also by observations with the URAN-2 radio telescope in the frequency band of 8–32 MHz. The dynamic spectra of solar radio emission on the day before and the day after the CME ejected are presented in Figure 3. It can be seen that on these days there was no important radio activity in the decameter range. At the same time there were some active regions on the solar disk (Figure 4). The CME on 29 May 2014 was ejected in the north east direction and was accompanied by groups of Type III, a Type II, and a Type IV bursts observed by both UTR-2 and URAN-2 radio telescopes. Consideration of their properties including sizes of their sources and their locations will be presented in the next article. Here we discuss the radio emission fluxes of the quiet Sun and its sizes before and after the CME.

Solar radio emission in the period 27-30 May 2014 was observed by the interferometer consisting of East–West sections with baselines 225, 450, and 675 m. In the period from 31 May to 2 June the interferometer consisting of North–South sections were used with the same baselines. Thus the sizes of the quiet Sun in the equatorial and polar directions were measured on 27-30 May and from 31 May to 2 June, correspondingly. Average visibilities were derived from the scans without interferences and close to noon. These values did not change significantly from day to day, so the average visibilities for 27, 28, 30 May (East–West direction) and 31 May, 2 June (North–South direction) are presented in Figure 5.

Supposing Gaussian distributions of the quiet Sun brightness, the curves were derived from the observational data according to Equation 1. Corresponding

V.N. Melnik et al.

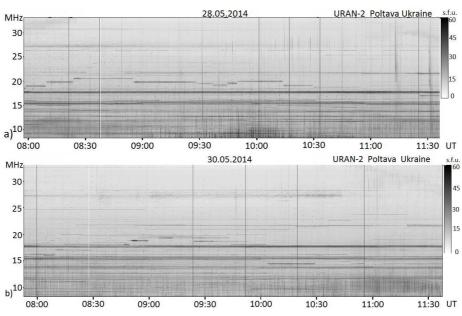


Figure 3. The dynamic spectra of radio emission of the Sun on 28 May (a) and 30 May (b) 2014 in the frequency band of 8-33 MHz according to the URAN-2 radio telescope.




Figure 4. Disk of the Sun on 27 May and 30 May 2014 according to SOHO (the *Extreme ultraviolet Imaging Telescope* at 304 Å).

angular sizes of the quiet Sun in East–West and North–South directions at frequencies 20 and 25 MHz are summarized in Table 1. These sizes are close to those obtained by Kundu, Erickson, and Gergely (1977) in interferometric observations by the radio telescope at Clark Lake, although those observations were carried out in the years of minimum solar activity. At the same time heliograph measurements (Abranin and Bazelian, 1986; Stanislavsky, Koval, and Konovalenko, 2013) gave slightly larger sizes in both directions. Determination of



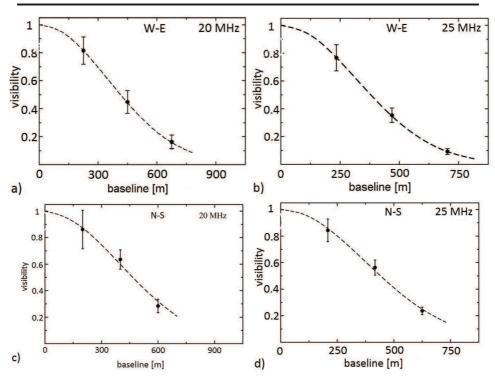


Figure 5. Visibility functions of the quiet Sun in East–West (27, 28 and 30 May) (a,b) and North–South (31 May, 2 June) (c,d) directions at 20 and 25 MHz.

the sizes by the method in which the radio source is passing through the antenna beam as was reported by Aubier, Leblanc, and Boischot (1971), Sastry (1994), Subramanian (2004), and Ramesh et al. (2006), gave probably larger sizes. A distinction of sizes can be connected with their dependences on the activity of the Sun. Thus regular observations with different methods are required to define the solar sizes as a function of time and solar activity. Under the assumption that the sizes of the quiet Sun did not change significantly during the week of our observations its compression factor (polar to equatorial size ratio) was 0.89 and 0.84 at 20 and 25 MHz, respectively. These values are close to those obtained by van de Hulst (1947). Measured fluxes of the quiet Sun were calibrated by the source 3C144 whose flux is well known and equals 3000 Jy at a frequency of 25 MHz (Bobeiko et al., 1979). Observations were carried out in such a way that during 20 minutes (two scans) the interferometer beam was pointed at the Sun and after that it followed the source 3C144. The average flux per day was defined on the scan near the local noon. Figure 6 shows that the fluxes before and after the CME were practically the same.

The measured fluxes were comparable to the fluxes obtained by Erickson *et al.* (1977) at the radio telescope at Clark Lake and significantly smaller than those from observations by Arecibo (Aubier, Leblanc, and Boischot, 1971) and significantly larger than fluxes registered by the UTR-2 and URAN-2 radio telescopes (Abranin and Bazelian, 1986; Brazhenko *et al.*, 2012; Stanislavsky,

	E–W direction		N–S direction	
frequency [MHz]	size [min]	flux [Jy]	size [min]	flux [Jy]
20	$55 \pm 4$	$1050\pm150$	$49 \pm 3$	$1100\pm230$
25	$50 \pm 3$	$1480 \pm 130$	$42\pm2$	$1570 \pm 190$

Table 1. Sizes and fluxes of the quiet Sun at 20 and 25 MHz according to observations on 27 May-2 June 2014.

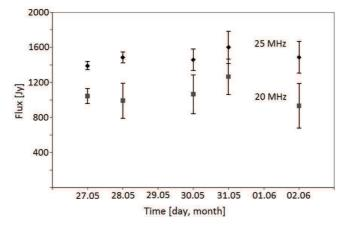


Figure 6. Fluxes of the quiet Sun at frequencies 20 and 25 MHz from 27 May to 2 June 2014.

Koval, and Konovalenko, 2013). In the last cases observations were conducted at minimum of solar activity so the difference seems understandable.

#### 4. Discussion

The brightness temperature of the quiet Sun is defined by the equation (Aubier, Leblanc, and Boischot, 1971)

$$T_{\rm b} = 5.5 \times 10^{29} \frac{\lambda^2 S}{\theta_{\rm W} \theta_{\rm N}} \tag{2}$$

where S is the flux [  $Wm^{-2}Hz^{-1}$ ],  $\theta_W$ ,  $\theta_N$  are diameters [minutes] in equatorial and polar directions and  $\lambda$  is the wavelength [m]. Using the average fluxes and sizes obtained at frequencies 20 and 25 MHz, we get for brightness temperatures of the quiet Sun  $T_b = 5.1 \times 10^5$  K and  $T_b = 5.7 \times 10^5$  K at these frequencies. These values, as well as temperatures derived by other authors, are noticeably smaller than the temperature of the coronal plasma, which usually is supposed to be equal to  $T_e = 10^6$  K. Such a difference can be explained by scattering of electromagnetic waves on the density inhomogeneity of coronal plasma. Such a supposition was stated first by Aubier, Leblanc, and Boischot (1971) and then was discussed many times (Abranin and Bazelian, 1986; Thejappa and Kundu, 1992; Subramanian, 2004; Thejappa and MacDowall, 2008). Thejappa and MacDowall (2008) recently studied in details an influence of processes of scattering in the solar corona on brightness temperatures and sizes of the quiet Sun at low frequencies by the Monte Karlo method supposing Kolmogorov and flat spectra of random density fluctuations. They obtained that brightness temperatures of the quiet Sun at 30 MHz can be as low as  $1.5 \times 10^5 - 4.5 \times 10^5$  K and it can be even much less at lower frequencies. Thus our brightness temperatures 5- $6 \times 10^5$  K can be explained by scattering in the solar corona as stated by other authors (Aubier, Leblanc, and Boischot, 1971; Abranin and Bazelian, 1986; Thejappa and Kundu, 1992). It is worth to say that there exists another point of view (Sastry, 1994; Subramanian, 2004; Ramesh et al., 2006), according to which a high level of density fluctuations leads to very high sizes of the quiet Sun. But Thejappa and MacDowall (2008) using Monte Karlo method found that obtained sizes are close to observed ones. We consider that choosing of level of density fluctuations, their inner and outer scales, and their degree of asymmetry can give reasonable values of brightness temperatures and sizes at different frequencies and vice versa. We plan to observe the quiet Sun in the whole working frequency band of UTR-2 radio telescope, 8-32 MHz, and using different methods including Monte Karlo method to find parameters of density fluctuations in the solar corona at heights 0.5-2  $R_{\odot}$ . Concerning the sizes obtained, it is worth pointing out that the radii of the quiet Sun are close to the distances from the Sun at which the local plasma frequency is equal to the corresponding observed frequency of radio emission in the Baumbach–Allen model (Allen, 1947) (Figure 7). At the same time we see (Figure 7) that observational points are situated notably below the Newkirk model  $n(r) = n_0 10^{4.32R_{\odot}/r}$   $(n_0 = 4.2 \times 10^4 cm^{-3})$ , and r is the distance from the Sun) (Newkirk, 1961), which agreed with the Mann's model (Mann *et al.*, 1999) for coronal plasma temperature,  $T_{\rm e} = 1.9 \times 10^6$  K.

## 5. Conclusion

Interferometric observations of the quiet Sun with the UTR-2 radio telescope showed that they can be used for the determination of the quiet Sun parameters such as fluxes, sizes, and brightness temperatures at heights  $0.5-2R_{\odot}$ . From this point of view it is of current interest to regularly observe the quiet Sun in the decameter range. During the first observations in interferometric session at the radio telescope UTR-2 it was shown that:

- Gaussian distribution of the quiet Sun intensity is a good approximation;

- brightness temperatures of the quiet Sun are  $T_{\rm b} = 5.1 \times 10^5$  K and  $T_{\rm b} = 5.7 \times 10^5$  K at 20 and 25 MHz, correspondingly, and they are smaller than the temperature of the coronal plasma;

- obtained radii of the quiet Sun at 20 and 25 MHz are close to distances from the Sun of corresponding local plasma frequencies in the Baumbach–Allen solar corona;

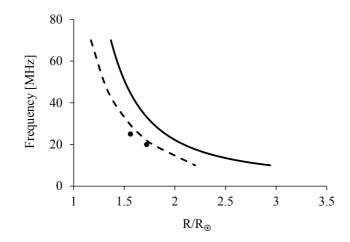


Figure 7. Baumbach–Allen (dashed) and Newkirk (solid) models and radii of the quiet Sun according to observations presented.

- compression factor of the quiet Sun is about 0.85-0.9 in the decameter range;

- radio fluxes of the quiet Sun at 20 and 25 MHz are practically the same on the days before and after a CME.

**Acknowledgments** The work was partially financed in the frame of FP7 project SOLSPANET (FP7-PEOPLE-2010-IRSES-269299).

# **Disclosure of Potential Conflicts of Interest**

The authors declare that they have no conflicts of interest.

# References

- Abranin, E.P., Bazelian, L.L.: 1986, Decameter radiation of the quiet Sun. Kharkov Izdanie IRE AN USSR, 393.
- Abranin, E.P., Bazelian, L.L., Goncharov, N.I., Zaitsev, V.V., Zinichev, V.A., Rapoport, V.O., Tsybko, I.G.: 1976, Angular sizes of sources of solar radio bursts in the decameter range. *Sov. Astron.* 19, 602. ADS.
- Abranin, E.P., Bazelian, L.L., Goncharov, N.I., Zaitsev, V.V., Zinichev, V.A., Rapoport, V.O., Tsybko, I.G.: 1980, Positions of solar storm burst sources by observations with a heliograph based on the UTR-2 antenna at 25 MHz. Solar Phys. 66, 393. DOI. ADS.
- Allen, C.W.: 1947, Interpretation of Electron Densities from Corona Brightness. Mon. Not. Roy. Astron. Soc. 107, 426. DOI. ADS.
- Aubier, M., Leblanc, Y., Boischot, A.: 1971, Observations of the Quiet Sun at Decameter Wavelengths - Effects of Scattering on the Brightness Distribution. Astron. Astrophys. 12, 435. ADS.
- Bhonsle, R.V., Sawant, H.S., Degaonkar, S.S.: 1979, Exploration of the solar corona by high resolution solar decametric observations. *Space Sci. Rev.* 24, 259. DOI. ADS.

- Bobeiko, A.L., Bovkoon, V.P., Braude, S.I., Megn, A.V., Sergienko, I.I.: 1979, Measurements of radio emission from the compact source in the Crab nebula with the Uran-1 interferometer at 16.7, 20 and 25 MHz. Astrophys. Space Sci. 66, 211. DOI. ADS.
- Braude, S.I., Megn, A.V., Riabov, B.P., Sharykin, N.K., Zhuk, I.N.: 1978, Decametric survey of discrete sources in the Northern sky. I - The UTR-2 radio telescope: Experimental techniques and data processing. Astrophys. Space Sci. 54, 3. DOI. ADS.
- Brazhenko, A.I., Bulatsen, V.G., Vashchishin, R.V., Frantsuzenko, A.V., Konovalenko, A.A., Falkovich, I.S., Abranin, E.P., Ulyanov, O.M., Zakharenko, V.V., Lecacheux, A., Rucker, H.: 2005, New decameter radiopolarimeter URAN-2. *Kinematika i Fizika Nebesnykh Tel*, *Suppl.* 5, 43. ADS.
- Brazhenko, A.I., Koval, A.A., Konovalenko, A.A., Stanislavsky, A.A., Abranin, E.P., Dorovsky, V.V., Melnik, V.N., Vashchishin, R.V., Frantsuzenko, A.V., Borysyuk, O.V.: 2012, Peculiarity of Continuum Emission from the Upper Solar Corona at Decameter Wavelengths. *Radio Phys. and Radio Astron.* 3, 187. DOI. ADS.
- Chen, H.S.-L., Shawhan, S.D.: 1978, Structure and evolution of solar radio bursts at 26.4 MHz. Solar Phys. 57, 205. DOI. ADS.
- Erickson, W.C., Kundu, M.R., Mahoney, M.J., Gergely, T.E.: 1977, Determination of the decameter wavelength spectrum of the quiet sun. *Solar Phys.* 54, 57. DOI. ADS.
- Gergely, T.E., Kundu, M.R.: 1974, Decameter Type IV Bursts Associated with Coronal Transients. Solar Phys. 34, 433. DOI. ADS.
- Konovalenko, A., Sodin, L., Zakharenko, V., Zarka, P., Ulyanov, O., Sidorchuk, M., Stepkin, S., Tokarsky, P., Melnik, V., Kalinichenko, N., Stanislavsky, A., Koliadin, V., Shepelev, V., Dorovskyy, V., Ryabov, V., Koval, A., Bubnov, I., Yerin, S., Gridin, A., Kulishenko, V., Reznichenko, A., Bortsov, V., Lisachenko, V., Reznik, A., Kvasov, G., Mukha, D., Litvinenko, G., Khristenko, A., Shevchenko, V.V., Shevchenko, V.A., Belov, A., Rudavin, E., Vasylieva, I., Miroshnichenko, A., Vasilenko, N., Olyak, M., Mylostna, K., Skoryk, A., Shevtsova, A., Plakhov, M., Kravtsov, I., Volvach, Y., Lytvinenko, O., Shevchuk, N., Zhouk, I., Bovkun, V., Antonov, A., Vavriv, D., Vinogradov, V., Kozhin, R., Kravtsov, A., Bulakh, E., Kuzin, A., Vasilyev, A., Brazhenko, A., Vashchishin, R., Pylaev, O., Koshovyy, V., Lozinsky, A., Ivantyshin, O., Rucker, H.O., Panchenko, M., Fischer, G., Lecacheux, A., Denis, L., Coffre, A., Grießmeier, J.-M., Tagger, M., Girard, J., Charrier, D., Briand, C., Mann, G.: 2016, The modern radio astronomy network in Ukraine: UTR-2, URAN and GURT. *Exp. Astron.* 42, 11. DOI. ADS.
- Kundu, M.R., Erickson, W.C., Gergely, T.E.: 1977, Observations of the quiet sun at meter and decameter wavelengths. Solar Phys. 53, 489. DOI. ADS.
- Mann, G., Jansen, F., MacDowall, R.J., Kaiser, M.L., Stone, R.G.: 1999, A heliospheric density model and type III radio bursts. Astron. Astrophys. 348, 614. ADS.
- Melnik, V., Shepelev, V., Brazhenko, A., Dorovskyy, V., Rucker, H., Stefaan, S.: 2017, Interferometer Observations of Solar Type III Bursts by the Radio Telescope UTR-2. Sun Geosphere 12, 105. ADS.
- Nelson, G.J., Melrose, D.B.: 1985, In: McLean, D.J., Labrum, N.R. (eds.) *Type II bursts*, Cambridge University Press, Cambridge, 333. ADS.
- Newkirk, G. Jr.: 1961, The Solar Corona in Active Regions and the Thermal Origin of the Slowly Varying Component of Solar Radio Radiation. Astrophys. J. 133, 983. DOI. ADS.
- Ramesh, R., Nataraj, H.S., Kathiravan, C., Sastry, C.V.: 2006, The Equatorial Background Solar Corona during Solar Minimum. Astrophys. J. 648, 707. DOI. ADS.
- Ryabov, V.B., Vavriv, D.M., Zarka, P., Ryabov, B.P., Kozhin, R., Vinogradov, V.V., Denis, L.: 2010, A low-noise, high-dynamic-range, digital receiver for radio astronomy applications: an efficient solution for observing radio-bursts from Jupiter, the Sun, pulsars, and other astrophysical plasmas below 30 MHz. Astron. Astrophys. 510, A16. DOI. ADS.
- Sastry, C.V.: 1994, Observations of the continuum radio emission from the undisturbed Sun at a wavelength of 8.7 meters. *Solar Phys.* **150**, 285. DOI. ADS.
- Shepelev, V.A.: 2015, Determination of Angular Parameters of the Sources of Solar Radio Emission at Decameter Wavelengths. *Radio Phys. and Radio Astron.* 20, 20. DOI. ADS.
- Stanislavsky, A.A., Koval, A.A., Konovalenko, A.A.: 2013, Low-frequency heliographic observations of the quiet Sun corona. Astron. Nach. 334, 1086. DOI. ADS.
- Subramanian, K.R.: 2004, Brightness temperature and size of the quiet Sun at 34.5 MHz. Astron. Astrophys. 426, 329. DOI. ADS.
- Suzuki, S., Dulk, G.A.: 1985, In: McLean, D.J., Labrum, N.R. (eds.) Bursts of Type III and Type V, Cambridge University Press, Cambridge, 289. ADS.

Thejappa, G., Kundu, M.R.: 1992, Unusually low coronal radio emission at the solar minimum. Solar Phys. 140, 19. DOI. ADS.

Thejappa, G., MacDowall, R.J.: 2008, Effects of Scattering on Radio Emission from the Quiet Sun at Low Frequencies. Astrophys. J. 676, 1338. DOI. ADS.
Thompson, A.R., Moran, J.M., Swenson, G.W. Jr.: 2001, Interferometry and Synthesis in

Radio Astronomy, 2nd Ed., John Wiley and Sons, New York. ADS. van de Hulst, H.C.: 1947, Zodiacal Light in the Solar Corona. Astrophys. J. 105, 471. DOI. ADS.