LETTER TO THE EDITOR

# A cosmic dance at $z \sim 3$ : Detecting the host galaxies of the dual AGN system LBQS 0302–0019 and Jil with HAWK-I+GRAAL\*

B. Husemann<sup>1</sup>, R. Bielby<sup>2</sup>, K. Jahnke<sup>1</sup>, F. Arrigoni-Battaia<sup>3</sup>, G. Worseck<sup>4</sup>, T. Shanks<sup>2</sup>, J. Wardlow<sup>2</sup>, and J. Scholtz<sup>2</sup>

Max Planck Institute for Astronomy, Königstuhl 17, D-69117 Heidelberg, Germany, e-mail: husemann@mpia.de

2 Centre for Extragalactic Astronomy, Durham University, South Road, Durham, DH1 3LE, UK

3 European Southern Observatory, Karl-Schwarzschild-Str. 2, D-85748 Garching bei München, Germany

<sup>4</sup> Institut für Physik und Astronomie, Universität Potsdam, Karl-Liebknecht-Str. 24/25, D-14476 Potsdam, Germany

#### ABSTRACT

We recently discovered that the luminous radio-quiet QSO LBQS 0302–0019 at z = 3.286 is likely accompanied by an obscured AGN at 20 kpc projected distance, which we dubbed Jil. It represents the tightest candidate obscured/unobscured dual AGN system at z > 3. To verify the dual AGN scenario we obtained deep  $K_s$  band (rest-frame V band) imaging with the VLT/HAWK-I+GRAAL instrument at 0".4 resolution during science verification in January 2018. Indeed, we detect the individual host galaxies of the QSO and Jil with estimated stellar masses of  $\log(M_{\star}/M_{\odot}) = 11.4 \pm 0.5$  and  $\log(M_{\star}/M_{\odot}) = 10.9 \pm 0.5$ , respectively. Near-IR spectra obtained with VLT-KMOS reveal a clear [O m]  $\lambda$ 5007 line detection at the location of Jil which does not contribute significantly to the K<sub>s</sub> band flux. Both observations therefore corroborate the dual AGN scenario. A comparison to Illustris cosmological simulations suggests a parent halo mass of  $\log(M_{halo}/M_{\odot}) = 13.2 \pm 0.5$  for this interacting galaxy system, corresponding to a very massive dark matter halo

Key words. Galaxies: interactions - Galaxies: high-redshift - large-scale structure of Universe - Instrumentation: adaptive optics -

<sup>3</sup> European Southern Observatory, Karl-Schwarzschild-Str. 2, D-<sup>4</sup> Institut für Physik und Astronomie, Universität Potsdam, Karl-I We recently discovered that the luminous radio-quiet QSO LBQ AGN at 20 kpc projected distance, which we dubbed *Jil*. It repress at z > 3. To verify the dual AGN scenario we obtained deep  $K_s$  ba instrument at 0':4 resolution during science verification in January' *Jil* with estimated stellar masses of log( $M_*/M_{\odot}$ ) = 11.4 ± 0.5 and with VLT-KMOS reveal a clear [O m] *J*:5007 line detection at the le flux. Both observations therefore corroborate the dual AGN scena parent halo mass of log( $M_{halb}/M_{\odot}$ ) = 13.2 ± 0.5 for this interacting at that epoch. **Key words.** Galaxies: interactions - Galaxies: high-redshift - lar quasars: individual: LBQS0302-0019 **1. Introduction** Major mergers were initially thought to be one of the main trig-gering mechanisms for luminous quasi-stellar objects (QSO, e.g. Sanders et al. 1988; Canalizo & Stockton 2001; Hopkins et al. 2005). While major mergers certainly promote gas fueling to-wards the centers of galaxies in merging systems (e.g. Di Mat-teo et al. 2005; Springel et al. 2005), it is currently heavily de-bated whether this is really the dominant mode for fueling super-massive black holes (SMBHs) and triggering the most luminous QSOs (e.g. Cisternas et al. 2011; Kocevski et al. 2012; Mecht-ley et al. 2016). For QSOs at z > 6, a [C II] survey with ALMA revealed that luminous QSOs exhibit an excess in the number counts of massive companion galaxies within <100kpc (Decarli et al. 2017), suggesting that dense environments and interactions might play an important role in the rapid evolution of the first SMBH systems in the Universe. However, for these systems, only one of the expected SMBHs in the merging galaxies is usu-ally seen to be active. Recently, we discovered with MUSE at the VLT that the lu-minous radio-quiet QSO LBQS 0302–0019 is accompanied by a luminous He u emitter dubbed *III* about 2''9 (200kpc) awar

Recently, we discovered with MUSE at the VLT that the luminous radio-quiet QSO LBQS 0302-0019 is accompanied by a luminous He II emitter, dubbed Jil, about 2".9 (20 kpc) away (Husemann et al. 2018). The emission of Jil is best-explained by an embedded obscured active galactic nucleus (AGN), so that the system represents the tightest unobscured/obscured AGN pair at z > 3. Frey & Gabányi (2018) analyzed archival Very Large Array radio images which reveal radio emission at the location of LBQS 0302-0019 but not at the position of Jil. This is expected given the expected AGN luminosity ratio and depth of the radio data. The current radio data therefore do not provide additional constraints on the nature of Jil and high-resolution X-ray observations with Chandra have not been obtained so far.

In this Letter we present K-band spectroscopy and adaptiveoptics assisted imaging confirming the presence of a massive host galaxy at the location of Jil as a necessary requirement for the dual AGN scenario. Furthermore, we estimate the associated halo mass of this system based on one of the current hydro-dynamical numerical simulations.

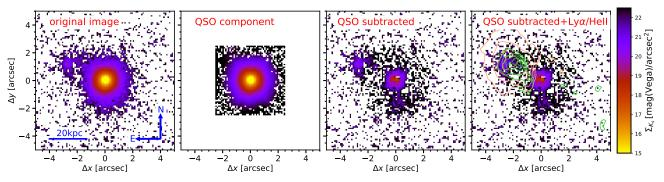
We adopt a flat cosmology with  $\Omega_m = 0.3$ ,  $\Omega_{\Lambda} = 0.7$ , and  $H_0 = 70 \,\mathrm{km \, s^{-1} \, Mpc^{-1}}$ . The physical scale at z = 3.286 is 7.48 kpc  $\operatorname{arcsec}^{-1}$  and magnitudes are given in the Vega system.

# 2. Observations and data reduction

### 2.1. VLT/HAWK-I+GRAAL K<sub>s</sub> band imaging

We targeted this dual AGN system during the science verification (SV) with the GRound-layer Adaptive optics Assisted by Laser instrument (GRAAL, Paufique et al. 2010), which provides a seeing enhancer for the wide-field near-infrared imager HAWK-I (Casali et al. 2006) at the Very Large Telescope (VLT). HAWK-I covers a  $7'.5 \times 7'.5$  field-of-view (FoV) using an array of  $2 \times 2$  Hawaii-2RG detectors with a 15" gap between the four quadrants. We observed LBQS 0302-0019 in the  $K_s$  band during the SV run from 2-5 January 2018. The observations were split into 2 separate observing blocks consisting of 12 dithered pointings with  $20 \times 10$  s exposures each. The QSO was centered in quadrants 1 and 3 of the detector array in the respective observing blocks, which amounts to 4800 s on source exposure time.

Based on observations collected at the European Organisation for Astronomical Research in the Southern Hemisphere under ESO programme(s) 60.A-9471(A) and 100.A-0134(B).



**Fig. 1.**  $K_s$  band image from VLT/HAWK-I of LBQS 0302–0019 and *Jil* with a spatial resolution of 0.4 (full width at half maximum, FWHM). From left to right we present a) the original  $K_s$  band image, b) the PSF taken from a nearby star properly scaled to the QSO based on the best-fit GALFIT model, c) the residual image after QSO component subtraction and d) the residual image with overplotted Ly $\alpha$  contours (red) at 0.2, 0.4, 0.6, 0.8 × 10<sup>-16</sup> erg s<sup>-1</sup> cm<sup>-2</sup> arcsec<sup>-2</sup> and He II  $\lambda$ 1640 contours (green) at 0.4, 0.6, 0.8, 1.0, 1.2 × 10<sup>-17</sup> erg s<sup>-1</sup> cm<sup>-2</sup> arcsec<sup>-2</sup> from the VLT-MUSE observations (Husemann et al. 2018) with a spatial resolution of 1″ (FWHM). Strong PSF residuals from the QSO in the Ly $\alpha$  and He II contours have been masked out for clarity.

The data were reduced with the standard ESO pipeline for HAWK-I. The photometric zero-point for the combined observations were determined through aperture photometry of two bright 2MASS stars in the common field of the two pointings. We consider that the photometric zero-point ( $m_{K_s,0} = 22.73$  mag) estimated this way has an intrinsic uncertainty of 0.1 mag. An image cutout of the dual AGN system region is shown in Fig. 1 and clearly reveals a prominent continuum source right at the expected location of *Jil* at a spatial resolution of 0.4 (FWHM).

#### 2.2. KMOS NIR integral-field spectroscopy

We also observed the dual AGN system with the K-band Multi Object Spectrograph (KMOS, Sharples et al. 2013). The KMOS data were taken on 27th of January 2018 as part of a back-up program of the VLT LBG Redshift Survey (VLRS; Bielby et al. 2013, 2017), intended to fill gaps in the guaranteed observing time due to pointing restrictions, sub-optimal sky conditions and gaps in the distribution of primary target fields on the sky.

KMOS is a NIR multi-object integral field unit (IFU) instrument mounted on VLT UT4. It consists of 24 individual 2".8×2".8 IFUs (with pixel scales of 0".2). Only two of the IFUs were used to cover the dual AGN system. For these observations, KMOS was operated with the *HK* grism in place, providing wavelength coverage from 1.484  $\mu$ m to 2.442  $\mu$ m with spectral resolution ranging from *R* ~ 1500 to *R* ~ 2500 correspondingly.

Observations were taken in nod-to-sky mode with an ABAABAAB pattern, where A and B represent the two nod positions. Given the proximity of *Jil* to LBQS 0302–0019, we were unable to place IFUs on the two targets simultaneously and so *Jil* was targeted during nod position B, whilst LBQS 0302–0019 was targeted in position A. In both cases, the IFUs nodded to selected empty sky locations in their respective 'off' nod positions, to facilitate sky removal from the science exposures. The two IFUs were positioned to provide some overlap in their coverage, resulting in overlaps of  $\approx 0''.8$  in R.A. and  $\approx 1''.8$  in declination. Each nod was observed for 600s leading to total integration times on LBQS 0302–0019 and *Jil* of 3000s and 1800s, respectively.

The data was reduced using ESOREX with the standard ESO pipeline recipes (Davies et al. 2013), incorporating dark and flat frame subtraction, wavelength calibration, illumination correction, standard star flux calibration, and the overall processing and stacking. The final image quality of the cube is 0".65 (FWHM). We used the KMOS SKY-TWEAK routine to optimally remove the

NIR sky lines and applied the Zurich Atmosphere Purge (ZAP; Soto et al. 2016) code on the final cube to further suppress sky line residuals.

# 3. Results

#### 3.1. QSO subtraction

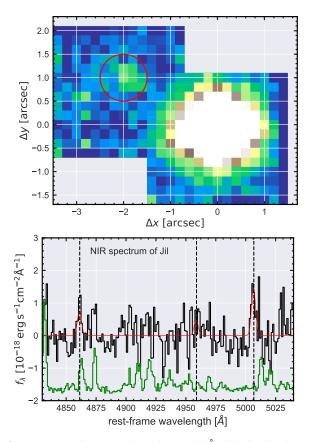
Given the brightness of the QSO LBQS 0302-0019, it is crucial to subtract the QSO light to properly resolve the host galaxies of the QSO and Jil in the HAWK-I data. To estimate the QSO contribution we firstly created an empirical point-spread function (PSF) from the nearby star 2MASS J03044733-0007499  $(m_{K_e} = 13.46 \pm 0.04 \text{ mag})$  which is just 40" away from the QSO. In a second step, we used GALFIT (v3, Peng et al. 2010) to model the data as a superposition of a single Sersić profile for each of the two galaxies and a point-source for the OSO. During the fitting, we fixed the Sersić index to n = 1 to avoid nonphysically large indices, which are caused by the extreme brightness ratio for the OSO host galaxy and the low spatial resolution of 2.8 kpc (FWHM) compared to the expected galaxy size. The resulting model and QSO subtracted image are shown in Fig. 1, from which we infer  $m_{K_s} = 19.2 \pm 0.1$  mag for the QSO host galaxy and  $m_{K_s} = 20.6 \pm 0.2 \text{ mag for } Jil.$ 

#### 3.2. Host morphology

The HAWK-I  $K_s$  image (Fig. 1c) reveals that the host galaxy of *Jil* appears asymmetric in the rest-frame *V* band with a faint extension towards the west side. It is unclear at the given spatial resolution and depth whether *Jil* is one distorted galaxy or itself a merger of two galaxies. In comparison, the bright knot in the H I Ly $\alpha$  nebula recovered with MUSE is centred on *Jil* (Fig. 1d) and traces its morphology well considering the more than 2× lower spatial resolution. The same applies to the He II  $\lambda$ 1640Å emission, but it is more compact with a slight preference to the peak shortly west of *Jil*. The clear matching of the highly ionized gas with the presence of a distinct galaxy at the location of *Jil* is consistent with the picture of an obscured AGN at its centre, but it is not yet a definite proof for the presence of an AGN as such.

#### 3.3. Rest-frame optical nebular emission

From the KMOS data we re-constructed an [O III]  $\lambda$ 5007 narrowband image at the redshift of the system (Fig. 2). Besides the

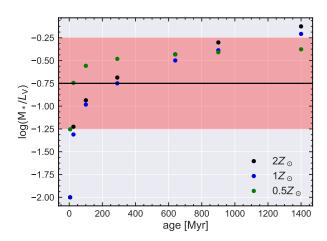


**Fig. 2.** Upper panel: Narrow-band image (25Å wide in the observed frame) centered on the redshifted  $[O \ m] \lambda 5007$  extracted from KMOS datacube. The bright QSO dominates the emission, but a weak source is detected at the location of *Jil. Lower panel*: Aperture spectrum (black line) within 0''.5 radius centered on *Jil* zoomed into the wavelength range covering the redshifted H $\beta$  and  $[O \ m] \lambda \lambda 4960, 5007$  lines (vertical dashed lines). The green line represent the error spectrum (offset by  $-2 \times 10^{-18}$  for readability) to highlight the position of sky lines. The best-fit model with fixed  $[O \ m]$  doublet ratio is shown as the red line.

bright emission from the QSO we detect also faint [O III] emission with  $5\sigma$  significance at the location of *Jil* as expected for an obscured AGN. The observed line flux is  $f_{[O III]} = (2.5 \pm 0.5) \times 10^{-17} \text{ erg cm}^{-2} \text{ s}^{-1}$  corresponding to  $L_{[O III]} = (2.4 \pm 0.5) \times 10^{42} \text{ ergs}^{-1}$ . Adopting the conversion factor of  $L_{\text{bol}}/L_{[O III]} \approx 3500$  from Heckman et al. (2004), we estimate a bolometric luminosity for *Jil* of  $L_{\text{bol}} \sim 4.4 \times 10^{45} \text{ ergs}^{-1}$  with a systematic uncertainty of about 0.4 dex due to the scatter in the relation.

Compared to the bolometric luminosity of  $L_{bol} = 1 \times 10^{48} \text{ ergs}^{-1}$  for LBQS 0302–0019 (Shen 2016), the [O III]-based luminosity of *Jil* is a factor of 100–620 lower. This is slightly higher than our constraints from the He II photoionization models (Husemann et al. 2018), which required a minimum luminosity of a factor 600–1000 fainter than LBQS 0302–0018 assuming a distance of 100 pc of the ionized gas clouds to the obscured AGN. Hence, the discrepancy of the estimates can be easily explained either by a larger distance of the gas clouds from the AGN, or the effect of dust extinction on the He II emission line.

We cannot detect any other emission lines like  $[O \ m] \lambda 4960$ ,  $H\beta$  or  $[O \ m] \lambda 3726$ , 3729 at the location of *Jil* in the shallow KMOS data. Since  $[O \ m] \lambda 5007$  is the brightest line in case of AGN-ionization, we expect non-detections for all other lines given the S/N of our data. To estimate the emission-line contribution to the HAWK-I broad-band observations, we assumed an  $[O \ m]$  doublet line ratio of 3 (Storey & Zeippen 2000) and ( $[O \ m]$ 



**Fig. 3.** Rest-frame *V* band mass-to-light ratio as a function of stellar population age for three metallicities. For our purpose we adopt a mean mass-to-light ratio of  $\log(M_{\star}/L_V) = -0.75$  (black line) with an uncertainty of  $\pm 0.5$  dex (red shaded band).

 $\lambda$ 5007)/H $\beta \sim 10$  to create a mock emission-line spectrum for the  $K_s$  band. This leads to an expected pure emission-line brightness of  $m_{K_s} = 29$  mag (Vega) confirming that contributions from lines can be safely neglected in the HAWK-I  $K_s$  band.

#### 3.4. Stellar masses and halo mass

At z = 3.3 the age of the Universe was about 1.8 Gyr, which sets a hard boundary for the age of the stellar population. However, the rest-frame V band mass-to-light ratio is still changing by an order of magnitude within the possible range in ages from 100 Myr to 1.8 Gyr and metallicity (Fig. 3), based on the Bruzual & Charlot (2003) stellar population models and assuming a Chabrier initial mass function. While the FUV line diagnostics imply sub-solar metallicity (Husemann et al. 2018), we adopt a mean mass-to-light ratio of  $\log(M_{\star}/L_V) = -0.75 \pm 0.5$  to be conservative, which leads to stellar masses of  $\log(M_{\star}/M_{\odot})$  =  $11.4 \pm 0.5$  and  $\log(M_{\star}/M_{\odot}) = 10.9 \pm 0.5$  for the QSO host and Jil, respectively. The uncertainties in the stellar masses are entirely dominated by the uncertainty in the stellar age and the corresponding mass-to-light ratio rather than photometric errors. Given a BH mass of  $M_{\rm BH} = 2.3 \times 10^9 M_{\odot}$  (Shen 2016), the inferred host galaxy mass of the QSO is fully consistent with the high-z  $M_{\rm BH}$ - $M_{\star}$  relation (e.g. Jahnke et al. 2009).

To put this system into perspective, we looked at the dark matter halo distribution from the Illustris simulation (Vogelsberger et al. 2014) covering a comoving volume of 106.5 Mpc<sup>3</sup>. We selected halos containing a close pair (<50 kpc) of sub-halos containing stellar masses of log( $M_{\star}/M_{\odot}$ ) > 9.0 and stellar mass ratios  $M_1/M_2 < 10$ . At  $z \sim 3.3$  the Illustris catalog contains 21 of such systems (Fig. 4), but none at the total stellar mass we estimated for our dual AGN system. We therefore fit the halo mass as a function of the combined stellar mass with a power-law to extrapolate the observed trend to higher masses. Given the combined stellar mass for the QSO and *Jil* we find a range in halo masses of 12.8 < log( $M_{\text{Halo}}/M_{\odot}$ ) < 13.7, which corresponds to a very massive dark matter halos at that redshift based on predicted halo mass functions (e.g. Watson et al. 2013).

## 4. Discussion

Luminous QSOs at high-redshifts are thought to be associated with massive dark matter halos and dense environments due to

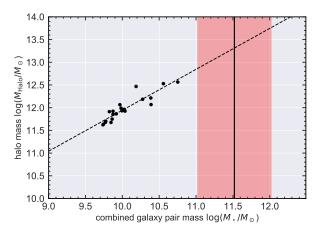


Fig. 4. Parent halo mass as a function of total stellar mass at  $z \sim 3.3$ from the Illustris simulation (Vogelsberger et al. 2014) for nearly equal mass  $M_1/M_2 < 10$  galaxy pairs with a separation less than 50 kpc. The position of our dual AGN pair system is indicated by the vertical black line with uncertainties highlighted by the red shaded area. There is no similar system in Illustris due to the limited volume (106.5 Mpc<sup>3</sup> comoving), but the extrapolation from lower masses (dashed line) implies a parent halo mass of  $12.8 < \log(M_{halo}/M_{\odot}) < 13.7$ .

the requirement of a rapid BH growth at early cosmic epoch. Observational evidence of high density environments around highredshift luminous QSOs has been established in several ways. Luminous radio-loud AGN at 1.2 < z < 3 have been found to systematically reside in galaxy overdensities on arcmin scales (e.g. Ivison et al. 2000; Smail et al. 2003; Wylezalek et al. 2013; Rigby et al. 2014; Malavasi et al. 2015; Jones et al. 2015; Silva et al. 2015). Similar studies for radio-quiet AGN have also revealed galaxy overdensities around them (e.g. Utsumi et al. 2010; Capak et al. 2011; Morselli et al. 2014; Jones et al. 2017), although contradictory results have been reported (Kikuta et al. 2017; Mazzucchelli et al. 2017). Furthermore, halo masses of luminous AGN have been estimated through clustering studies, which either found that they reside in overdensities (e.g. Croom et al. 2002; Coil et al. 2009) or the contrary (Coil et al. 2007). The inconsistencies may be related to the intrinsic properties of QSOs as BH mass has been suggested to correlate most strongly with the halo mass (e.g. Krumpe et al. 2015) or that different galaxy population, such as  $Ly\alpha$  emitters, Lyman-break or dusty galaxies, are considered for the clustering analysis. Nevertheless, recent clustering measurements of AGN in the COSMOS field yield a typical halo mass around  $10^{13} M_{\odot}$  at  $z \sim 3$  (Allevato et al. 2016) in agreement with our results.

Other works focused on the local environment around luminous QSOs. Here, it is striking to see that luminous QSOs reveal and excess in the number counts of massive star-forming galaxies in their vicinity at z > 6 (Decarli et al. 2017) and  $z \sim 4.8$  (Trakhtenbrot et al. 2017). This is in agreement with the notion of a strongly clustered galaxy environment around QSOs at high redshifts (e.g. García-Vergara et al. 2017) and an excess of unobscured dual AGN with <40 kpc separations (Hennawi et al. 2006). Although the AGN environment is certainly significantly evolving with redshift, luminous AGN, such as LBQS 0302-0019, may be signposts of the most vigorous evolution of galaxies in overdensities at early epochs.

# 5. Conclusion

Based on deep K band spectroscopy with KMOS and highresolution imaging with HAWK-I+GRAAL, we have identified

Article number, page 4 of 4

the massive  $(\log(M_{\star}/M_{\odot}) = 10.9 \pm 0.5)$  host galaxy of *Jil*, the obscured companion AGN to LBOS0302-0019 at a projected separation of about 20 kpc. This clearly supports the obscured AGN nature of Jil since the presence of a massive host galaxy implies the existence of a super-massive black hole, potentially powering an AGN. Hence, we expect a direct detection of AGN engine signatures from *Jil* in the radio (core emission), mid-IR (torus) or X-rays (disc corona) with sufficiently deep observations.

The combined stellar mass of both galaxies suggests a very massive parent halo of this intriguing dual AGN system. This is in agreement with observations of the environment around luminous AGN comparable to LBQS 0302-0019 at similar or even higher redshifts. It suggests that these luminous AGN are part of and shaped by a vigorous evolutionary phase which might be important to set the properties of massive present-day galaxies.

Acknowledgements. We thank the anonymous referee for a fast and constructive review. We particularly thank A. van der Wel for helpful discussion about highredshift galaxy properties and A. Pillepich for an introduction to the Illustris simulations data. RMB, TS and JWL acknowledge the Science and Technology Facilities Council (STFC; grant ST/P000541/1) for support. JLW acknowledges support from an STFC Ernest Rutherford Fellowship (ST/P004784/1). We also thank A. Tiley for facilitating our KMOS observations.

#### References

- Allevato, V., Civano, F., Finoguenov, A., et al. 2016, ApJ, 832, 70 Bielby, R., Hill, M. D., Shanks, T., et al. 2013, MNRAS, 430, 425 Bielby, R. M., Shanks, T., Crighton, N. H. M., et al. 2017, MNRAS, 471, 2174 Bruzual, G. & Charlot, S. 2003, MNRAS, 344, 1000
- Canalizo, G. & Stockton, A. 2001, ApJ, 555, 719 Capak, P. L., Riechers, D., Scoville, N. Z., et al. 2011, Nature, 470, 233 Casali, M., Pirard, J.-F., Kissler-Patig, M., et al. 2006, in Proc. SPIE, Vol. 6269, 62690W

- Cisternas, M., Jahnke, K., Inskip, K. J., et al. 2011, ApJ, 726, 57 Coil, A. L., Georgakakis, A., Newman, J. A., et al. 2009, ApJ, 701, 1484 Coil, A. L., Hennawi, J. F., Newman, J. A., Cooper, M. C., & Davis, M. 2007, Con, A. L., Hennawi, J. F., Newman, J. A., Cooper, M. C., & Davis, M. 2007, ApJ, 654, 115
  Croom, S. M., Boyle, B. J., Loaring, N. S., et al. 2002, MNRAS, 335, 459
  Davies, R. I., Agudo Berbel, A., Wiezorrek, E., et al. 2013, A&A, 558, A56
  Decarli, R., Walter, F., Venemans, B. P., et al. 2017, Nature, 545, 457
  Di Matteo, T., Springel, V., & Hernquist, L. 2005, Nature, 433, 604
  Frey, S. & Gabányi, K. É. 2018, Research Notes of the AAS, 2, 49
  García-Vergara, C., Hennawi, J. F., Barrientos, L. F., & Rix, H.-W. 2017, ApJ, 610

- 848, 7
- Heckman, T. M., Kauffmann, G., Brinchmann, J., et al. 2004, ApJ, 613, 109 Hennawi, J. F., Strauss, M. A., Oguri, M., et al. 2006, AJ, 131, 1 Hopkins, P. F., Hernquist, L., Cox, T. J., et al. 2005, ApJ, 630, 705

- Husemann, B., Worseck, G., Arrigoni Battaia, F., & Shanks, T. 2018, A&A, 610, L7

- L7 Ivison, R. J., Dunlop, J. S., Smail, I., et al. 2000, ApJ, 542, 27 Jahnke, K., Bongiorno, A., Brusa, M., et al. 2009, ApJ, 706, L215 Jones, S. F., Blain, A. W., Assef, R. J., et al. 2017, MNRAS, 469, 4565 Jones, S. F., Blain, A. W., Lonsdale, C., et al. 2017, MNRAS, 448, 3325 Kikuta, S., Imanishi, M., Matsuoka, Y., et al. 2017, ApJ, 841, 128 Kocevski, D. D., Faber, S. M., Mozena, M., et al. 2012, ApJ, 744, 148 Krumpe, M., Miyaji, T., Husemann, B., et al. 2015, ApJ, 815, 21 Malavasi, N., Bardelli, S., Ciliegi, P., et al. 2015, A&A, 576, A101 Mazzucchelli, C., Bañados, E., Decarli, R., et al. 2017, ApJ, 834, 83 Mechtley, M., Jahnke, K., Windhorst, R. A., et al. 2016, ApJ, 830, 156 Morselli, L., Mignoli, M., Gilli, R., et al. 2014, A&A, 568, A1 Paufique, J., Bruton, A., Glindemann, A., et al. 2010, in Proc. SPIE, Vol. 7736, 77361P 77361P
- Peng, C. Y., Ho, L. C., Impey, C. D., & Rix, H. 2010, AJ, 139, 2097 Rigby, E. E., Hatch, N. A., Röttgering, H. J. A., et al. 2014, MNRAS, 437, 1882 Sanders, D. B., Soifer, B. T., Elias, J. H., Neugebauer, G., & Matthews, K. 1988, ApJ, 328, L35
- Sharples, R., Bender, R., Agudo Berbel, A., et al. 2013, The Messenger, 151, 21
  Shen, Y. 2016, ApJ, 817, 55
  Silva, A., Sajina, A., Lonsdale, C., & Lacy, M. 2015, ApJ, 806, L25
  Smail, I., Scharf, C. A., Ivison, R. J., et al. 2003, ApJ, 599, 86
  Soto, K. T., Lilly, S. J., Bacon, R., Richard, J., & Conseil, S. 2016, MNRAS,

- 458, 3210

- 458, 3210 Springel, V., Di Matteo, T., & Hernquist, L. 2005, ApJ, 620, L79 Storey, P. J. & Zeippen, C. J. 2000, MNRAS, 312, 813 Trakhtenbrot, B., Lira, P., Netzer, H., et al. 2017, ApJ, 836, 8 Utsumi, Y., Goto, T., Kashikawa, N., et al. 2010, ApJ, 721, 1680 Vogelsberger, M., Genel, S., Springel, V., et al. 2014, Nature, 509, 177 Watson, W. A., Iliev, I. T., D'Aloisio, A., et al. 2013, MNRAS, 433, 1230 Wylezalek, D., Galametz, A., Stern, D., et al. 2013, ApJ, 769, 79