Multi-Perspective Relevance Matching with Hierarchical ConvNets for Social Media Search

Jinfeng Rao,1* Wei Yang,2 Yuhao Zhang,3 Ferhan Ture,4 and Jimmy Lin2

Facebook Conversational AI
 David R. Cheriton School of Computer Science, University of Waterloo
 Department of Computer Science, Stanford University
 Comcast Applied AI Research

raojinfeng@fb.com, {w85yang,jimmylin}@uwaterloo.ca, yuhao.zhang@stanford.edu, ferhan_ture@comcast.com

Abstract

Despite substantial interest in applications of neural networks to information retrieval, neural ranking models have mostly been applied to "standard" ad hoc retrieval tasks over web pages and newswire articles. This paper proposes MP-HCNN (Multi-Perspective Hierarchical Convolutional Neural Network), a novel neural ranking model specifically designed for ranking short social media posts. We identify document length, informal language, and heterogeneous relevance signals as features that distinguish documents in our domain, and present a model specifically designed with these characteristics in mind. Our model uses hierarchical convolutional layers to learn latent semantic soft-match relevance signals at the character, word, and phrase levels. A poolingbased similarity measurement layer integrates evidence from multiple types of matches between the query, the social media post, as well as URLs contained in the post. Extensive experiments using Twitter data from the TREC Microblog Tracks 2011–2014 show that our model significantly outperforms prior feature-based as well as existing neural ranking models. To our best knowledge, this paper presents the first substantial work tackling search over social media posts using neural ranking models. Our code and data are publicly available.1

Introduction

In recent years, techniques based on neural networks offer exciting opportunities for the information retrieval (IR) community. For example, distributed word representations such as word2vec (Mikolov et al. 2013) provide a promising basis to overcome the longstanding vocabulary mismatch problem in ranking (Ganguly et al. 2015), which refers to the phenomenon where queries and documents describe the same concept with different words. Nevertheless, there are still fundamental challenges to be solved. Guo et al. (2016) pointed out that *relevance matching*, which is the core problem in IR, has different characteristics from the *semantic matching* problem that many NLP models are designed for, which is essentially to model how semantically close two pieces of texts are, such as paraphrase detection (Socher et al. 2011) and answer sentence selection (Rao, He, and Lin 2016). In particular, exact match signals still play a critical role in ranking, more than the role of term matching in, for example, paraphrase detection. Furthermore, in document ranking there is an asymmetry between queries and documents in terms of length and the richness of signals that can be extracted; thus, symmetric models such as Siamese architectures may not be entirely appropriate. Nevertheless, significant progress has been made, and many neural ranking models have been recently proposed (Shen et al. 2014; Huang et al. 2013; Pang et al. 2016; Xiong et al. 2017), which have been shown to be effective for *ad hoc* retrieval.

Despite much progress, it remains unclear how neural ranking models designed for "traditional" *ad hoc* retrieval tasks perform on searching social media posts such as tweets on Twitter. We can identify several important differences:

- **Document length**. Social media posts are much shorter than web or newswire articles. For example, tweets are limited to 280 characters. Thus, *ad hoc* retrieval in this domain contains elements of semantic matching because queries and posts are much closer in length. In particular, neural models that rely on paragraph-level interactions and global matching mechanisms (Mitra, Diaz, and Craswell 2017) are unlikely to be effective.
- Informality. Idiosyncratic conventions (e.g., hashtags), abbreviations ("Happy Birthday" as "HBD"), typos, intentional misspellings, and emojis are prevalent in social media posts. An effective ranking model should account for such language variations and term mismatches due to the informality of posts.
- Heterogeneous relevance signals. The nature of social media platforms drives users to be actively engaged in real-world news and events; users frequently take advantage of URLs or hashtags to increase exposure to their posts. Such heterogeneous signals are not well exploited by existing models, which can potentially boost ranking effectiveness when modeled together with textual content.

We present a novel neural ranking model for *ad hoc* retrieval over short social media posts that is specifically designed with the above characteristics in mind. Our model, MP-HCNN (Multi-Perspective Hierarchical Convolutional Neural Network), aims to model the relevance of a social media post to a query in a multi-perspective manner, and has three key features:

^{*}Work done at the University of Maryland, College Park. Copyright © 2019, Association for the Advancement of Artificial Intelligence (www.aaai.org), All rights reserved.

¹https://github.com/jinfengr/neural-tweet-search

- To cope with the informality of social media and to support more robust matching, we apply word-level as well as character-level modeling, with URL-specific matching. This allows us to exploit noisy relevance signals at different granularities.
- Our model consists of hierarchical convolutional layers to capture multi-level latent soft-match signals between query and post contents, starting from character-level and word-level to phrase-level, and finally to sentence-level.
- Matching of learned representations between query and posts as well as URLs is accomplished with a similarity measurement layer where term importance weights are injected at each convolutional layer as priors.

Finally, all relevance signals are integrated using a fullyconnected layer to yield the final relevance ranking. Optionally, neural matching scores can be integrated with lexical matching via linear interpolation to further improve ranking.

Contributions. We view our contributions as follows:

- We highlight three important characteristics of social media posts that make *ad hoc* retrieval over such collections different from searching web pages and newswire articles. Starting from these insights, we developed MP-HCNN, a novel neural ranking model specifically designed to address these characteristics. To our best knowledge, ours is the first neural ranking model developed specifically for *ad hoc* retrieval over social media posts.
- We evaluate the effectiveness of our MP-HCNN model on four Twitter benchmark collections from the TREC Microblog Tracks 2011–2014. Our model is compared to learning-to-rank approaches as well as many recent stateof-the-art neural ranking models that are designed for web search and "traditional" ad hoc retrieval. Extensive experiments show that our model significantly improves the state of the art over previous approaches. Ablation studies further confirm that these improvements come from specific components of our model designed to tackle characteristics of social media posts identified above.

Related Work

Deep learning has achieved great success in many natural language processing and information retrieval applications (Sutskever, Vinyals, and Le 2014; Yin et al. 2015; He and Lin 2016; Rao et al. 2017). Early attempts at neural IR mainly focus on representation-based modeling between query and document, such as DSSM (Huang et al. 2013), C-DSSM (Shen et al. 2014), and SM-CNN (Severyn and Moschitti 2015). DSSM is an early NN architecture for web search that maps word sequences to character-level trigrams using a word hashing layer, and then feeds the dense hashed features to a multi-layer perceptron (MLP) for similarity learning. C-DSSM extends this idea by replacing the MLP in DSSM with a convolutional-based CNN to capture local contextual signals from neighboring character trigrams.

More recently, interaction-based approaches (Guo et al. 2016; Xiong et al. 2017; Mitra, Diaz, and Craswell 2017;

Dai et al. 2018) have demonstrated increased effectiveness in many ranking tasks. They operate on the similarity matrix of word pairs from query and document, which is usually computed through word embeddings such as word2vec (Mikolov et al. 2013). The DRMM model (Guo et al. 2016) introduces a pyramid pooling technique to convert the similarity matrix to histogram representations, on top of which a term gating network aggregates weighted matching signals from different query terms. Inspired by DRMM, Xiong et al. (2017) propose K-NRM, which introduces a differentiable kernel-based pooling technique to capture matching signals at different strength levels. Dai et al. (2018) extends this idea to model soft-match signals for n-grams with an additional convolutional layer. The DUET model (Mitra, Diaz, and Craswell 2017) combines representation-based and interaction-based techniques with a global component for semantic matches and a local component for exact matches.

Our model differs from previous work in a number of ways: (1) we motivate the need for character-level modeling of noisy texts and URLs in social media and provide a tailored design for this purpose; (2) we organize convolutional layers in a hierarchical manner to better model the semantics of words and phrases, and found it to be more effective than previous architectures; (3) we propose a parameter-free similarity measurement mechanism coupled with external weights to capture multiple levels of term matching signals, which provides our model better interpretability. Detailed ablation experiments verify the contributions of various components in our architecture.

Multi-Perspective Model

The core contribution of this paper is a novel neural ranking model specifically designed for *ad hoc* retrieval over short social media posts. As discussed in the introduction, our model, MP-HCNN (Multi-Perspective Hierarchical Convolutional Neural Network), has three key features: First, we apply word-level as well as character-level modeling on query, posts, and URLs to cope with the informality of social media posts. Second, we exploit stacked convolutional layers to learn soft-match relevance at multiple granularities. Finally, we learn matches between the learned representations via pooling with injected external weights. Our overall model architecture is shown in Figure 1, and each of the above key features are described in detail below.

Multi-Perspective Input Modeling

A standard starting point for neural text processing is to take advantage of word embeddings, e.g., word2vec (Mikolov et al. 2013), to encode each word. However, in the social media domain, informal post contents contain many out of vocabulary (OOV) words which can't be found in pre-trained word embeddings. The embeddings of OOV words are randomly initialized by default. In fact, we observe that about 50%–60% of words are OOV in the TREC Microblog datasets (details in Table 2). This greatly complicates the matching process if we simply rely on word-level semantics, thus motivating the need for character-level input modeling to cope with noisy texts.

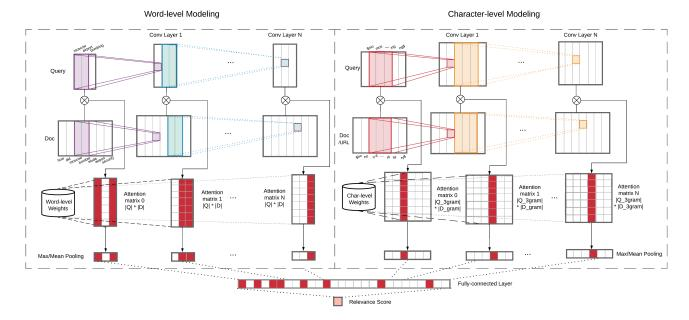


Figure 1: Overview of our Multi-Perspective Hierarchical Convolutional Neural Network (MP-HCNN), which consists of two parallel components for word-level and character-level modeling between queries, social media posts, and URLs. The two parallel components share the same architecture (with different parameters), which comprises hierarchical convolutional layers for representation learning and a semantic similarity layer for multi-level matching. Finally, all relevance signals are integrated using a fully-connected layer to produce the final relevance score.

To better understand the source of OOV words, we randomly selected 500 OOV words from the vocabulary and provide a few examples below of the major sources of OOV occurrences in the social media domain:

- 1. Compounds (42.4%): chrome-os, actor-director
- 2. **Non-English words** (29.2%): emociones (Spanish, emotions), desgostosa (Portuguese, disgusted)
- 3. **Typos** (17.1%): begngen (beggen), yawnn (yawn), tansport (transport), afternoo (afternoon), foreverrrr (forever)
- 4. **Abbreviations** (5.6%): EASP (European Association of Social Psychology), b-day (birthday)
- 5. **Domain-specific words** (5.7%): utf-8, vlookup

As we can see above, compounds, non-English words, and typos are the three biggest sources of OOV words. Character-level modeling is beneficial for both the compounds and typos cases.

In addition, social media posts often contain many heterogeneous features that can contain fruitful relevance signals, such as mentions, hashtags, and external URL links. An analysis of the TREC Microblog Track 2011–2014 datasets shows that around 50% of tweets contain one or more URLs. More detailed statistics can be found in Table 2. In fact, by taking a closer look at real data, we see that many URL links can be fuzzy matched to query terms. We provide one example in Table 1. For those posts without URLs, we add a placeholder symbol "<URL>". Note that while the HTML pages referenced by the URLs are another obvious source of relevance signals, we do not consider them in our model

Topic	1: BBC world service cuts
Tweet	BBC slashes online budget by 25% will
	cut 360 employees and 200 websites #bbcnews.
URL	http://bbc-world-service-to-cut-staff.html

Table 1: Example query-post pair retrieved by topic 1 from the TREC Microblog 2011 dataset.

because many of those URLs are no longer accessible, and noisy HTML documents require additional preprocessing, which is beyond the scope of this paper.

To tackle the language variation issues discussed above and to exploit URL information, we consider multiple inputs for relevance modeling: (1) query and post at word-level; (2) query and post at character-level; (3) query and URL at character-level. For character-level modeling, we segment the query and post contents as well as the URL link to a sequence of character trigrams (e.g., "hello" to {#he, hel, ell, llo, lo#}), which has been shown to yield good effectiveness in capturing morphological variations (Huang et al. 2013). We adopt the same architecture to capture word-level semantic and character-level matching signals, discussed next.

Hierarchical Representation Learning

Given a query q and a document d, the textual matching component aims to learn a relevance score f(q,d) using the query terms $\{w_1^q, w_2^q, ..., w_n^q\}$ and document terms $\{w_1^d, w_2^d, ..., w_m^d\}$, where n and m are the number of terms in q and d, respectively. To be clear, "document" can either

refer to a social media post or an URL, and "term" refers to either words or character trigrams. One important novel aspect of our model is relevance modeling from multiple perspectives, and our architecture exhibits symmetry in the word- and character-level modeling (see Figure 1). Thus, for expository convenience, we use "document" and "term" in the generic sense above. We first employ an embedding layer to convert each term into a L-dimensional vector representation, generating a matrix representation for the query \mathbf{Q} and document \mathbf{D} , where $\mathbf{Q} \in \mathbb{R}^{n \times L}$ and $\mathbf{D} \in \mathbb{R}^{m \times L}$. In the following, we introduce our representation learning method with hierarchical convolutional neural networks.

A convolutional layer applies convolutional filters to the text, which is represented by an embedding matrix \mathbf{M} (\mathbf{Q} or \mathbf{D}). Each filter is moved through the input embedding incrementally as a sliding window (with window size k) to capture the compositional representation of k neighboring terms. Assuming a convolution layer has F filters, then this CNN layer produces output matrix $\mathbf{M}^o \in \mathbb{R}^{\|M\| \times F}$ with $O(F \times k \times L)$ parameters.

We then stack multiple convolutional layers in a hierarchical manner to obtain higher-level k-gram representations. For notational simplicity, we drop the superscript o from all output matrices and add a superscript h to denote the output of the h-th convolutional layer. Stacking N CNN layers therefore corresponds to obtaining the output matrix of the h-th layer $\mathbf{M}^h \in \mathbb{R}^{\|M\| \times F^h}$ via:

$$\mathbf{M}^h = \mathrm{CNN}^h(\mathbf{M}^{h-1}), h = 1, \dots, N,$$

where \mathbf{M}^{h-1} is the output matrix of the (h-1)-th convolutional layer. Note that $\mathbf{M}^0 = \mathbf{M}$ denotes the input matrix (\mathbf{Q} or \mathbf{D}) obtained directly from the word embedding layer, and the parameters of each CNN layer are shared by the query and document inputs.

Intuitively, consecutive convolutional layers allow us to obtain higher-level abstractions of the text, starting from character-level or word-level to phrase-level and eventually to sentence-level. A single CNN layer is able to capture the k-gram semantics from the input embeddings, and two CNN layers together allow us to expand the context window to up to 2k-1 terms. Generally speaking, the deeper the convolutional layers, the wider the context considered for relevance matching. Empirically, we found that a filter size k=2for word-level inputs and k = 4 for character-level inputs work well. The number of convolutional layers N was set to 4. This setting is reasonable as it enables us to gradually learn the representations of word-level and character-level n-grams of up to $O(N \times k)$ length. Since most queries and documents in the social media domain are either shorter or not much longer than this length, we can regard the output from the last CNN layer as an approximation of sentence representations.

An alternative to our deep hierarchical design is a *wide* architecture, which reduces the depth but expands the width of the network by concatenating multiple convolutional layers with different filter sizes k in parallel to learn variable-sized phrase representations. However, such a design will require quadratically more parameters and be more difficult to learn

than our approach. More specifically, our deep model comprises $O(N \times F \times kL)$ parameters with N CNN layers, while a wide architecture with the same representation window will need $O(F \times (kL+2kL+...+NkL)) = O(N^2 \times F \times kL)$ parameters. The reduced parameters in our approach mainly come from representation reuse at each CNN layer, which also generalizes the learning process by sharing representations between successive layers.

Similarity Measurement and Weighting

To measure the similarity between the query and the document, we match the query with the document at each convolutional layer by taking the dot product between the query representation matrix \mathbf{M}_q and the document representation matrix \mathbf{M}_d :

$$\mathbf{S} = \mathbf{M}_q \mathbf{M}_d^T, \mathbf{S} \in \mathbb{R}^{n \times m},$$

$$\tilde{\mathbf{S}}_{i,j} = softmax(\mathbf{S}_{i,j}) = \frac{e^{\mathbf{S}_{i,j}}}{\sum_{k=1}^m e^{\mathbf{S}_{i,k}}}$$

where $\mathbf{S}_{i,j}$ can be considered the similarity score by matching the query phrase vector $\mathbf{M}_q[i]$ with the document phrase vector $\mathbf{M}_d[j]$. Since the query and document share the same convolutional layers, similar phrases will be placed closer together in a high-dimensional embedding space and their product will produce larger scores. The similarity matrix \mathbf{S} is further normalized to $\tilde{\mathbf{S}}$ with range [0,1] through a document-side softmax function.

We then apply *max* and *mean* pooling to the similarity matrix to obtain discriminative feature vectors:

$$\begin{aligned} \textit{Max}(\tilde{\mathbf{S}}) &= [\textit{max}(\tilde{\mathbf{S}}_{1,:}), ..., \textit{max}(\tilde{\mathbf{S}}_{n,:})], \textit{Max}(\tilde{\mathbf{S}}) \in \mathbb{R}^n; \\ \textit{Mean}(\tilde{\mathbf{S}}) &= [\textit{mean}(\tilde{\mathbf{S}}_{1,:}), ..., \textit{mean}(\tilde{\mathbf{S}}_{n,:})], \textit{Mean}(\tilde{\mathbf{S}}) \in \mathbb{R}^n; \end{aligned}$$

Each score generated from pooling can be viewed as one piece of matching evidence for a specific query term or phrase to the document, and its value denotes the importance of the relevance signal.

To measure the relative importance of different query terms and phrases, we inject external weights as prior information by multiplying the score after pooling with the weight of that specific query term or phrase. These are provided as feature inputs to the subsequent learning-to-rank layer, denoted by Φ :

$$\Phi = \{weights(q) \odot Max(\tilde{\mathbf{S}}), weights(q) \odot Mean(\tilde{\mathbf{S}})\},\$$

where \odot is an element-wise product between the weights of query terms or phrases with the pooling scores and weights(q)[i] denotes the weight of the i-th term or phrase in the query. We choose inverse document frequency (IDF) as our weighting measure; a higher IDF weight implies rarer occurrence in the collection and thus larger discriminative power. This weighting method also reduces the impact of high matching scores from common words like stopwords.

Our similarity measurement layer has two important properties. First, all the layers, including matching, softmax, pooling, and weights, have no learnable parameters. Second, the parameter-free nature enables our model to be more interpretable and to be more robust from overfitting.

By matching query phrases with document phrases in a joint manner, we can easily track which matches contribute more to the final prediction. This greatly increases the interpretability of our model, an important benefit as this issue has become a prevalent concern given the complexity of neural models for IR and NLP applications (Li et al. 2015).

Evidence Integration

Given similarity features learned from word-level Φ^w and character-level Φ^c , we employ a multi-layer perceptron (MLP) with a ReLU activation in between as our learning-to-rank module:

$$o = softmax (\mathbf{MLP}(\Phi^w \sqcup \Phi^c))$$

where \sqcup is a concatenation operation and the *softmax* function normalizes the final prediction to a similarity vector o with its values between 0 and 1. The training goal is to minimize the negative log likelihood loss L summed over all samples (o_i, y_i) : $L = -\sum_{(o_i, y_i)} \log o_i[y_i]$, where y_i is the annotation label of sample i.

Interpolation with Language Model

Various studies have shown that neural ranking models are good at capturing *soft*-match signals (Guo et al. 2016; Xiong et al. 2017). However, are exact match signals still needed for neural methods? We examine this hypothesis by adopting a commonly-used linear interpolation method to combine the match scores of NN-based models with language model scores between a (query, doc) pair:

$$Score(q, d) = \lambda \cdot NN(q, d) + (1 - \lambda) \cdot LM(q, d).$$
 (1)

We use query-likelihood (QL) (Ponte and Croft 1998) as the language model score here. The interpolation technique is applied to our multi-perspective model as well as other neural models we use as baselines in this paper. We report both effectiveness with and without interpolation in the experimental section.

Experimental Setup

Dataset. To evaluate our proposed model for social media search, we choose four Twitter test collections from the TREC Microblog Tracks in 2011, 2012, 2013, and 2014. Each dataset contains about 50 queries. Following standard experimental procedures (Ounis et al. 2011), we evaluate our models in a reranking task, using as input the top 1000 retrieved documents (tweets) from a bag-of-words query likelihood (QL) model using the TREC Microblog Track API.² Note that the API returns less than 1000 tweets for some queries. The statistics of the four datasets are shown in Table 2. Since most URLs in the tweets are shortened, for example, given http://zdxabf we recover the original URL from redirection for character-level modeling.

We use the Stanford Tokenizer tool³ to segment the retrieved tweets into token sequences to serve as model input.

Test Set	2011	2012	2013	2014
# query topics	49	60	60	55
# query-doc pairs	39,780	49,879	46,192	41,579
# relevant docs	1,940	4,298	3,405	6,812
# unique words	21,649	27,470	24,546	22,099
# OOV words	13,067	17,190	15,724	14,331
# URLs	20,351	25,405	23,100	20,885
# hashtags	6,784	8,019	7,869	7,346

Table 2: Statistics of the TREC Microblog Track datasets.

Non-ASCII characters are removed. We run four sets of experiments, where each of the four datasets is used for evaluation, with the other three used for training (e.g., train on TREC 2011–2013, test on TREC 2014). In each experiment, we sample 15% of the training queries as the validation set. Following the official track guidelines (Ounis et al. 2011), we adopt mean average precision (MAP) and precision at 30 (P@30) as our evaluation metrics. The relevance judgments are made on a three-point scale ("not relevant", "relevant", "highly relevant") and we treat both higher grades as relevant, per Ounis et al. (2011).

Baselines. We compare our model to a number of non-neural baselines as well as recent neural ranking models designed for "standard" *ad hoc* retrieval tasks on web and newswire documents (we call these the neural baselines).

The non-neural baselines include the most widely-used language model and pseudo-feedback methods: Query Likelihood (QL) (Ponte and Croft 1998) and RM3 (Lavrenko and Croft 2001). We also compare to LambdaMART (Burges 2010), the learning-to-rank model (L2R) that won the Yahoo! Learning to Rank Challenge (Burges et al. 2011). We designed three sets of features: (1) Text-based: In addition to QL, we compute another four overlap-based measures between each query-tweet pair: word overlap and IDF-weighted word overlap between all words and only non-stopwords, from Severyn and Moschitti (2015); (2) URL-based: whether the tweet contains URLs and the fraction of query terms that matched parts of URLs; (3) Hashtag-based: whether the tweet contains hashtags and the fraction of query terms that matched hashtags.

The neural baselines include recent state-of-the-art neural ranking models from the information retrieval literature. We compared to three sets of neural baselines:

- Character-based: DSSM (Huang et al. 2013), C-DSSM (Shen et al. 2014), DUET (Mitra, Diaz, and Craswell 2017)
- Word-based: DRMM (Guo et al. 2016), K-NRM (Xiong et al. 2017)
- Word ngram-based: PACRR (Hui et al. 2017)

Implementation Details. We apply the same padding strategy to the four datasets based on the longest (query, tweet) length in the datasets. The URLs are truncated and padded to 120 characters. Mentions are removed and hashtags are treated as normal words (i.e., "#bbc" to "bbc"). The IDF weights of word and character k-grams are computed from

²https://github.com/lintool/twitter-tools

³https://nlp.stanford.edu/software/tokenizer.shtml

	Model	2011		2012		2013		2014	
ID	Metric	MAP	P30	MAP	P30	MAP	P30	MAP	P30
Non-Neural Baselines									
1	QL	0.3576	0.4000	0.2091	0.3311	0.2532	0.4450	0.3924	0.6182
2	RM3	0.3824^{1}	0.4211^{1}	0.2342^{1}	0.3452	$0.2766^{1,2}$	0.4733^{1}	$0.4480^{1,3}$	0.6339
3	L2R (all)	0.3845^{1}	0.4279	0.2291^{1}	0.3559	0.2477	0.4617	0.3943	0.6200
	(text)	0.3547	0.4027	0.2072	0.3294	0.2394	0.4456	0.3824	0.6091
	(text+URL)	0.3816	0.4272	0.2317	0.3667	0.2489	0.4506	0.3974	0.6206
	(text+hashtag)	0.3473	0.4020	0.2039	0.3175	0.2447	0.4533	0.3815	0.5939
	Neural Baselines								
4	DSSM (2013)	0.1742	0.2340	0.1087	0.1791	0.1434	0.2772	0.2566	0.4261
5	C-DSSM (2014)	0.0887	0.1122	0.0803	0.1525	0.0892	0.1717	0.1884	0.2752
6	DUET (2017)	0.1533	0.2109	0.1325	0.2356	0.1380	0.2528	0.2680	0.4091
7	DRMM (2016)	0.2635	0.3095	0.1777	0.3169	0.2102	0.4061	0.3440	0.5424
8	K-NRM (2017)	0.2519	0.3034	0.1607	0.2966	0.1750	0.3178	0.3472	0.5388
9	PACRR (2017)	0.2856	0.3435	0.2053	0.3232	0.2627	0.4872	0.3667	0.5642
			Ne	ural Baselines	with Interpola				
10	DUET+	0.3576	0.4000	0.2243^{1}	0.3644^{1}	$0.2779^{1,3}$	0.4878^{1}	$0.4219^{1,3}$	0.6467 ¹
11	DRMM+	0.3477	0.4034	0.2213	0.3537	0.2639	0.4772	0.4042	0.6139
12	K-NRM+	0.3576	0.4000	0.2277^{1}	0.3520^{1}	$0.2721^{1,3}$	0.4756	$0.4137^{1,3}$	0.6358^{1}
13	PACRR+	0.3810	0.4286^{1}	0.2311^{1}	0.3576^{1}	$0.2803^{1,3}$	0.4944^{1}	$0.4140^{1,3}$	0.6358^{1}
	Our Model								
14	MP-HCNN	0.3832	0.4075	0.2337^{1}	0.3689^{1}	$0.2818^{1,3}$	$0.5222^{1,3}$	$0.4304^{1,3}$	0.6297
15	MP-HCNN+	$0.4043_{12}^{1,2,3}$	0.4293_{12}^{1}	$0.2460_{12,13}^{1,3}$	$0.3791_{12,13}^{1,2,3}$	$0.2896_{12}^{1,3}$	$0.5294_{12,13}^{1,2,3}$	$0.4420_{12.13}^{1,3}$	0.6394
		(+13.1%)	(+7.3%)	(+17.6%)	(+14.5%)	(+14.3%)	(+18.9%)	(+12.6%)	(+3.4%)

Table 3: Main results on the TREC Microblog 2011–2014 datasets. Rows are numbered in the first column, where each represents a model or a contrastive condition. The last row shows the relative improvement against QL. The best numbers on each dataset are in bold. Superscripts and subscripts indicate the row indexes for which a metric difference is statistically significant at p < 0.05. Only methods 1–3 and 12–13 are compared with all other methods in the significance tests.

the Tweets2013 collection (Lin and Efron 2013), which consists of 243 million tweets crawled from Twitter's public sample stream between February 1 and March 31, 2013.

To enable fair comparisons with the baselines, we adopt the same training strategies in all our experiments, including embeddings, optimizer, and hyper-parameter settings. We used trainable word2vec embeddings (Mikolov et al. 2013) with a learning rate of 0.05 and the SGD optimizer. We randomly initialize the embedding of OOV words and character trigrams between [0,0.1]. The number of convolutional layers N is set to 4. We tune the number of convolutional filters and batch size in [256,128,64] and the dropout rate between 0.1 and 0.5. The interpolation parameter λ (with the QL score) is tuned after the neural network model converges. Our code and data are publicly available, while other neural baselines can be found in the MatchZoo library.

Results

Our main results are shown in Table 3. Rows are numbered in the first column, where each represents a model or a contrastive condition. We compare our model to three sets of baselines: non-neural, neural, and interpolation. Interpolation methods are denoted by a symbol "+" at the end of

the original model name, such as DUET+. We run statistical significance tests using Fisher's two-sided, paired randomization test (Smucker, Allan, and Carterette 2007) against the three non-neural baselines: QL, RM3, and L2R (with all features), and the best neural baselines: K-NRM+ and PACRR+. Superscripts and subscripts indicate the row indexes for which a metric difference is statistically significant at p < 0.05.

From the first block "Non-Neural Baselines" in Table 3, we can see that RM3 significantly outperforms QL on all datasets, demonstrating its superior effectiveness. However, RM3 requires an additional round of retrieval to select terms for query expansion, and thus is substantially slower. LambdaMART achieves effectiveness on par with RM3 when using all the hand-crafted features. From its contrastive variant with only text-based features, we can see that the overlap-based features provide little gain over QL. Comparing the rows "(text+URL)" and "(text+hashtag)" to row "(text)", adding URL-based features leads to a significant improvement over text-based features, while hashtag-based features seem to bring fewer benefits. This confirms our observation (cf. Table 2) that URLs appear frequently in tweets and contain meaningful relevance signals.

Looking at the second block "Neural Baselines", we find that all the neural methods perform worse than the QL baseline, showing that existing neural ranking models fail to

⁴https://github.com/jinfengr/neural-tweet-search

⁵https://github.com/faneshion/MatchZoo

Setting	2011		2012		2013		2014	
Metric	MAP	P30	MAP	P30	MAP	P30	MAP	P30
MP-HCNN	0.3832	0.4075	0.2337	0.3689	0.2818	0.5222	0.4304	0.6297
mean pooling	0.3687★	0.4054	0.2251	0.3480	0.2766	0.5000	0.3907*	0.5897*
 max pooling 	0.0982*	0.1320∗	0.0767∗	0.1243★	0.0920*	0.1706*	0.1934*	0.2176*
 IDF weighting 	0.3511∗	0.3714*	0.2119*	0.3452	0.2717*	0.4967*	0.3992	0.6097*
- word module	0.1651∗	0.1293*	0.0762*	0.1119*	0.0987*	0.1517*	0.1849∗	$0.2048 \star$
 URL char rep. 	0.3594*	0.3707∗	0.2131★	0.3333★	0.2797*	0.4989∗	0.4037★	0.6085*
 doc char rep. 	0.3603∗	0.3721∗	0.2188*	0.3537★	0.2757*	0.5122	0.4012	0.6103
- all char rep.	0.3528*	0.3709*	0.2087*	0.3271∗	0.2718*	0.5011*	0.4050*	$0.6091 \star$

Table 4: Ablation Study. \star denotes scores significantly lower than the MP-HCNN model at p < 0.05.

adapt to tweet search. In fact, all the character-based approaches (DSSM, C-DSSM, DUET) are consistently worse than the word-based approaches (DRMM, K-NRM). This is likely attributable to the fact that all word-based NN models use pre-trained word vectors that encode more semantics than a random initialization of character trigram embeddings, suggesting that the Twitter datasets are not sufficient to support learning character-based representations from scratch. Particularly, C-DSSM suffers more than DSSM, showing that a more complex model leads to lower effectiveness in a data-poor setting.

Comparing word-based models (DRMM, K-NRM) with ngram-based models (PACRR), we see that PACRR performs much better by modeling ngram semantics. In addition, the small parameter space of DRMM (1541 parameters in total) suggests that the low effectiveness of neural baselines is not simply due to a shortage of data. In comparison, our MP-HCNN achieves high effectiveness on all datasets for both metrics, beating all neural baselines by a large margin. We believe that effectiveness gains mainly come from two aspects: 1) Unlike all neural baselines that model the similarity matrix computed from the product of query and document embeddings, our approach directly models the raw texts and better preserves semantic representations after hierarchical convolutional operations; 2) Character-level modeling provides additional relevance signals.

In the third block "Interpolation Baselines", we observe that simple interpolation with QL boosts the effectiveness of all neural baselines dramatically, showing that exact match signals are complementary to the soft match signals captured by NN methods. This observation also holds for our MP-HCNN+, although the margin of improvement is smaller due to the effectiveness of MP-HCNN alone. The best results on the TREC Microblog 2011–2013 datasets are obtained by MP-HCNN+, with an average of 14.3% relative improvement against QL (shown in the last row). Also, MP-HCNN+ is significantly better than all the best baselines in most settings, except for TREC 2014, where the QL baseline already achieves fairly high effectiveness in absolute terms, limiting the space for potential improvement.

Ablation Study

To better understand the contribution of each module in our proposed model, we perform an ablation study on the base MP-HCNN model, removing each component step by step.

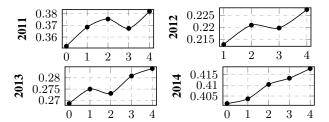


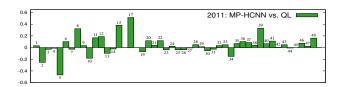
Figure 2: MAP with different convolutional depth N on TREC 2011–2014 datasets.

Here, we aim to study how the semantic-level, character-level, and weighting modules contribute to model effectiveness. Results on the TREC 2011–2014 datasets are shown in Table 4, with each row denoting the removal of a specific module. For example, the row "— URL char rep." represents removing the URL modeling module. The \star symbol denotes that the model's effectiveness in an ablation setting is significantly lower than MP-HCNN at p<0.05.

From the first two rows "— mean/max pooling", we can see that removing max pooling leads to a significant effectiveness drop while removing mean pooling only results in a minor reduction. Also, removing the IDF weights makes the results consistently and significantly worse across all four datasets, which confirms that injecting external weights is important for tweet search. It is also no surprise that the complete word-level module is essential to capture relevance, as shown in the table.

Turning our attention to the last three rows, we observe that removing the character representations of URLs or documents both lead to significant drops across all datasets, with larger drops when URLs are removed. This suggests that URLs provide more relevance signals than character-level document modeling. Taking away the entire character-level module causes slightly more effectiveness loss. To conclude, the word-level matching module contributes the most effectiveness, but the character-level matching module still provides complementary and significantly useful signals. However, given the low effectiveness of the character-based models in Table 3, we add a caveat: with more training data or pre-trained character embeddings, we would expect the benefits of the character-level matching module to increase.

We also examine how the depth of the hierarchical convolutional layers affects model effectiveness. Figure 2 shows






Figure 3: Per-topic MAP differences of MP-HCNN and MP-HCNN+ vs. QL on TREC 2011.

ID	Sample Tweet	Label	Score(Rank)	
l ID	Sample Tweet		QL	MP-HCNN
1	#ps3 best sellers: fifa soccer 11 ps3 #cheaptweet https://www.amazon.com/fifa-soccer-11-playstation-3	I	7.33(#54)	0.85(#1)
2	qatar 's 2022 fifa world cup stadiums: https://wordlesstech.com/qatars-2022-fifa-world-cup-stadiums/	R	10.58(#2)	0.41(#105)
3	2022 world cup could be held at end of year: fifa: lausanne switzerland the 2022 world cup in qatar:	R	11.25(#1)	0.31(#127)
	http://www.reuters.com/article/us-soccer-world-blatter	K	11.23(#1)	0.51(#127)

Table 5: Sample analysis of the worst-performing topic 2 ("2022 fifa soccer"). I denotes irrelevant and R denotes relevant.

effectiveness in terms of MAP with different convolutional depth N on the TREC 2011–2014 datasets. A setting of N=0 means that there are no convolutional layers on top of the embedding layer, and the prediction is purely based on matching evidence at the word-level. A larger value of N indicates that longer phrases are captured and represented. We can clearly see that there is a consistent gain in effectiveness with increasing depths on the datasets, except for N=3 on TREC 2011. Here, the improvement at N=2 is already quite close to the upper bound at N=4. This suggests that modeling short phrases brings immediate benefit while the inclusion of longer phrases only marginally boosts overall effectiveness. In summary, this ablation experiment clearly shows the value of our hierarchical design in semantic modeling at the phrase level.

Error Analysis

So far, we have shown that our weighted similarity measurement component, as well as the URL matching and phrase matching components (enabled by the hierarchical architecture), are crucial to our model's effectiveness. However, we still lack knowledge about the following two questions: (1) What are the common characteristics of well-performing topics, and how do the different components contribute to overall effectiveness? (2) When does our model fail, and how can we further improve the model? To answer these questions, we provide additional qualitative and quantitative analyses over sample tweets from well-performing and poor-performing topics.

In Figure 3, we visualize per-topic differences in terms of MAP for MP-HCNN and MP-HCNN+ against the QL baseline on the TREC 2011 dataset. Since other datasets exhibit similar trends, we omit their figures here. Overall, we see that the MP-HCNN model shows improvements for the majority of topics. In total, MP-HCNN wins on 26 topics and loses on 13 topics out of 49 topics. The average margin of improvement is also greater than the losses. With the interpolation technique, MP-HCNN+ is able to smooth out the errors in many poor-performing topics, such as topic 5 "nist computer security", resulting in more stable improvements.

In addition, we select the five best-performing topics (15,

Category	Percentage (%)
Exact word match	100
Exact phrase match	44
Partial paraphrase match	59
Partial URL match	29

Table 6: Matching evidence breakdown by category based on manual analysis of the top 100 tweets for the five best-performing topics.

17, 39, 91, 105) from the TREC 2011 and 2012 datasets. For each topic, we select the top 20 tweets with the highest MP-HCNN prediction scores for analysis. We manually classify the matching evidence of the 100 selected tweets into the following categories (a tweet can satisfy multiple categories): 1) exact word match; 2) exact phrase match; 3) partial paraphrase match and 4) partial URL match, where partial match means that part of the tweet or URL matches query terms.

Table 6 provides a breakdown of matching evidence by category. We can see that all tweets have exact word matches to the queries, and partial paraphrase matches occur more frequently than exact phrase matches, suggesting that our hierarchical architecture with embedding inputs is able to capture those soft semantic match signals. In addition, partial URL matches make up another big portion, affirming the need for character-level URL modeling.

To gain additional insights into how our model fails, we analyze some sample tweets for the worst-performing topic 2 ("2022 fifa soccer"), shown in Table 5. Column "Label" represents whether the tweet is relevant to the query: "R" denotes relevant and "I" denotes irrelevant. Column "Score(Rank)" shows the prediction scores and the rank position of sample tweets by each method (QL or MP-HCNN).

Looking at the first tweet, it obtains the highest score by MP-HCNN due to the phrase match "fifa soccer" (a match score of 0.89 from the softmax at the similarity measurement layers) for the content and URL. However, the MP-HCNN fails to understand that "fifa soccer 11" refers to a video game on the PS3, showing the limits of a matching-based

algorithm for entity disambiguation. In contrast, though the second and third tweets look more relevant to the query, they are assigned much lower scores by the MP-HCNN. This is because the query term "2022" is an out-of-vocabulary word, and thus its matching evidence is greatly reduced due to the random initializations of OOV word embeddings. The semantic match of the phrase "world cup" to the query has a low match score of 0.36, which doesn't help boost its overall relevance.

In summary, results from these manual analyses confirm the quantitative results from the previous sections. Exact term match remains critical to relevance modeling, while soft matches that incorporate phrases and semantic similarities make substantial contributions as well. Furthermore, although URLs play a smaller role in matching, they provide complementary signals. Though soft-match signals can be led astray, as our error analysis shows, overall they help more than they hurt.

Conclusions

To conclude, this paper presents, to our knowledge, the first substantial work on neural ranking models for *ad hoc* retrieval on social media. We have identified three main characteristics of social media posts that make our problem different from "standard" document ranking over web pages and newswire articles. Our model is specifically designed to cope with each of these issues, capturing multiple signals from queries, social media posts, as well as URLs contained in the posts, at the character-, word-, and phraselevels. Extensive experiments demonstrate the effectiveness of our model and ablation studies verify the importance of each model component, suggesting that our customized architecture indeed captures the characteristics of our domain-specific ranking challenge.

References

- [Burges et al. 2011] Burges, C.; Svore, K.; Bennett, P.; Pastusiak, A.; and Wu, Q. 2011. Learning to rank using an ensemble of lambda-gradient models. In *Proceedings of the Learning to Rank Challenge*, 25–35.
- [Burges 2010] Burges, C. J. 2010. From ranknet to lambdarank to lambdamart: An overview. *Learning* 11(23-581).
- [Dai et al. 2018] Dai, Z.; Xiong, C.; Callan, J.; and Liu, Z. 2018. Convolutional neural networks for soft-matching n-grams in ad-hoc search. In *WSDM*, 126–134.
- [Ganguly et al. 2015] Ganguly, D.; Roy, D.; Mitra, M.; and Jones, G. J. F. 2015. Word embedding based generalized language model for information retrieval. In *SIGIR*, 795–798
- [Guo et al. 2016] Guo, J.; Fan, Y.; Ai, Q.; and Croft, W. B. 2016. A deep relevance matching model for ad-hoc retrieval. In *CIKM*, 55–64.
- [He and Lin 2016] He, H., and Lin, J. 2016. Pairwise word interaction modeling with deep neural networks for semantic similarity measurement. In *NAACL-HLT*, 937–948.
- [Huang et al. 2013] Huang, P.; He, X.; Gao, J.; Deng, L.; Acero, A.; and Heck, L. 2013. Learning deep structured

- semantic models for web search using clickthrough data. In *CIKM*, 2333–2338.
- [Hui et al. 2017] Hui, K.; Yates, A.; Berberich, K.; and de Melo, G. 2017. Pacrr: A position-aware neural ir model for relevance matching. In *EMNLP*, 1060–1069.
- [Lavrenko and Croft 2001] Lavrenko, V., and Croft, W. B. 2001. Relevance based language models. In *SIGIR*, 120–127.
- [Li et al. 2015] Li, J.; Chen, X.; Hovy, E.; and Jurafsky, D. 2015. Visualizing and understanding neural models in nlp. *arXiv:1506.01066*.
- [Lin and Efron 2013] Lin, J., and Efron, M. 2013. Overview of the TREC-2014 microblog track. In *TREC*.
- [Mikolov et al. 2013] Mikolov, T.; Sutskever, I.; Chen, K.; Corrado, G. S.; and Dean, J. 2013. Distributed representations of words and phrases and their compositionality. In *NIPS*, 3111–3119.
- [Mitra, Diaz, and Craswell 2017] Mitra, B.; Diaz, F.; and Craswell, N. 2017. Learning to match using local and distributed representations of text for web search. In *WWW*, 1291–1299.
- [Ounis et al. 2011] Ounis, I.; Macdonald, C.; Lin, J.; and Soboroff, I. 2011. Overview of the trec-2011 microblog track. In *TREC*, volume 32.
- [Pang et al. 2016] Pang, L.; Lan, Y.; Guo, J.; Xu, J.; Wan, S.; and Cheng, X. 2016. Text matching as image recognition. In *AAAI*, 2793–2799.
- [Ponte and Croft 1998] Ponte, J. M., and Croft, W. B. 1998. A language modeling approach to information retrieval. In *SIGIR*, 275–281.
- [Rao et al. 2017] Rao, J.; Ture, F.; He, H.; Jojic, O.; and Lin, J. 2017. Talking to your tv: Context-aware voice search with hierarchical recurrent neural networks. In *CIKM*, 557–566.
- [Rao, He, and Lin 2016] Rao, J.; He, H.; and Lin, J. 2016. Noise-contrastive estimation for answer selection with deep neural networks. In *CIKM*, 1913–1916.
- [Severyn and Moschitti 2015] Severyn, A., and Moschitti, A. 2015. Learning to rank short text pairs with convolutional deep neural networks. In *SIGIR*, 373–382.
- [Shen et al. 2014] Shen, Y.; He, X.; Gao, J.; Deng, L.; and Mesnil, G. 2014. Learning semantic representations using convolutional neural networks for web search. In *WWW*, 373–374.
- [Smucker, Allan, and Carterette 2007] Smucker, M. D.; Allan, J.; and Carterette, B. 2007. A comparison of statistical significance tests for information retrieval evaluation. In *CIKM*, 623–632.
- [Socher et al. 2011] Socher, R.; Huang, E.; Pennin, J.; Manning, C.; and Ng, A. 2011. Dynamic pooling and unfolding recursive autoencoders for paraphrase detection. In *NIPS*, 801–809.
- [Sutskever, Vinyals, and Le 2014] Sutskever, I.; Vinyals, O.; and Le, Q. V. 2014. Sequence to sequence learning with neural networks. In *NIPS*, 3104–3112.

[Xiong et al. 2017] Xiong, C.; Dai, Z.; Callan, J.; Liu, Z.; and Power, R. 2017. End-to-end neural ad-hoc ranking with kernel pooling. In *SIGIR*, 55–64.

[Yin et al. 2015] Yin, W.; Schütze, H.; Xiang, B.; and Zhou, B. 2015. Abcnn: Attention-based convolutional neural network for modeling sentence pairs. *arXiv:1512.05193*.