# RotDCF: Decomposition of Convolutional Filters for Rotation-Equivariant Deep Networks

Xiuyuan Cheng\*<sup>1</sup>, Qiang Qiu<sup>2</sup>, Robert Calderbank<sup>1,2</sup>, and Guillermo Sapiro<sup>2</sup>

<sup>1</sup>Department of Mathematics, Duke University <sup>2</sup>Department of Electrical and Computer Engineering, Duke University

#### Abstract

Explicit encoding of group actions in deep features makes it possible for convolutional neural networks (CNNs) to handle global deformations of images, which is critical to success in many vision tasks. This paper proposes to decompose the convolutional filters over joint steerable bases across the space and the group geometry simultaneously, namely a rotation-equivariant CNN with decomposed convolutional filters (RotDCF). This decomposition facilitates computing the joint convolution, which is proved to be necessary for the group equivariance. It significantly reduces the model size and computational complexity while preserving performance, and truncation of the bases expansion serves implicitly to regularize the filters. On datasets involving in-plane and out-of-plane object rotations, RotDCF deep features demonstrate greater robustness and interpretability than regular CNNs. The stability of the equivariant representation to input variations is also proved theoretically under generic assumptions on the filters in the decomposed form. The RotDCF framework can be extended to groups other than rotations, providing a general approach which achieves both group equivariance and representation stability at a reduced model size.

### 1 Introduction

While deep convolutional neural networks (CNN) have been widely used in computer vision and image processing applications, they are not designed to handle large group actions like rotations, which degrade the performance of CNN in many tasks [2, 9, 15, 21, 23]. The regular convolutional layer is equivariant to input translations, but not other group actions. An indirect way to encode group information into the deep representation is to conduct generalized convolutions across the group as well, as in [3]. In theory, this approach can guarantee the group equivariance of the learned representations, which provides better interpretability and regularity as well as the capability of estimating the group action in localization, boundary detection, etc.

For the important case of 2D rotations, group-equivariant CNNs have been constructed in several recent works, e.g., [36], Harmonic Net [37] and Oriented Response Net [40]. In such networks,

<sup>\*</sup>Email: xiuyuan.cheng@duke.edu.

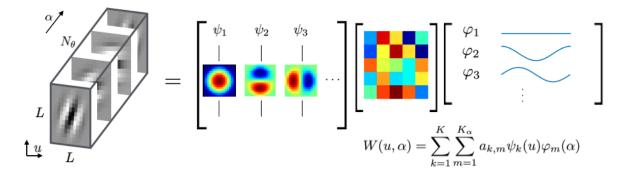


Figure 1: Decomposition of the convolutional filter across the 2D space (variable u) and the SO(2) rotation group geometry (variable  $\alpha$ ) simultaneously. The filter is represented as a truncated expansion under the prefixed bases  $\psi_k(u)\varphi_m(\alpha)$  with adaptive coefficients  $a_{k,m}$  learned from data, where  $\psi_k$  are Fourier-Bessel bases and  $\varphi_m$  are Fourier bases. The filter has  $N_\theta$  group-indexed channels (indexed by  $\alpha$ ) and only one input and output unstructured channel (indexed by  $\alpha$ ) and  $\alpha$  respectively in text) for simplicity, c.f. Section 2.1 and Table 1.

the layer-wise output has an extra index representing the group element (c.f. Section 2.1, Table 1), and consequently, the convolution must be across the space and the group jointly (proved in Section 3.1). This typically incurs a significant increase in the number of parameters and computational load, even with the adoption of steerable filters [7, 36, 37]. In parallel, low-rank factorized filters have been proposed for sparse coding as well as the compression and regularization of deep networks. In particular, [28] showed that decomposing filters under non-adaptive bases can be an effective way to reduce the model size of CNNs without sacrificing performance. However, these approaches do not directly apply to be group-equivariant. We review these connections in more detail in Section 1.1.

This paper proposes a truncated bases decomposition of the filters in group-equivariant CNNs, which we call the rotation-equivariant CNN with decomposed convolutional filters (RotDCF). Since we need a joint convolution over  $\mathbb{R}^2$  and SO(2), the bases are also joint across the two geometrical domains, c.f. Figure 1. The benefits of bases decomposition are three-fold:

- (1) Reduction of the number of parameters and computational complexity of rotation-equivariant CNNs, c.f. Section 2.3;
- (2) Implicit regularization of the convolutional filters, leading to improved robustness of the learned deep representation shown experimentally in Section 4;
- (3) Theoretical guarantees on stability of the equivariant representation to input deformations, that follow from a more generic condition on the filters in the decomposed form, c.f. Section 3.2 and the Appendix.

We explain this in more detail in the rest of the paper.

#### 1.1 Related Work

Learning with factorized filters. In the sparse coding literature, [30] proposed the factorization of learned dictionaries under another prefixed dictionary. Separable filters were used in

[29] to learn the coding of images. [26] interpreted CNN as an iterated convolutional sparse coding machine, and in this view, the factorized filters should correspond to a "dictionary of the dictionary" as in [30]. In the deep learning literature, low-rank factorization of convolutional filters has been previously used to remove redundancy in trained CNNs [6, 17]. The compression of deep networks has also been studied in [1, 10, 11], SqueezeNet [14], etc., where the low-rank factorization of filters can be utilized. MobileNets [13] used depth-wise separable convolutions to obtain significant compression. Tensor decomposition of convolutional layers was used in [22] for CPU speedup. [35] proposed low-rank-regularized filters and obtained improved classification accuracy with reduced computation. [28] studied decomposed-filter CNN with prefixed bases and trainable expansion coefficients, showing that the truncated Fourier-Bessel bases decomposition incurs almost no decrease in classification accuracy while significantly reducing the model size and improving the robustness of the deep features. None of the above networks are group equivariant.

Group-equivariant deep networks. The encoding of group information into network representations has been studied extensively. Among earlier works, transforming auto-encoders [12] used a non-convolutional network to learn group-invariant features and compared with hand-crafted ones. Rotation-invariant descriptors were studied in [31] with product models, and in [16, 19, 32] by estimating the specific image transformation. [8, 38] proposed rotating conventional filters to perform rotation-invariant texture and image classification. The joint convolution across space and rotation has been studied in the scattering transform [25, 33]. Group-equivariant CNN was considered by [3], which handled several finite small-order discrete groups on the input image. Rotation-equivariant CNN was later developed in [36, 37, 40] and elsewhere. In particular, steerable filters were used in [5, 36, 37]. SO(3)-equivariant CNN for signals on spheres was studied in [4] in a different setting. Overall, the efficiency of equivariant CNNs remains to be improved since the model is typically several times larger than that of a regular CNN.

# 2 Rotation-equivariant DCF Net

#### 2.1 Rotation-equivariant CNN

A rotation-equivariant CNN indexes the channels by the SO(2) group [36, 40]: The l-th layer output is written as  $x^{(l)}(u,\alpha,\lambda)$ , the position  $u \in \mathbb{R}^2$ , the rotation  $\alpha \in S^1$ , and  $\lambda \in [M_l]$ ,  $M_l$  being the number of unstructured channel indices. Throughout the paper [m] stands for the set  $\{1,\dots,m\}$ . We denote the group SO(2) also by the circle  $S^1$  since the former is parametrized

fully-connected layer	regular convolutional layer	CNN with group-indexed channels
$x^{(l-1)}(\lambda') \to x^{(l)}(\lambda)$	$x^{(l-1)}(u',\lambda') \to x^{(l)}(u,\lambda)$	$x^{(l-1)}(u', \alpha', \lambda') \to x^{(l)}(u, \alpha, \lambda)$
$\lambda' \to \lambda$ : dense	$u' \to u$ : spatial convolution	$u' \to u, \alpha' \to \alpha$ : joint convolution
	$\lambda' \to \lambda$ : dense	$\lambda' \to \lambda$ : dense

Table 1: Comparison of a fully-connected layer, a regular convolutional layer, and a rotation-equivariant convolutional layer with group-indexed channels.

by the rotation angle. The convolutional filter at the l-th layer is represented as  $W_{\lambda',\lambda}^{(l)}(v,\alpha)$ ,  $\lambda' \in [M_{l-1}], \ \lambda \in [M_l], \ v \in \mathbb{R}^2, \ \alpha \in S^1$ , except for the 1st layer where there is no indexing of  $\alpha$ . In practice,  $S^1$  is discretized into  $N_{\theta}$  points on  $(0,2\pi)$ . Throughout the paper we denote the summation over u and  $\alpha$  by continuous integration, and the notation  $\int_{S^1} (\cdots) d\alpha$  means  $\frac{1}{2\pi} \int_0^{2\pi} (\cdots) d\alpha$ .

To guarantee group-equivariant representation (c.f. Section 3.1), the convolution is jointly computed over  $\mathbb{R}^2$  and SO(2). Specifically, let the rotation by angle t be  $\Theta_t : \mathbb{R}^2 \to \mathbb{R}^2$ , in the 1st layer,

$$x^{(1)}(u,\alpha,\lambda) = \sigma\left(\sum_{\lambda'=1}^{M_0} \int_{S^1} \int_{\mathbb{R}^2} x^{(0)}(u+v',\lambda') W_{\lambda',\lambda}^{(1)}(\Theta_{\alpha}v') dv' + b^{(1)}(\lambda)\right). \tag{1}$$

For l > 1, the joint convolution of u and  $\alpha$  takes the form

$$x^{(l)}(u,\alpha,\lambda) = \sigma\left(\sum_{\lambda'=1}^{M_{l-1}} \int_{S^1} \int_{\mathbb{R}^2} x^{(l-1)}(u+v',\alpha',\lambda') W_{\lambda',\lambda}^{(l)}(\Theta_{\alpha}v',\alpha'-\alpha) dv' d\alpha' + b^{(l)}(\lambda)\right). \tag{2}$$

Table 1 compares a rotation-equivariant CNN and a regular CNN.

While group equivariance is a desirable property, the model size and computation can be increased significantly due to the extra index  $\alpha \in [N_{\theta}]$ . We will address this issue by introducing the bases decomposition of the filters.

#### 2.2 Decomposed Filters Under Steerable Bases

We decompose the filters with respect to u and  $\alpha$  simultaneously: Let  $\{\psi_k\}_k$  be a set of bases on the unit 2D disk, and  $\{\varphi_m\}_m$  be bases on  $S^1$ . At the l-th layer, let  $j_l$  be the scale of the filter in u, and  $\psi_{j,k} = 2^{-2j}\psi_k(2^{-j}u)$  (the filter is supported on the disk of radius  $2^{j_l}$ ). Since we use continuous convolutions, the down-sampling by "pooling" is modeled by the rescaling of the filters in space. The decomposed filters are of the form

$$W_{\lambda',\lambda}^{(1)}(v) = \sum_{k} a_{\lambda',\lambda}^{(1)}(k)\psi_{j_1,k}(v), \quad W_{\lambda',\lambda}^{(l)}(v,\beta) = \sum_{k} \sum_{m} a_{\lambda',\lambda}^{(l)}(k,m)\psi_{j_l,k}(v)\varphi_m(\beta), \quad l > 1,$$
 (3)

which is illustrated in Figure 1 (for l > 1). We use Fourier-Bessel (FB) bases for  $\{\psi_k\}_k$  which are steerable, and Fourier bases for  $\{\varphi_m\}_m$ , so that the operation of rotation is a diagonalized linear transform under both bases. Specifically, in the complex-valued version,

$$\psi_k(\Theta_t v) = e^{-im(k)t} \psi_k(v), \ \forall k, \quad \varphi_m(\alpha - t) = e^{-imt} \varphi_m(\alpha), \ \forall m.$$
 (4)

This means that after the convolutions on  $\mathbb{R}^2 \times S^1$  with the bases  $\psi_k(v)\varphi_l(\alpha)$  are computed for all k and l, both up to certain truncation, the joint convolution (1), (2) with all rotated filters can be calculated by the algebraic manipulation of the expansion coefficients  $a_{\lambda',\lambda}^{(l)}(k,m)$ , and without any re-computation of the spatial-rotation joint convolution. Standard real-valued versions of

the bases  $\psi_k$  and  $\varphi_m$  in sin's and cos's are used in practice. During training, only the expansion coefficients a's are updated, and the bases are fixed.

Apart from the saving of parameters and computation, which will be detailed next, the bases truncation also regularizes the convolutional filters by discarding the high frequency components. As a result, RotDCF Net reduces response to those components in the input at all layers, which barely affects recognition performance and improves the robustness of the learned feature. The theoretical properties of RotDCF Net, particularly the representation stability, will be analyzed in Section 3.

#### 2.3 Numbers of Parameters and Computation Flops

In this section we analyze a single convolutional layer, and numbers for specific networks are shown in Section 4. Implementation and memory issues will be discussed in Section 5.

Number of trainable parameters: In a regular CNN, a convolutional layer of size  $L \times L \times M'_0 \times M_0$  has  $L^2M'_0M_0$  parameters. In an equivariant CNN, a joint convolutional filter is of size  $L \times L \times N_\theta \times M' \times M$ , so that the number of parameters is  $L^2N_\theta M'M$ . In a RotDCF Net, K bases are used in space and  $K_\alpha$  bases across the angle  $\alpha$ , so that the number of parameters is  $KK_\alpha M'M$ . This gives a reduction of  $\frac{K}{L^2} \cdot \frac{K_\alpha}{N_\theta}$  compared to non-bases equivariant CNN. In practice, after switching from a regular CNN to a RotDCF Net, typically  $M \leq \frac{1}{2}M_0$  or more due to the adoption of filters in all orientations. The factor  $\frac{K}{L^2}$  is usually between  $\frac{1}{8}$  and  $\frac{1}{3}$  depending on the network and the problem [28]. In all the experiments in Section 4,  $K_\alpha$  is typically 5, and  $N_\theta = 8$  or 16. This means that RotDCF Net achieves a significant parameter reduction from the non-bases equivariant CNN, and even reduces parameters from a regular CNN by a factor of  $\frac{1}{2}$  or more.

Computation in a forward pass: When the input and output are both  $W \times W$  in space, the forward pass in a regular convolutional layer needs  $M'_0M_0W^2(1+2L^2) \sim 2L^2M'_0M_0W^2$  flops. (Each convolution with a  $L \times L$  filter takes  $2L^2W^2$ , and there are  $M'_0M_0$  convolution operations, plus that the summation over  $\lambda'$  takes  $W^2M'_0M_0$  flops.) In a rotation equivariant CNN without using bases, an convolutional layer would take  $\sim 2M'MW^2L^2N_\theta^2$  flops. In a RotDCF layer, the computation consists of three parts: (1) The inner-product with  $\varphi_m$  bases takes  $W^2M' \cdot 2N_\theta K_\alpha$  flops. (2) The spatial convolution with the  $\psi_k$  bases takes  $K_\alpha M'K \cdot 2L^2W^2$  flops. (3) The multiplication with  $a_{\lambda',\lambda}(k,m)e^{-im(k)\alpha-im\alpha}$  and summation over  $\lambda',k,m$  takes  $MN_\theta(4KK_\alpha M' + 2W^2KK_\alpha M')$  flops (real-valued version). Putting together, the total is  $2M'W^2K_\alpha(N_\theta + L^2K + MN_\theta K)$ , and when M is large, the third term dominates and it gives  $2M'MW^2K_\alpha KN_\theta$ . Thus the reduction by using bases-decomposed filters is again a factor of  $\frac{K}{L^2} \cdot \frac{K_\alpha}{N_\theta}$ , and the relative ratio with a regular CNN is about  $\frac{M'M}{M'_0M_0} \cdot \frac{KK_\alpha N_\theta}{L^2}$ .

In summary, RotDCF Net achieves a reduction of  $\frac{K}{L^2} \cdot \frac{K_{\alpha}}{N_{\theta}}$  from non-bases equivariant CNNs, in terms of both model size and computation. With typical network architectures, RotDCF Net may be of a smaller model size than regular CNNs.

### 3 Theoretical Analysis of Deep Features

This section presents two analytical results: (1) Joint convolution (1), (2) is sufficient and actually necessary to obtain rotation equivariance; (2) Stability of the equivariant representation with respect to input variations is proved under generic conditions. This is important in practice since rotations are never perfect.

### 3.1 Group-equivariant Property

Suppose that the input image undergoes some arbitrary rotation, and consider the effect on the l-th layer output. Let rotation around point  $u_0$  by angle t be denoted by  $\rho = \rho_{u_0,t}$ , i.e.  $\rho_{u_0,t}u = u_0 + \Theta_t(u - u_0)$ , for any  $u \in \mathbb{R}^2$ , and the transformed image by  $D_\rho x^{(0)}(u, \lambda) = x^{(0)}(\rho_{u_0,t}u, \lambda)$ , for any  $\lambda \in [M_0]$ . We also define the action  $T_\rho$  on the l-th layer output  $x^{(l)}$ , l > 0, as

$$T_{\rho}x^{(l)}(u,\alpha,\lambda) = x^{(l)}(\rho_{u_0,t}u,\alpha-t,\lambda), \quad \forall \lambda \in [M_l].$$
 (5)

The following theorem, proved in Appendix, shows that RotDCF Net produces group-equivariant features at all layers in the sense of

$$x^{(l)}[D_{\rho}x^{(0)}] = T_{\rho}x^{(l)}[x^{(0)}]. \tag{6}$$

Furthermore, the scheme defined in (1), (2) is the unique design for a CNN with SO(2)-indexed channels that achieves (6). In other words, the joint convolution (1), (2) is necessary in our context.

**Theorem 3.1.** In a RotDCF Net with SO(2)-indexed channels, let  $x^{(l)}[x^{(0)}]$  be the output at the l-th layer from input  $x^{(0)}(u,\lambda)$ . The relation (6) holds for all l if and only if the convolutional layers are given by (1), (2).

#### 3.2 Representation Stability under Input Variations

Assumptions on the RotDCF layers. Following [28], we make the following generic assumptions on the convolutional layers: First,

(A1) Non-expansive sigmoid:  $\sigma: \mathbb{R} \to \mathbb{R}$  is non-expansive.

We also need a boundedness assumption on the convolutional filters  $W^{(l)}$  for all l. Specifically, define

$$A_{l} := \pi \max\{ \sup_{\lambda} \sum_{\lambda'=1}^{M_{l-1}} \|a_{\lambda',\lambda}^{(l)}\|_{FB}, \sup_{\lambda'} \frac{M_{l-1}}{M_{l}} \sum_{\lambda=1}^{M_{l}} \|a_{\lambda',\lambda}^{(l)}\|_{FB} \},$$
 (7)

where the weighted norm  $\|\cdot\|_{FB}$  of  $a_{\lambda',\lambda}^{(l)}$  is defined as

$$||a_{\lambda',\lambda}^{(1)}||_{\mathrm{FB}}^{2} = \sum_{k} \mu_{k}(a_{\lambda',\lambda}^{(1)}(k))^{2}, \quad ||a_{\lambda',\lambda}^{(l)}||_{\mathrm{FB}}^{2} = \sum_{k} \sum_{m} \mu_{k}(a_{\lambda',\lambda}^{(l)}(k,m))^{2}, \quad l > 1,$$
 (8)

 $\mu_k$  being the Dirichlet Laplacian eigenvalues of the unit disk in  $\mathbb{R}^2$ . Second, we assume that

(A2) Boundedness of filters: In all layers,  $A_l \leq 1$ .

This implies a sequence of boundedness conditions on the convolutional filters in all layers, c.f. Proposition A.1. The validity of (A2) can be qualitatively fulfilled by normalization layers which is standard in practice. As the stability results in this section will be derived under (A2), this assumption motivates truncation of the bases expansion to only include low-frequency k and m's, which is implemented in Section 4.

Non-expansiveness of the network mapping. Let the  $L^2$  norm of  $x^{(l)}$  be defined as

$$||x^{(l)}||^2 = \frac{1}{M_l} \sum_{\lambda=1}^{M_l} \frac{1}{|\Omega|} \int_{\mathbb{R}^2} \int_{S^1} x^{(l)} (u, \alpha, \lambda)^2 du d\alpha, \quad l \ge 1$$

and  $||x^{(0)}||^2 = \frac{1}{M_0} \sum_{\lambda} \frac{1}{|\Omega|} \int_{\mathbb{R}^2} x^{(0)}(u,\lambda)^2 du$ .  $\Omega$  is the domain on which  $x^{(0)}$  is supported, usually  $\Omega = [-1,1] \times [-1,1] \subset \mathbb{R}^2$ . The following result is proved in Appendix:

**Proposition 3.2.** In a RotDCF Net, under (A1), (A2), for all l,

- (a) The mapping of the l-th convolutional layer (including  $\sigma$ ), denoted as  $x^{(l)}[x^{(l-1)}]$ , is non-expansive, i.e.,  $||x^{(l)}[x_1] x^{(l)}[x_2]|| \le ||x_1 x_2||$  for arbitrary  $x_1$  and  $x_2$ .
- (b)  $\|x_c^{(l)}\| \leq \|x_c^{(l-1)}\|$  for all l, where  $x_c^{(l)}(u,\alpha,\lambda) = x^{(l)}(u,\alpha,\lambda) x_0^{(l)}(\lambda)$  (without index  $\alpha$  when l=1) is the centered version of  $x^{(l)}$  by removing  $x_0^{(l)}$ , defined to be the output at the l-th layer from a zero bottom-layer input. As a result,  $\|x_c^{(l)}\| \leq \|x_c^{(0)}\| = \|x^{(0)}\|$ .

Insensitivity to input deformation. We consider the deformation of the input "module" to a global rotation. Specifically, let the deformed input be of the form  $D_{\rho} \circ D_{\tau} x^{(0)}$ , where  $D_{\rho}$  is as in Section 3.1,  $\rho = \rho_{u_0,t}$  being a rigid 2D rotation, and  $D_{\tau}$  is a small deformation in space defined by

$$D_{\tau}x^{(0)}(u,\lambda) = x^{(0)}(u - \tau(u),\lambda), \quad \forall u \in \mathbb{R}^2, \, \lambda \in [M_0],$$
 (9)

with  $\tau: \mathbb{R}^2 \to \mathbb{R}^2$  is  $\mathbb{C}^2$ . Following [28], we assume the small distortion condition, which is

(A3) Small distortion: 
$$|\nabla \tau|_{\infty} = \sup_{u} \|\nabla \tau(u)\| < \frac{1}{5}$$
, with  $\|\cdot\|$  being the operator norm.

The mapping  $u \mapsto u - \tau(u)$  is locally invertible, and the constant  $\frac{1}{5}$  is chosen for convenience.  $T_{\rho}$  is defined in (5), and the stability result is summarized as

**Theorem 3.3.** Let  $\rho = \rho_{u_0,t}$  be an arbitrary rotation in  $\mathbb{R}^2$ , around  $u_0$  by angle t, and let  $D_{\tau}$  be a small deformation. In a RotDCF Net, under (A1), (A2), (A3),  $c_1 = 4$ ,  $c_2 = 2$ , for any L,

$$||x^{(L)}[D_{\rho} \circ D_{\tau}x^{(0)}] - T_{\rho}x^{(L)}[x^{(0)}]|| \le (2c_1L|\nabla \tau|_{\infty} + c_22^{-j_L}|\tau|_{\infty})||x^{(0)}||.$$

Unlike previous stability results for regular CNNs, the above result allows an arbitrary global rotation  $\rho$  with respect to which the RotDCF representation is equivariant, apart from a small "residual" distortion  $\tau$  whose influence can be bounded. This is also an important result in practice, because most often in recognition tasks the image rotation is not a rigid in-plane one, but is induced by the rotation of the object in 3D space. Thus the actual transformation of the image may be close to a 2D rotation but is not exact. The above result guarantees that

in such cases the RotDCF representation undergoes approximately an equivariant action of  $T_{\rho}$ , which implies consistency of the learned deep features up to a rotation. The improved stability of RotDCF Net over regular CNNs in this situation is observed experimentally in Section 4.

To prove Theorem 3.3, we firstly establish the following approximate equivariant relation for all layers l, which can be of independent interest, e.g. for estimating the image transformations. All the proofs are left to Appendix.

**Proposition 3.4.** In a RotDCF Net, under (A1), (A2), (A3),  $c_1 = 4$ , for any l,

$$||x^{(l)}[D_{\rho} \circ D_{\tau}x^{(0)}] - T_{\rho} \circ D_{\tau}x^{(l)}[x^{(0)}]|| \le 2c_1 l|\nabla \tau|_{\infty}||x^{(0)}||,$$

where  $D_{\tau}$  only acts on the space variable u of  $x^{(l)}$  similar to (9).

## 4 Experimental Results

In this section, we experimentally test the performance of RotDCF Nets on object classification and face recognition tasks. The advantage of RotDCF Net is demonstrated via improved recognition accuracy and robustness to rotations of the object, not only with in-plain rotations but with 3D rotations as well. To illustrate the rotation equivariance of the RotDCF deep features, we show that a trained auto-encoder with RotDCF encoder layers is able to reconstruct rotated digit images from "circulated" codes. All codes will be publicly available.

### 4.1 Object Classification

Non-transfer learning setting. The rotMNIST dataset contains  $28 \times 28$  grayscale images of digits from 0 to 9, randomly rotated by an angle uniformly distributed from 0 to  $2\pi$  [3]. We use 10,000 and 5,000 training samples, and 50,000 testing samples. A CNN consisting of 3 convolutional layers (Conv-3, Table 3) is trained as a performance baseline, and the RotDCF counterpart is made by replacing the regular convolutional layers with RotDCF layers, with

rotMNIST Conv-3, $N_{\rm tr} = 10K$			
	Test Acc.	# param.	Ratio
CNN M=32	95.67	$2.570 \times 10^{5}$	1.00
DCF $M=32, K=5$	95.58	$5.158 \times 10^4$	0.20
DCF $M=32, K=3$	95.69	$3.104 \times 10^4$	0.12
RotDCF $N_{\theta} = 8$			
$M=16, K=14, K_{\alpha}=8$	97.86	$2.871 \times 10^{5}$	1.12
$M=16, K=5, K_{\alpha}=8$	97.81	$1.026 \times 10^5$	0.40
$M=16, K=3, K_{\alpha}=8$	97.77	$6.160 \times 10^4$	0.24
$M=16, K=5, K_{\alpha}=5$	97.96	$6.419 \times 10^4$	0.25
$M=16, K=3, K_{\alpha}=5$	97.95	$3.856 \times 10^4$	0.15
$M=8, K=5, K_{\alpha}=5$	97.81	$1.610 \times 10^4$	0.06
$M=8, K=3, K_{\alpha}=5$	97.59	$9.680 \times 10^{3}$	0.04

rotMNIST Conv-3, $N_{\rm tr} = 5K$			
	Test Acc.	# param.	Ratio
CNN $M=32$	94.04		
DCF $M=32, K=3$	94.08		
RotDCF $N_{\theta}$ =8			
$M=16, K=3, K_{\alpha}=5$	96.79	(same as	left)
$M=8, K=3, K_{\alpha}=5$	96.53		
CIFAR10 VGG-16, $N_{\rm tr} = 10K$			
CNN M = 64	78.40	$2.732 \times 10^{6}$	1.00
RotDCF, $N_{\theta} = 8$			
$M=32, K=3, K_{\alpha}=7$	79.44	$1.593 \times 10^{6}$	0.58
$M=32, K=3, K_{\alpha}=5$	79.53	$1.138 \times 10^6$	0.42
, ,			0.00

Table 2: Classification accuracy using regular CNN, DCF and RotDCF Nets on **rotMNIST** and **CIFAR10**. "# param." is number of parameters in all convolutional layers, and "Ratio" indicates the proportion to the # param. of the regular CNN. Notice that the reduction from non-bases rotation-equivariant CNNs (the fair comparison case) can be even smaller, which is the factor of  $\frac{KK_{\alpha}}{L^2N_{\theta}}$ , c.f. Section 2.3. The higher accuracy is due to the group equivariance and the lower model complexity is due to the bases decomposition.

Conv-3 CNN-M	Conv-3 RotDCF-M
c5x5x1xM ReLu ap2x2	rc5x5x1xM ReLu ap $2x2$
c5x5xMx2M ReLu ap $2x2$	$rc5x5xN_{\theta}xMx2M$ ReLu ap2x2
c5x5x2Mx4M ReLu ap $2x2$	$rc5x5xN_{\theta}x2Mx4M$ ReLu ap2x2
fc64 ReLu $fc10$ softmax-loss	fc64 ReLu fc10 softmax-loss

Table 3: Conv-3 network architectures used in rotMNIST, M = 32, 16 or 8. cLxLxM'xM stands for a convolutional layer of patch size LxL and input (output) channel M'(M). apLxL stands for LxL average-pooling. In the RotDCF Net,  $rcLxLxN_{\theta}xM'xM$  stands for a rotation-indexed convolutional layer, which includes  $N_{\theta}$ -times many number of filters except for the 1st rc layer (see Section 2). Batch-normalization layers (not shown) are used during training.

reduced number of (unstructured) channels M, and  $N_{\theta}$  many rotation-indexed channels ( $N_{\theta}=8$ ). K bases are used for  $\psi_k$  and  $K_{\alpha}$  for  $\varphi_m$ . The classification accuracy is shown in Table 2, for various choices of M, K and  $K_{\alpha}$ . We see that RotDCF net obtains improved classification accuracy with significantly reduced number of parameters, e.g., with 10K training, the smallest RotDCF Net ( $M=8, K=3, K_{\alpha}=5$ ) improves the test accuracy from 95.67 to 97.59 with less than  $\frac{1}{20}$  many parameters of the CNN model, and  $\frac{1}{3}$  of the DCF model [28]. The trend continues with reduced training size (5K).

The CIFAR10 dataset consists of  $32 \times 32$  colored images from 10 object classes [20], and we use 10,000 training and 50,000 testing samples. The network architecture is modified from VGG-16 net [34] (Table 4). As shown in Table 2, RotDCF Net obtains better testing accuracy with reduced model size from the regular CNN baseline model.

Transfer learning setting. We train a regular CNN and a RotDCF Net on 10,000 up-right MNIST data samples, and directly test on 50,000 randomly rotated MNIST samples where the maximum rotation angle MaxRot=30 or 60 degrees (the "no-retrain" case). We also test after retraining the last two non-convolutional layers (the "fc-retrain" case). To visualize the importance of image regions which contribute to the classification accuracy, we adopt Class Activation Maps (CAM) [39], and the network is modified accordingly by removing the last pooling layer in the net in Table 3 and inserting a "gap" global averaging layer. The test accuracy are listed in Table 5, where the superiority of RotDCF Net is clearly shown in both the "no-retrain" and "fc-retrain" cases. The improved robustness of RotDCF Net is furtherly revealed by the CAM maps (Figure 2): the red-colored region is more stable for RotDCF Net even in the case with retraining.

VGG-16 CNN-M	VGG-16 RotDCF-M
c3x3x3xM ReLu $c3x3xMxM$ ReLu $c3x3xMxM$ ReLu	rc3x3x3xM ReLu rc3x3x $N_{\theta}$ xMxM ReLu rc3x3x $N_{\theta}$ xMxM ReLu
c3x3xMxM ReLu $c3x3xMxM$ ReLu $mp2x2$	$\text{rc3x3x}N_{\theta}xMxM$ ReLu $\text{rc3x3x}N_{\theta}xMxM$ ReLu $\text{mp2x2}$
c3x3xMx2M ReLu $c3x3x2Mx2M$ ReLu	rc3x3x $N_{\theta}$ x $M$ x2 $M$ ReLu rc3x3x $N_{\theta}$ x2 $M$ x2 $M$ ReLu
c3x3x2Mx2M ReLu $c3x3x2Mx2M$ ReLu $mp2x2$	$\text{rc3x3x}N_{\theta}\text{x}2M\text{x}2M$ ReLu $\text{rc3x3x}N_{\theta}\text{x}2M\text{x}2M$ ReLu $\text{mp2x2}$
c3x3x2Mx4M ReLu $c3x3x4Mx4M$ ReLu	$\text{rc3x3x}N_{\theta}\text{x}2M\text{x}4M$ ReLu $\text{rc3x3x}N_{\theta}\text{x}4M\text{x}4M$ ReLu
c3x3x4Mx4M ReLu $c3x3x4Mx4M$ ReLu $mp2x2$	$rc3x3xN_{\theta}x4Mx4M$ ReLu $rc3x3xN_{\theta}x4Mx4M$ ReLu $mp2x2$
fc128 ReLu fc10 softmax-loss	fc128 ReLu fc10 softmax-loss

Table 4: VGG-16-like network architectures used in CIFAR10, M=64 or 32. mpLxL stands for LxL max-pooling, and other notations similar to Table 3.

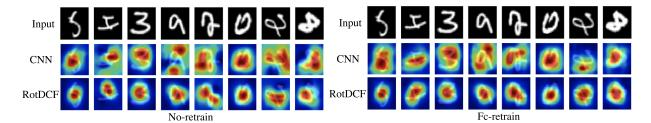


Figure 2: Representative class activation maps (CAM) on testing images in the rotMNIST transfer learning experiment. The heatmap indicates the importance of image regions used in recognizing a digit class. The CNN and RotDCF networks are trained on up-right MNIST samples, with no retrain and retraining the fully connected layers respectively before testing, and the testing samples are randomly rotated up to 60 degrees. (c.f. Table 5).

MNIST to rotMNIST MaxRot=30 Degrees		
	no-retrain	fc-retrain
CNN	92.61	94.71
RotDCF	96.90	98.48

MNIST to rotMNIST MaxRot=60 Degrees			
	no-retrain	fc-retrain	
CNN	69.61	85.90	
RotDCF	82.36	97.68	

Table 5: Test accuracy in the rotMNIST transfer learning experiment. The network is trained on 10K up-right MNIST samples and tested on 50K randomly rotated samples up to the MaxRot degrees.

### 4.2 Image Reconstruction

To illustrate the explicit encoding of group actions in the RotDCF Net features, we train a convolutional auto-encoder on the rotated MNIST dataset, where encoder consists of stacked RotDCF layers, and the decoder consists of stacked transposed-convolutional layers (Table 6). The encoder maps a  $28\times28$  image into an array of  $16\times32$ , where the first dimension is the discretization of the rotation angles in  $[0,2\pi]$ , and the second dimension is the unstructured channels. Due to the rotation equivariant relation, the "circulation" of the rows of the code array should correspond to the rotation of the image. This is verified in Figure 3: The top panel shows the code array produced from a testing image, and the 16 row-circulated copies of it. The bottom panel shows the output of the decoder fed with the codes in the top panel.

RotDCF ConvAE		
rc5x5x1x8 ReLu ap2x2		
$\text{rc}5\text{x}5\text{x}N_{\theta}\text{x}8\text{x}16$ ReLu ap2x2		
$\text{rc}5\text{x}5\text{x}N_{\theta}\text{x}16\text{x}32$ ReLu ap2x2		
$rc5x5xN_{\theta}x32x32 \text{ ReLu} \leftarrow \textbf{Encoded representation}$		
fc128 ReLu ct5x5x128x16 $N_{\theta}$ ReLu		
${\rm ct5x5x16}N_{\theta}{\rm x}8N_{\theta}$ (upsample 2x2) ReLu		
$ct5x5x8N_{\theta}x1$ (upsample 2x2) Eucledian-loss		

Table 6: Convolutional Auto-encoder network used in the image reconstruction experiment. RotDCF layers are used in the encoder network, with  $N_{\theta}=16$ , K=5,  $K_{\alpha}=5$  (K=8,  $K_{\alpha}=15$  in the last RotDCF layer), and transposed-convolutional layers (denoted by "ct") with upsampling are used in the decoder net. apLxL stands for LxL average-pooling, and other notations similar to Table 3.




Figure 3: Codes and reconstructions of rotMNIST digits. (Top) A test image is encoded into a  $16 \times 32$  array in the red box (the intermediate representation), and the code generates 16 copies by circulating the rows. (Bottom) Images reconstructed from the row-circulated codes above by the decoder.

### 4.3 Face Recognition

As a real-world example, we test RotDCF on the Facescrub dataset [24] containing over 100,000 face images of 530 people. A CNN and a RotDCF Net (Table 7) are trained respectively using the gallery images from the 500 known subjects, which are preprocessed to be near-frontal and upright-only by aligning facial landmarks [18]. See Appendix B.3 for data preparation and training details. For the trained deep networks, we remove the last *softmax* layer, and then use the network outputs as deep features for faces, which is the typical way of using deep models for face verification and recognition to support both seen and unseen subjects [27]. Using deep features generated by the trained networks, a probe image is then compared with the gallery faces whose identities assume known, and classified as the identity label of the top match.

Under this gallery-probe face recognition setup, we obtain 94.10% and 96.92% accuracy for known and unknown subjects respectively using the CNN model; using RotDCF, the accuracies are 93.42% and 96.92%. Testing on unknown subjects are critical for validating the model representation power over unseen identities, and the reason for higher accuracy is simply due to the smaller number of classes. For both cases, RotDCF reports comparable performance as CNN, while the number of parameters in the RotDCF model is about one-fourth of the CNN model (see Appendix B.3).

In-plane rotation. This experiment demonstrates the rotation-equivariance of the RotDCF features. We apply in-plane rotations at intervals of  $\frac{\pi}{4}$  to the probe images (Figure 4), and let the original probe set be the new gallery, the rotated copies be the new probe set. In this setting, using the RotDCF model we obtain 97.04% and 97.58% recognition accuracy for known and unknown subjects respectively, after aligning the deep features by circular shifts (using

CNN	RotDCF
c5x5x3x32 ReLu mp2x2	rc5x5x3x16 ReLu mp2x2
c5x5x32x64 ReLu mp $2x2$	$rc5x5xN_{\theta}x16x32$ ReLu mp2x2
c5x5x64x128 ReLu $c5x5x128x128$ ReLu mp $2x2$	$rc5x5xN_{\theta}x32x64$ ReLu $c5x5x64x64$ ReLu $mp2x2$
c5x5x128x256 ReLu c5x5x256x256 ReLu mp2x2	$rc5x5xN_{\theta}x64x128$ ReLu $c5x5x128x128$ ReLu $mp2x2$
c5x5x256x256 ReLu $c5x5x256x256$ ReLu gap $13x13$	$\text{rc5x5x}N_{\theta}$ x128x128 ReLu c5x5x128x128 ReLu gap13x13
fc softmax	fc softmax

Table 7: Network architectures used in face experiments, notations as in Table 3. In the RotDCF Net,  $N_{\theta} = 8$ , K = 5,  $K_{\alpha} = 5$ .




Figure 4: Example CAM maps for recognizing faces with in-plane rotations. The heatmap indicates the importance of different image regions used by respective models in defining a face. Across different in-plane rotated copies, RotDCF chooses significantly more consistent discriminative regions than CNN, indicating more stable representations. In this experiment, we obtain 0.54% recognition accuracy using CNN (nearly random guess), and 97.04% accuracy using RotDCF with feature alignment, on known subjects.

the largest-magnitude  $\alpha$  channel as reference). Notice that the model only sees upright faces. This is due to the rotation-equivariant property of the RotDCF Net, which means that the face representation is consistent regardless of its orientations after the group alignment. Lacking such properties, CNN obtains 0.54% and 5.05% recognition accuracies, which is close to random guess. We further compare CNN and RotDCF models via the CAM maps. As shown in Figure 4, RotDCF is able to choose more consistent regions in describing a subject in different rotated copies, while CNN tends to pick different regions in defining a subject.

Out-of-plane rotation. To validate our theoretical result on representation stability under input deformations, we introduce out-of-plane rotations to the probe. Each probe image is fitted to a 3D face mesh, and rotated copies are rendered at the 10° intervals with -40° to 40° yaw, and -20° to 20° pitch, generating 45 synthesized faces in total (Figure 5). The synthesis faces at two poses (highlighted in red) are used as the new gallery, and all remaining synthesis faces form the new probe. The out-of-plane rotations here can be viewed as mild in-plane rotations plus additional variations, a situation frequently encountered in the real world. With this gallery-probe setup, the RotDCF model obtains 89.66% and 97.01% recognition accuracy for known and unknown subjects, and the accuracies are 80.79% and 89.97% with CNN. The CAM plots in Figure 6 also indicate that RotDCF Net chooses more consistent regions over CNN in describing a subject across different poses. Since the out-of-plane rotations as in Figure 5 can be considered as in-plane rotations with additional variations, the superior performance of RotDCF is consistent with the theory in Section 3.

### 5 Conclusion and Discussion

This work introduces a decomposition of the filters in rotation-equivariant CNNs under joint steerable bases over space and rotations simultaneously, obtaining equivariant deep representations with significantly reduced model size and an implicit filter regularization. The group equivariant property and representation stability are proved theoretically. In experiments, Rot-DCF demonstrates improved recognition accuracy, particularly in the transfer learning setting, as



Figure 5: Synthesized faces from a testing image with  $-40^{\circ}$  to  $40^{\circ}$  yaw, and  $-20^{\circ}$  to  $20^{\circ}$  pitch, at a  $10^{\circ}$  interval.

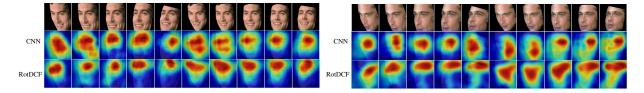


Figure 6: Example CAM maps for recognizing faces with out-of-plane rotations. Across out-of-plane rotated copies, the discriminative regions chosen by RotDCF in describing a subject are more consistent, showing better representation stability than CNN. In this experiment, we obtain 80.79% recognition accuracy using CNN, and 89.66% using RotDCF, on known subjects.

well as better feature interpretability and stability over regular CNNs on synthetic and real-world datasets involving object rotations. It is important to build deep networks which encode group actions and at the same time are resilient to input variations, and RotDCF provides a general approach to achieve these two objectives.

To extend the work, implementation issues like parallelism efficiency should be considered before the theoretical flop savings can be achieved. The memory need in the current RotDCF Net is the same as without using bases, because the output in each layer is computed in the real space to apply the ReLU. It would be appealing to completely avoid the real-space representation so as to save memory as well as to further reduce the computation. Finally, the proposed framework should extend to other groups due to the generality of the approach. The application domain will govern the choice of bases  $\psi_k$  and  $\varphi_m$ , e.g., for SO(3) the spherical harmonics would be a natural choice for  $\varphi_m$ .

### References

- [1] Wenlin Chen, James Wilson, Stephen Tyree, Kilian Weinberger, and Yixin Chen. Compressing neural networks with the hashing trick. In *International Conference on Machine Learning*, pages 2285–2294, 2015.
- [2] Gong Cheng, Peicheng Zhou, and Junwei Han. Rifd-cnn: Rotation-invariant and fisher discriminative convolutional neural networks for object detection. In *Computer Vision and Pattern Recognition (CVPR)*, 2016 IEEE Conference on, pages 2884–2893. IEEE, 2016.
- [3] Taco S. Cohen and Max Welling. Group equivariant convolutional networks. In *ICML*, pages 2990–2999, 2016.

- [4] Taco S. Cohen, Mario Geiger, Jonas Koehler, and Max Welling. Spherical CNNs. arXiv preprint arXiv:1801.10130, 2018.
- [5] Taco S. Cohen and Max Welling. Steerable CNNs. arXiv preprint arXiv:1612.08498, 2016.
- [6] Emily L. Denton, Wojciech Zaremba, Joan Bruna, Yann LeCun, and Rob Fergus. Exploiting linear structure within convolutional networks for efficient evaluation. In NIPS, pages 1269– 1277, 2014.
- [7] William T. Freeman, Edward H. Adelson, et al. The design and use of steerable filters. *IEEE Transactions on Pattern analysis and machine intelligence*, 13(9):891–906, 1991.
- [8] Diego M. Gonzalez, Michele Volpi, and Devis Tuia. Learning rotation invariant convolutional filters for texture classification. *CoRR*, abs/1604.06720, 2016.
- [9] Sam Hallman and Charless C. Fowlkes. Oriented edge forests for boundary detection. In *Proceedings of the IEEE Conference on Computer Vision and Pattern Recognition*, pages 1732–1740, 2015.
- [10] Song Han, Huizi Mao, and William J. Dally. Deep compression: Compressing deep neural networks with pruning, trained quantization and huffman coding. *International Conference on Learning Representations (ICLR)*, 2016.
- [11] Song Han, Jeff Pool, John Tran, and William J. Dally. Learning both weights and connections for efficient neural network. In *Advances in Neural Information Processing Systems*, pages 1135–1143, 2015.
- [12] Geoffrey E. Hinton, Alex Krizhevsky, and Sida D. Wang. Transforming auto-encoders. In *International Conference on Artificial Neural Networks*, pages 44–51. Springer, 2011.
- [13] Andrew G. Howard, Menglong Zhu, Bo Chen, Dmitry Kalenichenko, Weijun Wang, Tobias Weyand, Marco Andreetto, and Hartwig Adam. Mobilenets: Efficient convolutional neural networks for mobile vision applications. arXiv preprint arXiv:1704.04861, 2017.
- [14] Forrest N. Iandola, Song Han, Matthew W. Moskewicz, Khalid Ashraf, William J. Dally, and Kurt Keutzer. Squeezenet: Alexnet-level accuracy with 50x fewer parameters and <0.5mb model size. arXiv:1602.07360, 2016.
- [15] Max Jaderberg, Karen Simonyan, Andrew Zisserman, et al. Spatial transformer networks. In *Advances in neural information processing systems*, pages 2017–2025, 2015.
- [16] Max Jaderberg, Karen Simonyan, Andrew Zisserman, and Koray Kavukcuoglu. Spatial transformer networks. In NIPS, pages 2017–2025, 2015.
- [17] Max Jaderberg, Andrea Vedaldi, and Andrew Zisserman. Speeding up convolutional neural networks with low rank expansions. arXiv preprint arXiv:1405.3866, 2014.
- [18] Vahid Kazemi and Josephine Sullivan. One millisecond face alignment with an ensemble of regression trees. In *Proceedings of the 2014 IEEE Conference on Computer Vision and Pattern Recognition*, CVPR, 2014.

- [19] Jyri J. Kivinen and Christopher K. I. Williams. Transformation equivariant boltzmann machines. In *ICANN*, pages 1–9, 2011.
- [20] Alex Krizhevsky. Learning multiple layers of features from tiny images. Technical report, 2009.
- [21] Dmitry Laptev, Nikolay Savinov, Joachim M. Buhmann, and Marc Pollefeys. Ti-pooling: transformation-invariant pooling for feature learning in convolutional neural networks. In *Proceedings of the IEEE Conference on Computer Vision and Pattern Recognition*, pages 289–297, 2016.
- [22] Vadim Lebedev, Yaroslav Ganin, Maksim Rakhuba, Ivan Oseledets, and Victor Lempitsky. Speeding-up convolutional neural networks using fine-tuned cp-decomposition. arXiv preprint arXiv:1412.6553, 2014.
- [23] Kevis-K. Maninis, Jordi Pont-Tuset, Pablo Arbeláez, and Luc Van Gool. Convolutional oriented boundaries. In European Conference on Computer Vision, pages 580–596. Springer, 2016.
- [24] Hong-Wei Ng and Stefan Winkler. A data-driven approach to cleaning large face datasets. In *Image Processing (ICIP)*, 2014 IEEE International Conference on, pages 343–347. IEEE, 2014.
- [25] Edouard Oyallon and Stéphane Mallat. Deep roto-translation scattering for object classification. In CVPR, volume 3, page 6, 2015.
- [26] Vardan Papyan, Yaniv Romano, and Michael Elad. Convolutional neural networks analyzed via convolutional sparse coding. *The Journal of Machine Learning Research*, 18(1):2887–2938, 2017.
- [27] O. M. Parkhi, A. Vedaldi, and A. Zisserman. Deep face recognition. In *British Machine Vision Conference*, 2015.
- [28] Qiang Qiu, Xiuyuan Cheng, Robert Calderbank, and Guillermo Sapiro. DCFNet: Deep neural network with decomposed convolutional filters. *ICML* 2018, *arXiv:1802.04145*.
- [29] Roberto Rigamonti, Amos Sironi, Vincent Lepetit, and Pascal Fua. Learning separable filters. In *Computer Vision and Pattern Recognition (CVPR)*, 2013 IEEE Conference on, pages 2754–2761. IEEE, 2013.
- [30] Ron Rubinstein, Michael Zibulevsky, and Michael Elad. Double sparsity: Learning sparse dictionaries for sparse signal approximation. *IEEE Transactions on signal processing*, 58(3):1553–1564, 2010.
- [31] Uwe Schmidt and Stefan Roth. Learning rotation-aware features: From invariant priors to equivariant descriptors. In *Computer Vision and Pattern Recognition (CVPR)*, 2012 IEEE Conference on, pages 2050–2057. IEEE, 2012.
- [32] Uwe Schmidt and Stefan Roth. Learning rotation-aware features: From invariant priors to equivariant descriptors. In *CVPR*, pages 2050–2057, 2012.

- [33] Laurent Sifre and Stéphane Mallat. Rotation, scaling and deformation invariant scattering for texture discrimination. In *Computer Vision and Pattern Recognition (CVPR)*, 2013 IEEE Conference on, pages 1233–1240. IEEE, 2013.
- [34] Karen Simonyan and Andrew Zisserman. Very deep convolutional networks for large-scale image recognition. arXiv preprint arXiv:1409.1556, 2014.
- [35] Cheng Tai, Tong Xiao, Yi Zhang, Xiaogang Wang, et al. Convolutional neural networks with low-rank regularization. arXiv preprint arXiv:1511.06067, 2015.
- [36] Maurice Weiler, Fred A. Hamprecht, and Martin Storath. Learning steerable filters for rotation equivariant cnns. arXiv preprint arXiv:1711.07289, 2017.
- [37] Daniel E. Worrall, Stephan J. Garbin, Daniyar Turmukhambetov, and Gabriel J. Brostow. Harmonic networks: Deep translation and rotation equivariance. In *Proc. IEEE Conf. on Computer Vision and Pattern Recognition (CVPR)*, volume 2, 2017.
- [38] Fa Wu, Peijun Hu, and Dexing Kong. Flip-rotate-pooling convolution and split dropout on convolution neural networks for image classification. *CoRR*, abs/1507.08754, 2015.
- [39] Bolei Zhou, Aditya Khosla, Agata Lapedriza, Aude Oliva, and Antonio Torralba. Learning deep features for discriminative localization. In *Proceedings of the 2014 IEEE Conference on Computer Vision and Pattern Recognition, CVPR*, 2016.
- [40] Yanzhao Zhou, Qixiang Ye, Qiang Qiu, and Jianbin Jiao. Oriented response networks. In 2017 IEEE Conference on Computer Vision and Pattern Recognition (CVPR), pages 4961–4970. IEEE, 2017.

### A Proofs in Section 3

Proof of Theorem 3.1. Since the bases expansion under  $\psi_{j_l,k}$  and  $\varphi_m$  does not affect the form of convolutional layers, but only impose regularity of the filters, it suffices proving the statement without expanding the filters under the bases.

Observe that (6) is equivalent to that

$$T_{\rho}x^{(l)}[x^{(l-1)}] = x^{(l)}[T_{\rho}x^{(l-1)}] \tag{10}$$

for all l, where  $T_{\rho}x^{(0)}$  means  $D_{\rho}x^{(0)}$ .

The sufficiency part: When l = 1, by (1),

$$T_{\rho}x^{(1)}[x^{(0)}](u,\alpha,\lambda) = \sigma(\sum_{\lambda'} \int_{\mathbb{R}^2} x^{(0)}(\rho_{u_0,t}u + v,\lambda') W_{\lambda',\lambda}^{(1)}(\Theta_{\alpha-t}v) dv + b^{(1)}(\lambda)),$$

$$x^{(1)}[D_{\rho}x^{(0)}](u,\alpha,\lambda) = \sigma(\sum_{\lambda'} \int_{\mathbb{R}^2} x^{(0)}(\rho_{u_0,t}(u+v),\lambda') W_{\lambda',\lambda}^{(1)}(\Theta_{\alpha}v) dv + b^{(1)}(\lambda)).$$

Since  $\rho_{u_0,t}(u+v) = \rho_{u_0,t} + \Theta_t v$ , we have that  $T_\rho x^{(1)}[x^{(0)}] = x^{(1)}[D_\rho x^{(0)}]$  by a change of variable of  $\Theta_t v \mapsto v$ .

When l > 1, by (2),

$$T_{\rho}x^{(l)}[x^{(l-1)}](u,\alpha,\lambda) = \sigma(\sum_{\lambda'} \int_{\mathbb{R}^2} \int_{S^1} x^{(l-1)}(\rho_{u_0,t}u + v,\alpha',\lambda') W_{\lambda',\lambda}^{(l)}(\Theta_{\alpha-t}v,\alpha' - \alpha + t) dv d\alpha' + b^{(l)}(\lambda)),$$

$$x^{(l)}[T_{\rho}x^{(l-1)}](u,\alpha,\lambda) = \sigma(\sum_{\lambda'} \int_{\mathbb{R}^2} \int_{S^1} x^{(l-1)}(\rho_{u_0,t}(u+v),\alpha' - t,\lambda') W_{\lambda',\lambda}^{(l)}(\Theta_{\alpha}v,\alpha' - \alpha) dv d\alpha' + b^{(l)}(\lambda)).$$

Again, inserting  $\rho_{u_0,t}(u+v) = \rho_{u_0,t} + \Theta_t v$ , the claim follows by changing variables  $\Theta_t v \mapsto v$  and  $\alpha' - t \mapsto \alpha'$ .

The necessity part: When l=1, denote the general convolutional filter as  $w^{(1)}(v;\lambda',\lambda,\alpha)$ , and

$$x^{(1)}(u,\alpha,\lambda) = \sigma(\sum_{\lambda'} \int_{\mathbb{R}^2} x^{(0)}(u+v,\lambda') w^{(1)}(v;\lambda',\lambda,\alpha) dv + b^{(1)}(\lambda)).$$

Recall that

$$T_{\rho}x^{(1)}[x^{(0)}](u,\alpha,\lambda) = \sigma(\sum_{\lambda'} \int_{\mathbb{R}^2} x^{(0)}(\rho_{u_0,t}u + v,\lambda')w^{(1)}(v;\lambda',\lambda,\alpha-t)dv + b^{(1)}(\lambda)),$$
  
$$x^{(1)}[D_{\rho}x^{(0)}](u,\alpha,\lambda) = \sigma(\sum_{\lambda'} \int_{\mathbb{R}^2} x^{(0)}(\rho_{u_0,t}(u+v),\lambda')w^{(1)}(v;\lambda',\lambda,\alpha)dv + b^{(1)}(\lambda))$$

and then (10) with l = 1 holding for any  $x^{(0)}$  implies that

$$\sum_{\lambda'} \int_{\mathbb{R}^2} x^{(0)} (\rho_{u_0,t} u + v, \lambda') w^{(1)}(v; \lambda', \lambda, \alpha - t) dv = \sum_{\lambda'} \int_{\mathbb{R}^2} x^{(0)} (\rho_{u_0,t}(u + v), \lambda') w^{(1)}(v; \lambda', \lambda, \alpha) dv.$$

By that  $\rho_{u_0,t}(u+v) = \rho_{u_0,t} + \Theta_t v$ , the above equality gives that

$$w^{(1)}(v; \lambda', \lambda, \alpha - t) = w^{(1)}(\Theta_t^{-1}v; \lambda', \lambda, \alpha), \quad \forall \alpha, t \in S^1.$$

Let  $t = \alpha$ , and  $F_{\lambda',\lambda}(v) = w^{(1)}(v; \lambda', \lambda, 0)$ , we have that

$$w^{(1)}(\Theta_{\alpha}^{-1}v; \lambda', \lambda, \alpha) = F_{\lambda', \lambda}(v),$$

and this gives that  $w^{(1)}(v; \lambda', \lambda, \alpha) = F_{\lambda', \lambda}(\Theta_{\alpha}v)$ . This proves (1).

When l > 1, consider the general convolutional filter as  $w^{(l)}(v; \lambda', \lambda, \alpha', \alpha)$ . Using a similar argument, (10) implies that

$$w^{(l)}(v;\lambda',\lambda,\alpha',\alpha-t) = w^{(l)}(\Theta_t^{-1}v;\lambda',\lambda,\alpha'+t,\alpha), \quad \forall \alpha,t \in S^1.$$

Let  $t = \alpha$ , and  $F_{\lambda',\lambda}(v,\alpha') = w^{(l)}(v;\lambda',\lambda,\alpha',0)$ , then

$$F_{\lambda',\lambda}(v,\alpha') = w^{(l)}(\Theta_{\alpha}^{-1}v;\lambda',\lambda,\alpha'+\alpha,\alpha),$$

which gives that  $w^{(l)}(v; \lambda', \lambda, \alpha', \alpha) = F_{\lambda', \lambda}(\Theta_{\alpha}v, \alpha' - \alpha)$ , which proves (2).

**Proposition A.1.** For all l,

$$B_{\lambda',\lambda}^{(l)}, C_{\lambda',\lambda}^{(l)}, 2^{j_l} D_{\lambda',\lambda}^{(l)} \le \pi \|a_{\lambda',\lambda}^{(l)}\|_{FB},$$

where

$$B_{\lambda',\lambda}^{(l)} := \int_{\mathbb{R}^2} \int_{S^1} |W_{\lambda',\lambda}^{(l)}(v,\beta)| dv d\beta, \ l > 1, \quad B_{\lambda',\lambda}^{(1)} := \int_{\mathbb{R}^2} |W_{\lambda',\lambda}^{(1)}(v)| dv$$

$$C_{\lambda',\lambda}^{(l)} := \int_{\mathbb{R}^2} \int_{S^1} |v| |\nabla_v W_{\lambda',\lambda}^{(l)}(v,\beta)| dv d\beta, \ l > 1, \quad C_{\lambda',\lambda}^{(1)} := \int_{\mathbb{R}^2} |v| |\nabla_v W_{\lambda',\lambda}^{(1)}(v)| dv$$

$$D_{\lambda',\lambda}^{(l)} := \int_{\mathbb{R}^2} \int_{S^1} |\nabla_v W_{\lambda',\lambda}^{(l)}(v,\beta)| dv d\beta, \ l > 1, \quad D_{\lambda',\lambda}^{(1)} := \int_{\mathbb{R}^2} |\nabla_v W_{\lambda',\lambda}^{(1)}(v)| dv$$

$$(11)$$

As a result,

$$B_l, C_l, 2^{j_l} D_l \le A_l,$$

where

$$B_{l} := \max\{\sup_{\lambda} \sum_{\lambda'=1}^{M_{l-1}} B_{\lambda',\lambda}^{(l)}, \sup_{\lambda'} \frac{M_{l-1}}{M_{l}} \sum_{\lambda=1}^{M_{l}} B_{\lambda',\lambda}^{(l)}\},$$

$$C_{l} := \max\{\sup_{\lambda} \sum_{\lambda'=1}^{M_{l-1}} C_{\lambda',\lambda}^{(l)}, \sup_{\lambda'} \frac{M_{l-1}}{M_{l}} \sum_{\lambda=1}^{M_{l}} C_{\lambda',\lambda}^{(l)}\},$$

$$D_{l} := \max\{\sup_{\lambda} \sum_{\lambda'=1}^{M_{l-1}} D_{\lambda',\lambda}^{(l)}, \sup_{\lambda'} \frac{M_{l-1}}{M_{l}} \sum_{\lambda=1}^{M_{l}} D_{\lambda',\lambda}^{(l)}\},$$

$$(12)$$

and thus (A2) implies that  $B_l$ ,  $C_l$ ,  $2^{j_l}D_l \leq 1$  for all l.

Proof of Proposition A.1. The proof for the case of l=1 is the same as Lemma 3.5 and Proposition 3.6 of [28]. We reproduce it for completeness. When l=1, it suffices to show that for  $F(v) = \sum_k a_k \psi_k(v)$ ,

$$\int |F(v)|dv, \int |v||\nabla F(v)|dv, \int |\nabla F(v)|dv \le \pi (\sum_{k} \mu_{k} a_{k}^{2})^{1/2}.$$
 (13)

Rescaling to  $\psi_{j_l,k}$  in v leads to the desired inequality with the factor of  $2^{j_l}$  for  $D_{\lambda',\lambda}^{(l)}$ . To prove (13), observe that F is supported on the unit disk, and then  $||F||_1$ ,  $\int |v||\nabla F(v)|dv \leq ||\nabla F||_1 \leq \sqrt{\pi}||\nabla F||_2$ , where  $||\nabla F||_2^2 = \pi \sum_k \mu_k a_k^2$  due to the orthogonality of  $\psi_k$ .

For l > 1, similarly, we only consider the rescaled filters supported on the unit disk in v. Let  $F(v,\beta) = \sum_{k,m} a_{k,m} \psi_k(v) \varphi_m(\beta)$ ,  $\beta \in S^1$ , similarly as above, we have that

$$\int \int |F(v,\beta)| dv d\beta, \int \int |v| |\nabla_v F(v,\beta)| dv d\beta \leq \int \int |\nabla_v F(v,\beta)| dv d\beta \leq (\pi \int \int |\nabla_v F(v,\beta)|^2 dv d\beta)^{1/2}$$

recalling that  $\int d\beta$  on  $S^1$  has the normalization of  $\frac{1}{2\pi}$ . Again,  $\int \int |\nabla_v F(v,\beta)|^2 dv d\beta = \pi \sum_{k,m} \mu_k a_{k,m}^2$  due to the orthogonality of  $\psi_k$  and  $\varphi_m$ . This proves that

$$\int \int |\nabla_v F(v,\beta)| dv d\beta \le \pi (\sum_{k,m} \mu_k a_{k,m}^2)^{1/2},$$

which leads to the claim after a rescaling of v.

**Remark 1** (Remark to Proposition 3.2). The proposition only needs  $B_l$ , defined in (12), to be less than 1 for all l, in a rotation-equivariant CNN, which is implied by (A2) by Proposition A.1.

Proof of Proposition 3.2. The proof is similar to that of Proposition 3.1(a) of [28]. Specifically, in (a), the argument is the same for l = 1, making use of the fact that

$$\int |w(\Theta_{\alpha}v)|dv = \int |w(v)|dv, \quad \forall \alpha \in S^1$$

and  $\int_{S^1} d\alpha = 1$  due to the normalization of  $\frac{1}{2\pi}$ . For l > 1, the same technique proceeds with the new definition of  $B_{\lambda',\lambda}^{(l)}$  as in (11) which involves the integration of  $\int_{S^1} (\cdots) d\beta$ . The detail is omitted.

To prove (b), we firstly verify that  $x_0^{(l)}$  only depends on  $\lambda$ . When  $l=1, x_0^{(1)}(u,\alpha,\lambda) = \sigma(b^{(1)}(\lambda))$ . Suppose that it holds for (l-1), consider l>1,

$$\begin{split} x_0^{(l)}(u,\alpha,\lambda) &= \sigma(\sum_{\lambda'} \int_{S^1} \int_{\mathbb{R}^2} x_0^{(l-1)}(u+v,\alpha+\beta,\lambda') W_{\lambda',\lambda}^{(l)}(\Theta_\alpha v,\beta) dv d\beta + b^{(l)}(\lambda)) \\ &= \sigma(\sum_{\lambda'} x_0^{(l-1)}(\lambda') \int_{S^1} \int_{\mathbb{R}^2} W_{\lambda',\lambda}^{(l)}(\Theta_\alpha v,\beta) dv d\beta + b^{(l)}(\lambda)) \\ &= \sigma(\sum_{\lambda'} x_0^{(l-1)}(\lambda') \cdot \int_{S^1} \int_{\mathbb{R}^2} W_{\lambda',\lambda}^{(l)}(v',\beta) dv' d\beta + b^{(l)}(\lambda)) \\ &= x_0^{(l)}(\lambda). \end{split}$$

Thus  $x_0^{(l)}(u,\alpha,\lambda) = x_0^{(l)}(\lambda)$  for all l (without index  $\alpha$  for l=1). The rest of the argument follows from that  $||x_c^{(l)}|| = ||x^{(l)} - x_0^{(l)}|| = ||x^{(l)}[x^{(l-1)}] - x^{(l)}[x_0^{(l-1)}]|| \le ||x^{(l-1)} - x_0^{(l-1)}|| = ||x_c^{(l-1)}||$ , where the inequality is by (a).

*Proof of Proposition 3.4.* We firstly establish that for all l,

$$||x^{(l)}[T_{\rho} \circ D_{\tau}x^{(l-1)}] - T_{\rho} \circ D_{\tau}x^{(l)}[x^{(l-1)}]|| \le 2c_1|\nabla \tau|_{\infty}||x_c^{(l-1)}||, \tag{14}$$

where  $T_{\rho}$  is replaced by  $D_{\rho}$  if applies to  $x^{(0)}$  which does not have index  $\alpha$ . This is because that

$$x^{(l)}[T_{\rho} \circ D_{\tau}x^{(l-1)}] = T_{\rho}x^{(l)}[D_{\tau}x^{(l-1)}]$$

by Theorem 3.1, and that

$$||T_{\rho}x^{(l)}[D_{\tau}x^{(l-1)}] - T_{\rho} \circ D_{\tau}x^{(l)}[x^{(l-1)}]|| = ||x^{(l)}[D_{\tau}x^{(l-1)}] - D_{\tau}x^{(l)}[x^{(l-1)}]||$$

by the definition of  $T_{\rho}$  (a rigid rotation in u, and a translation in  $\alpha$ ). This term can be upper bounded by  $c_1(B_l+C_l)|\nabla \tau|_{\infty}||x_c^{(l-1)}||$  (Lemma A.2), which leads to the desired bound under (A2) by Proposition A.1.

The rest of the proof is similar to that of Proposition 3.3 of [28]: Write  $x^{(l)}[D_{\rho} \circ D_{\tau}x^{(0)}] - T_{\rho} \circ D_{\tau}x^{(l)}[x^{(0)}]$  as the sum of the differences  $x^{(l)}[x^{(j)}[D_{\rho} \circ D_{\tau}x^{(j-1)}]] - x^{(l)}[T_{\rho} \circ D_{\tau}x^{(j)}[x^{(j-1)}]]$  for  $j = 1, \dots, l$ . The norm of the j-th term is bounded by  $\|x^{(j)}[D_{\rho} \circ D_{\tau}x^{(j-1)}] - T_{\rho} \circ D_{\tau}x^{(j)}[x^{(j-1)}]\|$  due to Proposition 3.2 (a), which, by applying (14) together with Proposition 3.2 (b), can be bounded by  $2c_1|\nabla \tau|_{\infty}\|x^{(0)}\|$ . Summing over j gives the claim.

*Proof of Theorem 3.3.* The proof is similar to that of Theorem 3.8 of [28]. With the bound in Proposition 3.4, it suffices to show that

$$||T_{\rho} \circ D_{\tau} x^{(L)}[x^{(0)}] - T_{\rho} x^{(L)}[x^{(0)}]|| \le c_2 2^{-j_L} |\tau|_{\infty} ||x^{(0)}||.$$

By the definition of  $T_{\rho}$ , the l.h.s. equals  $||D_{\tau}x^{(L)}[x^{(0)}] - x^{(L)}[x^{(0)}]||$ , which can be shown to be less than  $c_2|\tau|_{\infty}D_L||x_c^{(l-1)}||$  by extending the proof of Proposition 3.4 of [28], similar to the argument in proving Lemma A.2. The desired bound then follows by that  $D_L \leq 2^{-j_L}A_L \leq 2^{-j_L}$  (Proposition A.1 and (A2)) and that  $||x_c^{(l-1)}|| \leq ||x^{(0)}||$  (Proposition 3.2 (b)).

**Lemma A.2.** In a rotation-equivariant CNN,  $B_l$ ,  $C_l$  defined as in (12), under (A1), (A3), for all l > 0, with  $c_1 = 4$ ,  $x_c^{(l)}$  as in Proposition 3.2,

$$||x^{(l)}[D_{\tau}x^{(l-1)}] - D_{\tau}x^{(l)}[x^{(l-1)}]|| \le c_1(B_l + C_l)|\nabla \tau|_{\infty}||x_c^{(l-1)}||.$$

Proof of Lemma A.2. The proof is similar to that of Lemma 3.2 of [28]. Specifically, when l=1, the argument is the same, making use of the fact that  $\int |w(\Theta_{\alpha}v)| dv = \int |w(v)| dv$ ,  $\forall \alpha \in S^1$  and  $\int_{S^1} d\alpha = 1$  due to the normalization of  $\frac{1}{2\pi}$ . When l>1, the same technique applies by considering the joint integration of  $\int_{\mathbb{R}^2} \int_{S^1} (\cdots) dv d\beta$  instead of just dv. The only difference is in using the new definitions of  $B_{\lambda',\lambda}^{(l)}$  and  $C_{\lambda',\lambda}^{(l)}$  for l>1 as in (11), both of which involve the integration of  $\int_{S^1} (\cdots) d\beta$ . The detail is omitted.

# B Experimental Details in Section 4

### B.1 Object recognition with rotMNIST and CIFAR10

In the experiments on rotMNIST dataset, the network architecture is shown in Table 3. Stochastic gradient descent (SGD) with momentum is used to train 100 epochs with decreasing learning rate from  $10^{-2}$  to  $10^{-4}$ .

In the experiments on CIFAR10 dataset, the VGG16-like network architecture is shown in Table 4. SGD with momentum is used to train 100 epochs with decreasing learning rate from  $10^{-2}$  to  $10^{-4}$ .

#### B.2 Convolutional Auto-encoder for image reconstruction

The network architecture is shown in Table 6. The network is trained on 50,000 training samples, the training set is augmented by rotating each sample at 8 random angles, producing 400k training set. The network is trained for 10 epochs, where the learning rate decreases from  $10^{-3}$  to  $10^{-6}$ .

#### B.3 Face recognition on Facescrub

To facilitate the evaluation on both known and unknown subjects, we select the first 500 of the 530 identities as our training subjects. The remaining 30 subjects are used for validating out of sample performance, namely the unknown subjects. The experiment on unknown subjects is critical for face models to generate over unseen people. For both known and unknown subjects, we hold 10 images from each person as the probe images, and the remaining as the gallery images. The images are preprocessed by aligning facial landmarks using [18] and crop the aligned face images to  $112 \times 112$  with color. Thus, both our CNN and RotDCF models are trained with near-frontal and upright-only face images.

The network architecture is shown in Table 7. According to the formula in Section 2, the number of trainable parameters in the RotDCF Net is about  $(\frac{1}{2})^2 \cdot \frac{K}{L^2} \cdot K_{\alpha} = \frac{1}{4}$  of that of the CNN.