Ideal polyhedral surfaces in Fuchsian manifolds

Roman Prosanov *

Abstract

Let $S_{g,n}$ be a surface of genus g > 1 with n > 0 punctures equipped with a complete hyperbolic cusp metric. Then it can be uniquely realized as the boundary metric of an ideal Fuchsian polyhedron. In the present paper we give a new variational proof of this result. We also give an alternative proof of the existence and uniqueness of a hyperbolic polyhedral metric with prescribed curvature in a given conformal class.

1 Introduction

1.1 Theorems of Alexandrov and Rivin

Consider a convex polytope $P \subset \mathbb{R}^3$. Its boundary is homeomorphic to S^2 and carries the intrinsic metric induced from the Euclidean metric on \mathbb{R}^3 . What are the properties of this metric?

A metric on S^2 is called *polyhedral Euclidean* if it is locally isometric to the Euclidean metric on \mathbb{R}^2 except finitely many points, which have neighborhoods isometric to an open subset of a cone (an exceptional point is mapped to the apex of this cone). If the conical angle of every exceptional point is less than 2π , then this metric is called *convex*. It is clear that the induced metric on the boundary of a convex polytope is convex polyhedral Euclidean. One can ask a natural question: is this description complete, in the sense that every convex polyhedral Euclidean metric can be realized as the induced metric of a polytope? This question was answered positively by Alexandrov in 1942, see [2], [3]:

^{*}Supported by SNF grant 200021_169391 "Discrete curvature and rigidity".

Theorem 1.1. For every convex polyhedral Euclidean metric d on S^2 there is a convex polytope $P \subset \mathbb{R}^3$ such that (S^2, d) is isometric to the boundary of P. Moreover, such P is unique up to an isometry of \mathbb{R}^3 .

Note that P can degenerate to a polygon. In this case P is doubly covered by the sphere.

The uniqueness part follows from the modified version of Cauchy's global rigidity of convex polytopes. The original proof by Alexandrov of the existence part is not constructive. It is based on some topological properties of the map from the space of convex polytopes to the space of convex polyhedral Euclidean metrics. Another proof was done by Volkov in [29], a student of Alexandrov, by considering a discrete version of the total scalar curvature.

A new proof of Theorem 1.1 was proposed by Bobenko and Izmestiev in [4]. For a fixed metric they considered a space of polytopes with conical singularities in the interior realizing this metric at the boundary. In order to remove singularities they constructed a functional over this space and investigated its behavior. Such a proof can be turned into a practical algorithm of finding a polytopal realization of a given metric. It was implemented by Stefan Sechelmann. One should note that this algorithm is approximate as it uses numerical methods of solving variational problems, but it works sufficiently well for practical needs.

We turn our attention to hyperbolic metrics on surfaces. By $S_{g,n}$ we mean the surface S_g of genus g with n marked points. Let d be a complete hyperbolic metric of a finite volume with n cusps at the marked points (in what follows we will call it a *cusp metric*). In [20] Rivin proved a version of Theorem 1.1 for cusp metrics on the 2-sphere:

Theorem 1.2. For every cusp metric d on $S_{0,n}$ there exists a convex ideal polyhedron $P \subset \mathbb{H}^3$ such that $(S_{0,n}, d)$ is isometric to the boundary of P. Moreover, such P is unique up to an isometry of \mathbb{H}^3 .

Rivin gave a proof in the spirit of Alexandrov's original proof. Very recently, in [27] Springborn gave a variational proof of Theorem 1.2.

1.2 Ideal Fuchsian polyhedra and Alexandrov-type results

It is of interest to generalize these results to surfaces of higher genus. We restrict ourselves to the case g > 1 and to cusp metrics. Define $G := \pi_1(S_g)$.

Let $\rho: G \to \operatorname{Iso}^+(\mathbb{H}^3)$ be a Fuchsian representation: an injective homomorphism such that its image is discrete and there is a geodesic plane invariant under $\rho(G)$. Then $F := \mathbb{H}^3/\rho(G)$ is a complete hyperbolic manifold homeomorphic to $S_g \times \mathbb{R}$. The image of the invariant plane is the so-called convex core of F and is homeomorphic to S_g . The manifold F is symmetric with respect to its convex core. The boundary at infinity of F consists of two connected components.

A subset of F is called *convex* if it contains every geodesic between any two its points. It is possible to consider convex hulls with respect to this definition. An *ideal Fuchsian polyhedron* P is the closure of the convex hull of a finite point set in a connected component of $\partial_{\infty}F$. It has two boundary components: one is the convex core and the second is isometric to $(S_{g,n}, d)$ for a cusp metric d. We will always refer to the first component as to the *lower boundary* of P and to the second as to the *upper boundary*. The following result can be considered as a generalization of the Alexandrov theorem to surfaces of higher genus with cusp metrics:

Theorem 1.3. For every cusp metric d on $S_{g,n}$, g > 1, n > 0, there exists a Fuchsian manifold F and an ideal Fuchsian polyhedron $P \subset F$ such that $(S_{g,n}, d)$ is isometric to the upper boundary of P. Moreover, F and P are unique up to isometry.

This theorem was first proved by Schlenker in his unpublished manuscript [23]. Another proof was given by Fillastre in [10]. Both these proofs were non-constructive following the original approach of Alexandrov. One of the purposes of the present paper is to give a variational proof of Theorem 1.3 by turning it to a finite dimensional convex optimization problem in the spirit of papers [4], [11] and [27]. In contrast with the previous proofs, it can be transformed to a numerical algorithm of finding the realization of a given cusp metric as a Fuchsian polyhedron.

Several authors studied Alexandrov-type questions for hyperbolic surfaces of genus g > 1 in more general sense. They are collected in the following result of Fillastre [10]. Let $S_{g,n,m}$ be S_g with n marked points and m disjoint closed discs removed. Consider a complete hyperbolic metric d on $S_{g,n,m}$ with cusps and conical singularities at marked points and complete ends of infinite area at removed disks, i.e. boundary components at infinity. One can see an example in the projective model as the intersection of $\overline{\mathbb{H}}^3$ with a cone having the apex outside of $\overline{\mathbb{H}}^3$ (hyperideal point). Then $(S_{g,n,m}, d)$ can be uniquely realized as the induced metric at the upper boundary of a generalized Fuchsian polyhedron (with ideal, hyperideal and conical vertices). It would be interesting to extend the variational technique to this generalization. This requires a substantial additional work.

The case of general metrics and g = 0 was proved by Schlenker in [22]. The case of g > 1 with only conical singularities was first proved in an earlier paper of Fillastre [9] and with only cusps and infinite ends in the paper [24] by Schlenker. The torus case with only conical singularities was the subject of the paper [11] by Fillastre and Izmestiev. The last paper also followed the scheme of variational proof. All other mentioned works were done in the framework of the original Alexandrov approach. Recently another realization result of metrics on surfaces with conical singularities in a Lorentzian space was obtained by Brunswic in [6]. Although, he worked in a different setting, his methods were close to ours: he also used the discrete Hilbert–Einstein functional and Epstein–Penner decompositions.

1.3 Discrete conformality

There is a connection between convex realizations of polyhedral metrics and discrete uniformization problems (see [5] for a detailed exposition).

Denote the set of marked points of $S_{g,n}$ by \mathcal{B} . Similarly to Euclidean case, we say that a metric d on $S_{g,n}$ is hyperbolic polyhedral if it is locally hyperbolic except points of \mathcal{B} where d can be locally isometric to a hyperbolic cone. Thus, the set of conical singularities is a subset of \mathcal{B} . For $B_i \in \mathcal{B}$ we define the *curvature* $\kappa_d(B_i)$ to be 2π minus the cone angle of B_i . Note that if T is a geodesic trianglulation of $(S_{g,n}, d)$ with vertices at \mathcal{B} , then d is determined by the side lengths of T.

We say that T is *Delaunay* if when we develop any two adjacent triangles to \mathbb{H}^2 , the circumbscribed disc of one triangle does not contain the fourth vertex in the interior. We call two polyhedral hyperbolic metrics d'and d'' discretely conformally equivalent if there exists a sequence of pairs $\{(d_t, T_t)\}_{t=1}^m$, where d_t is a polyhedral hyperbolic metric on $S_{g,n}$, T_t is a Delaunay triangulation of $(S_{g,n}, d_t)$, $d_1 = d'$, $d_m = d''$ and for every t either

(i) $d_t = d_{t+1}$ in the sense that $(S_{g,n}, d_t)$ is isometric to $(S_{g,n}, d_{t+1})$ by an isometry isotopic to identity with respect to \mathcal{B} , or

(ii) $T_t = T_{t+1}$ and there exists a function $u : \mathcal{B} \to \mathbb{R}$ such that for every

edge e of T_t with vertices B_i and B_j we have

$$\sinh\left(\frac{\operatorname{len}_{d_t}(e)}{2}\right) = \exp(u(B_i) + u(B_j)) \sinh\left(\frac{\operatorname{len}_{d_{t+1}}(e)}{2}\right),$$

where $len_{d_t}(e)$ is the length of e in d_t . The following theorem is proved in [13]:

Theorem 1.4. Let d be a polyhedral hyperbolic metric on $S_{g,n}$ and κ' : $\mathcal{B} \to (-\infty; 2\pi)$ be a function satisfying

$$\sum_{B_i \in \mathcal{B}} \kappa'(B_i) > 2\pi (2 - 2g).$$
(1)

Then there exists a unique metric d' discretely conformally equivalent to d such that $\kappa_{d'}(B_i) = \kappa'(B_i)$ for all $B_i \in \mathcal{B}$.

The condition (1) is necessary by the discrete Gauss-Bonnet theorem:

$$\sum_{B_i \in \mathcal{B}} \kappa'(B_i) = 2\pi(2 - 2g) + \operatorname{area}(S_{g,n}, d').$$

Corollary 1.5. Every polyhedral hyperbolic metric on $S_{g,n}$ is discretely conformally equivalent to a unique hyperbolic metric.

The existence of d' is proved in [13] in indirect way close to the Alexandrov method. After that it is noted that d' can be found as the critical point of an appropriate strictly convex functional, although the authors do not provide an explicit formula of it. The authors of [13] also observe that Corollary 1.5 (discrete uniformization) in fact is equivalent to Theorem 1.3. In Section 3 we reformulate Theorem 1.4 in terms of Fuchsian polyhedra with singularities. We establish the existence and uniqueness in a different way using explicit variational approach combined with geometric observations.

1.4 Related work and perspectives

In [15] Leibon gave a characterization of convex ideal Fuchsian polyhedra in terms of their exterior dihedral angles. More precisely, consider $S_{g,n}$ and a triangulation T with vertices at marked points. Assign a real number θ_e to each edge e of T. We call the assignment *Delaunay* if all $\theta_e \in (0; \pi)$. We call it *non-singular* if the sum of θ_e around a vertex is equal to 2π . Finally, we call it *feasible* if for every subset X of triangles of T we have $\sum_{e \in X} (\pi - \theta_e) > \pi |X|$. Then the main result of [15] can be reformulated as follows: **Theorem 1.6.** There exists an ideal Fuchsian polyhedron with the face triangulation T and exterior dihedral angles of the upper edges equal to θ_e if and only if the assignment θ_e is Delaunay, non-singular and feasible.

This is similar to the characterization of the dihedral angles of convex ideal polyhedra in the hyperbolic 3-space given by Rivin in [21]. However, the methods of [15] are different from [21] (although they develop the ideas of another paper of Rivin [19]). For an assignment θ_e Leibon defines a conformal class of angle structures on a pair $(S_{g,n}, T)$, which can be parametrized as an open bounded convex polytope in a Euclidean space. He explores the volume functional on this space, which turns out to be strictly concave. Then Leibon shows that critical points of this functional correspond to ideal Fuchsian polyhedra and that under his conditions it attains the maximum in the interior.

Our approach to Theorem 1.3 can be informally considered as a dual to the mentioned one. Instead of angle structures we consider the space of ideal Fuchsian polyhedra with conical singularities in the interior. In order to remove the singularities we use the so-called *discrete Hilbert-Einstein functional*. There are numerous differences between these two frameworks. For instance, Leibon considers a fixed boundary combinatorics of a polyhedron, but in our case it is allowed to change. There is a hope that it will be possible to use one of these methods in order to provide a new proof of the hyperbolization of 3-manifolds relying on finite dimensional variational methods only. We refer the reader to the article [12] considering angle structures in this context and to the survey [14] discussing perspective applications of the discrete Hilbert-Einstein functional to various geometrization and rigidity problems.

It may be of interest to investigate the following generalization of Theorem 1.3. Define a double ideal Fuchsian polyhedron P as the convex hull of n > 0 ideal points in one component of $\partial_{\infty}F$ and m > 0 ideal point in the other one. The boundary of P consists of two components isometric to $(S_{g,n}, d_1)$ and $(S_{g,m}, d_2)$ for two cusp metrics d_1 and d_2 . One can ask if for any two cusp metrics metrics there is a double ideal Fuchsian polyhedron realizing both metrics at its boundary? The answer to this naive question is no. A double ideal Fuchsian polyhedron can be cut into two ideal Fuchsian polyhedra, which have the same metric at their lower boundary. But Theorem 1.3 implies that $(S_{g,n}, d)$ uniquely determines it. Take two cusp metrics such that the corresponding metrics on the lower boundaries are not isometric, then these cusp metrics can not be simultaneously realized by a double ideal Fuchsian polyhedron (and clearly Theorem 1.3 implies that otherwise they can). However, we may consider polyhedra in so-called *quasifuchsian manifolds*.

A representation ρ of $G := \pi_1(S_g)$ in $\operatorname{Iso}^+(\mathbb{H}^3)$ is called quasifuchsian if it is discrete, faithful and the limit set at the boundary at infinity is a Jordan curve. A hyperbolic manifold F is quasifuchsian if it is isometric to $\mathbb{H}^3/\rho(G)$. As in the Fuchsian case, F is homeomorphic to $S_g \times \mathbb{R}$ and has the well-defined boundary at infinity. The convex core of F is the image of the convex hull of the limit set under the projection of \mathbb{H}^3 onto F. It is 3-dimensional if F is not Fuchsian. An *ideal quasifuchsian polyhedron* is the convex hull of n > 0 ideal points in one component of $\partial_{\infty}F$ and m > 0ideal point in the other one (as the convex core is 3-dimensional, the case of vertices belonging to only one boundary component has no significance in contrast to the Fuchsian case).

To state an analog of the uniqueness part of Theorem 1.3 we need a way to connect Teichmüller spaces for surfaces with different number of punctures. A marked cusp metric is a cusp metric on $S_{g,n}$ together with a marking monomorphism $\pi_1(S_g) \hookrightarrow \pi_1(S_{g,n})$. A quasifuchsian manifold F has a canonical identification $\pi_1(F) \simeq \pi_1(S_g)$. For every quasifuchsian polyhedron P it induces monomorphisms ι_+ and ι_- of $\pi_1(S_g)$ to the fundamental groups of the upper and lower boundary components of P respectively.

Conjecture 1.7. Let d_1 and d_2 be two marked cusp metrics on $S_{g,n}$ and $S_{g,m}$ respectively, n, m > 0. Then there is a unique ideal quasifuchsian polyhedron P such that one component of its boundary is isometric to $(S_{g,n}, d_1)$, the other one is isometric to $(S_{g,m}, d_2)$ and the compositions of marking monomorphisms with the maps induced by these isometries coincide with ι_+ and ι_- .

A similar problem for metrics with conical singularities without uniqueness part was done in the PhD thesis of Slutskiy [25] by the method of smooth approximation. Later he extended this result to the more general case of metrics of curvature $K \ge -1$ in Alexandrov sense [26].

It is interesting to adapt our proof of Theorem 1.3 to this conjecture. As a next step, manifolds with more complicated topology can be considered. It is a perspective direction of further research.

1.5 Overview of the paper

In Section 2 we overview some hyperbolic geometry that will be used in the rest. In Section 3 we define our main objects, which are called *convex prismatic complexes*. These are ideal Fuchsian polyhedra with conical singularities around inner edges incident to cusps and orthogonal to the lower boundary. We formulate the characterization of convex prismatic complexes in terms of their conical angles. This appears to be equivalent to Theorem 1.4. The proof of equivalence is postponed to Subsection 4.3.

The rest can be divided into four major parts. First, we show that convex prismatic complexes can be parametrized by the "lengths" of inner edges. This is done in Subsection 4.1. Then we prove that in fact any lengths define a complex. To this purpose we investigate a connection with Epstein-Penner decompositions of decorated cusp surfaces in Subsection 4.2. In Subsection 5.1 we introduce the *discrete Hilbert-Einstein functional* and explain how its (unique) critical point gives a convex prismatic complex with prescribed conical angles. Subsection 5.2 is devoted to a proof of the existence of the critical point. To this purpose we study the behavior of the functional "near infinity" by geometric means.

Acknowledgments. The author would like to thank Ivan Izmestiev for numerous useful discussions and his constant attention to this work and to the referee for plenty of valuable suggestions.

2 Hyperbolic geometry

2.1 Hyperboloid model of hyperbolic space

In this section we fix some notation and mention results from basic hyperbolic geometry that will be used below.

Let $\mathbb{R}^{1,3}$ be the 4-dimensional real vector space equipped with the scalar product

$$\langle \overline{x}, \overline{y} \rangle := -x_1 y_1 + x_2 y_2 + x_3 y_3 + x_4 y_4.$$

By letters with lines above \overline{x} we denote points of $\mathbb{R}^{1,3}$. Identify

$$\mathbb{H}^3 = \{ \overline{x} \in \mathbb{R}^{1,3} : \langle \overline{x}, \overline{x} \rangle = -1; x_1 > 0 \}.$$

By $\overline{\mathbb{H}}^3$ we denote the union of \mathbb{H}^3 with its boundary at infinity. We identify $\mathbb{R}^{1,2}$ with the plane $\{\overline{x} : x_4 = 0\}$ and \mathbb{H}^2 with $\mathbb{H}^3 \cap \mathbb{R}^{1,2}$.

Define the three-dimensional de Sitter space

$$\mathrm{d}\mathbb{S}^3 = \{ \overline{x} \in \mathbb{R}^{1,3} : \langle \overline{x}, \overline{x} \rangle = 1 \}$$

and a half of the cone of light-like vectors

$$\mathbb{L} = \{ \overline{x} \in \mathbb{R}^{1,3} : \langle \overline{x}, \overline{x} \rangle = 0; x_1 > 0 \}.$$

There is a natural correspondence between ideal points of $\overline{\mathbb{H}}^3$ and generatrices of \mathbb{L} . An horosphere is the intersection of \mathbb{H}^3 and an affine plane L with light-like normal vector. Then define its polar dual $\overline{l} \in \mathbb{L}$ by the equation

$$\langle \overline{l}, \overline{x} \rangle = -1$$

for all $x \in L$. Slightly abusing the notation, we will use the same letter both for an horosphere and for the defining plane.

A hyperbolic plane M in \mathbb{H}^3 is the intersection of \mathbb{H}^3 with a linear twodimensional time-like subspace of $\mathbb{R}^{1,3}$ with a space-like unit normal vector \overline{m} . Again, in our notation we will not distinguish these planes in $\mathbb{R}^{1,3}$ from the corresponding planes in \mathbb{H}^3 . (The same also holds for hyperbolic lines in \mathbb{H}^2 .) However, for points we do distinguish: if $A \in \mathbb{H}^3$, then its defining vector in the hyperboloid model is denoted by \overline{x}_A .

We will need the following interpretation of scalar products between vectors of $\mathbb{R}^{1,3}$ in terms of distances in \mathbb{H}^3 (see [18] or [28]):

Lemma 2.1. 1. If $\overline{x}_A \in \mathbb{H}^3$ and $\overline{l} \in \mathbb{L}$, then

$$\langle \overline{x}_A, \overline{l} \rangle = -e^{\operatorname{dist}(A,L)}$$

where the distance is signed: it is positive if \overline{x}_A is outside of the horoball bounded by L and negative otherwise.

2. If $\overline{m} \in d\mathbb{S}^3$ and $\overline{l} \in \mathbb{L}$, then

$$\langle \overline{m}, \overline{l} \rangle = \pm e^{\operatorname{dist}(M,L)}$$

where the distance between a plane and a horosphere is the length of the common perpendicular taken with the minus sign if the plane intersects the horosphere. The sign of the right hand side depends on at which halfspace with respect to M the center of L lies.

3. If $\overline{l}_1 \in \mathbb{L}$ and $\overline{l}_2 \in \mathbb{L}$, then

$$\langle \bar{l}_1, \bar{l}_2 \rangle = -2e^{\operatorname{dist}(L_1, L_2)}$$

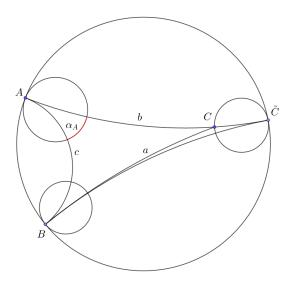


Figure 1: To the proof of Lemma 2.3.

where the distance between two horospheres is the length of the common perpendicular taken with the minus sign if these horospheres intersect.

From now on we assume that ideal points under our consideration are always equipped with (fixed) horospheres. Under this agreement, we use the word *distance* between two points even in the cases when one of them or both are ideal. In the latter case, by the distance we mean the signed distance between the corresponding horospheres: we write it with the minus sign if the horospheres intersect. In the former case, the distance means the signed distance from the non-ideal point to the horosphere at the ideal point. Similarly, we speak about the *length* of a segment even if one or two of its endpoints are ideal.

Lemma 2.2. Let ABC be an ideal hyperbolic triangle with side lengths a, b and c respectively and α_A be the length of the part of the horosphere at A inside the triangle. Then

$$\alpha_A^2 = e^{a-b-c}.$$

A proof can be found in [17], Proposition 2.8. For the differential formulas in Section 5 we will need a semi-ideal version of this lemma:

Lemma 2.3. Let ABC be a hyperbolic triangle with ideal vertices A and B, non-ideal vertex C, side lengths a, b and c respectively and α_A be the length of the part of the horosphere at A inside the triangle. Then

$$\alpha_A^2 = e^{a-b-c} - e^{-2b}.$$

Proof. Consider the hyperboloid model. Let \tilde{C} be the intersection of the ray AC with boundary at infinity and put the horocycle at \tilde{C} passing through C (see Figure 1). Denote the side lengths of this new ideal decorated triangle by $\tilde{a}, \tilde{b} = b$ and $\tilde{c} = c$. From Lemma 2.2 it follows that $\alpha_A^2 = e^{\tilde{a} - \tilde{b} - \tilde{c}} = e^{\tilde{a} - b - c}$. Hence, we need to calculate \tilde{a} .

We have

$$l_{\tilde{C}} = \lambda \overline{x}_{C} + \mu l_{A},$$
$$\langle \overline{l}_{\tilde{C}}.\overline{l}_{A} \rangle = -\lambda e^{b} = -2e^{b}.$$

Hence, we obtain that $\lambda = 2$. Now calculate

$$\langle \bar{l}_{\tilde{C}}.\bar{x}_C \rangle = -1 = -\lambda - \mu e^b.$$

We obtain $\mu = -e^{-b}$. We need only to evaluate

$$\langle \bar{l}_{\tilde{C}}.\bar{l}_B \rangle = -2e^{\tilde{a}} = -2e^a + 2e^{c-b}$$

We get $e^{\tilde{a}} = e^{a} - e^{c-b}$. Finally, $\alpha_{A}^{2} = e^{a-b-c} - e^{-2b}$.

2.2 Epstein–Penner decompositions

We recall the concept of Epstein-Penner ideal polygonal decomposition of a decorated cusped hyperbolic surface (see [8], [17], [16]).

Let $(S_{g,n}, d)$ be a hyperbolic cusp surface. Fix a decoration, i.e. an horocycle at every cusp. Then the space of all decorations can be identified with \mathbb{R}^n . A point $\mathbf{r} \in \mathbb{R}^n$ corresponds to the choice of horocycles at the distances r_1, \ldots, r_n from the fixed ones.

Consider the hyperboloid model of \mathbb{H}^2 . Represent $(S_{g,n}, d)$ as \mathbb{H}^2/Γ where $\mathbb{H}^2 \subset \mathbb{R}^{1,2}$ and Γ is a discrete subgroup of $\mathrm{Iso}^+(\mathbb{H}^2)$ isomorphic to $\pi_1(S_g)$. Take the decoration defined by $\mathbf{r} \in \mathbb{R}^n$. By L_i^1, L_i^2, \ldots denote horocycles in the orbit of the horocycle at *i*-th cusp under the action of Γ . By \mathcal{L} denote the union of their polar vectors \overline{l}_i^k .

Let C be the convex hull of the set $\{\bar{l}_i^j\}$ in $\mathbb{R}^{1,2}$. Its boundary ∂C is divided into two parts $\partial_l C \sqcup \partial_t C$ consisting of light-like points and time-like points. Below we describe well-known properties of this construction. For proofs we refer to [16], Chapter 5.1.7, [8] and [17].

Lemma 2.4. • The convex hull C is 3-dimensional.

- The set $\partial_l C = C \cap \mathbb{L}$ is the set of points $\alpha \overline{l}_i^k$ for $\alpha \ge 1$.
- Every time-like ray intersects $\partial_t C$ exactly once.
- The boundary ∂_tC is decomposed into countably many Euclidean polygons. The supporting plane containing each polygon is space-like. This decomposition is Γ-invariant and projects to a decomposition of S_{g,n} into finitely many ideal polygons.

Definition 2.5. This decomposition is called the Epstein-Penner decomposition of $(S_{q,n}, d)$ with the decoration \mathbf{r} .

Definition 2.6. An Epstein–Penner triangulation of $(S_{g,n}, d)$ is a geodesic triangulation with vertices at cusps that refines the Epstein–Penner decomposition for some decoration \mathbf{r} .

2.3 Trapezoids and prisms

Definition 2.7. A trapezoid is the convex hull of a segment $A_1A_2 \subset \overline{\mathbb{H}}^2$ and its orthogonal projection to a line such that the segment A_1A_2 does not intersect this line. It is called ultraparallel if the line A_1A_2 is ultraparallel to the second line. It is called semi-ideal if both A_1 and A_2 are ideal. If some vertices are ideal, then they are equipped with canonical horocycles.

By B_i denote the image of A_i under the projection, i = 1, 2. We refer to A_1A_2 as to the *upper edge*, to B_1B_2 as to the *lower edge* and to A_iB_i as to the *lateral edges*. The vertices A_i sometimes are also called *upper* and B_i are called *lower*. We denote by l_{12} the length of A_1A_2 , by a_{12} the length of B_1B_2 , by r_i the length of the edge A_iB_i , by α_{12} and α_{21} the angles at vertices A_1 and A_2 (or the lengths of horocycles if the vertices are ideal) and by ρ_{12} the distance from the line A_1A_2 to the line B_1B_2 in the case of ultraparallel trapezoid.

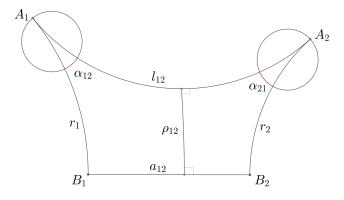


Figure 2: A semi-ideal ultraparallel trapezoid. Ideal vertices are equipped with horocycles.

Definition 2.8. A prism is the convex hull of a triangle $A_1A_2A_3 \subset \overline{\mathbb{H}}^3$ and its orthogonal projection to a plane such that the triangle $A_1A_2A_3$ does not intersect this plane. It is called ultraparallel if the plane $A_1A_2A_3$ is ultraparallel to the second plane. It is called semi-ideal if all A_1 , A_2 and A_3 are ideal. If some vertices are ideal, then they are equipped with canonical horospheres.

Similarly to trapezoids, by B_i we denote the image of A_i under the projection, i = 1, 2, 3, and we distinguish edges and faces of a prism into *upper*, *lower* and *lateral*. The lateral faces of a prism are trapezoids. The dihedral angles of edges $B_i B_j$ are equal $\pi/2$. The dihedral angles of edges $A_1 A_2$, $A_2 A_3$ and $A_3 A_1$ are denoted by ϕ_3 , ϕ_1 and ϕ_2 respectively. The dihedral angle of an edge $A_i B_i$ is denoted by ω_i .

In Section 3 we will use semi-ideal prisms to construct our main objects: *convex prismatic complexes*. In most cases we need only semi-ideal ultraparallel prisms and trapezoids. The only place, where not ultraparallel prisms appear, is Lemma 3.6 where we prove that actually convex prismatic complexes consist only from ultraparallel ones. The only place, where not semi-ideal prisms are used, is the proof of Lemma 4.1. In order to prove this lemma, we need to show that ultraparallel prisms (not necessarily semi-ideal) are uniquely determined by the lengths of lateral and upper edges.

Lemma 2.9. Let $A_1A_2B_2B_1$ be an ultraparallel trapezoid with $A_1, A_2 \in \mathbb{H}^2$

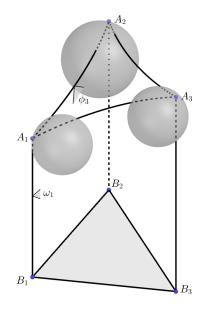


Figure 3: A semi-ideal prism. Ideal vertices are equipped with horospheres.

and $\alpha_{21} = \pi/2$. Then $\sinh(r_1) = \sinh(r_2)\cosh(l_{12}),$ $\tanh(a_{12}) = \frac{\tanh(l_{12})}{\cosh(r_2)}.$

The proof can be found in [7], Theorem 2.3.1, Formulas (v) and (iv). We need to prove its analogue with one ideal vertex. It will be used further in this subsection to obtain some formulas necessary for Sections 4 and 5.

Lemma 2.10. Let $A_1A_2B_2B_1$ be an ultraparallel trapezoid with $A_1 \in \partial_{\infty}\mathbb{H}^2$, $A_2 \in \mathbb{H}^2$ and $\alpha_{21} = \pi/2$. Then

$$e^{r_1} = \sinh(r_2)e^{l_{12}},$$

 $\tanh(a_{12}) = \frac{1}{\cosh(r_2)}.$

Proof. Consider the point $A \in A_1B_1$ inside the horodisk at A_1 . Let l be the length AA_2 and r be the length AB_1 . Then from Lemma 2.9 we have

$$\sinh(r_2) = \frac{\sinh(r)}{\cosh(l)}.$$

Now let r' be the modulo of the length AA_1 , hence $r = r_1 + r'$. Extend (if necessarily) AA_2 to the intersection point A' with the horocycle at A_1 , let l' be the modulo of the length AA', l'' be the length A_1A' taken with the minus sign if A_1 is inside the horodisk, then l = l'' + l'. Move the point A to A_1 and consider the limit of the expression:

$$\sinh(r_2) = \lim_{A \to A_1} \frac{\sinh(r_1)\cosh(r') + \cosh(r_1)\sinh(r')}{\cosh(l')\cosh(l'') + \sinh(l')\sinh(l'')} = \\ = \lim_{A \to A_1} \frac{(\sinh(r_1) + \cosh(r_1))e^{r'}}{(\cosh(l'') + \sinh(l''))e^{l'}} = e^{r_1 - l_{12}}.$$

This is because r' - l' tends to zero and l'' tends to l_{12} .

The second formula is obtained similarly.

The first two corollaries will be used in Section 3 to justify the definition of a prismatic complex and in the proof of Lemma 4.1:

Corollary 2.11. In an ultraparallel trapezoid $A_1A_2B_1B_2$ the length of the lower edge is uniquely determined by the lengths of the upper edge and the lateral edges.

Proof. Consider $A \in A_1A_2$ that is the closest point to the line B_1B_2 . Let B be its orthogonal projection to B_1B_2 . Apply Lemma 2.9 or Lemma 2.10 to the trapezoids AA_1B_1B and AA_2B_2B .

Corollary 2.12. An ultraparallel trapezoid or an ultraparallel prism is determined up to isometry (mapping canonical horocycles/horospheres, if any, to canonical horocycles/horospheres) by the lengths of the upper edges and the lateral edges.

Next one is crucial for Subsection 5.2:

Corollary 2.13. For a semi-ideal ultraparallel trapezoid we have

$$\cosh(a_{12}) = 1 + \frac{2}{\sinh^2(\rho_{12})}$$

Proof. Let $A \in A_1A_2$ be the closest point to the line B_1B_2 and B its projection to this line. Apply the second formula of Lemma 2.10 to the trapezoid AA_1B_1B and get $\tanh(a_{12}/2) = \frac{1}{\cosh(\rho_{12})}$. Then use the formula

$$\cosh(a_{12}) = \frac{1 + \tanh^2(a_{12}/2)}{1 - \tanh^2(a_{12}/2)}$$

and obtain the desired.

Using the first formula of Lemma 2.10 and Corollary 2.13 it is straightforward to derive another one, which is necessary for the proof of Lemma 4.18:

Corollary 2.14. For a semi-ideal ultraparallel trapezoid we have

 $\cosh(a_{12}) = 1 + 2e^{l_{12} - r_1 - r_2}.$

From this and Lemma 2.3 we also deduce the key fact used in Section 5: Corollary 2.15. For a semi-ideal ultraparallel trapezoid we have

$$\alpha_{12}^2 = e^{r_2 - r_1 - l_{12}} + e^{-2r_1}.$$

3 Prismatic complexes

Let $(S_{g,n}, d)$ be a hyperbolic cusp-surface with *n* cusps and *T* be an ideal geodesic triangulation of $S_{g,n}$ with vertices at cusps. By E(T) and F(T) denote its sets of edges and faces respectively. The set of cusps is denoted by $\mathcal{A} = \{A_1, \ldots, A_n\}$. We fix an horodisk at each A_i and until the end of paper we will refer to it as to the *canonical horodisk* at A_i and to its boundary as to the *canonical horocycle*.

We consider triangulations in a general sense: there may be loops and multiple edges. It is also possible that some triangles have two edges glued together. But without loss of generality, when we consider a particular triangle (or a pair of distinct adjacent triangles), we denote it as $A_iA_jA_h$ (or $A_iA_jA_h$ and $A_jA_hA_g$ respectively).

Suppose that a real weight r_i is assigned to every cusp A_i . Denote the weight vector by $\mathbf{r} \in \mathbb{R}^n$.

Definition 3.1. A pair (T, \mathbf{r}) is called admissible if for every decorated ideal triangle $A_iA_jA_h \in F(T)$ there exists a semi-ideal prism with the lengths of lateral edges A_iB_i , A_jB_j , A_hB_h equal to r_i , r_j and r_h .

Let (T, \mathbf{r}) be an admissible pair. For each ideal triangle $A_i A_j A_h \in F(T)$ consider a prism from the last definition. By Corollary 2.12 it is unique up to isometry. Canonical horocycles coming from $(S_{g,n}, d)$ determine canonical horospheres at each ideal vertex of the prism.

Definition 3.2. A prismatic complex $K(T, \mathbf{r})$ is a metric space obtained by glying all these prisms via isometries of lateral faces. We choose glying isometries in such a way that canonical horospheres at ideal vertices of prisms match together. For the sake of brevity, in what follows we will write just *complex* instead of *prismatic complex*.

If $K(T, \mathbf{r})$ exists, then it is uniquely determined due to Corollary 2.12. The solid angle of a prism at an ideal vertex cuts a Euclidean triangle out of the canonical horosphere at this vertex. In a complex K these triangles around an ideal vertex A_i are glued together to form a Euclidean conical polygon, which we call the *canonical horosection* at A_i in K.

Every complex is a complete hyperbolic cone manifold with polyhedral boundary. The boundary consists of two components. The union of upper faces forms the upper boundary coming with a natural isometry to $(S_{a,n}, d)$. This isometry is an important part of the data of K. Formally, a complex is not only a metric space, but a pair: metric space plus an isometry of its upper boundary to $(S_{q,n}, d)$. For convenience, in what follows we will just write $(S_{g,n}, d)$ for the upper boundary of K. The union of lower faces forms the *lower boundary*, which is isometric to $(S_{g,n}, d')$ for a polyhedral hyperbolic metric d' with conical singularities at points B_i . We consider T as a geodesic triangulation of both components. The dihedral angle ϕ_e of an edge $e \in E(T)$ is the sum of dihedral angles in both prisms containing e and $\theta_e = \pi - \phi_e$ is its exterior dihedral angle. (We use tilde in our notation to highlight when we measure angles not in particular prism, but in the whole complex.) The total conical angle $\tilde{\omega}_i$ of an inner edge $A_i B_i$ is the sum of the corresponding dihedral angles of all prisms containing $A_i B_i$ and $\tilde{\kappa}_i = 2\pi - \tilde{\omega}_i$ is the curvature of $A_i B_i$. The conical angle of the point B_i in the lower boundary is also equal to $\tilde{\omega}_i$.

Definition 3.3. A complex K is called convex if for every upper edge its dihedral angle is at most π . If $K = K(T, \mathbf{r})$, then the pair (T, \mathbf{r}) is also called convex.

Our main aim is to give a variational proof of the following result:

Theorem 3.4. For every cusp metric d on $S_{g,n}$, g > 1, n > 0 with the set of cusps \mathcal{A} and a function $\kappa' : \mathcal{A} \to (-\infty; 2\pi)$ satisfying

$$\sum_{A_i \in \mathcal{A}} \kappa'(A_i) > 2\pi(2 - 2g)$$

there exists a unique up to isometry convex complex with the upper boundary isometric to $(S_{g,n}, d)$ and the curvature $\tilde{\kappa}_i$ of each edge $A_i B_i$ equal to $\kappa'(A_i)$.

Proposition 3.5. Theorem 3.4 implies Theorem 1.3.

Proof. By Theorem 3.4, there exists a complex K with all curvatures $\tilde{\kappa}_i = 0$. We need to show that it is isometric to a Fuchsian polyhedron in a Fuchsian manifold. By Corollary 3.5.3 in [16], there exists a unique up to isometry complete hyperbolic 3-manifold F without boundary containing K with $\pi_1(F) = \pi_1(K) = \pi_1(S_g) = G$. By Proposition 3.1.3 in [16], there exists a discrete and faithful representation of $\rho : G \to \text{Iso}^+(\mathbb{H}^3)$ such that $F = \mathbb{H}^3/\rho(G)$. The lower boundary of K is lifted to a totally umbilical ρ -invariant plane in \mathbb{H}^3 . Thus, ρ is a Fuchsian representation. It is straightforward that K in F is equal to the closure of the convex hull of the points A_i .

Conversely, if P is a Fuchsian polyhedron, then it is isometric to a convex complex K with all curvatures $\kappa_i = 0$. Thereby, the uniqueness in Theorem 3.4 implies the uniqueness in Theorem 1.3.

In Subsection 4.3 we will show that Theorem 3.4 is equivalent to Theorem 1.4. In the rest of this section we prove the following lemma:

Lemma 3.6. Let K be a convex complex. Then each prism of K is ultraparallel.

Proof. Embed a prism $A_i A_j A_h B_h B_j B_i \subset K$ in \mathbb{H}^3 . First, we show that the plane $A_i A_j A_h$ (denote in by M_1) can not intersect the plane $B_i B_j B_h$ (denote it by M_2) in \mathbb{H}^3 .

Suppose the contrary. Let these two planes intersect and l be the line of intersection.

The intersection of M_1 with $\partial_{\infty} \mathbb{H}^3$ is a circle. The line l divides it into two arcs. All points A_i , A_j and A_h belong to the same arc and one of them lies between the two others. Assume that this point is A_i . Then we call the edge $A_j A_h$ heavy and two other edges light (see Figure 4).

Let χ be the dihedral angle between M_1 and M_2 . For every $x \in M_1$, we have

$$\sinh \operatorname{dist}(x, M_2) = \sinh \operatorname{dist}(x, l) \sin(\chi),$$

by the law of sines in a right-angled hyperbolic triangle.

It follows that the distances from the light edges to M_2 are both strictly bigger than the distance from the heavy edge. For the dihedral angles of the upper edges we have $\phi_i > \pi/2$ and ϕ_j , $\phi_h < \pi/2$.

Indeed, let $x \in A_j A_h$ be the nearest point from this edge to M_2 , $x' \in M_2$ and $x'' \in l$ be the bases of perpendiculars from x to M_2 and to l. Then

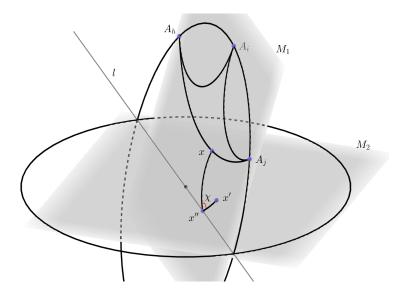


Figure 4: To the proof of Lemma 3.6.

 $\angle xx'x'' = \pi/2$, $\angle x'xx'' < \pi/2$ and $\phi_i = \pi - \angle x'xx'' > \pi/2$. Next, we consider the ideal vertex A_j . Using that the sum of three dihedral angles at one vertex is equal π we obtain

$$\omega_j + \phi_i + \phi_h = \pi.$$

It implies that $\phi_h < \pi/2$. Similarly, $\phi_j < \pi/2$.

Edge A_jA_h can not be glued in T neither with the edge A_iA_j nor with A_iA_h because these edges have bigger distances to the lower face than A_jA_h . Therefore, there is another triangle $A_jA_hA_g \in T$ containing A_jA_h . Embed the corresponding prism $A_jA_hA_gB_gB_hB_j \subset K$ in \mathbb{H}^3 in such a way that it is glued with the former prism over the face $A_jA_hB_hB_j$ via an orientation-reversing isometry. Then $B_g \in M_2$.

The total dihedral angle at A_jA_h is less or equal than π . Hence, the plane $A_jA_hA_g$ also intersects M_2 . Therefore, the light edges and the heavy edge are defined for the new prism in the same way. Moreover, it is clear that in this prism the edge A_jA_h is light. Hence, we see that the distance from the new heavy edge to M_2 is strictly less than the distance from A_jA_h . Now for this edge we choose the next prism containing it and continue this process. The distances from the heavy edges to M_2 are strictly decreasing in the obtained sequence of prisms. But the number of prisms in K is finite. We get a contradiction. It remains to consider the case when the upper face is asymptotically parallel to the lower face. It is clear that the contradiction is just the same. \Box

Remark 3.7. This is equivalent to the following statement in the language of [13] (Theorem 14): if T is a Delaunay triangulation of a hyperbolic polyhedral metric d on $S_{g,n}$, then each triangle has a compact circumcircle (i.e. not horocyclic or hypercyclic).

4 The space of convex complexes

Denote by \mathcal{K} the set of all convex complexes with the upper boundary isometric to $(S_{g,n}, d)$ considered up to marked isometry (an isometry between K_1 and K_2 is called *marked* if it induces an isometry from $(S_{g,n}, d)$ to itself isotopic to identity with respect to \mathcal{A}). In this section we are going to give \mathcal{K} a nice parametrization.

Every $K \in \mathcal{K}$ can be represented as $K(T, \mathbf{r})$. Clearly, if $K' = K(T', \mathbf{r}')$, $K'' = K(T'', \mathbf{r}'')$ and $\mathbf{r}' \neq \mathbf{r}''$, then complexes K' and K'' are not marked isometric. This defines a map, which we denote by $\mathbf{r} : \mathcal{K} \to \mathbb{R}^n$ abusing the notation. In Subsection 4.1 we prove

Lemma 4.1. Let (T', \mathbf{r}) and $K'' = (T'', \mathbf{r})$ be two convex pairs. Then the complexes $K' = K(T', \mathbf{r})$ and $K'' = K(T'', \mathbf{r})$ are marked isometric.

Corollary 4.2. The map $\mathbf{r} : \mathcal{K} \to \mathbb{R}^n$ is injective.

Hence, \mathcal{K} can be identified with a subset of \mathbb{R}^n . In Subsection 4.2 we show that

Lemma 4.3. The image $\mathbf{r}(\mathcal{K}) = \mathbb{R}^n$.

4.1 The proof of Lemma 4.1

First, we introduce some machinery. Recall that the upper boundary of a convex complex $K = K(T, \mathbf{r})$ is identified with $(S_{q,n}, d)$. Define a function

$$\rho_K: S_{g,n} \to \mathbb{R}_{>0}$$

to be the distance from $X \in S_{g,n}$ to the lower boundary of K.

Definition 4.4. The function ρ_K is called the distance function of K.

We need an explicit expression for ρ_K . Let $s : [x^0; x^1] \to S_{g,n}$ be a geodesic segment parametrized by length such that its image is contained in a triangle of T. Consider a trapezoid obtained from the segment s and its projection to the lower boundary. Develop it to \mathbb{H}^2 and extend its upper and lower boundaries to two ultraparallel lines ψ_1 and ψ_2 respectively. The first formula of Lemma 2.9 shows that $\rho_K \circ s$ has the form

$$\operatorname{arcsinh}(b\cosh(x-a))$$
 (2)

for some real number a and positive real number b. Indeed, b is the hyperbolic sine of the distance between ψ_1 and ψ_2 and (x - a) is the distance from a point of ψ_1 to the closest point on ψ_1 to ψ_2 .

Definition 4.5. The function $\rho : \mathbb{R} \to \mathbb{R}$ of the form (2) is called a distancelike function.

We establish some basic properties of distance-like functions that we need for the proof of Lemma 4.1.

Proposition 4.6. Let

$$\rho_1(x) = \operatorname{arcsinh}(b_1 \cosh(x - a_1)),$$

$$\rho_2(x) = \operatorname{arcsinh}(b_2 \cosh(x - a_2))$$

be two distance-like functions such that the pair (a_1, b_1) is distinct from the pair (a_2, b_2) . Then the equation $\rho_1(x) = \rho_2(x)$ has at most one solution.

Proof. Note that if $a_1 \neq a_2$, then the function $\frac{\cosh(x-a_1)}{\cosh(x-a_2)}$ has the derivative $\frac{\sinh(a_2-a_1)}{\cosh^2(x-a_2)}$, which has constant nonzero sign. Therefore, the equation $\rho_1(x) = \rho_2(x)$, which is equivalent to $\frac{b_2}{b_1} = \frac{\cosh(x-a_1)}{\cosh(x-a_2)}$, has at most one solution. If $a_1 = a_2$, but $b_1 \neq b_2$, then for all x, $\rho_1(x) \neq \rho_2(x)$.

Proposition 4.7. Let

$$\rho_1(x) = \operatorname{arcsinh}(b_1 \cosh(x - a_1)),$$
$$\rho_2(x) = \operatorname{arcsinh}(b_2 \cosh(x - a_2))$$

be two distance-like functions such that for $x_0 \in \mathbb{R}$ we have $\rho_1(x_0) = \rho_2(x_0)$ and $\rho'_1(x_0) > \rho'_2(x_0)$. Then $a_2 > a_1$. *Proof.* We have

$$\rho_1'(x_0) = \frac{b_1 \sinh(x_0 - a_1)}{\sqrt{b_1^2 \cosh^2(x_0 - a_1) + 1}} > \frac{b_2 \sinh(x_0 - a_2)}{\sqrt{b_2^2 \cosh^2(x_0 - a_2) + 1}} = \rho_2'(x_0)$$

Using $\rho_1(x_0) = \rho_2(x_0)$ and the fact that b_1 , b_2 are positive we obtain that this is equivalent to

$$\tanh(x_0 - a_1) = \frac{\sinh(x_0 - a_1)}{\cosh(x_0 - a_1)} > \frac{\sinh(x_0 - a_2)}{\cosh(x_0 - a_1)} = \tanh(x_0 - a_2).$$

The function tanh is strictly increasing. This shows the desired statement. $\hfill \Box$

Proposition 4.8. Let ψ_1 and ψ_2 be two distinct geodesic lines in \mathbb{H}^2 meeting at a point $A \in \partial_{\infty} \mathbb{H}^2$ and ultraparallel to a line ψ_0 . Let A be decorated by an horocycle and ψ_1 , ψ_2 be parametrized by the (signed) distance to this horocycle. Denote the distance functions from ψ_1 and ψ_2 to ψ_0 by

$$\rho_1(x) = \operatorname{arcsinh}(b_1 \cosh(x - a_1)),$$
$$\rho_2(x) = \operatorname{arcsinh}(b_2 \cosh(x - a_2))$$

respectively. Then $\rho_1(x) - \rho_2(x)$ has a constant nonzero sign. Besides, if $\rho_1(x) > \rho_2(x)$, then $a_2 > a_1$.

Proof. The first claim is straightforward. For the second claim, let $C_i \in \psi_i$ be the closest point from ψ_i to ψ_0 for i = 1, 2. Recall that b_i is the hyperbolic sine of the distance from ψ_i to ψ_0 and a_i is the distance from C_i to the horocycle. Observe that the sign of $\rho_1(x) - \rho_2(x)$ is the sign of $b_1 - b_2$. Also note that $a_1 = a_2$ if and only if $b_1 = b_2$ (if and only if lines ψ_1 and ψ_2 coincide) and a_i decreases as b_i grows.

Consider $K = K(T, \mathbf{r})$ and a geodesic $s : \mathbb{R} \to S_{g,n}$ joining two cusps (or, possibly, a cusp with itself), distinct from the edges of T and parametrized by (signed) distance to the horocycle decorating one of its endpoints. Let

$$\mathbb{R} = (-\infty; x_0] \cup [x_0; x_1] \cup \ldots \cup [x_k; +\infty)$$

be the subdivision induced by intersections of s with the strictly convex edges of T. For convenience, we set $x_{-1} = -\infty$ and $x_{k+1} = +\infty$. For every

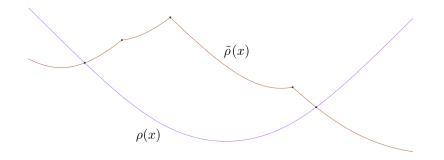


Figure 5: Graphics of distance-like and piecewise distance-like functions.

 $i = 0, \ldots, k + 1$, the restriction of $\rho_K \circ s$ to $(x_{i-1}; x_i)$ has the form (2): arcsinh $(b_i \cosh(x - a_i))$. As our subdivision is induced by intersections with only strictly convex edges of T, each pair (a_i, b_i) is distinct from the pair (a_{i+1}, b_{i+1}) . The intersection points x_0, \ldots, x_k are kink points of $\rho_K \circ s$ in the sense that $\rho_K \circ s$ is not differentiable at these points, but both the left derivative and the right derivative exist. It is clear that convexity of K means that at every kink point x_i the left derivative of $\rho_K \circ s$ is strictly greater than the right derivative. We call a function of this type a piecewise distance-like function.

Proposition 4.9. Let $\rho(x) = \operatorname{arcsinh}(b \cosh(x - a))$ be a distance-like function and $\tilde{\rho}(x)$ be a piecewise distance-like function. By $\rho_i(x)$ we denote the distance-like function, which coincides with $\tilde{\rho}(x)$ on $(x_{i-1}; x_i)$. Assume that for some *i* and for all $x \in \mathbb{R}$ we have $\rho(x) > \rho_i(x)$. Then $\rho(x) > \tilde{\rho}(x)$ for all $x \in \mathbb{R}$.

Proof. If $i \neq 0$, then using Proposition 4.6 for any $x \in [x_{i-2}; x_{i-1})$ we obtain $\rho_i(x) > \rho_{i-1}(x)$. Similarly, if $i \neq k+1$, then for any $x \in (x_i; x_{i+1}], \rho_i(x) > \rho_{i+1}(x)$. By induction, for any $x \notin [x_{i-1}; x_i]$ we get $\rho_i(x) > \tilde{\rho}(x)$. Then for all $x \in \mathbb{R}$ we have $\rho(x) > \tilde{\rho}(x)$.

Now we can prove Lemma 4.1:

Proof. Let A be the intersection point of an edge e' of T' with an edge e'' of T''. The edge e' is a geodesic in $(S_{q,n}, d)$, we parametrize it by the distance

to the horocycle at one of its endpoints and look at the restriction of the distance function $\rho_{K'}$. We denote the resulting distance-like function by ρ . Consider also the piecewise distance-like function $\tilde{\rho}(x)$ obtained from the restriction of the distance function $\rho_{K''}$ to e'. We prove that $\tilde{\rho}(x) \ge \rho(x)$ for every $x \in \mathbb{R}$.

As before, $\mathbb{R} = (-\infty; x_0] \cup [x_0; x_1] \cup \ldots \cup [x_k; +\infty)$ is the decomposition for $\tilde{\rho}$, and ρ_i is a distance-like function, which coincides with $\tilde{\rho}$ on $(x_{i-1}; x_i)$. By Proposition 4.8, the sign of $\rho(x) - \rho_0(x)$ is constant. Suppose that $\rho_0(x) < \rho(x)$. Then, by Proposition 4.8, we have $a < a_0$. By Proposition 4.9, we see that for all $x \in \mathbb{R}$, $\tilde{\rho}(x) < \rho(x)$ and by Proposition 4.7 and induction we get $a_0 < a_1 < \ldots < a_{k+1}$. Therefore, $a < a_{k+1}$. On the other hand, consider the parametrization of e' by distance to the horosphere at another endpoint. Then the new distance functions are $\rho(l_{e'} - x)$ and $\tilde{\rho}(l_{e'} - x)$, where $l_{e'}$ is the length of edge e'. We apply Proposition 4.8 one more time and obtain $l_{e'} - a < l_{e'} - a_{k+1}$. This is equivalent to $a_{k+1} < a$ and gives a contradiction. We also obtain the same contradiction, if we suppose that $\rho_k(x) < \rho(x)$.

Now suppose that for $1 \leq i \leq k$ and a point $y \in [x_{i-1}; x_i]$ we have $\tilde{\rho}(y) < \rho(y)$. By Proposition 4.6 and induction we know that ρ_i is strictly bigger than $\tilde{\rho}$ outside of $[x_{i-1}; x_i]$. Also by Proposition 4.6 we see that either for all $x \in (-\infty; y]$ or for all $x \in [y; +\infty)$ we have $\rho(x) > \rho_i(x)$. Altogether this gives us that either $\rho_0(x) < \rho(x)$ or $\rho_k(x) < \rho(x)$. In any way we reduced ourselves to a previous case.

Thereby, $\tilde{\rho}(x) \ge \rho(x)$ and we infer that $\rho_{K''}(A) \ge \rho_{K'}(A)$. Similarly, we obtain that $\rho_{K'}(A) \ge \rho_{K''}(A)$ if consider the distance functions restricted to the edge e''. Therefore, $\rho_{K'}(A) = \rho_{K''}(A)$.

Let \mathcal{A}^* be the set of all cusps and all intersection points of the edges of T'with the edges of T''. The union $E(T') \cup E(T'')$ decomposes $S_{g,n}$ into convex geodesic polygons. We subdivide each polygon into geodesic triangles and obtain a triangulation T with the vertex set \mathcal{A}^* refining both T' and T''. This triangulation induces a subdivision of both K' and K'' into prisms (not all semi-ideal). Two corresponding prisms are isometric because of Corollary 2.12. In turn we extend these isometries to a marked isometry of K' to K''.

From now on we denote by $K(\mathbf{r})$ the convex complex defined by $\mathbf{r} \in \mathbb{R}^n$ if it exists. If $K = K(T, \mathbf{r})$, we call an edge of T flat in K if its dihedral angle is equal to π . Otherwise, we call it *strictly convex* in K. Lemma 4.1 implies **Corollary 4.10.** If (T', \mathbf{r}) and (T'', \mathbf{r}) are two convex pairs, then each strictly convex edge of T' in $K(\mathbf{r})$ is an edge of T'' and vice versa. Hence, T' and T'' differ only in flat edges of $K(\mathbf{r})$.

Definition 4.11. Let K be a complex. We say that two point of its upper boundary lie in the same face if they can be connected by a path that does not intersect strictly convex edges of K. This defines an equivalence relation. A face of K is the union of all points in an equivalence class.

Thereby, we obtain the decomposition of the upper boundary of K into faces. By definition, a point of a strictly convex edge does not belong to any face. A pair (T, \mathbf{r}) is convex if and only if T refines the face decomposition of $K(\mathbf{r})$.

Lemma 4.12. A face Π of a convex complex K is simply connected.

Proof. First, we prove that if Π is not simply connected, then there is a closed geodesic in Π .

Let T be a triangulation such that $K = K(T, \mathbf{r})$. Choose a simple homotopically nontrivial closed curve ψ in Π that is transversal to interior edges of Π . Develop all triangles of T that intersect ψ to \mathbb{H}^2 (each triangle is developed once). We obtain an ideal polygon P. The triangulation T is lifted to a triangulation of P. All inner edges of P are lifts of flat edges of K.

Let $\tau: P \to \Pi$ be the projection. It is injective in the interior, but glue at least two boundary edges of P to a flat edge of Π . Denote them by ABand $CD: \tau(AB) = \tau(CD), \tau(A) = \tau(C)$ and $\tau(B) = \tau(D)$ (note that Amay coincide with C and B may coincide with D). For a point $X \in AB$ there is a unique point $Y \in CD$ such that $\tau(Y) = \tau(X)$. A hyperbolic segment XY projects to almost a geodesic loop in Π . It can have a kink point only at $\tau(X) = \tau(Y)$. Clearly, $\tau(XY)$ is a closed geodesic if and only if $\angle BXY + \angle XYD = \pi$. It is clear that as X tends to B, the point Y tends to D and this sum tends to 2π . Similarly, as X tends to C, this sum tends to 0. Therefore, there exists X such that this sum is equal to π . In this case $\tau(XY)$ is a closed geodesic $\psi' \subset \Pi$.

Consider the distance function ρ_K . Its restriction to ψ' must be periodic, because ψ' is a closed geodesic. On the other hand ψ' intersects no strictly convex edges. Therefore, the restriction of ρ to ψ' has the form (2), which is not periodic. We obtain a contradiction.

Corollary 4.13. For every $\mathbf{r} \in \mathbb{R}^n$ there are finitely many triangulations T such that the pair (T, \mathbf{r}) is convex.

For a triangulation T denote by $\mathcal{K}(T) \subset \mathcal{K} = \mathbb{R}^n$ the set of all $\mathbf{r} \in \mathbb{R}^n$ such that the pair (T, \mathbf{r}) is convex. This defines a subdivision of \mathbb{R}^n into cells corresponding to different admissible triangulations. It is evident that the boundary of $\mathcal{K}(T)$ is piecewise analytic.

4.2 Proof of Lemma 4.3

Lemma 4.14. The pair (T, \mathbf{r}) is convex if and only if T is an Epstein–Penner triangulation for $\mathbf{r} \in \mathbb{R}^n$.

Clearly, this lemma implies Lemma 4.3. Moreover, the face decomposition of $K(\mathbf{r})$ is exactly the Epstein–Penner decomposition of $(S_{g,n}, d)$ with decoration defined by \mathbf{r} and the subdivision $\mathcal{K} = \bigcup \mathcal{K}(T)$ is the Epstein–Penner subdivision of \mathbb{R}^n .

Proof. Let $\mathbf{r} \in \mathbb{R}^n$ and let T be one of its Epstein–Penner triangulations. Represent $S_{g,n}$ as \mathbb{H}^2/Γ and lift T to a triangulation \hat{T} of \mathbb{H}^2 . As in Subsection 2.2, we denote the polar vector to a horosphere L by \bar{l} , the Epstein-Penner convex hull by C and the set of vertices of C by \mathcal{L} . Let $\Delta = A_i A_j A_h$ be a triangle of \hat{T} , L_i , L_j and L_h be the horocycles at A_i , A_j and A_h defined by \mathbf{r} , i.e. at distances equal to r_i , r_j , r_h from the canonical ones. The affine plane $M = M(\Delta) \subset \mathbb{R}^{1,2}$ spanned by the points \bar{l}_i , \bar{l}_j and \bar{l}_h is a supporting plane of C. By Lemma 2.4, M is space-like, which means that its normal \overline{m} (in the direction of C) is time-like. Let $\mathcal{L}_M = M \cap \mathcal{L}$. As M is a supporting plane to C, for $\bar{l} \in \mathcal{L}$ we have

$$\langle \overline{m}, \overline{l} \rangle = \begin{cases} -1 & \text{if } \overline{l} \in \mathcal{L}_M, \\ < -1 & \text{otherwise.} \end{cases}$$

Now assume that $\mathbb{R}^{1,2} \hookrightarrow \mathbb{R}^{1,3}$ as $\{\overline{x} \in \mathbb{R}^{1,3} : x_4 = 0\}$ and \mathbb{H}^2 is embedded in \mathbb{H}^3 respectively. Extend each horocycle to an horosphere. We continue to denote them by L_i . Let \overline{n} be the intersection point of $d\mathbb{S}^3$ with the ray $\overline{m} + \lambda \overline{e}_4, \lambda > 0$.

By construction we have

$$\langle \overline{n}, \overline{l} \rangle = \begin{cases} -1 & \text{if } \overline{l} \in \mathcal{L}_M, \\ < -1 & \text{otherwise.} \end{cases}$$

Let $N = N(\Delta) \subset \mathbb{H}^3$ be the plane obtained from the time-like linear plane in $\mathbb{R}^{1,3}$ orthogonal to \overline{n} . From Lemma 2.1 we see that each horosphere L (with $\overline{l} \in \mathcal{L}$) lies in the closed halfspace N_{-} and N is tangent to L if and only if $\overline{l} \in \mathcal{L}_{M}$ (otherwise N does not intersect L). We summarize it in the following description (we proved only in one direction, but the converse is clear):

Proposition 4.15. A triangle $A_iA_jA_h$ is contained in a face of the Epstein– Penner decomposition if and only if all canonical horospheres are on one side from the common tangent plane to the horospheres L_i , L_j and L_h .

By B_i , B_j and B_h denote the tangent points of N with L_i , L_j and L_h respectively. We see that the prism $A_i A_j A_h B_h B_j B_i$ is a semi-ideal prism with lateral edges r_i , r_j and r_h . It follows that the pair (T, \mathbf{r}) is admissible. We construct the complex $K = K(T, \mathbf{r})$.

It remains to check the convexity. Take two adjacent triangles $\Delta' = A_i A_j A_h$, $\Delta'' = A_j A_h A_g$ of \hat{T} and corresponding semi-ideal prisms. In the construction above, points A_i , A_j , A_h and A_g lie in the same plane and the lateral faces of the prisms are not glued. To glue them, we should bend these prisms around the edge $A_j A_h$. The question is in which direction do we bend.

Clearly, $l_g \in \mathcal{L}_{M(\Delta')}$ if and only if the plane $N' = N(\Delta')$ coincides with the plane $N'' = N(\Delta'')$, which is equivalent to the condition $\phi_i + \phi_g = \pi$ (edge $A_j A_h$ is flat). From now on assume that N' and N'' are distinct planes.

Let Y be the intersection point of A_iA_g and A_jA_h . Parametrize the geodesic line A_iA_g by length and let y be the coordinate of Y. By ρ denote the distance function ρ_K restricted to A_iA_g . It has a kink point at y and we need to check that it is concave. Let $\rho_1(x)$ and $\rho_2(x)$ be the distance functions from A_iA_g to the planes N' and N'' respectively. Hence, ρ_1 coincides with ρ over $(-\infty; y]$ and ρ_2 coincides over $[y; +\infty)$. We have not proved yet that N' and N'' are ultraparallel to \mathbb{H}^2 . However, both A_i and A_g are in the same halfspaces N'_- and N''_- . Therefore, the whole line A_iA_g belongs to these halfspaces and ρ_1 , ρ_2 have the form (2). By Proposition 4.6, the function $\rho_1(x) - \rho_2(x)$ has constant sign over the segments $(-\infty, y)$ and $(y, +\infty)$. If it is positive for x > y, then ρ is concave at y and K is strictly convex at the edge A_iA_h .

Consider x approaching $+\infty$. Take a sphere centered at the corresponding point $X \in A_i A_g$ (i.e. the set of points of \mathbb{H}^3 equidistant to X) tangent to N". This sphere tends to the horosphere L_g at A_g as x approaches $+\infty$. This horosphere belongs to the interior of N'_- , hence for some sufficiently large x, the sphere at X does not intersect N'. It implies that $\rho_2(x) < \rho_1(x)$ and $A_j A_h$ is strictly convex. We proved that if T is Epstein-Penner for \mathbf{r} , then (T, \mathbf{r}) is a convex pair. Assume that T' is another face triangulation of $K(\mathbf{r})$. According to Corollary 4.10, T and T' can differ only in flat edges. By Lemma 4.12, faces of K are ideal polygons, hence T and T' can be connected by a sequence of flips of flat edges. Let T_k be an Epstein–Penner triangulation for \mathbf{r} and T_{k+1} be obtained from T_k by flipping an edge A_jA_h to A_iA_g . We saw before that an edge A_jA_h between triangles $A_iA_jA_h$ and $A_jA_hA_g$ is flat if and only if all $\overline{l}_i, \overline{l}_j, \overline{l}_h, \overline{l}_g$ are in the same face of C. This means that then T_{k+1} also is Epstein–Penner for \mathbf{r} .

4.3 Equivalence to Theorem 1.4

Here we show that Theorem 3.4 is equivalent to Theorem 1.4. We need two facts. The first one is due to Akiyoshi [1]:

Theorem 4.16. For each hyperbolic cusp metric d on $S_{g,n}$ there are finitely many Epstein-Penner triangulations of $(S_{g,n}, d)$.

We remark that for our purposes it is enough to establish a weaker and easier fact that the number of triangulations is locally finite. For the sake of completeness we sketch a proof here. For \mathbf{r} in a compact domain $R \subset \mathbb{R}^n$ the distance function ρ_K of $K = K(\mathbf{r})$ is bounded from below by a constant depending on R. By Corollary 2.13, the length of an upper edge of K is bounded from above. But the lengths of geodesics between cusps on $(S_{g,n}, d)$ form a discrete set (see e.g. [17], Lemma 4.1).

Let d' be a polyhedral hyperbolic metric on $S_{g,n}$ and T be its geodesic triangulation. Denote the set of marked points by $\mathcal{B} = \{B_1, ..., B_n\}$. Take a triangle $B_i B_j B_h$. Clearly, there is a unique up to isometry semi-ideal prism that have $B_i B_j B_h$ as its lower face. Glue all such prisms together and obtain a complex K(d', T) with the lower boundary isometric to $(S_{g,n}, d')$. Gluing isometries are uniquely defined if we fix the horosphere at each upper vertex passing through the respective lower vertex and match them together: one can see that this is the only way of gluing to obtain a complete metric space.

Lemma 4.17. The complex K(d', T) is convex if and only if T is a Delaunay triangulation of $(S_{g,n}, d')$. Besides, any two convex complexes with isometric lower boundaries are isometric.

Proof. In [15], Section 3, Leibon provides a geometric observation showing that the intersection angle between circumscribed circles of two adjacent

triangles $B_i B_j B_h$ and $B_j B_h B_g$ is equal to the dihedral angle of the upper edge $A_j A_h$. Clearly, a triangulation is Delaunay if and only if all these intersection angles are at most π . This gives us the first claim. Besides, if a diagonal switch transforms a Delaunay triangulation to Delaunay, then it is done in an inscribed quadrilateral and the Leibon observation shows that it switches a flat edge in the upper boundary and, thereby, does not change the complex. The fact that two Delaunay triangulations of $(S_{g,n}, d')$ can be connected by a sequence of diagonal switches through Delaunay triangulations is proved in [13], Proposition 16. This settles the second claim.

However, we remark that another proof of the second claim follows from similar ideas as our proof of Lemma 4.1. Indeed, for a point $X \notin \mathcal{B}$ in the lower boundary of K = K(d', T) let $\sigma_K(X)$ be the length of the segment from X to the upper boundary of K orthogonal to its lower boundary. This is the same as distance function ρ_K in Section 4.1, but now defined on the lower boundary. We observe that the restriction of σ_K to a geodesic parametrized by length has the form

$$\sigma(x) = \operatorname{arctanh}(b\cosh(x-a))$$

for 0 < b < 1 and analogues of all propositions for $\rho(x)$ of Section 4.1 can be obtained for $\sigma(x)$. The only difference is that $\sigma(x)$ is defined over an open bounded segment of \mathbb{R} , hence we should keep track on the domains of definition. Nevertheless, it does not provide substantial new difficulties and we omit the details. After that we can see that an ultraparallel prism is defined by its lower boundary and the lengths of lateral edges for non-ideal upper vertices. Therefore, the proof of the second claim can be finished in the same way as the proof of Lemma 4.1. We note that together with other observations of Subsection 4.1 it provides an alternative proof of Proposition 16 in [13] and of the fact that each Delaunay triangulation refines the Delaunay decomposition (see [13], Section 2.4).

Thus, we denote by K(d') the (unique) convex complex that has $(S_{g,n}, d')$ as its lower boundary.

Lemma 4.18. Theorem 1.4 is equivalent to Theorem 3.4.

Proof. It is enough to show that d' is discretely conformally equivalent to d'' if and only if the upper boundaries of K(d') and K(d'') are isometric.

Assume that the upper boundaries of K(d'), K(d'') are both isometric to $(S_{g,n}, d)$ for a cusp metric d. Let \mathcal{K} be the set of convex complexes realizing

 $(S_{g,n}, d)$. Choose a decoration on $(S_{g,n}, d)$ and identify \mathcal{K} with \mathbb{R}^n using Lemma 4.1 and Lemma 4.3. First, assume that $K(d'), K(d'') \in \mathcal{K}(T)$ for a triangulation T. By Lemma 4.17, T is Delaunay for both d' and d''. Take $e \in E(T)$ and denote its lengths in d' and d'' by a' and a'' respectively. By r'_i and r'_j denote the weights of its endpoints in K(d'), by r''_i and r''_j in K(d''). Then from Corollary 2.14 we see that

$$\sinh\left(\frac{a'}{2}\right) = \sinh\left(\frac{a''}{2}\right)\exp\left(\frac{r_i''-r_i'}{2} + \frac{r_j''-r_j'}{2}\right).$$

Thus, d' is discretely conformally equivalent to d''.

Assume that d' and d'' are in the different cells $\mathcal{K}(T')$ and $\mathcal{K}(T'')$. The decomposition $\mathcal{K} = \bigcup \mathcal{K}(T)$ is finite due to Theorem 4.16 and the boundaries of cells $\mathcal{K}(T)$ are piecewise analytic as subsets of \mathbb{R}^n . Then K(d') and K(d'') can be connected by a path in \mathcal{K} transversal to the boundaries of all cells and intersecting them m times. All intersection points correspond to distinct convex complexes. Denote their lower boundaries metrics by d_1, \ldots, d_m . Define also $d_0 = d'$, $d_{m+1} = d''$. A segment between d_i and d_{i+1} of the path belongs to $\mathcal{K}(T_i)$ for some triangulation T_i . By Lemma 4.17, T_i is Delaunay for both d_i and d_{i+1} . By the previous argument, they are discretely conformally equivalent. Then so are d_0 and d_{m+1} .

In the opposite direction, assume that d' and d'' are discretely conformally equivalent and have a common Delaunay triangulation T. Then there exists a function $u : \mathcal{B} \to \mathbb{R}$ such that for each edge e of T with endpoints B_i and B_j we have

$$\sinh\left(\frac{\operatorname{len}_{d'}(e)}{2}\right) = \exp(u(B_i) + u(B_j)) \sinh\left(\frac{\operatorname{len}_{d''}(e)}{2}\right).$$

Consider K(d') and K(d''), then T is a face triangulation of both these complexes due to Lemma 4.17. Metric spaces $(S_{g,n}, d')$ and $(S_{g,n}, d'')$ come with a homeomorphism between them isotopic to identity on $S_{g,n}$ with respect to \mathcal{B} . This allows us to identify the upper boundary metrics of K(d') and K(d'')with elements of the Teichmuller space of hyperbolic cusp metrics on $S_{g,n}$. Choose an horosection at each vertex of the upper boundaries in both K(d'), K(d''). Let r'_i and r''_i be the distances from the horosections at $A_i \in \mathcal{A}$ to B_i in K(d') and K(d'') respectively. We can choose the horosections such that for every $i, \frac{r''_i - r'_i}{2} = u(B_i)$. Then Corollary 2.14 shows that for each $e \in E(T)$ its length in the upper boundary of K(d') is the same as in the upper boundary of K(d'') (with respect to the chosen horosections). Therefore, the upper boundary metrics of K(d') and K(d'') together with the chosen decorations have the same Penner coordinates, hence they are isometric.

The case, when d' and d'' are discretely conformally equivalent and do not have a common Delaunay triangulation T, is inductively reduced to the last case.

5 The variational approach

In this section we prove Theorem 3.4. From a function κ' we construct a functional $S_{\kappa'}$ such that its critical points in \mathbb{R}^n are precisely complexes with curvatures prescribed by κ' . Then we show that it is strictly concave and that the Gauss-Bonnet condition on κ' implies that it attains the maximal value in \mathbb{R}^n .

5.1 The discrete Hilbert–Einstein functional

For $\mathbf{r} \in \mathbb{R}^n$ let T be any face triangulation of the convex complex $K(\mathbf{r})$. We introduce the discrete Hilbert-Einstein functional over the space of convex complexes \mathcal{K} identified with \mathbb{R}^n :

$$S(\mathbf{r}) := -2\mathrm{vol}(K(\mathbf{r})) + \sum_{1 \leqslant i \leqslant n} r_i \tilde{\kappa}_i + \sum_{e \in E(T)} l_e \tilde{\theta}_e.$$
 (3)

The curvatures $\tilde{\kappa}_i$ and exterior angles $\hat{\theta}_e$ are measured in $K(\mathbf{r})$. The value $S(\mathbf{r})$ does not depend on the choice of T, because two face triangulations of $K(\mathbf{r})$ are different only in flat edges, for which $\tilde{\theta}_e = 0$.

Consider a function $\kappa' : \mathcal{A} \to \mathbb{R}$. We write κ'_i instead of $\kappa'(A_i)$. Define the modified discrete Hilbert-Einstein functional:

$$S_{\kappa'}(\mathbf{r}) := S(\mathbf{r}) - \sum_{1 \leqslant i \leqslant n} r_i \kappa'_i.$$
(4)

Lemma 5.1. For every $\mathbf{r} \in \mathbb{R}^n$, $S(\mathbf{r})$ is twice continuously differentiable and

$$\frac{\partial S}{\partial r_i} = \tilde{\kappa}_i. \tag{5}$$

Proof. Assume that \mathbf{r} is an interior point of $\mathcal{K}(T)$ for some triangulation T. Then T is the face decomposition of the upper boundary of $K(\mathbf{r}')$ for every \mathbf{r}' sufficiently close to \mathbf{r} . Hence, combinatorics of complexes does not change in some neighborhood of \mathbf{r} and every total dihedral angle can be written as the sum of dihedral angles in the same prisms. Clearly, a dihedral angle in a non-degenerated prism is a smooth function of its edges. Moreover, by generalized Schläffli's differential formula (see [19], Theorem 14.5) for a prism $P = A_i A_j A_h B_h B_j B_i \subset K$ we have

$$-2d\mathrm{vol}(P) = r_i d\omega_i + r_j d\omega_j + r_h d\omega_h + l_{jh} d\phi_i + l_{ih} d\phi_j + l_{ij} d\phi_h.$$

Summing these equalities over all prisms we obtain

$$-2d\mathrm{vol}(K(\mathbf{r})) = -\sum_{1 \leq i \leq n} r_i d\tilde{\kappa}_i - \sum_{e \in E(T)} l_e d\tilde{\theta}_e.$$

Thus,

$$dS(\mathbf{r}) = \sum_{1 \leqslant i \leqslant n} \tilde{\kappa}_i dr_i + \sum_{e \in E(T)} \tilde{\theta}_e dl_e = \sum_{1 \leqslant i \leqslant n} \tilde{\kappa}_i dr_i.$$

This gives (5). Since dihedral angles in a prism are smooth functions of edges, we obtain that S is twice continuously differentiable at \mathbf{r} .

Now consider the case when \mathbf{r} belongs to the boundary of some $\mathcal{K}(T)$. Let $\mathbf{e_i}$ be a coordinate vector. As the boundary of $\mathcal{K}(T)$ is piecewise analytic, $\mathbf{r} + \lambda \mathbf{e_i} \in \mathcal{K}(T)$ for some T and all small enough λ . Therefore, we can compute the directional derivative of $S(\mathbf{r})$ in the direction $\mathbf{e_i}$ using the formula (5). For every coordinate direction they are continuous, hence S is continuously differentiable. In Lemma 5.3 we show that the derivatives of κ_i are also continuous, which will finish the proof that S is twice continuously differentiable. \Box

Corollary 5.2. For every $\mathbf{r} \in \mathbb{R}^n$, $S_{\kappa'}(\mathbf{r})$ is twice continuously differentiable and

$$\frac{\partial S_{\kappa'}}{\partial r_i} = \tilde{\kappa}_i - \kappa'_i$$

Corollary 5.2 implies that if **r** is a critical point of $S_{\kappa'}$, then for all i, $\tilde{\kappa}_i = \kappa'_i$. In order to find it we investigate the second partial derivatives of $S_{\kappa'}$. It is sufficient to calculate them for a fixed triangulation T.

Lemma 5.3. Define $X_{ij} := \frac{\partial^2 S}{\partial r_i \partial r_j} = \frac{\partial \kappa_i}{\partial r_j}$. Then for every $1 \le i \le n$: (i) $X_{ii} < 0$, (ii) for $i \ne j$, $X_{ij} > 0$, (iii) for every $1 \le i \le n$, $\sum_{1 \le j \le n} X_{ij} < 0$,

(iv) the second derivatives are continuous at every point $\mathbf{r} \in \mathbb{R}^n$. In particular, this implies that $X_{ij} = X_{ji}$.

Note that a matrix satisfying the properties (i)-(iii) is a particular case of so-called *diagonally dominated* matrices.

Proof. Let $A_1A_2A_3B_3B_2B_1$ be a semi-ideal prism. The solid angle at the vertex A cuts a Euclidean triangle out of the canonical horosphere at A with side lengths equal to α_{12} , α_{13} and λ ; its respective angles are ϕ_{12} , ϕ_{13} and ω_1 . Then by the cosine law we have

$$\cos(\omega_1) = \frac{\alpha_{12}^2 + \alpha_{13}^2 - \lambda^2}{2\alpha_{12}\alpha_{13}}.$$

We calculate the derivatives of ω_1 :

$$\frac{\partial \omega_1}{\partial \alpha_{12}} = -\frac{\cot(\phi_{12})}{\alpha_{12}}, \qquad \frac{\partial \omega_1}{\partial \alpha_{13}} = -\frac{\cot(\phi_{13})}{\alpha_{13}}$$

Calculate the derivatives of α_{12} from Corollary 2.15:

$$\frac{\partial \alpha_{12}}{\partial r_1} = \frac{-\alpha_{12}^2 - e^{-2r_1}}{2\alpha_{12}}, \qquad \frac{\partial \alpha_{12}}{\partial r_2} = \frac{\alpha_{12}^2 - e^{-2r_1}}{2\alpha_{12}}$$

Consider a deformation of this prism fixing the upper face. Then

$$\frac{\partial \omega_{1}}{\partial r_{1}} = \frac{\partial \omega_{1}}{\partial \alpha_{12}} \frac{\partial \alpha_{12}}{\partial r_{1}} + \frac{\partial \omega_{1}}{\partial \alpha_{13}} \frac{\partial \alpha_{13}}{\partial r_{1}} =$$

$$= \frac{\cot(\phi_{12})}{2\alpha_{12}^{2}} (\alpha_{12}^{2} + e^{-2r_{1}}) + \frac{\cot(\phi_{13})}{2\alpha_{13}^{2}} (\alpha_{13}^{2} + e^{-2r_{1}}),$$

$$\frac{\partial \omega_{1}}{\partial r_{2}} = \frac{\partial \omega_{1}}{\partial \alpha_{12}} \frac{\partial \alpha_{12}}{\partial r_{2}} = \frac{\cot(\phi_{12})}{2\alpha_{12}^{2}} (-\alpha_{12}^{2} + e^{-2r_{1}}),$$

$$\frac{\partial \omega_{1}}{\partial r_{3}} = \frac{\partial \omega_{1}}{\partial \alpha_{13}} \frac{\partial \alpha_{13}}{\partial r_{3}} = \frac{\cot(\phi_{13})}{2\alpha_{13}^{2}} (-\alpha_{13}^{2} + e^{-2r_{1}}).$$
(6)

Now consider a complex $K = K(T, \mathbf{r})$. Let $E^{or}(T)$ be the set of oriented edges of T: every edge $e \in E(T)$ gives rise to two oriented edges in $E^{or}(T)$. By $E_i^{orp}(T) \subset E^{or}(T)$ denote the set of oriented edges starting at A_i , but ending not in A_i . By $E_i^{orl}(T) \subset E^{or}(T)$ denote the set of oriented loops from A_i to A_i (thereby, every non-oriented loop is counted twice). By E_i^{or} denote the union $E_i^{orp}(T) \cup E_i^{orl}(T)$. For an oriented edge $\vec{e} \in E_i^{or}(T)$ denote by $\alpha_{\vec{e}}$ the length of the arc of horosphere at A_i between A_iB_i and \vec{e} . To calculate $\frac{\partial \tilde{\omega}_i}{\partial r_i}$ we consider $\tilde{\omega}_i$ as the sum of angles in all prisms incident to A_i and take their derivatives. If there are no loops among the upper edges of a prism, then this prism makes a contribution of the form (6). If there are some loops, the derivative is obtained by summing a contribution of the form (6) with contributions of the form (7). Combining together the summands containing the terms $\alpha_{\vec{e}}$ we get

$$\begin{aligned} \frac{\partial \tilde{\omega}_i}{\partial r_i} &= -X_{ii} = \sum_{\vec{e} \in E_i^{orp}(T)} \frac{\alpha_{\vec{e}}^2 + e^{-2r_i}}{2\alpha_{\vec{e}}^2} (\cot \phi_{\vec{e}+} + \cot \phi_{\vec{e}-}) + \\ &+ \sum_{\vec{e} \in E_i^{orl}(T)} \frac{e^{-2r_i}}{\alpha_{\vec{e}}^2} (\cot \phi_{\vec{e}+} + \cot \phi_{\vec{e}-}), \end{aligned}$$

where $\phi_{\vec{e}+}$ and $\phi_{\vec{e}-}$ are the dihedral angles at \vec{e} in two prisms containing \vec{e} . For every $e \in E(T)$ we have

$$\phi_{\vec{e}+} + \phi_{\vec{e}-} = \tilde{\phi}_e \leqslant \pi.$$

where e is \vec{e} forgetting orientation. Hence $(\cot \phi_{\vec{e}+} + \cot \phi_{\vec{e}-}) \ge 0$ and $\frac{\partial \omega_i}{\partial r_i} = -X_{ii} \ge 0$. Also, equality here means that the total dihedral angle of every edge starting at A_i is equal to π . But in this case we obtain a non-simply connected face of K, which is impossible by Lemma 4.12. Similarly, for $i \ne j$ denote by $E_{ij}^{orp}(T) \subset E_i^{orp}$ the set of all oriented edges starting at A_i and ending at A_j . Then using Corollary 2.15

$$\frac{\partial \tilde{\omega}_i}{\partial r_j} = -X_{ij} = \sum_{\vec{e} \in E_{ij}^{orp}(T)} \frac{e^{-2r_i} - \alpha_{\vec{e}}^2}{2\alpha_{\vec{e}}^2} (\cot \phi_{\vec{e}+} + \cot \phi_{\vec{e}-}) =$$
$$= -\sum_{\vec{e} \in E_{ij}^{orp}(T)} \frac{e^{r_j - r_i - l_e}}{2\alpha_{\vec{e}}^2} (\cot \phi_{\vec{e}+} + \cot \phi_{\vec{e}-}) < 0.$$

From this we obtain for every i,

$$\sum_{1 \leqslant j \leqslant n} \frac{\partial \tilde{\omega}_i}{\partial r_j} = \sum_{1 \leqslant j \leqslant n} -X_{ij} = \sum_{\vec{e} \in E_i^{or}(T)} \frac{e^{-2r_i}}{\alpha_{\vec{e}}^2} (\cot \phi_{\vec{e}+} + \cot \phi_{\vec{e}-}),$$

which is greater than zero for similar reasons. It finishes the proof of Lemma 5.3. \Box

Corollary 5.4. The functions S and $S_{\kappa'}$ are strictly concave over \mathbb{R}^n .

Proof. We show that the Hessian X of S is negatively definite over \mathbb{R}^n :

$$\mathbf{r}^{T} X \mathbf{r} = \sum_{i=1}^{n} X_{ii} r_{i}^{2} + \sum_{1 \leq i < j \leq n} 2X_{ij} r_{i} r_{j} = -\sum_{1 \leq i < j \leq n} X_{ij} (r_{i} - r_{j})^{2} + \sum_{i=1}^{n} r_{i}^{2} \sum_{j=1}^{n} X_{ij} < 0$$

Remark 5.5. One can see that the concativity of S over a single cell $\mathcal{K}(T)$ follows from the fact that the volume of a prism is a concave function of its dihedral angles (proved in [15]) by applying of the Legendre transformation.

We see that $S_{\kappa'}(\mathbf{r})$ has at most one maximum point. We want to prove that it exists. To this purpose we study what happens with complexes when the absolute values of some coordinates of \mathbf{r} are large. First, we explore the case when all coordinates are sufficiently negative. Second, we deal with the case when there is at least one sufficiently large positive coordinate. Then we combine these results and get the desired conclusion.

5.2 The behavior of $S_{\kappa'}$ near infinity

Lemma 5.6. For every $\varepsilon > 0$ there exists $C_1 > 0$ such that if for some *i* we have $r_i < -C_1$ in $\mathbf{r} \in \mathbb{R}^n$, then $\tilde{\omega}_i < \varepsilon$ in $K(\mathbf{r})$.

Proof. Fix $\varepsilon > 0$. Recall that for $\vec{e} \in E_i^{or}(T)$ ending at A_j (not necessarily different from A_i) Lemma 2.15 gives

$$\alpha_{\vec{e}}^2 = e^{r_j - r_i - l_e} + e^{-2r_i}.$$

Hence,

$$\alpha_e^2 \geqslant e^{-2r_i}$$

Consider two consecutive edges $\vec{e_1}$ and $\vec{e_2} \in E_i^{or}(T)$. Together with the line $A_i B_i$ they cut a Euclidean triangle out of the canonical horosphere at A_i

with the side length $\alpha_{\vec{e}_1}$, $\alpha_{\vec{e}_2}$ and λ . If $r_i < -C_1$, then both lengths $\alpha_{\vec{e}_1}$ and $\alpha_{\vec{e}_2}$ are at least e^{C_1} and λ is bounded from above by the total length of the canonical horocycle at A_i on $(S_{g,n}, d)$. The angle ω between sides of lengths $\alpha_{\vec{e}_1}$ and $\alpha_{\vec{e}_2}$ in this triangle (which is the dihedral angle of $A_i B_i$ in the prism containing \vec{e}_1 , \vec{e}_2 and $A_i B_i$) decreases as C_1 grows. We choose large enough $C_1 > 0$ such that if $r_i < -C_1$, then the angle at $A_i B_i$ in every such triangle is less than $\varepsilon/(6(n+2g-2))$.

Note that the number of triangles incident to one cusp is bounded from above by three times the total number of triangles of T, which can be calculated from the Euler characteristic and is equal to 2(n + 2g - 2). Therefore, the total dihedral angle $\tilde{\omega}_i < \varepsilon$.

Lemma 5.7. For every $\varepsilon > 0$ and $C_1 > 0$ there exists $C_2 > 0$ such that if for some *i* we have $r_i \ge C_2$ and for every *j* we have $r_j \ge -C_1$ in $\mathbf{r} \in \mathbb{R}^n$, then at every point $x \in S_{g,n}$ the value of distance function $\rho_K(x) \ge \varepsilon$, where $S_{g,n}$ is identified with the upper boundary of $K = K(\mathbf{r})$.

Proof. Let J_i be the canonical horodisk at A_i on $(S_{g,n}, d)$ and G_i be its boundary. Below sd(x, G) means the signed distance from a point to an horosphere on $(S_{g,n}, d)$. Our proof is based on the following simple propositions:

Proposition 5.8. If $x, y \in S_{g,n}$, then $\rho_K(x) \ge \rho_K(y) - d(x, y)$.

Proof. Let ψ be a shortest geodesic arc connecting x and y in $(S_{g,n}, d)$. Define N to be the union of segments in K orthogonal to the lower boundary with one endpoint on ψ and another one on the lower boundary. Then N can be developed to \mathbb{H}^3 . Let M be the plane in \mathbb{H}^3 orthogonal to the lower endpoints of N. Clearly,

 $\operatorname{dist}_{\mathbb{H}^3}(x, M) \ge \operatorname{dist}_{\mathbb{H}^3}(y, M) - \operatorname{dist}_{\mathbb{H}^3}(x, y) \ge \operatorname{dist}_{\mathbb{H}^3}(y, M) - d(x, y).$

On the other hand, it is straightforward that $\operatorname{dist}_{\mathbb{H}^3}(x, M) = \rho_K(x)$ and $\operatorname{dist}_{\mathbb{H}^3}(y, N) = \rho_K(y)$.

Proposition 5.9. Let $t \in \mathbb{R}$ and $D(j,t) := \{x \in S_{g,n} \mid sd(x,G_j) \leq t\}$. If $x \in D(j,t)$, then $\rho_K(x) \ge r_j - t$.

Proof. The set D(j,t) is a horodisk centered at A_j . Let T be a face triangulation of K. First, we consider the case when t is small enough, so D(j,t) is contained in the union of triangles of T incident to A_j . If $x \in D(j,t)$, then in this case there is a triangle $A_iA_jA_h$ containing x. Develop the prism with

this triangle to \mathbb{H}^3 and let M be the plane passing through the lower boundary. The horodisk D(j,t) is extended to the horoball E in the development and $r_j - t$ is the signed distance from E to M. We have $x \in E$, therefore $\rho_K(x) = \text{dist}_{\mathbb{H}^3}(x, M) \ge r_j - t$.

If D(j,t) does not meet this condition, then consider sufficiently small $t_0 \leq t$ such that $D(j,t_0)$ does. For each $x \in D(j,t)$ there exists $y \in D(j,t_0)$ such that $d(x,y) \leq t - t_0$ and $\rho_K(y) \geq r_j - t_0$. Then the desired bound follows from Proposition 5.8.

Define $t := -C_1 - \varepsilon$ and $D := \bigcup_{j \neq i} D(j, t)$, where D(j, t) is defined in Proposition 5.9. Then this proposition implies that if $x \in D$, then $\rho_K(x) \ge \varepsilon$.

Define $p := \sup\{d(x, J_i) : x \in S_{g,n} \setminus D\}$. Note that $0 \leq p < \infty$. Indeed, if $x \in J_i$, then $d(x, J_i) = 0$. But the closure of $S_{g,n} \setminus (D \cup J_i)$ is compact (possibly empty).

Take $C_2 = \varepsilon + p \ge \varepsilon > 0$. If $x \in J_i$, then $\rho_K(x) \ge r_i \ge \varepsilon$ due to Proposition 5.9. If $x \notin D$, then there exists $y \in J_i$ such that $d(x, y) \le p$ and $\rho_K(y) \ge r_i$. Then by Proposition 5.8 we obtain $\rho_K(x) \ge \varepsilon$. This finishes the proof.

From Corollary 2.13 we see that

Proposition 5.10. For every $\varepsilon > 0$ there exists C > 0 such that if the distance ρ_e from an edge e in the upper boundary of a complex K to the lower boundary is greater than C, then $a_e < \varepsilon$, where a_e is the length of the corresponding lower edge.

Next proposition is straightforward:

Proposition 5.11. For every $\varepsilon > 0$ there exists $\delta > 0$ such that if in a hyperbolic triangle every edge length is less than δ , then the sum of its angles is greater than $\pi - \varepsilon$.

Combining three last facts together we obtain

Corollary 5.12. For every $\varepsilon > 0$ and $C_1 > 0$ there exists $C_2 > 0$ such that if for some *i* we have $r_i \ge C_2$ and for every *j* we have $r_j \ge -C_1$ in $\mathbf{r} \in \mathbb{R}^n$, then in $K(\mathbf{r})$

$$\sum_{1 \leq i \leq n} \tilde{\omega}_i \ge 2\pi (n + 2g - 2) - \varepsilon.$$

Now we are able to prove that $S_{\kappa'}$ attains its maximal point at \mathbb{R}^n .

Lemma 5.13. Consider a cube Q in \mathbb{R}^n : $Q = \{\mathbf{r} \in \mathbb{R}^n : \max(|r_i|) \leq q\}$. If

$$\sum_{1 \leqslant i \leqslant n} \kappa_i' > 2\pi (2 - 2g), \tag{8}$$

then for sufficiently large q, the maximum of $S_{\kappa'}(\mathbf{r})$ over Q is attained in the interior of Q.

Proof. Let $\mu_i := 2\pi - \kappa'_i$ and $\mu := \min(\mu_i : 1 \leq i \leq n)$. The condition (8) can be rewritten as

$$2\pi(n+2g-2) > \sum_{1 \leq i \leq n} \mu_i$$

Take C_1 from Lemma 5.6 for $\varepsilon = \mu$ and C_2 from Corollary 5.12 for C_1 and $\varepsilon = \varepsilon_0$ where

$$0 < \varepsilon_0 < 2\pi(n+2g-2) - \sum_{1 \le i \le n} \mu_i.$$

Let $q > \max\{C_1, C_2\}$. The cube Q is convex and compact, S is concave, therefore S reaches its maximal value over Q at some point $\mathbf{r}^0 \in Q$. Suppose that $\mathbf{r}^0 \in \operatorname{bd} Q$. Then there are two possibilities: either there is i such that $r_i^0 < -C_1 < 0$ or for every i we have $r_i^0 \ge -C_1$.

In the first case by Lemma 5.6, $\tilde{\omega}_i < \mu \leq \mu_i$. Therefore,

$$\mu_i - \tilde{\omega}_i = \tilde{\kappa}_i - \kappa'_i = \left. \frac{\partial S_{\kappa'}}{\partial r_i} \right|_{\mathbf{r} = \mathbf{r}^0} > 0.$$

Let \overline{v}_i be the *i*-th coordinate vector. We can see that for small enough $\nu > 0$, $S_{\kappa'}(\mathbf{r}^0 + \nu \overline{v}_i) > S_{\kappa'}(\mathbf{r}^0)$ and $\mathbf{r}^0 + \nu \overline{v}_i \in Q$, which is a contradiction.

In the second case consider *i* such that $|r_i^0| = q$. Then $r_i^0 = q > C_2$ (because if $r_i^0 = -q$, then the first case holds). Therefore, by Corollary 5.12 we have

$$\sum_{1 \leq i \leq n} \tilde{\omega}_i \ge 2\pi (n+2g-2) - \varepsilon_0 > \sum_{1 \leq i \leq n} \mu_i.$$

Consider two sets $I = \{i : 1 \leq i \leq n, r_i^0 = q\}$ and $J = [n] \setminus I$. Clearly, if $j \in J$, then $\frac{\partial S_{\kappa'}}{\partial r_j}\Big|_{\mathbf{r}=\mathbf{r}^0} = 0$. Therefore, $\tilde{\omega}_j = \mu_j$. Then we have

$$\sum_{i\in I} \tilde{\omega}_i > \sum_{i\in I} \mu_i$$

Hence, for some $i \in I$ we obtain $\tilde{\omega}_i > \mu_i$ and so $\frac{\partial S_{\kappa'}}{\partial r_i}\Big|_{\mathbf{r}=\mathbf{r}^0} < 0$. Therefore, for small enough $\nu > 0$, $S_{\kappa'}(\mathbf{r}^0 - \nu \overline{v}_i) > S_{\kappa'}(\mathbf{r}^0)$ and $\mathbf{r}^0 - \nu \overline{v}_i \in Q$, which is a contradiction.

This finishes the proof of Theorem 3.4.

Bibliography

- H. Akiyoshi. Finiteness of polyhedral decompositions of cusped hyperbolic manifolds obtained by the Epstein-Penner's method. Proc. Amer. Math. Soc., 129(8):2431–2439, 2001.
- [2] A. Alexandrov. Existence of a convex polyhedron and of a convex surface with a given metric. *Rec. Math. [Mat. Sbornik]* N.S., 11(53):15–65, 1942.
- [3] A. D. Alexandrov. Convex polyhedra. Springer Monographs in Mathematics. Springer-Verlag, Berlin, 2005.
- [4] A. I. Bobenko and I. Izmestiev. Alexandrov's theorem, weighted Delaunay triangulations, and mixed volumes. Ann. Inst. Fourier (Grenoble), 58(2):447–505, 2008.
- [5] A. I. Bobenko, U. Pinkall, and B. A. Springborn. Discrete conformal maps and ideal hyperbolic polyhedra. *Geom. Topol.*, 19(4):2155–2215, 2015.
- [6] L. Brunswic. Surfaces de Cauchy polyédrales des espaces-temps plats singuliers. PhD thesis, Université d'Avignon, 2017.
- [7] P. Buser. Geometry and spectra of compact Riemann surfaces. Modern Birkhäuser Classics. Birkhäuser Boston, Inc., Boston, MA, 2010. Reprint of the 1992 edition.
- [8] D. B. A. Epstein and R. C. Penner. Euclidean decompositions of noncompact hyperbolic manifolds. J. Differential Geom., 27(1):67–80, 1988.
- [9] F. Fillastre. Polyhedral realisation of hyperbolic metrics with conical singularities on compact surfaces. Ann. Inst. Fourier (Grenoble), 57(1):163–195, 2007.

- [10] F. Fillastre. Polyhedral hyperbolic metrics on surfaces. Geom. Dedicata, 134:177–196, 2008.
- [11] F. Fillastre and I. Izmestiev. Hyperbolic cusps with convex polyhedral boundary. *Geom. Topol.*, 13(1):457–492, 2009.
- [12] D. Futer and F. Guéritaud. From angled triangulations to hyperbolic structures. In Interactions between hyperbolic geometry, quantum topology and number theory, volume 541 of Contemp. Math., pages 159–182. Amer. Math. Soc., Providence, RI, 2011.
- [13] X. Gu, R. Guo, F. Luo, J. Sun, and T. Wu. A discrete uniformization theorem for polyhedral surfaces II. J. Differential Geom., 109(3):431– 466, 2018.
- [14] I. Izmestiev. Variational properties of the discrete Hilbert-Einstein functional. Actes des rencontres du CIRM, 3(1):151–157, 11 2013.
- [15] G. Leibon. Characterizing the Delaunay decompositions of compact hyperbolic surfaces. *Geom. Topol.*, 6:361–391, 2002.
- [16] B. Martelli. An introduction to geometric topology. ArXiv e-prints, Oct. 2016.
- [17] R. C. Penner. The decorated Teichmüller space of punctured surfaces. Comm. Math. Phys., 113(2):299–339, 1987.
- [18] J. G. Ratcliffe. Foundations of hyperbolic manifolds, volume 149 of Graduate Texts in Mathematics. Springer, New York, second edition, 2006.
- [19] I. Rivin. Euclidean structures on simplicial surfaces and hyperbolic volume. Ann. of Math. (2), 139(3):553–580, 1994.
- [20] I. Rivin. Intrinsic geometry of convex ideal polyhedra in hyperbolic 3-space. In Analysis, algebra, and computers in mathematical research (Luleå, 1992), volume 156 of Lecture Notes in Pure and Appl. Math., pages 275–291. Dekker, New York, 1994.
- [21] I. Rivin. A characterization of ideal polyhedra in hyperbolic 3-space. Ann. of Math. (2), 143(1):51–70, 1996.

- [22] J.-M. Schlenker. Métriques sur les polyèdres hyperboliques convexes. J. Differential Geom., 48(2):323–405, 1998.
- [23] J.-M. Schlenker. Hyperbolic manifolds with polyhedral boundary. ArXiv e-prints, Sept. 2002.
- [24] J.-M. Schlenker. Hyperideal polyhedra in hyperbolic manifolds. ArXiv e-prints, Dec. 2002.
- [25] D. Slutskiy. Métriques polyèdrales sur les bords de variétés hyperboliques convexes et flexibilité des polyèdres hyperboliques. PhD thesis, Université de Toulouse, 2013.
- [26] D. Slutskiy. Compact domains with prescribed convex boundary metrics in quasi-Fuchsian manifolds. ArXiv e-prints, May 2014.
- [27] B. Springborn. Hyperbolic polyhedra and discrete uniformization. ArXiv *e-prints*, July 2017.
- [28] W. P. Thurston. Three-dimensional geometry and topology. Vol. 1, volume 35 of Princeton Mathematical Series. Princeton University Press, Princeton, NJ, 1997. Edited by Silvio Levy.
- [29] J. A. Volkov and E. G. Podgornova. Existence of a convex polyhedron with a given evolute. *Taškent. Gos. Ped. Inst. Učen. Zap.*, 85:3–54, 83, 1971.

Université de Fribourg, Chemin du Musée 23, CH-1700 Fribourg, Switzerland

Moscow Institute Of Physics And Technology, Institutskiy per. 9, 141700, Dolgoprudny, Russia

E-mail: rprosanov@mail.ru