IcoRating: A Deep-Learning System for Scam ICO Identification

Shuqing Bian¹, Zhenpeng Deng¹, Fei Li³, Will Monroe⁴, Peng Shi¹, Zijun Sun¹, Wei Wu¹, Sikuang Wang¹, William Yang Wang², Arianna Yuan^{1 4}, Tianwei Zhang¹ and Jiwei Li^{1 4}

> ¹Shannon.AI ²University of California, Santa Barbara ³University of Michigan, Ann Arbor ⁴Stanford University

Abstract

Cryptocurrencies (or digital tokens, digital currencies, e.g., BTC, ETH, XRP, NEO) have been rapidly gaining ground in use, value, and understanding among the public, bringing astonishing profits to investors. Unlike other money and banking systems, most digital tokens do not require central authorities. Being decentralized poses significant challenges for credit rating. Most ICOs are currently not subject to government regulations, which makes a reliable credit rating system for ICO projects necessary and urgent.

In this paper, we introduce ICORATING, the first learning–based cryptocurrency rating system. We exploit natural-language processing techniques to analyze various aspects of 2,251 digital currencies to date, such as white paper content, founding teams, Github repositories, websites, etc. Supervised learning models are used to correlate the life span and the price change of cryptocurrencies with these features. For the best setting, the proposed system is able to identify scam ICO projects with 0.83 precision.

We hope this work will help investors identify scam ICOs and attract more efforts in automatically evaluating and analyzing ICO projects.¹²

²Author Contacts:

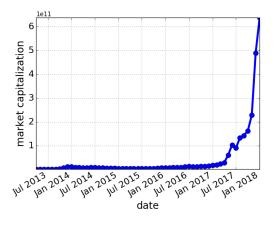


Figure 1: Market capitalization v.s. time.

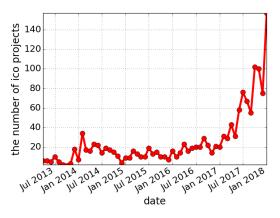


Figure 2: The number of new ICO projects v.s. time.

1 Introduction

Cryptocurrencies (e..g, BTC, ETH, NEO) are gaining unprecedented popularity and understanding. As opposed to centralized electronic money and central banking systems, most digital tokens do not

¹Author contributions: J. Li designed research; Z. Sun, Z. Deng, F. Li and P. Shi prepared the data; S. Bian and A. Yuan contributed analytic tools; P. Shi and Z. Deng labeled the dataset; J. Li, W. Monroe and W. Wang designed the experiments; J. Li, W. Wu, Z. Deng and T. Zhang performed the experiments; J. Li and T. Zhang wrote the paper; W. Monroe and A. Yuan proofread the paper.

Jiwei Li (corresponding author): jiwei_li@shannonai.com; William Yang Wang: william@cs.ucsb.edu

Will Monroe: wmonroe4@stanford.edu

Arianna Yuan: xfyuan@stanford.edu

require central authorities. The control of these decentralized systems works through a blockchain, which is an open and distributed ledger that continuously grows. The market capitalization of cryptocurrencies has increased by a significant margin over the past 3 years, as can be seen from Figure 1. According to data provider Cryptocurrency Market Capitalizations,³, the peak daily trading volume of cryptocurrencies is close to the average daily volume of trade on the New York Stock Exchange in 2017.

Because of their decentralized nature, the crowdfunding of digital coins does not need to go through all the required conditions of Venture Capital investment, but through initial Coin Offerings (ICOs) (Chohan, 2017). In an ICO, investors obtain the crowdfunded cryptocurrency using legal tender (e.g., USD, RMB) or other cryptocurrencies (e.g., BTC, ETH), and these crowdfunded cryptocurrencies become functional units of currency when the ICO is done. A white paper is often prepared prior to launching the new cryptocurrency, detailing the commercial, technological and financial details of the coin. As can be seen in Figure 2, the number of ICO projects grew steadily from July 2013 to January 2017, and skyrocketed in 2017.

Despite the fact that ICOs are able to provide fair and lawful investment opportunities, the ease of crowdfunding creates opportunities and incentives for unscrupulous businesses to use ICOs to execute "pump and dump" schemes, in which the ICO initiators drive up the value of the crowdfunded cryptocurrency and then quickly "dump" the coins for a profit. Additionally, the decentralized nature of cryptocurrencies poses significant challenges for government regulation. According to Engadget,⁴ 46 percent of the 902 crowdsale-based digital currencies in 2017 have already failed. Figures 3 and 4 show an even more serious situation. Each bucket on the x axis of Figures 3 and 4 denotes a range of price change, and the corresponding value on the y axis denotes the percentage of ICO projects. As can be seen, 4.56% of existing ICO projects suffered a price fall of more than 99.9% after half a year, and this fraction goes up to 6.89% after one year. About 29% of projects fell more than 80% after half a year, increasing to an astonishing value of 39.6% after a year. Though it is not responsible to say that every sharply-falling ICO project is a scam, it is necessary and urgent to build a reliable ICO



Figure 3: ICO Percentage vs half-year price change.

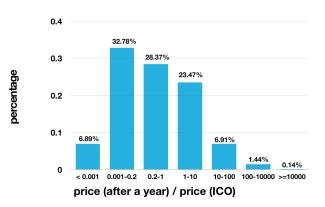


Figure 4: ICO Percentage vs one-year price change.

credit rating system to evaluate a digital currency before its ICO.

In this paper, we propose ICORATING, a machine-learning based ICO rating system. By analyzing 2,251 ICO projects, we correlate the life span and the price change of a digital currency with various levels of its ICO information, including its white papers, founding team, GitHub repository, website, etc. For the best setting, the proposed system is able to identify scam ICO projects with a precision of 0.83 and an F1 score of 0.80.

ICORATING is a machine learning-based system. Compared against human-designed rating systems, ICORATING has two key advantages. (1) **Objectivity**: a machine learning model involves less prior knowledge about the world, instead learning the causality from the data, in contrast to humandesigned systems that require massive involvement of human experts, who inevitably introduce biases. (2) **Difficulty of manipulation** by unscrupulous actors: the credit rating result is output from a machine learning model through black-box training. This process requires minor human involvement and intervention.

³https://coinmarketcap.com/

⁴https://www.engadget.com/

ICORATING can contribute to the cryptocurrency community in two aspects. First, we hope that this work would encourage more efforts invested in designing reliable, automatic and difficult-tobe-manipulated systems to analyze and evaluate the quality of ICO projects. Second, ICORATING can potentially help investors identify scam ICO projects and make rational investment in cryptocurrency.

The rest of this paper is organized as follows: we give a brief outline of cryptocurrencies, blockchains and ICOs in Section 2. We describe the construction of a dataset of ICO projects in Section 3, and provide some basic analysis of the data. In Section 4, we describe the machine learning model we propose Experimental results and qualitative analysis are illustrated in Section 5, followed by a short conclusion in Section 6.

2 Cryptocurrencies, Blockchains, and ICOs

In this section, we briefly describe relevant information on cryptocurrencies, blockchains, and ICOs.

Cryptocurrencies A cryptocurrency is "a digital asset designed to work as a medium of exchange that uses cryptography to secure its transactions".⁵ Most cryptocurrencies use decentralized control. The first decentralized cryptocurrency is Bitcoin (BTC for short) (Nakamoto, 2008), created in 2009 by an unknown person or group of people under the name Satoshi Nakamoto. Since the design of BTC, various types of cryptocurrencies have been created, the most well-known of which include Ethereum (Dienelt, 2016), Ripple (Carson, 2014), EOS (Stanley, 2017) and NEO (Go, 2017).

Blockchains A cryptocurrency's transactions are validated by a blockchain. One can think a blockchain as a distributed ledger, which continuously grows and records all transactions between two parties permanently. Each record is called a block, which contains a cryptographic hash pointer that links to a previous block, a timestamp and transaction data. The ledger is owned in a distributed way by all participants, and the record cannot be altered without the alteration of all subsequent blocks of the network. Transactions are broadcast to all nodes in the network. Blockchains use various time-stamping schemes such as proofof-work (Dwork and Naor, 1992) or proof-of-stake (Vasin, 2014).

The concept of blockchain eliminates the risks of data being held centrally: it has no central point of failure and data is transparent to every participant involved.

ICOs An initial coin offering $(ICO)^6$ is a means of crowdfunding centered around cryptocurrency. In an ICO, crowdfunded cryptocurrency (mostly in the form of tokens) is transferred to investors in exchange for legal tender or other cryptocurrencies. These tokens become functional units of currency that can be exchanged for goods or other cryptocurrencies when the ICO's funding goal is met.

ICOs provide a crowdfunding opportunity for early-stage projects to avoid the regulations required by venture capitalists, bank and stock exchanges. They also provide investment opportunities beyond venture capital or private equity investments, which have dominated early-stage investment opportunities. On the other hand, because of the lack of regulations, ICOs pose significant risks for investors. Different countries have different regulations on ICOs and cryptocurrencies. For example, the government of the People's Republic of China banned all ICOs, and the U.S. Securities and Exchange Commission (SEC) indicated that it could have the authority to apply federal securities law to ICOs (Higgins, 2017), while the government of Venezuela launched its own cryptocurrency called petromoneda.

3 Datasets Construction, Processing and Analysis

We collected information for 2,251 past ICO projects, including the white papers, website information, GitHub repositories at the time of ICO, and founding teams. We obtained the data from various providers including CryptoCompare,⁷ CoinMarket-Cap⁸ and CoinCheckup.⁹

3.1 Analysis on White Papers

The white paper is a crucial part of an ICO project. It describes how the crowdfunding is intended to work, such as the landscape of the ICO project, how the tokens will be allocated or how the crowd-funded money will be spent. Out of the 2,251 ICO

⁵Quoted from https://en.wikipedia.org/ wiki/Cryptocurrency.

⁶https://en.wikipedia.org/wiki/

Initial_coin_offering

⁷http://cryptocompare.com/

⁸https://coinmarketcap.com/

⁹http://coincheckup.com/

- 1. sample $\theta^m \sim Dir(\alpha)$
- 2. sample $\phi^k \sim Dir(\beta)$
- 3. for each white paper $m \in [1, M]$:
 - (i) sample topic $z \sim multinomial(\alpha)$
 - (ii) for each word w in document msample $w \sim multinomial(\beta)$

Figure 5: The generative model for running the LDA model on the collected white papers.

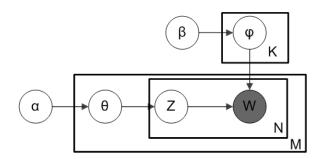


Figure 6: Overview of the LDA model. Suppose that we have M white papers, K topics and V different words. Each white paper $m \in M$ is characterized by a document-topic distribution θ , which is a $M \times K$ matrix. Each topic $k \in K$ is characterized by a topic-word distribution ϕ , which is a $K \times V$ matrix.

projects, we were able to obtain 1,317 white papers. We transform white paper PDFs to texts using the PDFMiner API.¹⁰

#Doc	Ave Word	Std Word	Max Word	Min Word
1,317	7,834	7,060	13,721	685
#Doc	Ave Sent	Std Sent	Max Sent	Min Sent
1,317	953	1,434	6,228	38

Table 1: Statistics for publicly available ICO projects: average/min/max/standard deviation for number of words and number of sentences in a white paper.

We show the statistics for ICO white papers in Table 1, including average, standard deviation, maximum and minimum numbers of words and sentences in the white paper. A conspicuous feature of Table 1 is the high variance in the length of white papers, with a maximum of 6,228 sentences and a minimum of 38. More concretely, the number of sentences in 10 randomly sampled white papers is [886, 143, 38, 967, 3379, 6228, 496, 2057, 3075, 298]. Though the length of a white paper does not necessarily reflect the quality of an ICO project, we can see the large variance in content among ICO white papers. **LDA** We run a Latent Dirichlet Allocation (LDA) model (Blei et al., 2003) on the collected white papers. LDA is a generative statistical model that explains text documents with word clusters called "topics" based on word-to-word co-occurrence. Each document is presented as a probabilistic distribution of latent topics, and each latent topic is characterized by a probabilistic distribution over words. The generative process of LDA is shown in Figure 5 and the figure of this process is illustrated in Figure 6.

We use collapsed Gibbs sampling and run 100 iterations on the dataset. We show top words for different LDA topics in Table 2, along with the white papers/cryptocurrencies that are assigned to that topic with the highest probability.

We can see a clear semantic domain represented by each topic: ICOs for gambling, games, medical care, religion, machine-networks, cryptography, insurance, etc.

3.2 Founding-Teams

Out of 2,251 ICO projects, we were able to collect the information of 1,230 founding teams. The following passage illustrates the type of descriptions used for founding teams in our dataset:

Justin Sun, born in 1990, master of University of Pennsylvania, bachelor of Peking University, founder and CEO of mobile social application Peiwo and TRON, the former chief representative for Greater China of Ripple. 2011 Asia Weekly Cover People; 2014 Davos Global Shaper; 2015 CNTV new figure of the year; 2017 Forbes Asia 30 under 30 entrepreneurs; 2015/2017 Forbes China 30 Under-30s; The Only Millennial Student in the first batch of entrepreneurs at Hupan University, an elite business school established by Jack Ma, the founder of Alibaba Group.

3.2.1 Extracting Features from Bios

We aim to automatically extract the most important characteristics from bios of founding team members. We treat this as an NLP *tagging* problem (Toutanova et al., 2003; Huang et al., 2015; Miller et al., 2004; Tjong Kim Sang and De Meulder, 2003). Most tagging models are supervised or semi-supervised approaches, which require first designing annotation guidelines (including select-

¹⁰https://github.com/euske/pdfminer

topic1	topic2	topic3	topic4	topic5	topic6
bet	doctor	jesus	cryptocurrency	purchase	game
bets	medical	motherland	hash	consumer	casino
gambling	medicalchain	christ	cryptonote	goods	gaming
blackjack	health	buddhist	key	wages	gamemaker
player	patients	john	crypto	prices	virtual
lounge	clinical	christians	security	finance	weapons
dicing	alzheimer	mothership	private	deficit	play
poker	records	church	scratchpad	pay	gift
seed	healthcare	mediation	charitable	transaction	equipment
gamble	diabetes	buddha	signature	cost	player
Ethbet ¹¹	Medicalchain ¹²	Jesus ¹³	Tokenbox ¹⁴	Bitserial ¹⁵	Funfair ¹⁶
Edgeless ¹⁷	Ai-doctor ¹⁸	Lotos ¹⁹	Biblepay	GoldReward ²⁰	Enjin ²¹

Table 2: Top words for different LDA topics, along with cryptocurrencies that are assigned to this topic.

ing an appropriate set of types to annotate), then annotating a large corpus.

We define 5 categories of tags: born-date, university, degree, companies and awards received. We annotated 500 bios of different people and split the dataset into 0.8/0.1/0.1 for training, dev and testing. Features we employ include:

- Word level features:
 - Unigrams, Bigrams
 - Word window size of 3
 - POS features
 - NER features
- Letter level word features
 - Starts with a capital letter?
 - Has all capital letters?
 - Has all lower case letters?
 - Has non initial capital letters?
 - Has numbers?
 - Is all numbers?
 - Letter prefixes and suffixes
- Dictionaries
 - A dictionary of world companies. We use Freebase API²² to augment the dataset by using synonyms.
 - A dictionary of world universities. Freebase API is used as well.

POS features and NER features are pre-extracted using the Stanford NLP toolkit (Toutanova et al., 2003; Manning et al., 2014).

We use a CRF-based tagging model (Toutanova et al., 2003; Huang et al., 2015; Lafferty et al., 2001). Accuracy for each category is shown in Table 3.

born-date	0.952
university	0.985
degree	0.892
company	0.912
award	0.842
all	0.947

Table 3: Tagging accuracy for analyzing bios of ICO founding teams.

4 ICORATING: A supervised-learning model

In this section, we detail the deep learning model for ICO rating. The model uses very little prior knowledge about ICO projects, but rather learns the importance of various features from the collected real-world dataset.

4.1 ICORATING, a supervised-learning-based rating model

The model we use here is a supervised learning model. In a standard supervised-learning setting, we wish to find a model F, that maps an input x to an output y:

$$y = F(x) \tag{1}$$

Input The input x is an ICO project, which includes different aspects of its publicly available information.

Output The output $y \in \{0, 1\}$ is a binary variable indicating whether an ICO project is a scam. We use a learning model to predict the proportional price change of any given currency after a year of its ICO. Out of the collected 2,251 projects, we are able to collect the information of 1,482 projects

²²https://developers.google.com/ freebase/v1/

with known price history and ICOs conducted at least one year before this work was done.

At training time, we use the price change of an ICO project in a year as training signals, trying to predict this price change given its ICO information. The predicting function F is learned by maximizing the L2 distance between the predicted price change and the gold-standard price change:

$$c = \text{sigmoid}(\frac{\text{price}(t)}{\text{price}(0)})$$

$$\hat{c} = F(x) \qquad (2)$$

$$L = \sum_{(x,c)} ||\hat{c} - c||^2$$

where t = a year, and price(t) denotes the price of a currency after one year of its ICO.

At test time, we can use F(x) to predict the price change, and think a project is a scam if the predicted price is less than m percent of its ICO price:

$$y = \begin{cases} 1 & \text{if } \frac{\text{price}(t)}{\text{price}(0)} \le m\\ 0 & \text{otherwise} \end{cases}$$
(3)

m can be set as requested. In this paper it is set to 0.01, 0.1 and 1.

We split the obtained ICO projects into training, dev, and testing in a 0.8/0.1/0.1 ratio. For each value of m, an ICO project x in the training dataset is paired with a gold-standard label y. y is a binary value, indicating whether the project x is a scam project. The value of y can be different with respect to different split bar m.

To note, it is inevitably easier to use the L2 distance between predicted prices and gold-standard prices for evaluation. But the value of this L2 distance looks more obscure to the readers/investors. We thus transform the predicted price change to a more interpretable binary value y, in which case the evaluation can be transformed to whether a model is able to correctly predict a scam ICO project.

4.2 Features

One of the key parts in supervised learning models is how to represent the input x. In this subsection, we will detail how we transform each aspect of an ICO (e.g., white paper, founding team, website) into a machine-readable vector h_x .

4.2.1 White papers

We transform each white paper into a vector representation using deep learning methods. Each white paper d consists a sequence of sentences $s, D = \{s_1, s_2, ..., s_{n_D}\}$, where n_D denotes the number of sentences in the current white paper s. Each sentence s consists of a sequence of words $w, s = \{w_1, w_2, ..., w_{n_s}\}$, where n_s denotes the number of words in sentence s. Each word w is associated with a vector e_w .

We adopt a hierarchical LSTM model (Serban et al., 2017; Li et al., 2015b) to map a white paper D to a vector representation h_D . We first obtain representation vectors at the sentence level by passing the vectors e_w for each sentence's words through four layers of LSTMs (Hochreiter and Schmidhuber, 1997; Gers et al., 1999). An LSTM associates each timestep with an input, memory and output gate, respectively denoted as i_t , f_t and o_t . For notational clarity, we distinguish e and h, where e_t denotes the vector for individual text units (e.g., words or sentences) at time step t while h_t denotes the vector computed by the LSTM model at time t by combining e_t and h_{t-1} . σ denotes the sigmoid function. The vector representation h_t for each time step t is given by:

$$\begin{bmatrix} i_t \\ f_t \\ o_t \\ l_t \end{bmatrix} = \begin{bmatrix} \sigma \\ \sigma \\ \sigma \\ tanh \end{bmatrix} W \cdot \begin{bmatrix} h_{t-1} \\ e_t \end{bmatrix}$$
(4)

$$c_t = f_t \cdot c_{t-1} + i_t \cdot l_t \tag{5}$$

$$h_t^s = o_t \cdot c_t \tag{6}$$

where $W \in \mathbb{R}^{4K \times 2K}$ The vector output at the ending time-step is used to represent the entire sentence as

$$e_s = h_{end_s}^w \tag{7}$$

The representation e_D for the current document/paragraph D is obtained by sum over the presentation of all its containing sentences:

$$e_D = \frac{1}{n_D} \sum_{s \in D} e_s \tag{8}$$

The best values for the LSTM parameters are unknown. The most straightforward way to learn the LSTM parameters is directly through the objective function in Eq. 2. Unfortunately, training an LSTM model on a few thousand examples can easily lead to overfitting. We thus adopt an unsupervised approach, in which we train a skip-thought model (Kiros et al., 2015; Tang et al., 2017). The skip-thought model is an encoder-decoder model

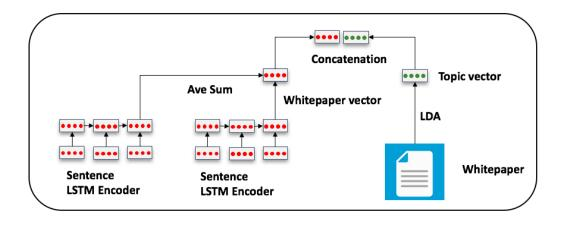


Figure 7: Transforming a white paper to a vector representation .

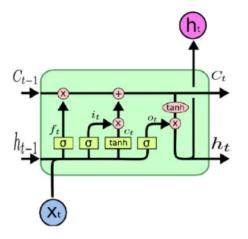


Figure 8: An illustration of a LSTM cell. Picture from Stratio RNN blog.²⁴

based on sequence-to-sequence generation techniques (Sutskever et al., 2014; Luong et al., 2015; Chung et al., 2014). The parameters of the LSTM are trained to maximize the predicted probability of each word in neighboring sentences given the current sentence. Our skip-thought model is exactly the same as Kiros et al. (2015) with the only difference being that word embeddings are initialized using 300-dimensional Glove vectors (Pennington et al., 2014). Given a pre-trained auto-encoder, we use the encoder to obtain sentence level representations using Eqs. 3, 4 and 5, then obtain documentlevel representations using Eq. 8.

We also use the topic weights from the LDA model as white paper features. Let K be the number of LDA topics, which is 50 in this work. Each document can be represented as a vector describing a multinomial distribution over the 50 topics. We concatenate the deep learning vector and the LDA vector. The entire process is illustrated in Figure 7.

4.3 Founding Teams

We map the founding team of an ICO project to the following features:

Neural Network Features Again, we use a hierarchical neural model to map the bios of founding teams to a neural vector representation.

Manually Designed Features For each person, we obtained his or her full name, fed the name into the Google+ API,²⁵ and crawled the information. One key challenge here is that one name can be mapped to multiple Google+ accounts. We assume a person's name is correctly mapped to a Google+ account if the company extracted from this person's bio can be found in their Google+ account.

Based on the information extracted (both from Section 3.2 and crawled Google+ accounts), we include the following features:

- Whether founding team's bios can be found
- Degree
- Company the person previously works for
- Age
- Number of jobs the person had in the past 3 years before ICO
- Whether the person is involved in other ICO projects

4.4 **Project Websites**

We crawled the websites of each project and were able to retrieve information from 1,087 project websites. We map the website text to a vector representation using a hierarchical LSTM as described above. We also use a binary feature indicating whether an ICO project has a website.

²⁵https://developers.google.com/+/api/

4.5 GitHub Accounts

We crawled the GitHub repository (if it exists) of each ICO project. A binary variable indicating whether an ICO project has a GitHub repository is included in the feature vector. We handle GitHub README files similarly to the white papers, using an encoder-decoder model to map the file to a vector representation. Additional features include the number of branches, the number of commits, the total lines of code, and the total number of files. We only consider the version before the time of ICO.

4.6 Other Features

Additional features we consider include:

- Platform, e.g., ETH.
- Total supply.
- Unlimited or hard cap: an unlimited cap allows investors to send unlimited funding to the projects ICO wallet.

4.7 Regression

By concatenating white paper features, founding team features, website features and GitHub features, each ICO project x is associated with a vector h_x . The predicted price change \hat{c} is given by:

$$\hat{c} = \frac{\exp(w^T h_x)}{1 + \exp(w^T h_x)} \tag{9}$$

w is the weight vector learned through Eq. 2 with stochastic gradient decent (Bottou, 2010) using with batch size set to 30. L_2 regularization is added. The number of iterations is treated as a hyperparameter to be tuned on the dev set.

5 Experiments

We present experimental results and qualitative analysis in this section.

5.1 Results

Tables 4, 5 and 6 present results for scam ICO project identification with respect to different values of scam bar m. As the value of m increases from 0.01 to 0.1, then to 1, the proportion of the scam projects increases, giving progressively higher precision and lower recall. The white paper and GitHub repository are the most important two classes of features, achieving approximate F1 scores of 0.7 when m is set to 0.1 and 0.5. By adding more features, we are able to get progressively better precision and recall. The model

Feature type	Precision	Recall	F1
white paper	0.26	0.92	0.41
GitHub	0.24	0.93	0.38
founding team	0.24	0.72	0.36
website	0.22	0.75	0.34
white paper +	0.34	0.93	0.49
GitHub	0.34	0.95	0.49
white paper +			
GitHub +	0.36	0.94	0.52
founding team			
white paper +			
GitHub +			
founding team +	0.37	0.95	0.53
website +			
other features			

Table 4: Results for identifying scam ICO projects with the scam bar m is set to 0.01. The proportion of positive (scam) data points is 5.2%.

Feature type	Precision	Recall	F1
white paper	0.62	0.75	0.68
GitHub	0.56	0.76	0.64
founding team	0.41	0.72	0.52
website	0.42	0.68	0.52
white paper +	0.70	0.80	0.75
GitHub	0.70	0.00	
white paper +			
GitHub +	0.72	0.82	0.76
founding team			
white paper +			
GitHub +			
founding team +	0.73	0.84	0.78
website +			
other features			

Table 5: Results for identifying scam ICO projects with the scam bar m is set to 0.1. The proportion of positive (sam) data points is 28%.

achieves 0.83 precision, 0.77 recall and 0.80 F1 score in predicting scam ICO projects in the m = 1 setting, when all features are considered.

5.2 Qualitative Analysis

We need to rationalize the output from the model. Deep learning models are hard to be rationalized directly (Lei et al., 2016; Mahendran and Vedaldi, 2015; Weinzaepfel et al., 2011; Vondrick et al., 2013). This is because neural network models operate like a black box: using vector representations (as opposed to humaninterpretable features) to represent inputs, and applying multiple layers of

Feature type	Precision	Recall	F1
white paper	0.72	0.69	0.70
GitHub	0.74	0.68	0.71
founding team	0.65	0.60	0.62
website	0.63	0.59	0.61
white paper + GitHub	0.77	0.74	0.75
white paper + GitHub + founding team	0.80	0.76	0.78
white paper + GitHub + founding team + website + other features	0.83	0.77	0.80

Table 6: Results for identifying scam ICO projects with the scam bar m is set to 1. The proportion of positive (sam) data points is 47%.

non-linear transformations.

Various techniques have been proposed to make neural models interpretable (Koh and Liang, 2017; Montavon et al., 2017; Mahendran and Vedaldi, 2015; Li et al., 2015a, 2016). The basic idea of these models is to build another learning or visualization model on top of a pre-trained neural model to for interpretation. We adopt two widely used methods for neural model visualization purposes:

First-derivative Saliency has been widely used for visualizing and understanding neural models (Montavon et al., 2017; Simonyan et al., 2013; Li et al., 2015a). The basic idea of this saliency method is to compute the contribution of each cell/feature/representation to the final decision using the derivative of the final decision with respective to an input feature.

More formally, for a supervised model, an input x is associated with a class label y. A trained neural model associates the pair (x, y) with a score $S_y(x)$. The saliency w(e) of any feature e is given by:

$$w(e) = \left|\frac{\partial S_y(x)}{\partial(e)}\right| \tag{10}$$

Suppose that one aspect (denoted by a, e.g., whitepaper) of an ICO project is represented by a vector $e \in vector(a)$. For example, the vector for a whitepaper is the concatenation of its topic vector output from LDA and the neural vector output from the hierarchical LSTM model. The saliency of the aspect a is thus the average sum of its containing

vector units:

$$w(a) = \frac{1}{|\operatorname{vector}(a)|} \sum_{e \in \operatorname{vector}(a)} w(e) \qquad (11)$$

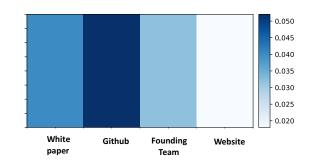


Figure 9: Heat map of whitepaper, github, founding team and website.

The saliency of different four aspects are illustrated in Figure 9. As can be seen, whitepaper and github are the most salient aspects.

Feature Erasing One problem with the firstderivative saliency method is that it is able to show which feature is important (in other words, salient), but cannot tell how positively or negatively a particular feature contributes to a decision. We thus adopt the representation erasing strategy for neural model visualization, which has been used in a variety of previous work (Li et al., 2016). The basic idea of this method is as follows: how much a feature/cell/representation contributes to a decision is determined by the negative effect of erasing pieces of the representation.

More formally, for a pre-trained supervised model, S(x, y = 1) denotes the score that the label of scam project is assigned to the input x. $S(x \neg e, y = 1)$ denotes the score that the label of scam project is assigned to the input x with feature e being erased. If e is a significant feature that leads the input ICO project x to be a scam, S(x, y = 1) should be larger than $S(x \neg e, y = 1)$. Let w(e, y = 1) denote the influence of feature e on class y = 1 (a scam ICO project), which is given as follows:

$$w(e, y = 1) = \frac{S(x, y = 1) - S(x \neg e, y = 1)}{S(x \neg e, y = 1)}$$
(12)

A negative value of w(e, y = 1) means feature e positively contributes to the input x being thought as a scam project. By computing the derivative with respect to each LDA topic, we are also able to

Score
-1.62
-1.23
-1.17
-0.81
-0.23
-0.12
-0.02
0.14
0.22
0.28

Table 7: Scam score for human-labeled LDA topic. Larger value means unless likely to be scam project.

rank LDA topics by the risking of being a scam. We manually labeled 10 LDA topics, each of which has a clear meaning. We compute the influence score of each human-defined topic, as can be seen in Table 7. ICOs on gaming, gambling and entertainment are more likely to scams than exchange, payment and smart contract.

6 Conclusion

ICOs have become one of the most controversial topics in the financial world. For legitimate projects, they provide fairness in crowdfunding, but a lack of transparency, technical understanding and legality gives unscrupulous actors an incentive to launch scam ICO projects, bringing significant loss to individual investors and making the world of cryptofinance fraught with danger.

In this paper, we proposed the first machine learning-based scam-ICO identification system. We find that a well designed neural network system is able to identify subtle warning signs hidden below the surface. By integrating different types of information about the ICO, the system is able to predict whether the price of an cryptocurrency will go down. We hope the proposed system will help investors identify scam ICO projects and attract more academic and public-sector work investigating this problem.

References

- David M Blei, Andrew Y Ng, and Michael I Jordan. 2003. Latent Dirichlet allocation. *Journal of Machine Learning Research* 3(Jan):993–1022.
- Léon Bottou. 2010. Large-scale machine learning with stochastic gradient descent. In *Proceedings of COMPSTAT*'2010, Springer, pages 177–186.

- Biz Carson. 2014. Two us banks are ready to embrace the ripple protocol, allowing instant global money transfers. *Gigaom*.
- Usman Chohan. 2017. Initial coin offerings (icos): Risks, regulation, and accountability .
- Junyoung Chung, Caglar Gulcehre, KyungHyun Cho, and Yoshua Bengio. 2014. Empirical evaluation of gated recurrent neural networks on sequence modeling. *arXiv preprint arXiv:1412.3555*.
- J Dienelt. 2016. Understanding ethereum. *New York, NY: CoinDesk*.
- Cynthia Dwork and Moni Naor. 1992. Pricing via processing or combatting junk mail. In *Annual International Cryptology Conference*. Springer, pages 139– 147.
- Felix A Gers, Jürgen Schmidhuber, and Fred Cummins. 1999. Learning to forget: Continual prediction with LSTM.
- Jorge Go. 2017. Neo: The vanguard of a digitized china. *Titan Digital Asset Group*.
- Stan Higgins. 2017. Sec: Us securities laws 'may apply' to token sales. *New York, NY: CoinDesk*.
- Sepp Hochreiter and Jürgen Schmidhuber. 1997. Long short-term memory. *Neural Computation* 9(8):1735–1780.
- Zhiheng Huang, Wei Xu, and Kai Yu. 2015. Bidirectional LSTM-CRF models for sequence tagging. *arXiv preprint arXiv:1508.01991*.
- Ryan Kiros, Yukun Zhu, Ruslan R Salakhutdinov, Richard Zemel, Raquel Urtasun, Antonio Torralba, and Sanja Fidler. 2015. Skip-thought vectors. In Advances in Neural Information Processing Systems. pages 3294–3302.
- Pang Wei Koh and Percy Liang. 2017. Understanding black-box predictions via influence functions. arXiv preprint arXiv:1703.04730.
- John Lafferty, Andrew McCallum, and Fernando CN Pereira. 2001. Conditional random fields: Probabilistic models for segmenting and labeling sequence data.
- Tao Lei, Regina Barzilay, and Tommi Jaakkola. 2016. Rationalizing neural predictions. *arXiv preprint arXiv:1606.04155*.
- Jiwei Li, Xinlei Chen, Eduard Hovy, and Dan Jurafsky. 2015a. Visualizing and understanding neural models in nlp. *arXiv preprint arXiv:1506.01066*.
- Jiwei Li, Minh-Thang Luong, and Dan Jurafsky. 2015b. A hierarchical neural autoencoder for paragraphs and documents. *arXiv preprint arXiv:1506.01057*.
- Jiwei Li, Will Monroe, and Dan Jurafsky. 2016. Understanding neural networks through representation erasure. *arXiv preprint arXiv:1612.08220*.

- Minh-Thang Luong, Hieu Pham, and Christopher D Manning. 2015. Effective approaches to attentionbased neural machine translation. *arXiv preprint arXiv:1508.04025*.
- Aravindh Mahendran and Andrea Vedaldi. 2015. Understanding deep image representations by inverting them.
- Christopher Manning, Mihai Surdeanu, John Bauer, Jenny Finkel, Steven Bethard, and David McClosky. 2014. The Stanford CoreNLP natural language processing toolkit. In *Proceedings of the 52nd Annual Meeting of the Association for Computational Linguistics: System Demonstrations.* pages 55–60.
- Scott Miller, Jethran Guinness, and Alex Zamanian. 2004. Name tagging with word clusters and discriminative training. In *Proceedings of the Human Language Technology Conference of the North American Chapter of the Association for Computational Linguistics: HLT-NAACL 2004.*
- Grégoire Montavon, Wojciech Samek, and Klaus-Robert Müller. 2017. Methods for interpreting and understanding deep neural networks. *Digital Signal Processing*.
- Satoshi Nakamoto. 2008. Bitcoin: A peer-to-peer electronic cash system .
- Jeffrey Pennington, Richard Socher, and Christopher Manning. 2014. Glove: Global vectors for word representation. In *Proceedings of the 2014 conference on empirical methods in natural language processing (EMNLP)*. pages 1532–1543.
- Iulian Vlad Serban, Alessandro Sordoni, Ryan Lowe, Laurent Charlin, Joelle Pineau, Aaron C Courville, and Yoshua Bengio. 2017. A hierarchical latent variable encoder-decoder model for generating dialogues. In AAAI. pages 3295–3301.
- Karen Simonyan, Andrea Vedaldi, and Andrew Zisserman. 2013. Deep inside convolutional networks: Visualising image classification models and saliency maps. *arXiv preprint arXiv:1312.6034*.
- Aaron Stanley. 2017. Unpacking the big promises behind a possible blockchian contender. *New York, NY: CoinDesk*.
- Ilya Sutskever, Oriol Vinyals, and Quoc V Le. 2014. Sequence to sequence learning with neural networks. In *Advances in neural information processing systems*. pages 3104–3112.
- Shuai Tang, Hailin Jin, Chen Fang, Zhaowen Wang, and Virginia R de Sa. 2017. Rethinking skipthought: A neighborhood based approach. *arXiv* preprint arXiv:1706.03146.
- Erik F Tjong Kim Sang and Fien De Meulder. 2003. Introduction to the CoNLL-2003 shared task: Language-independent named entity recognition. In *Proceedings of the Seventh Conference on Natural*

Language Learning at HLT-NAACL 2003-Volume 4. Association for Computational Linguistics, pages 142–147.

- Kristina Toutanova, Dan Klein, Christopher D Manning, and Yoram Singer. 2003. Feature-rich part-ofspeech tagging with a cyclic dependency network. In Proceedings of the 2003 Conference of the North American Chapter of the Association for Computational Linguistics on Human Language Technology-Volume 1. Association for Computational Linguistics, pages 173–180.
- Pavel Vasin. 2014. Blackcoins proof-of-stake protocol v2. URL: https://blackcoin. co/blackcoin-posprotocol-v2-whitepaper. pdf.
- Carl Vondrick, Aditya Khosla, Tomasz Malisiewicz, and Antonio Torralba. 2013. Hoggles: Visualizing object detection features. In *Computer Vision (ICCV), 2013 IEEE International Conference on*. IEEE, pages 1–8.
- Philippe Weinzaepfel, Hervé Jégou, and Patrick Pérez. 2011. Reconstructing an image from its local descriptors. In *Computer Vision and Pattern Recognition (CVPR), 2011 IEEE Conference on.* IEEE, pages 337–344.