

Energy Efficiency of Opportunistic Device-to-Device Relaying Under Lognormal Shadowing

S. M. Zafaruddin, *Member, IEEE*, Jan Plachy, *Student Member, IEEE*, Zdenek Becvar, *Senior Member, IEEE*, and Amir Leshem, *Senior Member, IEEE*

Abstract

Energy consumption is a major limitation of low power and mobile devices. Efficient transmission protocols are required to minimize an energy consumption of the mobile devices for ubiquitous connectivity in the next generation wireless networks. Opportunistic schemes select a single relay using the criteria of the best channel and achieve a near-optimal diversity performance in a cooperative wireless system. In this paper, we study the energy efficiency of the opportunistic schemes for device-to-device communication. In the opportunistic approach, an energy consumed by devices is minimized by selecting a single neighboring device as a relay using the criteria of minimum consumed energy in each transmission in the uplink of a wireless network. We derive analytical bounds and scaling laws on the expected energy consumption when the devices experience log-normal shadowing with respect to a base station considering both the transmission as well as circuit energy consumptions. We show that the protocol improves the energy efficiency of the network comparing to the direct transmission even if only a few devices are considered for relaying. We also demonstrate the effectiveness of the protocol by means of simulations in realistic scenarios of the wireless network.

Index Terms

S. M. Zafaruddin and Amir Leshem are with Faculty of Engineering, Bar-Ilan University, Ramat Gan 52900, Israel (email: {smzafar, leshema}@biu.ac.il). Jan Plachy and Zdenek Becvar are with Dpt. of Telecommunication Eng., Faculty of Electrical Engineering, Czech Technical University in Prague, Czech Republic (email: {jan.plachy, zdenek.becvar}@fel.cvut.cz). This work was supported by Grant No. 8G15008 funded by MEYS in the framework of the Czech-Israel project MSMT-10795/2015-1 and by the Israeli Ministry of Science and Technology under grant 3-13038 for cooperation with the Czech Republic, and by ISF grant 903/2013. S. M. Zafaruddin was partially funded by the Israeli Planning and Budget Committee (PBC) post-doctoral fellowship.

5G, device to device (D2D) communications, energy efficiency (EE), log-normal shadowing, opportunistic carrier sensing, relaying.

I. INTRODUCTION

The upcoming 5G technology is expected to deliver high-speed data transmission in order of tens of Gbps [1], [2]. This will improve the quality of service of existing multimedia applications and will pave the way for more ambitious applications such as Tactical Internet, Internet of Things (IoT), Internet of vehicles (IoV), Machine to Machine (M2M) communications, and e-healthcare [3]. These rate-demanding services are highly energy-consuming and would increase run-time usage of devices. The devices are equipped with batteries of a limited capacity, which can quickly run down if the energy consumption is not addressed properly. Efficient transmission protocols are needed to reduce the energy consumption of mobile devices since improvement in battery capacity is unable to keep pace with increasing power dissipation of signal processing and transmission circuits. In addition to conventional quality of service parameters, such as spectral efficiency and latency, also energy efficiency (measured in bits/Joule) has become an important feature of wireless networks [4], [5], [6].

Optimized allocation of resources (typically bandwidth and power) provides substantial energy efficiency gains, however, at the cost of throughput reduction for various wireless systems [7]–[11]. To improve the energy efficiency of wireless networks, cooperative relaying techniques have been investigated (see, e.g., [12]–[14]) and energy-efficient multi-relay selection schemes with power control have been proposed (see, e.g., [15]–[17]). However, the energy efficiency in cooperative communication can degrade as the number of cooperators rises [18]. In this paper, we focus on analyzing a protocol with a single-relay selection that minimizes the transmission energy and increase the energy efficiency of all devices in a wireless network.

The single relay-based cooperative transmission provides significant performance improvement by exploiting diversity from spatially distributed nodes in a wireless network [19]–[25]. The criteria for relay selection is based on the quality of channel or the signal to noise ratio (SNR) at the relays. This scheme is very popular when attempting to minimize transmission energy and maximize the lifetime of wireless sensor networks in particular [26]–[32]. It is noted that the state of the art cooperative schemes select a single device from the whole network which increases overhead energy and latency of the network, especially in a large network setup. Further, low

complexity distributed relay selection protocols are desirable since computational complexity and the overhead of the optimal centralized scheduling are extremely high.

In recent years, distributed solutions for resource allocation problems have been proposed using opportunistic carrier sensing [27], [29], [30], [33]–[37]. In [32], a power allocation is used to optimize either the energy consumption per bit or the lifetime of the network. The distributed implementation of this protocol exploits the timer-based relay selection proportional to the instantaneous channel [19]. It should be noted that a relay scheduling scheme with power control requires a solution involving linear programs at each node. Moreover, the circuit power consumption is not considered in these papers, so that the solution may be sub-optimal. It is noted that when the operating transmission range is relatively small, the power consumed in the baseband processor and in other components in the RF chain might be much greater than the power consumed by the transmitter power amplifier. Moreover, minimizing transmission power does not correspond directly to reduction in energy consumption due to energy consumption in the circuitry of the device [6].

Device to device (D2D) communication has emerged as a potential technique to reduce the energy consumption of mobile networks and is considered as one of the key techniques for the LTE (Long Term Evolution) based cellular networks [38]–[41]. The D2D communication enables devices to directly communicate with each other without transversing the data through a base station (BS). Recent works [42]–[46] show that the devices can work as relays to avoid deployment and maintenance of conventional relays. Relay assisted D2D can leverage maximum potential of the D2D communication in various practical scenarios, such as when the distances between D2D pairs are longer or when the devices experience strong fading. In this context, an opportunistic scheduling of devices is shown to perform well for improved spectral efficiency [42]. The authors in [45] provide a geometrical zone for energy efficient D2D relaying. Furthermore, an experimental analysis of out-band D2D relaying scheme is presented to integrate D2D communications in cellular network [46]. Performance for D2D communication under different fading environments is recently investigated (see [47], [48], and references therein). In [49], the author investigated the performance of opportunistic techniques for average signal-to-noise ratio improvements in wireless sensor network under large scale channel effects. The log-normal shadowing environment is common in various practical scenarios including shopping malls, offices, university building [50].

In this paper, we analyze the opportunistic relaying in the paradigm of D2D communication and

study the opportunistic schemes with a single relay selection to minimize energy consumption of the devices in a wireless network. The D2D communication ensures that the energy consumed for the data relaying is negligible, and that the selection of the relaying device exploits the diversity from neighboring devices in order to minimize the energy consumed by the devices for forwarding the data to the BS. The opportunistic device-select relaying (DSR) protocol selects a single device based on an instantaneous transmission energy including the energy consumed in the circuitry of the devices and overhead energies required for relay selection. The DSR is implemented in a distributed way using the opportunistic carrier sensing algorithm for the selection of the device. This builds on the single hop protocol developed in [30], with a proper adaptation to the two-hop case as well as an adaptation of the opportunistic scheduling considering the transmission energy.

We derive closed form analytical bounds law on the expected energy consumption of the DSR protocol where the devices experience log-normal shadowing as well as path loss inside a building or densely populated areas with respect to the BS whereas the devices close to the source device experiences strong signal under Rayleigh fading channel. We also derive a scaling law on the expected energy consumption with respect to the number of devices, and show that the proposed scheme improves the energy efficiency of the network comparing to the direct communication using only few devices of the network. A simple power control at the relays is presented to minimize the transmission energy. Finally, we demonstrate the effectiveness of the protocols with a numerical analysis, using parameters from realistic mobile networks, and we compare it to state of the art solutions.

The rest of this paper is organized as follows. Section II defines the system model. The proposed protocol for D2D relaying is described in Section III. Performance analysis of the DSR protocol is presented in Section IV. Section V provides performance evaluation using common scenarios considered for cellular networks. Section VI concludes the paper.

II. SYSTEM MODEL

We consider a single-cell network in which a BS serves N single-antenna devices, which are uniformly distributed in the network. We consider data transmission to the BS in the uplink direction. We consider the wireless network where the devices experience log-normal shadowing as well as path loss inside a building or densely populated areas with respect to the BS. This type of fading environment is common in various practical scenarios including shopping malls,

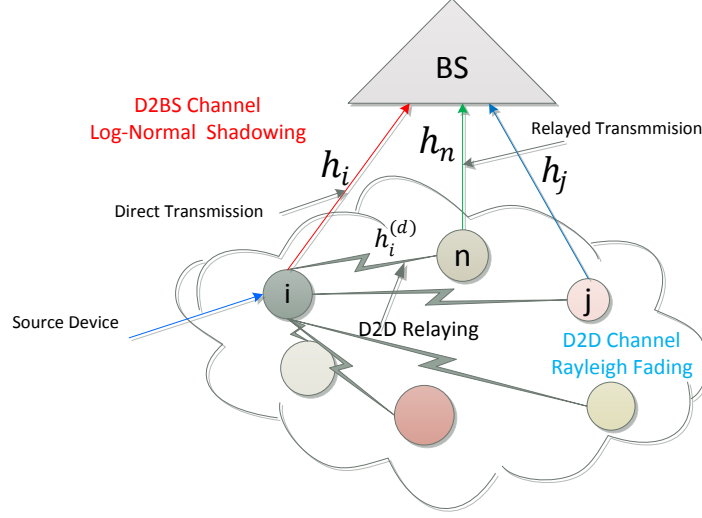


Fig. 1. D2D relaying in the uplink communication of a single cell network.

offices, university building, etc. These scenarios impose significant constraints and limitations on communication with the far away destination, because of the signal attenuation due to walls. This drawback becomes much more pronounced at high frequencies, such as millimeter-wave communications (a key enabler for next generation networks [51]), where quality of direct transmission is weak.

We focus on a two-hop transmission model, where a source device can either transmit data directly to the BS or relay the data to a nearby device, which forwards the data to the BS, as depicted in Fig. 1. In a transmission slot, all devices are allocated with a unique resource block (RB) by the BS to avoid inter-carrier interference between devices.

In the direct transmission, the received signal at the BS from the i -th source device is given as:

$$y^{\text{BS}} = \sqrt{P}h_i x_i + w, \quad (1)$$

where P is the transmit power, h_i is the channel response between the i -th device and the BS, x_i is the transmitted signal with unit power $\mathbb{E}[|x_i|^2] = 1$, and $w \sim \mathcal{CN}(0, N_0)$ is the zero-mean additive white Gaussian noise (AWGN) with power N_0 . The additive noise contains thermal noise and other interference terms (if any) which may increase the background noise level of the BS.

Since long term path loss dominates the short term fading, and over longer time scales Rayleigh fading is averaged out, we model the amplitude power $|h_i|^2$ as log-normal distributed:

$$|h_i|^2 = GR_i^{-\alpha_i} \cdot 10^{\frac{S_i}{10}}, \quad i = \{1, 2, \dots, N\} \quad (2)$$

where R_i is the distance from the i -th device to the BS, and α_i is the path loss coefficient. The term $S_i \sim \mathcal{N}(0, \sigma^2)$ is normal such that $10^{\frac{S_i}{10}}$ is log-normally distributed. The parameter σ is known as the dB spread or the shadowing factor. The term G is the normalizing factor for the path loss. Using (2), we can represent the log-normal fading channel as normal taking the logarithm of channel gain as: $10 \log_{10} |h_i|^2 = X_i \sim \mathcal{N}(10 \log_{10} R_i^{-\alpha} + 10 \log_{10} G, \sigma^2)$.

If the direct transmission is not energy-efficient (e.g. due to shadowing effect reflected in the channel h_i) the source device sends data to a relay device using D2D communication. The received signal at the n -th relay device is given as

$$y_n^{(d)} = \sqrt{P} h_i^{(d)} x_i + v, \quad (3)$$

where $h_i^{(d)}$ is the channel response between the i -th source device and the selected relay device, and v is AWGN with power N_0 including interference at the relay device. Since the quality of signal received at the relay is high, a DF protocol is used at the relay to transmit the data from the source device to the BS. It is noted that all devices use different RBs separated in time and frequency, and thus there is no interference even if a single relay device receives signal from multiple source devices as these are sent at different RBs.

We assume fading amplitude $|h_i^{(d)}|$ between the i -th source device and the relay device as Rayleigh distributed such that

$$|h_i^{(d)}|^2 = r_i^{-\alpha^{(d)}} \cdot F_i, \quad (4)$$

where F_i follows the exponential distribution, r_i is the distance from the i -th source device to the selected relay device, and $\alpha^{(d)}$ is the path loss exponent between them. Since devices are close each other in D2D communication, the relay devices receive signal at a very high SNR, and thus consume negligible energy compared with the direct transmission.

III. DESCRIPTION OF THE PROTOCOL

In this section, we describe the proposed protocol and the criteria used in which devices cooperate with each other to minimize transmission energy and to improve energy efficiency of the network. Although the description of the protocol can fit in many source-relay-destination

frameworks, we focus on an uplink communication of the wireless network. Without loss of generality, we assume that there is a single source device in every transmission slot.

A. Energy Consumption

We assume transmissions of packets with a fixed length of L bits in a RB transmitted by the device to the BS in each transmission slot. We assume that the fading channel is constant for the duration of the RB of the source device. We assume that all devices transmit with equal power P . We denote the circuit power by P_i^{ckt} for the i -th device. Since the power dissipated in the transmitter and receiver circuits is different for different devices, we assume that the circuit power transmission of the devices is uniformly distributed between P_{\min}^{ckt} and P_{\max}^{ckt} . We denote the initial energy of the i -th device by E_i^{in} .

Using (1), the energy consumed by the i -th source device to transmit its data directly to the BS is:

$$E_i = (P + P_i^{\text{ckt}}) \cdot \frac{L}{B \log_2(1 + \gamma_i)} = \frac{\eta_1}{10 \log_{10}(1 + \gamma_i)} + \frac{\eta_2 P_i^{\text{ckt}}}{10 \log_{10}(1 + \gamma_i)} \quad (5)$$

where B is the transmission channel bandwidth, $\eta_1 = 10 \log_{10}(2)PL/B$, $\eta_2 = \eta_1/P$, and $\gamma_i = \frac{|h_i|^2 P}{N_0}$ is the received signal-to-noise-ratio (SNR) at the BS when the signal is transmitted from the i -th device. Note, that as we assume the DF relaying, the energy is computed based on optimal coding scheme between the source and the relay, and a different rate is used for the second hop.

From (5), it can be seen that a minimization of the transmit power does not correspond to the minimum energy transmission. Here, we provide a simple optimal transmit power control strategy using local measurements. Using first order derivative of (5) with respect to P , an optimal transmit power P^* can be obtained using the solution of the following logarithmic equation:

$$\left(1 + \frac{|h_i|^2}{N_0} P^*\right) \log\left(1 + \frac{|h_i|^2}{N_0} P^*\right) = \frac{|h_i|^2}{N_0} (P^* + P_i^{\text{ckt}}) \quad (6)$$

This optimal transmit power minimizes the transmission energy in the presence of circuit power.

Using (3), the energy consumed by the D2D communication to relay a data of L bits is:

$$E_i^{(d)} = \frac{\eta_1^{(d)}}{\log_e(1 + \gamma_i^{(d)})} + \frac{\eta_2^{(d)} P_i^{\text{ckt}}}{\log_e(1 + \gamma_i^{(d)})} \quad (7)$$

where $\eta_1^{(d)} = \log_e(2)P^d L/B$, $\eta_2^{(d)} = \eta_1^{(d)}/P^{(d)}$, and $\gamma_i^{(d)} = \frac{|h_i^{(d)}|^2 P^{(d)}}{N_0^{(d)}}$ is the SNR at the relay device when the signal is transmitted from the i -th source device. Similarly, an optimal transmit power can be obtained for the relaying phase in the D2D communication.

B. Device Selection Metric

For the relay selection, we consider two main components of the energy consumption: energy $E_i^{(d)}$ computed in (7) for the D2D communication and energy E_i computed in (5) to transmit the data to the BS from the i -th relay device.

In contrast to the conventional relay selection schemes based on the SNR or fading channels [19], [52], the relay selection criteria for the proposed protocol is based on the total consumed energy as:

$$n = \underset{1 \leq i \leq N}{\operatorname{argmin}} \{E_i + E_i^{(d)} + E_{\text{ov}}^{\text{RELAY}}\}, \quad (8)$$

where $E_{\text{ov}}^{\text{RELAY}}$ is the overhead energy required for relay selection in the case of D2D communication. The dual-hop DSR selection criteria in (8) is useful when both hops are symmetric and consumes a similar amount of energy. However, the scenario considered in this paper is highly imbalanced in both the hops because the energy consumption of the D2D relaying (strong signal due to proximity of the devices) is lower than the energy consumed in the second hop (users are generally at a larger distance from the BS). Hence, the selection criteria in (8) is reduced to relay selection based on the energy consumption of the second hop only:

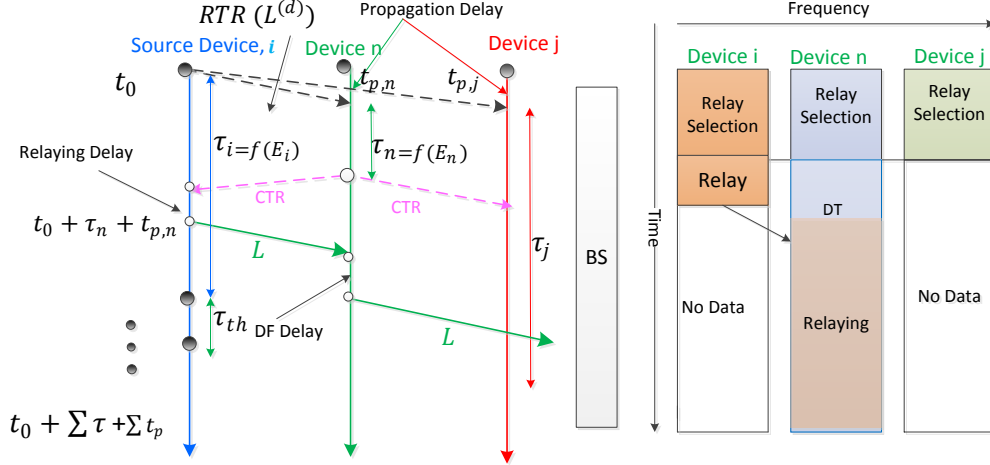
$$n = \underset{1 \leq i \leq N}{\operatorname{argmin}} \{E_i\}. \quad (9)$$

We define the single-hop selection criteria in (9) as the DSR. Since we use D2D communication in the first hop, the single hop relay selection in (9) is near-optimal and depends only on the channel quality between devices and the BS (which is available for the existing operation of the mobile network). This avoids energy overhead to estimate the channel using the request-to-send (RTS) signal in the first hop and clear-to-send (CTS) signal in the second hop as required in [32].

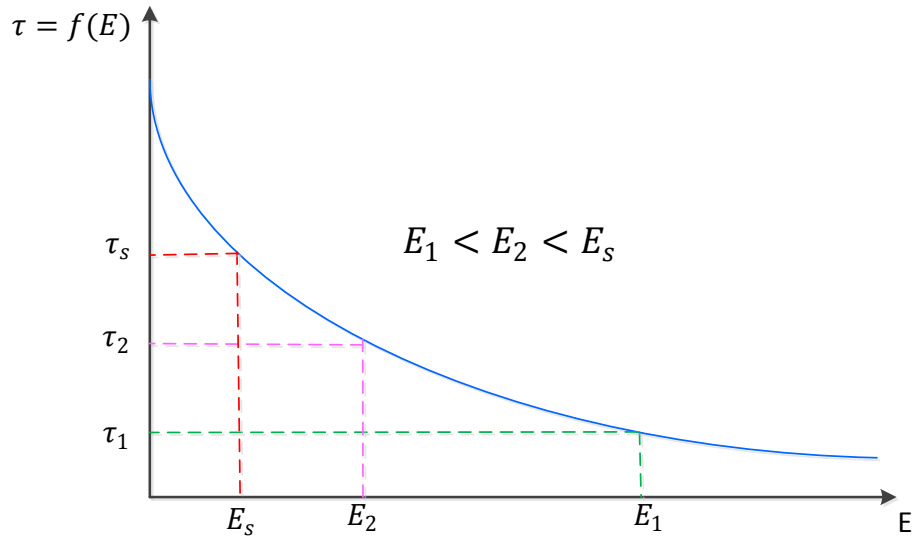
In what follows, we describe a low complexity implementation of DSR protocol since a centralized implementation of the protocols would be consuming large energy overhead due to control signaling.

C. Distributed Protocol

For distributed implementation of the proposed protocols, we use the back-off principle of the carrier sensing multiple access (CSMA) in the TCP/IP MAC layer supported with the transmission energy from the PHY. We define an increasing function $f(E)$ designed judiciously



(a) Timing diagram and resource block allocation.

(b) Function $f(E)$.Fig. 2. Schematic diagram of the DSR protocol for three devices with transmission energy $E_n < E_j < E_i$.

(see Fig. 2a) such that back-off time $\tau_i = f(E_i)$, $i = 1 \dots N$ of the devices computed with distinct energy index E_i , $i = 1 \dots N$ (given in equation (5)) provides enough back-off range to minimize collisions without incurring high delay by the use of τ . In the seminal paper, Blestsas

et. al [19] describe a timer-based distributed protocol for relay selection (controlled by the BS with RTS and CTS signals) using instantaneous channel information of both hops. Zhou et. al [32] use the protocol in [19] for the relay selection using power control at each relays for energy-efficient transmissions. Our protocol differs from [19], [32] as follows: (i) our protocol directly minimizes energy at each transmission instead of diversity gain for rate performance using the instantaneous channel [19] or power control [32]; (ii) no control signaling from the BS for relay selection is needed; (iii) our proposed protocol reduces hidden node problem due to the D2D communication. The developed DSR protocol is implemented in following steps (see Fig. 2):

1) **Request to Relaying (RTR):** First, the i -th source device sets its back-off time to $\tau_i = f(E_i)$ and broadcasts an RTR message (with fields such as user ID) with a transmit power to be received by the devices in close proximity. The transmit power for the RTR message can be controlled to minimize the overhead energy and avoid selecting relays incurring high energy consumption in relaying. It is noted that structure of RTR is quite different from RTS which contains many control bits. All the devices are capable to decode the RTR message with the CSI estimated using the RTR message if not known. The CSE is known if devices are already in the discovery mode complaint with the proximity services of 3GPP-LTE [53]. The RTR transmission costs an energy consumption E_{tx}^{RTR} to the source device. The energy overhead in decoding the RTR per device is E_{rx}^{RTR} .

The source device waits for a reply from a potential relay for a duration of $\tau_i + \tau_{th}$, where τ_{th} is an additional delay to compensate for the propagation delays in D2D communication. This delay corresponds to relay selection overhead, as depicted in Fig. 2. If the device does not receive a reply from any device for relaying in the time limit of $\tau_i + \tau_{th}$, it directly transmits to the BS (step 4), otherwise the data is transmitted through a relay.

2) **Distributed Relay Selection:** Upon the receipt of a RTR message from the source, each device sets its back-off time to $\tau_j = f(E_j), j \cdots N - 1$. In the opportunistic DSR scheme, the n -th device selected using the criteria in (9) has the lowest back-off time, and hence occupies the channel first by responding to the source with a CTR message after a waiting period $\tau_n < \tau_j, n \neq j$. Once the selected device transmits the CTR message to the source, all other devices overhear the CTR message (or just a busy tone), and quit the process of relay selection for the given request from the i -th source device. The overhead energies for a response from relay device are: transmission of CTR message E_{tx}^{CTR} and reception of CTR message E_{rx}^{CTR} .

3) **Source to Relay Transmission:** Upon the successful decoding of the CTR message, the source device sends the data packet L to the selected relay device with a transmit energy cost E_i^d as computed in (7). Using the DF protocol, the selected relay device decodes the data from the source device, encodes it, and transmits to the BS. The DF protocol requires the CSI at the relay device. This can be estimated using the RTR message from the source device after the decision on relay selection. The energy overhead at this stage is: CSI estimation energy E^{CSI} , transmit energy cost E_i^d , decoding energy E^{DEC} , and encoding energy E^{ENC} .

4) **Data Transmission:** Finally, transmission of data is accomplished by direct transmission from the source or by the relay device. The energy consumption in this phase is E_i as computed in (5).

D. Challenges of Distributed Implementation

Although distributed implementation simplifies the relay selection and transmission comparing to the centralized method, it poses few challenges that needs consideration. We now describe some practical challenges, which may impact the distributed implementation, and their solutions as follows:

1) *Coexistence of direct and relay transmission:* All devices have unique RB assigned by the eNB and relay devices use the RB of the source device for both D2D communication and data transmission. If a single device happens to act as the source for its own data and as the relay for other source, the data transmission can be done simultaneously.

2) *Multiple users with same back-off time:* As described in [19], the probability that two users have equal back-off time is zero. However, there might be scenarios where difference between the multiple back-off time can be lower causing collision of CTR messages at the source device. However due to different propagation delays probability of this case is very low. In any case, the source device directly transmits after waiting for a specified time.

3) *Hidden node problem:* The broadcast of RTR message informs devices in proximity about relay selection. However, some devices overhearing RTR can be hidden from other relay devices. Hence, a hidden device from already selected relay device may still be in the contention for the channel and sends CTR to the source device after its back-off time. This is avoided by the transmission of data from the source device which is overheard by all devices in proximity.

4) *Transmission delay:* The relay selection based on CSMA increases an additional delay corresponding to the back-off time τ . In order to limit the additional delay in the relay selection

process or delay due to unsuccessful reception of CTR (in case two devices have almost the same back-off time τ), the source device transmits its data directly to the eNB after waiting $\tau_i + \tau_{th}$, where τ_i is the back-off time of the source device and τ_{th} is an additional delay to wait for successful reception of a CTR message. However, a use of the relay with best channel significantly reduces time to transmit the data to the BS (higher throughput) and thus leads to a reduced transmission time, compared to the direct transmission.

In the following sections, we analyze the performance of the proposed scheme by deriving bounds on the expected energy consumption, and by means of simulation results in a scenario of a realistic mobile network.

IV. PERFORMANCE BOUNDS OF OPPORTUNISTIC DSR

In this section, we discuss various components of the consumed energy, derive bounds on expected energy consumption of direct transmission and relay transmission, and perform an analysis on overhead energy of D2D relaying.

A. Energy Consumption of DSR

Given the steps of distributed relaying described in the previous section, the total energy consumption using the DSR protocol is:

$$E^{DSR} = p(E^{RELAY} + E^{D2D} + E_{ov}^{RELAY}) + (1 - p)(E^{DT} + E_{ov}^{DT}) \quad (10)$$

where p is the probability of the relay-assisted data transmission, E^{RELAY} is the energy consumed by the selected relay to transmit the data packet to the BS, E^{D2D} is the data transmission energy by the source device to another relay in D2D communication, $E_{ov}^{RELAY} = E_{tx}^{RTR} + (N - 1)E_{rx}^{RTR} + E_{tx}^{CTR} + E_{rx}^{CTR} + E^{CSI} + E^{DEC} + E^{ENC}$ is the overhead energy required for relay selection in the case of D2D communication, E^{DT} denotes the energy consumed for data transmission directly to the BS when the direct transmission is found to be more energy-efficient than the relay-assisted transmission, and $E_{ov}^{DT} = E_{tx}^{RTR} + (N - 1)E_{rx}^{RTR}$ is overhead energy for the relay selection. It is noted that the direct transmission without DSR protocol does not incur any overhead energies. However, the overhead energies in the DSR protocol are low since the signaling involved is very short and the signaling messages are sent to other local devices with very low power or at a very high data rate.

We compare the transmission energy of the DSR protocol E^{DSR} with the component of the transmission energy for only the direct transmission E^{DT} . We analyze the components of energy consumption in (10), and demonstrate that the DSR protocol consumes less energy than the direct transmission.

B. Expected Energy Consumption of Direct Transmission

We derive an expression on the expected consumed energy without D2D relaying. In this scenario, each device transmits its own data to the BS. Using a simple inequality, $10 \log_{10}(\gamma) \leq 10 \log_{10}(1 + \gamma) \leq 1 + 10 \log_{10}(\gamma)$ in (5), we get bounds on energy consumption for the direct transmission as

$$\frac{\eta_1 + \eta_2 P^{\text{ckt}}}{1 + X} \leq E^{\text{DT}} \leq \frac{\eta_1 + \eta_2 P^{\text{ckt}}}{X}, \quad (11)$$

where $X = 10 \log_{10}(\gamma)$. Since γ is log-normal distributed with a spreading parameter σ^2 in dB, $X \sim \mathcal{N}(\bar{\gamma}, \sigma^2)$ with $\bar{\gamma} = 10 \log_{10} R^{-\alpha} + 10 \log_{10} G + 10 \log_{10} P/N_0$ is the average SNR per device in dB. Considering different types of user devices in a network, we model the circuit power to be uniformly distributed between P_{\min}^{ckt} and P_{\max}^{ckt} representing minimum and maximum circuit transmit powers, respectively. We assume circuit transmit power independent of transmit power since the variation on the circuit transmit power with the transmit power is insignificant. We compute the upper bound, but similar expression hold for the lower bound, replacing $\bar{\gamma}$ with $\bar{\gamma} + 1$. Taking expectation in (11) and noting the independence between numerator and denominator terms, we get an upper bound on the expected energy consumption with direct transmission defined as

$$\bar{E}^{\text{DT}} \leq \mathbb{E}[\eta_1 + \eta_2 P^{\text{ckt}}] \mathbb{E}\left[\frac{1}{X}\right] = (\eta_1 + \eta_2 \mathbb{E}[P^{\text{ckt}}]) \frac{1}{\sqrt{2\pi}\sigma} \int_{\gamma_{\text{th}}}^{\infty} \frac{1}{x} e^{-\frac{(x-\bar{\gamma})^2}{2\sigma^2}} dx \quad (12)$$

where γ_{th} in dB is a SNR threshold above which the communication occurs. The threshold SNR is selected to achieve a minimum data rate requirement below which communication is possible.

Theorem 1: If P_{\min}^{ckt} and P_{\max}^{ckt} are minimum and maximum circuit transmit power of all devices, respectively, γ_{th} is the threshold SNR in dB, and $\eta_1 = 10 \log_{10}(2)PL/B$, $\eta_2 = \eta_1/P$, then bounds on the expected energy with direct transmission in a log-normal fading channel with average SNR $\bar{\gamma}$ and variation σ in dB are given as

$$\begin{aligned} & \frac{(\eta_1 + 0.5\eta_2(P_{\max}^{\text{ckt}} + P_{\min}^{\text{ckt}}))}{(\bar{\gamma} + 1)} \exp\left(\frac{\sigma^2}{2(\bar{\gamma} + 1)^2}\right) Q\left(\frac{\sigma}{(\bar{\gamma} + 1)} + \frac{(\gamma_{\text{th}} - \bar{\gamma} - 1)}{\sigma}\right) \leq \bar{E}^{\text{DT}} \\ & \leq (\eta_1 + 0.5\eta_2(P_{\max}^{\text{ckt}} + P_{\min}^{\text{ckt}})) [\mathcal{I}_1^{\text{DT}}(\bar{\gamma}, \sigma) + \mathcal{I}_2^{\text{DT}}(\bar{\gamma}, \sigma)], \end{aligned} \quad (13)$$

where

$$\begin{aligned}\mathcal{I}_1^{\text{DT}}(\sigma) &= \frac{\sigma}{\sqrt{2\pi}(2\sigma^2 + \bar{\gamma}^2)} \left[2\sqrt{2}\sigma \log_e\left(\frac{\bar{\gamma}}{\gamma_{\text{th}}}\right) \log_e\left(1 + \left(\frac{\bar{\gamma} - \gamma_{\text{th}}}{\sqrt{2}\sigma}\right)^2\right) + \arctan\left(\frac{\bar{\gamma} - \gamma_{\text{th}}}{\sqrt{2}\sigma}\right)^2 \right] \\ \mathcal{I}_2^{\text{DT}}(\sigma) &= \frac{\exp[-\bar{\gamma}^2/2\sigma^2]}{4\sqrt{2\pi}\sigma} \left[2\pi \text{Erfi}\left(\frac{\bar{\gamma}}{\sqrt{2}\sigma}\right) - 2E_1\left(\frac{\bar{\gamma}^2}{2\sigma^2}\right) + \log_e\left(\frac{\bar{\gamma}^2}{2\sigma^2}\right) + 4\log_e\left(\frac{\sqrt{2}\sigma}{\bar{\gamma}}\right) - \log_e\left(\frac{\sigma^2}{\bar{\gamma}}\right) \right]\end{aligned}\tag{14}$$

Proof: The proof is presented in Appendix A. ■

It can be seen from the bounds in (13) that a higher average SNR reduces the energy consumption of the direct transmission. The derived expressions are computable in terms of known functions.

Now, we analyze the relaying protocol where a best relay is selected to minimize consumed energy, and show that the proposed scheme consumes less energy than the direct transmission and the energy gain increases with the number of participating relay devices.

C. Expected Energy Consumption for Relay Selection

To simplify the model, we assume that the relaying devices are in the vicinity of the source, so that the path loss of all possible relays are similar, but spread enough to experience independent shadowing. To compute energy consumed by the relaying, we derive expression for the expected energy consumed E^{RELAY} by the device to the BS in log-normal fading with the selection criteria defined in (9). Using the selection criteria in (9) for the log-normal shadowing (device to eNB transmission) in (11), we get:

$$E^{\text{RELAY}} \leq \frac{\eta_1 + \eta_2 P_{(1)}^{\text{ckt}}}{X_{(n)}}\tag{15}$$

where $X_{(n)} = \max(X_1, X_2, X_3, \dots, X_N)$, $X_i = 10 \log_{10}(\gamma_i)$, and $P_{(1)}^{\text{ckt}} = \min(P_1^{\text{ckt}}, P_2^{\text{ckt}}, P_3^{\text{ckt}}, \dots, P_N^{\text{ckt}})$

Since we assume similar path loss for all device (i.e., relays are in the vicinity of the source) the X_i are i.i.d.; it follows from standard order statistics that the CDF of $X_{(n)}$ is given as $F_{X_{(n)}}(x) = [F_X(x)]^N$, where $F_X(x) = [1/2 + 1/2\text{erf}(\frac{x-\bar{\gamma}}{\sqrt{2}\sigma})]$ is the CDF of normal distribution. The PDF of the maximum $X_{(n)}$ is $f_{X_{(n)}}(x) = N[F_X(x)]^{N-1}[f_X(x)]$ where $f_X(x) = \frac{1}{\sqrt{2\pi}\sigma^2} e^{-\frac{(x-\bar{\gamma})^2}{2\sigma^2}}$ is the PDF of normal distribution. The expected consumed energy with the best select relay scheme $\bar{E}^{\text{RELAY}} = \mathbb{E}[E^{\text{RELAY}}]$ is expressed as:

$$\bar{E}^{\text{RELAY}} \leq \mathbb{E}[\eta_1 + \eta_2 P_{(1)}^{\text{ckt}}] \int_{\gamma_{\text{th}}}^{\infty} \frac{N}{x} [F_X(x)]^{N-1} [f_X(x)] dx,\tag{16}$$

Using integration in parts and $F_X(x) = Q(\frac{\bar{\gamma}-\gamma_{\text{th}}}{\sigma})$, we can represent (16) as:

$$\bar{E}^{\text{RELAY}} \leq \mathbb{E}[\eta_1 + \eta_2 P_{(1)}^{\text{ckt}}] \left(\mathcal{I}_1^{\text{RELAY}}(N, \sigma) + \mathcal{I}_2^{\text{RELAY}}(N, \sigma) - \frac{1}{\gamma_{\text{th}}} Q^N\left(\frac{\bar{\gamma} - \gamma_{\text{th}}}{\sigma}\right) \right) \quad (17)$$

where

$$\begin{aligned} \mathcal{I}_1^{\text{RELAY}}(N, \sigma) &= \int_{\frac{\gamma_{\text{th}} - \mu}{\sigma}}^0 \frac{1}{(x\sigma + \bar{\gamma})^2} (1 - Q(x))^N dx \\ \mathcal{I}_2^{\text{RELAY}}(N, \sigma) &= \int_0^\infty \frac{1}{(x\sigma + \bar{\gamma})^2} (1 - Q(x))^N dx \end{aligned} \quad (18)$$

Computable bounds and analytical expressions can be obtained from (17) using Chernoff bounds (upper and lower as given in [54]) on the Q-function that makes integration tractable and in a closed form.

Theorem 2: If P_{\min}^{ckt} and P_{\max}^{ckt} are minimum and maximum circuit transmit power of all devices, respectively, γ_{th} is the threshold SNR in dB, and $\eta_1 = 10 \log_{10}(2)PL/B$, $\eta_2 = \eta_1/P$, then the expected energy consumption with a single relay selection from N devices in a log-normal fading channel with average SNR $\bar{\gamma}$ and variation σ in dB is given as

$$\bar{E}^{\text{RELAY}} \leq \left(\eta_1 + \frac{\eta_2 (P_{\max}^{\text{ckt}} + NP_{\min}^{\text{ckt}})}{N+1} \right) \left(\mathcal{I}_1^{\text{RELAY}}(N, \sigma) + \mathcal{I}_2^{\text{RELAY}}(N, \sigma) - \frac{1}{\gamma_{\text{th}}} Q^N\left(\frac{\bar{\gamma} - \gamma_{\text{th}}}{\sigma}\right) \right) \quad (19)$$

where Q denotes the standard Gaussian Q function, and

$$\begin{aligned} \mathcal{I}_1^{\text{RELAY}}(N, \sigma) &\leq \frac{\sigma}{(2)^N (2\sigma^2 + N\bar{\gamma}^2)^2} \left[2\sigma^2 (2\sigma^2 + N\bar{\gamma}^2) \left(\frac{1}{\gamma_{\text{th}}} - \frac{1}{\bar{\gamma}} \right) + 4N\sigma^2 \bar{\gamma} \log\left(\frac{\gamma_{\text{th}}}{\bar{\gamma}}\right) + \right. \\ &\quad \left. 2N\sigma\mu \log\left(1 + \frac{N}{2} \left(\frac{\bar{\gamma} - \gamma_{\text{th}}}{\sigma}\right)\right) + \sqrt{2N} (N\bar{\gamma}^2 - 2\sigma^2) \arctan\left(\sqrt{N/2} \left(\frac{\bar{\gamma} - \gamma_{\text{th}}}{\sigma}\right)\right) \right] \end{aligned} \quad (20)$$

$$\mathcal{I}_2^{\text{RELAY}}(N, \sigma) \leq \sigma \sum_{r=0}^N \binom{N/2}{2r} \frac{1}{4^r} \Psi(r, \sigma, \bar{\gamma}) - \sum_{r=0}^N \binom{N/2}{2r+1} [f(\kappa)]^{2r+1} \Psi((2r+1)\kappa, \sigma, \bar{\gamma}),$$

where $f(\kappa) \leq \sqrt{e/2\pi(\sqrt{\kappa}-1)}/\kappa$, and $\Psi(r, \sigma, \bar{\gamma})$ is given in (33) Appendix B.

(21)

Proof: The proof is presented in Appendix B. ■

The numerical analysis shows that $\mathcal{I}_2^{\text{RELAY}}(N, \sigma)$ is dominant and bounds on the Q-function are not always accurate. We improve the accuracy of analysis in Theorem 2 by using an approximation on the Q-function in the following corollary.

Corollary 1: Approximating the Q-function, a closed form expression on $I_2^{\text{RELAY}}(N, \sigma)$ is:

$$I_2^{\text{RELAY}}(N, \sigma) \approx \sigma \sum_{k=0}^N \binom{N}{k} (-1)^k \left(\frac{A(k)\gamma_{\max}}{\bar{\gamma}^2 + \bar{\gamma}\sigma\gamma_{\max}} + \frac{B(k)}{\bar{\gamma}} \log\left(1 + \frac{\sigma\gamma_{\max}}{\bar{\gamma}}\right) + C(k) \log\left|1 + \frac{\gamma_{\max}}{\alpha(k)}\right| + D(k) \log\left|1 + \frac{\gamma_{\max}}{\beta(k)}\right| \right)$$

$$A(k) = \frac{\sigma^2}{(\bar{\gamma} - \alpha(k)\sigma)(\bar{\gamma} - \beta(k)\sigma)}, B(k) = \frac{\sigma^2(\alpha(k)\sigma + \beta(k)\sigma - 2\bar{\gamma})}{(\bar{\gamma} - \alpha(k)\sigma)^2(\bar{\gamma} - \beta(k)\sigma)^2}, C(k) = \frac{1}{(\alpha(k) - \beta(k))(\alpha(k)\sigma - \bar{\gamma})^2},$$

$$D(k) = \frac{1}{(\alpha(k) - \beta(k))(\beta(k)\sigma - \bar{\gamma})^2}, \{\alpha(k), \beta(k)\} = (-kq_2 \pm \sqrt{k^2q_2^2 - 4kq_1q_2 - 4kq_1})/2kq_1$$

$$q_1 = -0.4920, q_2 = -0.2287, q_3 = -1.1893.$$

(22)

Proof: The proof is presented in Appendix C. ■

Finally, we derive an upper bound on the energy consumption and provide a scaling law for the reduction of energy with the number of devices.

Theorem 3: If P_{\min}^{pkt} and P_{\max}^{pkt} are minimum and maximum circuit transmit power of all devices, respectively, γ_{th} is the threshold SNR in dB, and $\eta_1 = 10 \log_{10}(2)PL/B$, $\eta_2 = \eta_1/P$, then the expected energy with a single relay selection from N devices in a log-normal shadow fading channel with average SNR $\bar{\gamma}$ and variation σ in dB is upper bounded as:

$$\bar{E}^{\text{RELAY}} \leq \left(\eta_1 + \frac{\eta_2(P_{\max}^{\text{pkt}} + NP_{\min}^{\text{pkt}})}{N+1} \right) \left(\frac{1}{2^N} \frac{1}{\gamma_{\text{th}}} + \frac{1}{\sigma} \left(\frac{1}{\bar{\gamma} + \sigma\sqrt{c_M \ln(N)}} + \sum_{m=1}^{M-1} \left(\frac{1}{1 + \kappa N^{(1-c_m)}} \right) \left(\frac{1}{\bar{\gamma} + \sigma\sqrt{c_{m-1} \ln(N)}} \right) \right) \right)$$

(23)

where M is a positive integer, $\kappa = 0.3885$ is a constant, and $0 \leq c_m \leq 1$, $c_0 = 0$, $m = 1, 2, \dots, M$.

Further, energy consumption scales as

$$\bar{E}^{\text{RELAY}} = \mathcal{O}\left(\frac{\eta_1 + \eta_2 P_{\min}^{\text{pkt}}}{\bar{\gamma} + \sigma\sqrt{c_M \ln(N)}}\right).$$

(24)

Proof: The proof is presented in Appendix D. ■

From the scaling law in (24), it can be seen that the number of devices improves the energy consumption.

D. Expected Energy Consumption for D2D Relaying

As discussed in the protocol description (Section III), the signaling involved in the relay selection is very short and incurs negligible energy overhead. This is illustrated through simulations in realistic scenarios in the next section. However, the energy overhead due to the data forwarding to the selected relay device in a fading environment and far apart from the source devices may increase the energy consumption significantly. This energy overhead can be minimized if the selection of relay is confined only to the devices nearby to the source devices. In what follows,

we analyze this energy consumption under Rayleigh fading channel, and show that the energy consumed by relaying is also negligible in the D2D communication range.

Under the Rayleigh fading channel model, the SNR $\gamma^{(d)}$ in (7) is exponential distributed with PDF $f(\gamma^{(d)}) = \frac{1}{\bar{\gamma}^{(d)}} e^{-\gamma^{(d)}/\bar{\gamma}^{(d)}}$ where $\bar{\gamma}^{(d)}$ is the average SNR. Using (7), the expected energy for D2D relaying:

$$\bar{E}^{\text{D2D}} = \left(\eta_1^{(d)} + \eta_2^{(d)} \mathbb{E}[P^{\text{ckt}}] \right) \frac{1}{\bar{\gamma}^{(d)}} \int_{\gamma_{\text{th}}^{(d)}}^{\infty} \frac{1}{\log_e(1+x)} e^{-x/\bar{\gamma}^{(d)}} dx \quad (25)$$

where $\gamma_{\text{th}}^{(d)}$ is the threshold SNR in linear scale for D2D communication. Using the series expansion of exponential function in (25), we get an exact expression of the expected energy consumption in D2D relaying

$$\bar{E}^{\text{D2D}} = (\eta_1^{(d)} + 0.5\eta_2^{(d)}(P_{\text{max}}^{\text{ckt}} + P_{\text{min}}^{\text{ckt}})) \times \sum_{k=0}^{\infty} \frac{(-1)^k}{k!} \frac{1}{(\bar{\gamma}^{(d)})^{k+1}} [E_i(\gamma_{\text{max}} + k\gamma_{\text{max}}) - E_i(\gamma_{\text{th}}^{(d)} + k\gamma_{\text{th}}^{(d)})]. \quad (26)$$

We also provide simple bounds on (25) in the following Theorem:

Theorem 4: If $P_{\text{min}}^{\text{ckt}}$ and $P_{\text{max}}^{\text{ckt}}$ are minimum and maximum circuit transmit power of all devices, respectively, γ_{th} is the threshold SNR, and $\eta_1^{(d)} = 10 \log_e(2)P^{(d)}L/B$, $\eta_2^{(d)} = \eta_1^{(d)}/P^{(d)}$, then the expected energy consumption in D2D relaying under Rayleigh fading channel with average SNR $\bar{\gamma}^{(d)}$ satisfies

$$\begin{aligned} & (\eta_1^{(d)} + 0.5\eta_2^{(d)}(P_{\text{max}}^{\text{ckt}} + P_{\text{min}}^{\text{ckt}})) \left(\frac{1}{\bar{\gamma}^{(d)}} \log_e \left(1 + \frac{\bar{\gamma}^{(d)}}{\gamma_{\text{th}}^{(d)}} \right) - \frac{1}{(\bar{\gamma}^{(d)})^2} \log_e \left(1 + \frac{\bar{\gamma}^{(d)}}{\gamma_{\text{th}}^{(d)}} \right) \right) \leq \bar{E}^{\text{D2D}} \\ & \leq (\eta_1^{(d)} + 0.5\eta_2^{(d)}(P_{\text{max}}^{\text{ckt}} + P_{\text{min}}^{\text{ckt}})) \left(\frac{\bar{\gamma}^{(d)}}{\bar{\gamma}^{(d)} + \gamma_{\text{th}}^{(d)}} + \frac{1}{\bar{\gamma}^{(d)} + \gamma_{\text{th}}^{(d)}} \log_e \left(1 + \frac{\bar{\gamma}^{(d)}}{\gamma_{\text{th}}^{(d)}} \right) \right) \end{aligned} \quad (27)$$

Proof: The proof is given in Appendix E. ■

From (26) and (27), it can be seen that the expected energy decreases with an increase in the average SNR at the relaying device. Since the relay devices have high SNR due to close proximity with the source device in the D2D communication, the energy overhead of the relaying among devices is negligible as compared with the transmission of data to the BS.

V. SIMULATION AND NUMERICAL ANALYSIS

In this section, we demonstrate the effectiveness of the proposed protocol through numerical analysis and simulations carried out in MATLAB.

First, we verify the analytical bounds and scaling law derived in this paper by considering a simplified transmission model and without overhead energies, as depicted in Fig. 3. For each

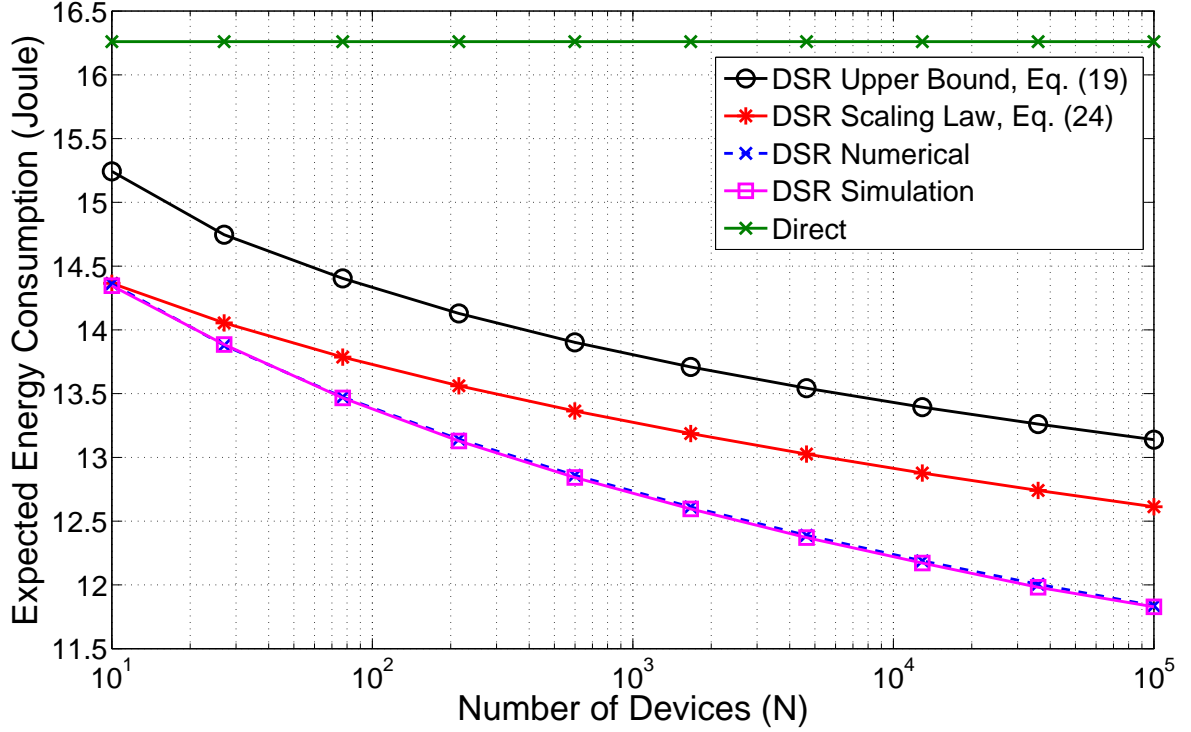


Fig. 3. Verification of scaling law and bounds.

TABLE I

AVERAGE ENERGY CONSUMPTION (IN μJ) OF VARIOUS OVERHEADS OBTAINED USING SIMULATION UNDER 3GPP MODEL.

$\bar{E}_{\text{tx}}^{\text{RTR}}$	$\bar{E}_{\text{rx}}^{\text{RTR}}$	$\bar{E}_{\text{tx}}^{\text{CTR}}$	$\bar{E}_{\text{rx}}^{\text{CTR}}$	$\bar{E}_{\text{tx}}^{\text{D2D}}$	$\bar{E}_{\text{rx}}^{\text{D2D}}$
11.60	4.50	3.35	1.30	350.5	135.4

transmission, a packet length of $L = 2$ MB is considered. We consider channel between devices to the BS to be log-normal distributed with a spreading factor of 4 dB and a path loss exponent $\alpha = 4$. The channel between devices is assumed to be Rayleigh fading with a path loss exponent $\alpha = 3$. The transmit power for each device is set to 23 dBm. For scaling law verification, we consider $M = 4$, $c_M = 0.99$, $\delta_M = \ln(N)$, $\delta_1 = \delta_M/4$, $\delta_2 = \delta_M/2$ and $\delta_3 = 3\delta_M/4$. Fig. 3 verifies the analytical bounds and the derived scaling law on the expected consumed energy in a network of 10 to 10^5 devices situated uniformly at a distance of 300 m from the BS, situated in the center.

Next, we demonstrate the proposed schemes under a more realistic scenario using the 3GPP

D2D channel model and simulation parameters in line with 3GPP recommendations [55]. We emulate a single cell network with up to 150 devices distributed uniformly in a radius of 50 m to 500 m with a BS in the center. The background noise for each device and the BS is taken as -174 dBm/HZ. We consider 20 dB of interference at the BS. We assume equal transmit power (23 dBm) and equal initial energy of 0.72mWh for all devices. We use the energy model presented in [56] to compute the energy consumption of the devices for communication with the BS or D2D communication. We assume that the communication range for D2D relaying is 50 m. The transmission bandwidth for each device is 200 KHz. The channel between the device and the BS is urban macro log-normal shadowing (spreading factor 4 dB) while the channel between devices is modeled as Rayleigh fading using Winner II [57]. For each transmission, a data packet length of $L = 1024$ bytes is considered, and the size of D2D request/reply data is $L^{(d)} = 10$ bytes. In contrast to the existing performance evaluations for relaying schemes, we also include the overhead energy into our simulation model.

We present the components of average consumed energy for various overheads in Table I. This is obtained using the realistic simulation in line with 3GPP recommendations and the 3GPP D2D channel model.

We compare the proposed algorithms with the opportunistic relaying (OR) selection criterion using the channel statistics for both hops [19] and the single hop (devices to the BS) [20]. These opportunistic schemes are fundamental in wireless networks to harness the multi-user diversity. For a comparison, we use the same network scenario i.e., selection of devices within D2D range in contrast to the state of art procedure of selecting a relay device from the whole network. However, we also demonstrate (in Fig. 8) the advantage of selecting few nearby devices to achieve the near-optimal performance.

In Fig. 4, we plot the expected consumed energy of the network by the DSR protocols and compare the performance with SNR-based opportunistic schemes. The figure shows that the DSR based schemes provide significant performance improvement in terms of the expected consumed energy compared to the direct communication with a few relaying devices i.e, within $N = 15$, as shown in Fig. 4. This happens because the log-normal shadowing of the second hop provides sufficient diversity to achieve the near-optimal performance with a few relaying devices. Although the DSR selection criteria is based on the total consumed energy in contrast to the earlier SNR based OR scheme, the DSR achieves the similar performance to the OR since the impact of overhead energies and energy consumed in the circuitry is insignificant in

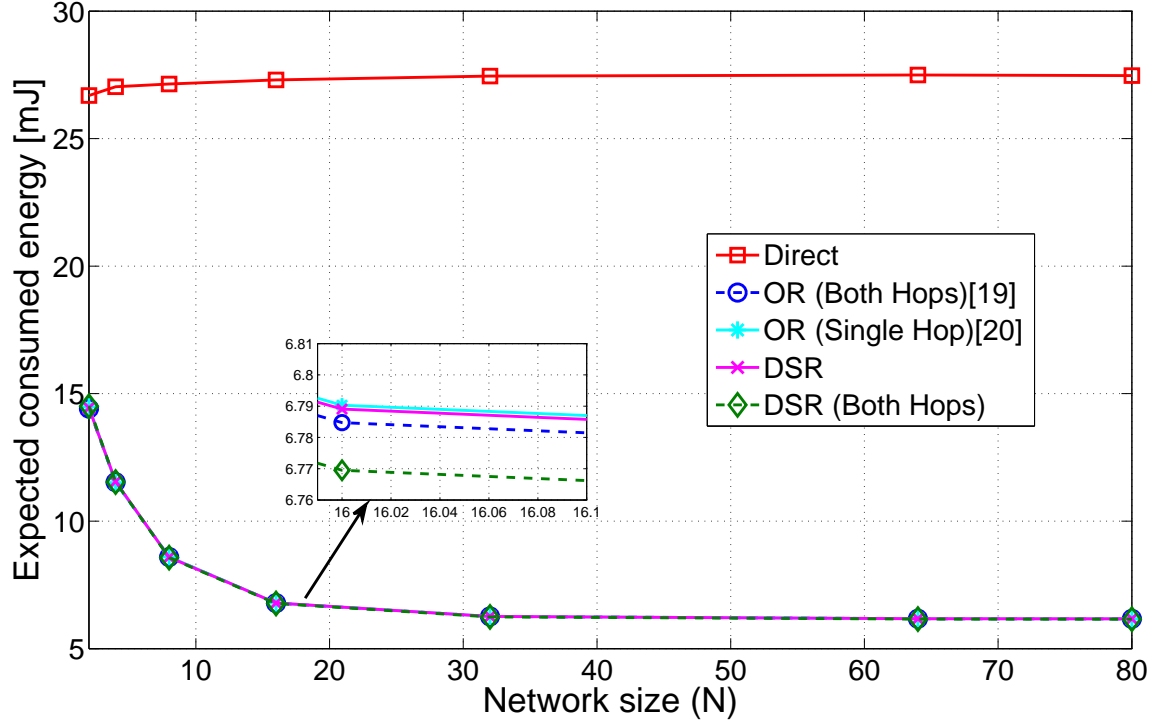


Fig. 4. Expected consumed energy by the D2D opportunistic relaying schemes.

the considered scenario. Fig. 4 also shows that the selection based on both hops performs very similar to the single hop schemes.

The energy efficiency of the network is depicted in Fig. 5. It can be seen that the network efficiency is increased by more than 4 times than the direct transmissions when $N > 30$. As expected, the DSR achieves the similar performance to the other opportunistic schemes. It can also be seen that the performance difference between the single-hop and the dual-hop is indistinguishable. This happens because the energy consumed by the devices in the second hop is dominant than the first hop (the second hop is limited by the log-normal shadowing and the BS is assumed to have an additional 20 dB of interference). To this end, we compare the energy efficiency of the dual-hop schemes with the single-hop by neglecting the 20 dB of interference at the BS, as shown in Fig. 6. It can be seen that the DSR based on both hops achieves the best performance with an increase of 50 Kbits/Joule comparing to the other schemes.

Further, we analyze the expected number of transmissions before the battery of the first device is depleted, as shown in Fig. 7. It can be seen that the DSR (with both hops) outperform the

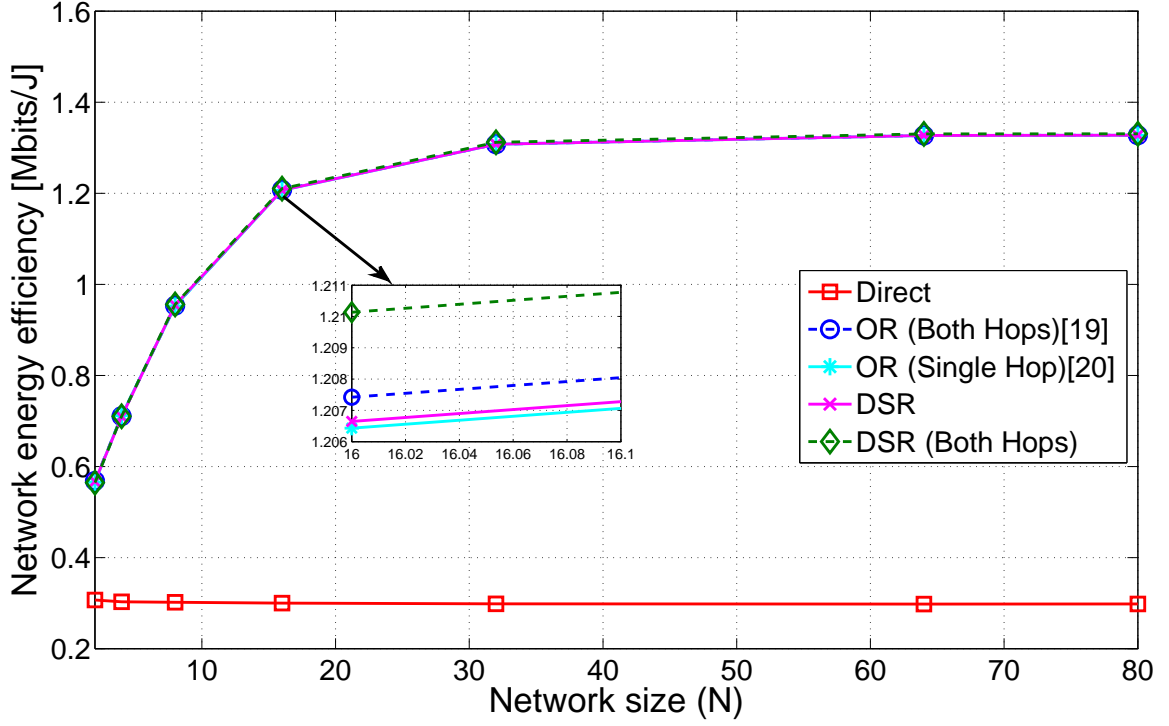


Fig. 5. Network energy efficiency of the D2D relaying schemes.

other techniques, since it consumes the least energy for forwarding the data to the BS. The significant gain in the expected number of transmissions (in contrast to the other performance metrics such as expected energy consumption and energy efficiency) is due to the fact the small decrease in the transmission energy results into a significant cumulative gain in the number of transmissions by the dual-hop DSR when the first device depletes its energy.

Finally, we demonstrate the use of D2D communication while selection of the relaying devices is limited to only nearby devices (considered in the range of 50 m). We show the performance for the DSR and compare it with the existing methods of relay selection from the whole network, as depicted in Fig. 8. As demonstrated in Fig. 4 and Fig. 5, the DSR achieves the near-optimal diversity performance using few devices only due to the log-normal shadowing. Thus, it is imperative to limit the relay selection to only few devices since it reduces latency and minimizes the overhead required for the selection of relay. Fig. 8 shows that the performance of the DSR scheme is higher for large networks when the relay is selected from only nearby devices (considered in the range of 50 m). In case of relay selection from whole network, the overhead

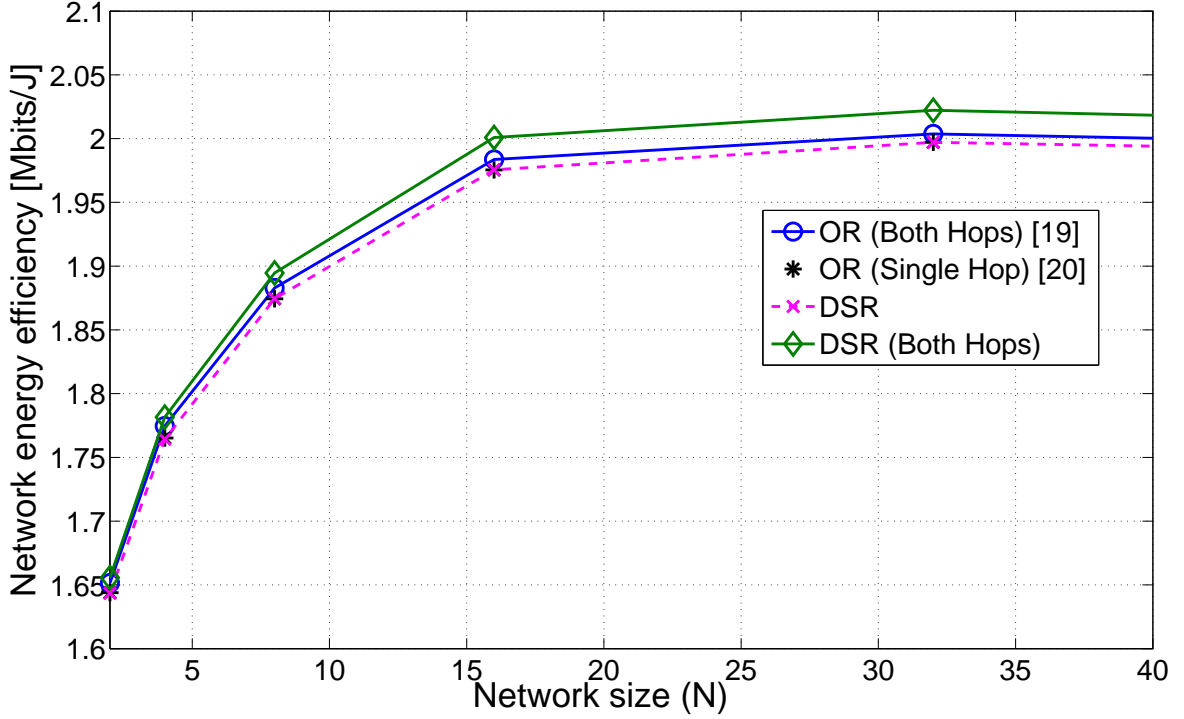


Fig. 6. Energy efficiency performance of the relaying schemes by neglecting the interference at the BS.

in terms of energy increases due to a higher density of devices (more devices out of which the relay can be selected). It is noted that the performance degradation due to the overhead energy depends on the size of RTS/CTS overhead message which is considered 1% of the data length. Thus, in comparison to the existing protocol, the DSR has a higher performance gain in terms of energy efficiency for large networks, as depicted in Fig. 8.

VI. CONCLUSION

We have studied opportunistic relaying schemes for D2D communication and we have analyzed the energy consumed by the devices in a wireless network. We have derived closed form expressions and analytical bounds on D2D relaying protocols under log-normal shadowing for both direct and relayed transmissions. The analytical expressions show that the opportunistic schemes can achieve significant performance gain when the devices are in heavy shadowing area with respect to the BS while the devices enjoy strong channel for inter-user D2D communication with negligible energy overhead. Further, the derived scaling law on the consumed energy

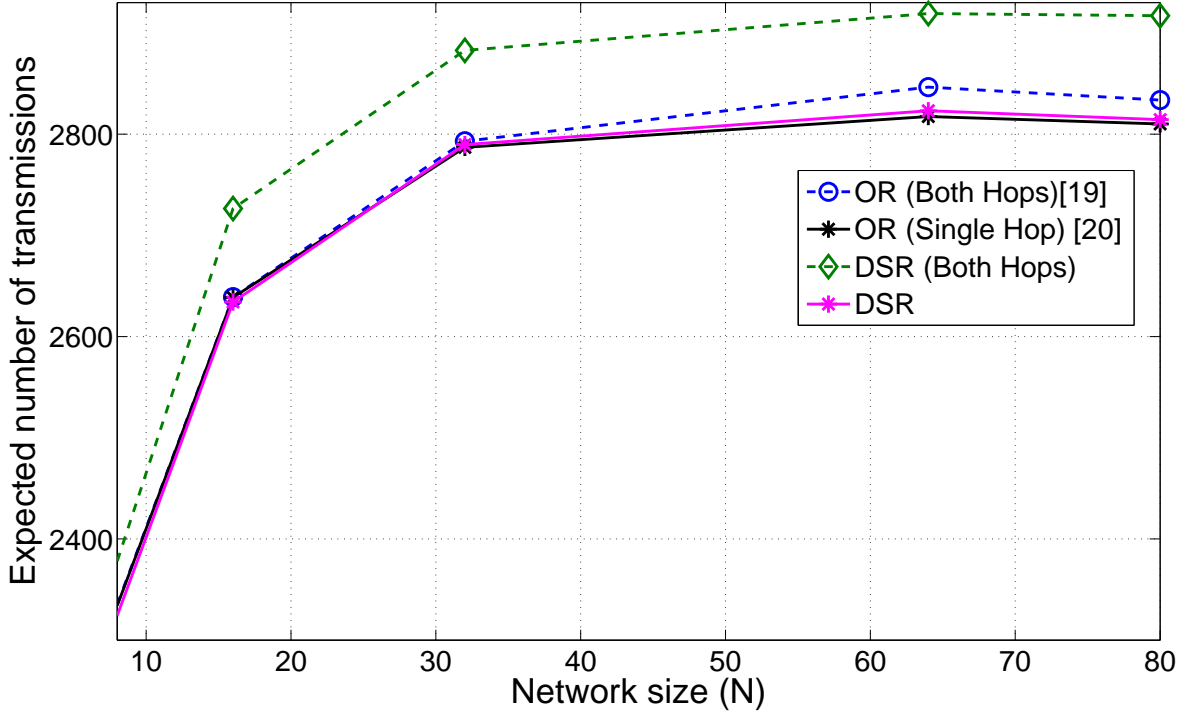


Fig. 7. Expected number of transmissions of each devices until a device depletes its energy.

show that a near-optimal performance can be achieved in log-normal shadowing with a few devices only. This reduces the latency and overhead energy consumed by the devices in the selection of relays. We consider a realistic cellular environment and show that the opportunistic D2D-relaying schemes improves the energy efficiency of the network comparing to the direct communication using only few devices in the network. The results will be useful for millimeter-wave communications where non-line-of-sight communication can be very hard.

APPENDIX A

THEOREM 1: ENERGY CONSUMPTION IN DIRECT TRANSMISSION

First we prove the upper bound. The integral in (12) can be represented as a sum of two integrals:

$$\mathcal{I}_{\text{ub}} = \frac{1}{\sqrt{\pi}} \left[\int_0^{\frac{\bar{\gamma} - \gamma_{\text{th}}}{\sigma\sqrt{2}}} \frac{1}{\bar{\gamma} - \sqrt{2}t\sigma} e^{-t^2} dt + \int_0^{\infty} \frac{1}{\bar{\gamma} + \sqrt{2}t\sigma} e^{-t^2} dt \right] \quad (28)$$

Using $\exp[-x^2] \leq \frac{1}{1+x^2}$ in the first integral, an upper bound on the integral $\mathcal{I}_1^{\text{DT}}(\bar{\gamma}, \sigma)$ can be obtained by the partial fraction method. This has been presented in (14). Using standard

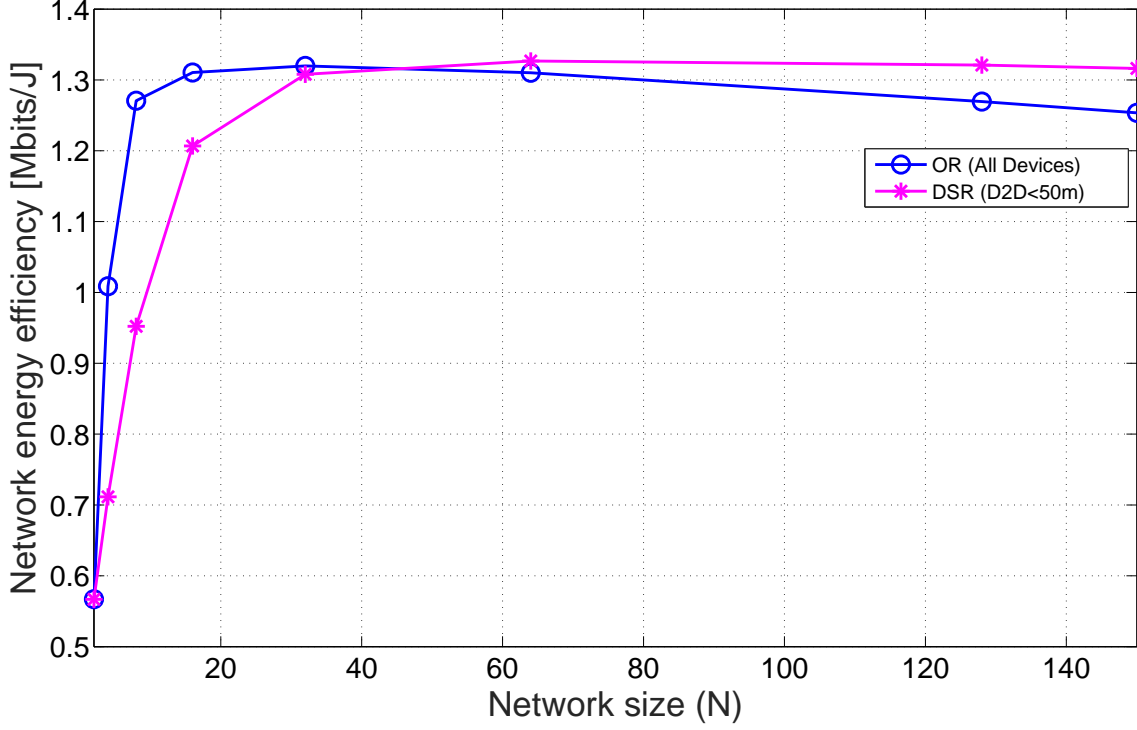


Fig. 8. Performance comparison of single-hop DSR (relay devices under the range of 50 m with the source) with the opportunistic scheme (single hop) based on relay selection from the whole network.

mathematical procedure, an exact solution of the second integral $\mathcal{I}_2^{\text{DT}}(\bar{\gamma}, \sigma)$ is also presented in (14). Using these, and average of uniform random variable, we get the upper bound (13) of Theorem 1.

For the lower bound, we use (11) and $1 + z \leq e^z$ to get the integral as

$$\mathcal{I}_{\text{lb}} = \frac{1}{\sqrt{2\pi}(\bar{\gamma} + 1)} \int_{\frac{(\gamma_{\text{th}} - \bar{\gamma} - 1)}{\sigma}}^{\infty} e^{-\frac{x^2}{2} - \frac{\sigma}{\bar{\gamma} + 1}x} dx \quad (29)$$

Completing the square in the exponential function and representing the integral into Gaussian Q-function with simple substitution, we get the lower bound (13) of Theorem 1.

APPENDIX B

THEOREM 2: ENERGY CONSUMPTION IN RELAY TRANSMISSION

First, we derive an expression on energy consumed due the circuit power using the order statistics on the uniform random variable in the following lemma.

Lemma 1: Let Z_1, Z_2, \dots, Z_N are N i.i.d uniform random variables in the interval $[a, b]$, and $Z_{(1)} = \min\{Z_1, Z_2, \dots, Z_N\}$. The expected value of the minimum of a uniform random variable is

$$\mathbb{E}[Z_{(1)}] = \frac{b + Na}{1 + N}. \quad (30)$$

The proof follows standard procedure and has been omitted.

Using Lemma 1, $\mathbb{E}[P_{(1)}^{\text{ckt}}]$ can be derived. An upper bound on $I_1^{\text{RELAY}}(N, \sigma)$ in (18) can be obtained using $Q(t) = 1 - Q(-t)$ and Chernoff bound $Q(t) \leq \frac{1}{2} \exp[-t^2/2]$, and $\exp[-z] < \frac{1}{1+z}$ to convert into polynomial function:

$$I_1^{\text{RELAY}}(N, \sigma) \leq \frac{1}{(2)^N} \int_0^{\frac{\bar{\gamma} - \gamma_{\text{th}}}{\sigma}} \frac{1}{(\bar{\gamma} - t\sigma)^2 (1 + \frac{N}{2}t^2)} dt \quad (31)$$

We use partial fraction to solve the integral in (31) in an exact form, as given in (20).

To analyze $I_2^{\text{RELAY}}(N, \sigma)$, we use the binomial expansion of $(1 - Q(x))^N$ and interchange the summation and the integration to get

$$\begin{aligned} I_2^{\text{RELAY}}(N, \sigma) &= \sum_{k=0}^N \binom{N}{k} (-1)^k \int_0^\infty \frac{[Q(x)]^k}{(x\sigma + \bar{\gamma})^2} dx = \sum_{r=0}^N \binom{N/2}{2r} \int_0^\infty \frac{[Q(x)]^{2r}}{(x\sigma + \bar{\gamma})^2} dx \\ &\quad - \sum_{r=0}^N \binom{N/2}{2r+1} \int_0^\infty \frac{[Q(x)]^{2r+1}}{(x\sigma + \bar{\gamma})^2} dx \end{aligned} \quad (32)$$

Using standard mathematical procedure, we present a solution to the integral given in the following preposition.

Proposition B1: If $a, b, N > 0$

$$\begin{aligned} \int_0^\infty \frac{\exp[-Nx^2]}{(ax + b)^2} dx &= \Psi(N, a, b) = \frac{1}{2a^3b} e^{-\frac{nb^2}{a^2}} \left(2\pi b^2 N \operatorname{erfi} \left(\frac{b\sqrt{N}}{a} \right) - 2b^2 N \operatorname{Ei} \left(\frac{b^2 N}{a^2} \right) + 2a^2 e^{\frac{b^2 N}{a^2}} \right. \\ &\quad \left. - 2\sqrt{\pi} ab \sqrt{N} e^{\frac{b^2 N}{a^2}} - b^2 N \log \left(\frac{a^2}{b^2 N} \right) + b^2 N \log \left(\frac{b^2 N}{a^2} \right) + 4b^2 N \log \left(\frac{a}{b} \right) - 2b^2 N \log(N) \right) \end{aligned} \quad (33)$$

We use Chernoff bounds: $f(\kappa) \exp[-\kappa x^2] \leq Q(x) \leq \frac{1}{2} \exp[-x^2/2]$ in (32), and then use the result of (33) to get an upper bound on $I_2^{\text{RELAY}}(N, \sigma)$ in (21).

Using Lemma 1, and (20), (21) in (17) completes the proof the Theorem 2.

APPENDIX C

COROLLARY 1: APPROXIMATION ON $I_2^{\text{RELAY}}(N, \sigma)$

To derive an approximate expression on $I_2^{\text{RELAY}}(N, \sigma)$, we use an approximation on $Q(x) \approx \exp[-(q_1 x^2 + q_2 x + q_3)]$ and $e^{-z} \leq \frac{1}{1+z}, \forall z \leq 0$ in (32) to represent the integral

$$I_2^{\text{RELAY}}(N, \sigma) \approx \int_0^{\gamma_{\max}} \frac{dx}{(x\sigma + \bar{\gamma})^2(1 + k(q_1 x^2 + q_2 x + q_3))} \quad (34)$$

where $\gamma_{\max} < \infty$ is chosen to avoid the divergence of the integral. The integration in (34) is derived in exact form as presented in (22). This completes the proof of Corollary 1.

APPENDIX D

THEOREM 3: SCALING LAW ON ENERGY CONSUMPTION

We use $Q(0) = 1/2$ to get an upper bound on the integral $\mathcal{I}_1^{\text{RELAY}}(N, \sigma)$ in (18):

$$\mathcal{I}_1^{\text{RELAY}}(N, \sigma) \leq \frac{1}{2^N} \left(\frac{1}{\gamma_{\text{th}}} - \frac{1}{\bar{\gamma}} \right) \quad (35)$$

where the equality is achieved when $\gamma_{\text{th}} = \bar{\gamma}$. The integral $\mathcal{I}_2^{\text{RELAY}}(N, \sigma)$ in (18) can be decomposed:

$$\mathcal{I}_2^{\text{RELAY}}(N, \sigma) = \int_0^{\delta_1} \frac{1}{(x\sigma + \bar{\gamma})^2} (1 - Q(x))^N dx + \int_{\delta_1}^{\delta_2} \frac{1}{(x\sigma + \bar{\gamma})^2} (1 - Q(x))^N dx + \cdots + \int_{\delta_M}^{\infty} \frac{1}{(x\sigma + \bar{\gamma})^2} (1 - Q(x))^N dx \quad (36)$$

where $\delta_m > \delta_{m-1} > 0$, $m = 1, 2, \dots, M$. Since $Q(\delta_m) < Q(\delta_{m-1})$, we use the minimum of Q-function in each interval of integration to get an upper bound (36):

$$\mathcal{I}_2^{\text{RELAY}}(N, \sigma) \leq (1 - Q(\delta_1))^N \frac{1}{\sigma} \left(\frac{1}{\bar{\gamma}} - \frac{1}{\sigma\delta_1 + \bar{\gamma}} \right) + (1 - Q(\delta_2))^N \frac{1}{\sigma} \left(\frac{1}{\sigma\delta_1 + \bar{\gamma}} - \frac{1}{\sigma\delta_2 + \bar{\gamma}} \right) + \cdots + \frac{1}{\sigma} \left(\frac{1}{\sigma\delta_M + \bar{\gamma}} \right) \quad (37)$$

We use $\delta_m = \sqrt{c_m \ln(N)}$ where $0 \leq c_m \leq 1$, inequality $(1 - x)^N \leq \frac{1}{1 + Nx}$, and a lower bound on Q-function $Q(x) \geq \kappa e^{-x^2}$, where $\kappa = 0.3885$ to bound $(1 - Q(\delta_m))^N$:

$$(1 - Q(\delta_m))^N \leq \frac{1}{1 + \kappa N^{1-c_m}} \quad (38)$$

Using (38) in (37), we get

$$\mathcal{I}_2^{\text{RELAY}}(N, \sigma) \leq \frac{1}{\sigma} \left[\frac{1}{\bar{\gamma} + \sigma \sqrt{c_M \ln(N)}} + \sum_{m=1}^{M-1} \left(\frac{1}{1 + \kappa N^{1-c_m}} \right) \left(\frac{1}{\bar{\gamma} + \sigma \sqrt{c_{m-1} \ln(N)}} - \frac{1}{\bar{\gamma} + \sigma \sqrt{c_m \ln(N)}} \right) \right], \quad (39)$$

where $c_0 = 0$. Using Lemma 1, and (35), (39) in (17), and neglecting negative terms, we get (23). When $N \rightarrow \infty$, we get the scaling law for energy consumption of Theorem 3.

APPENDIX E

THEOREM 4: ENERGY OVERHEAD OF D2D RELAYING

Using (30) and logarithm inequality $\frac{x}{x+1} \leq \log_e(1+x) \leq x$, the integral in (25) for expected energy in D2D relaying can be represented in terms of exponential integral:

$$\begin{aligned} (\eta_1^{(d)} + 0.5\eta_2^{(d)}(P_{\max}^{\text{pkt}} + P_{\min}^{\text{pkt}})) \frac{1}{\bar{\gamma}^{(d)}} E_1\left(\frac{\gamma_{\text{th}}^{(d)}}{\bar{\gamma}^{(d)}}\right) &\leq \bar{E}^{\text{D2D}} \leq \\ (\eta_1^{(d)} + 0.5\eta_2^{(d)}(P_{\max}^{\text{pkt}} + P_{\min}^{\text{pkt}})) \left(\exp\left(-\frac{\gamma_{\text{th}}^{(d)}}{\bar{\gamma}^{(d)}}\right) + \frac{1}{\bar{\gamma}^{(d)}} E_1\left(\frac{\gamma_{\text{th}}^{(d)}}{\bar{\gamma}^{(d)}}\right) \right) \end{aligned} \quad (40)$$

Further, we use the inequality on exponential integral $0.5 \exp(-x) \log_e(1 + 2/x) < E_1(x) < \exp(-x) \log_e(1 + 1/x)$ and $\exp(x) > 1 + x$ to get (27) of Theorem 4.

REFERENCES

- [1] J. Andrews, S. Buzzi, W. Choi, S. Hanly, A. Lozano, A. Soong, and J. Zhang, “What will 5G be?” *IEEE Journal on Selected Areas in Communications*, vol. 32, no. 6, pp. 1065–1082, June 2014.
- [2] M. Shafi, A. Molisch, P. Smith, T. Haustein, P. Zhu, P. D. Silva, F. Tufvesson, A. Benjebbour, and G. Wunder, “5G: A tutorial overview of standards, trials, challenges, deployment, and practice,” *IEEE Journal on Selected Areas in Communications*, vol. 35, no. 6, pp. 1201–1221, June 2017.
- [3] M. Agiwal, A. Roy, and N. Saxena, “Next generation 5G wireless networks: A comprehensive survey,” *IEEE Communications Surveys Tutorials*, vol. 18, no. 3, pp. 1617–1655, thirdquarter 2016.
- [4] G. Li, Z. Xu, C. Xiong, C. Yang, S. Zhang, Y. Chen, and S. Xu, “Energy-efficient wireless communications: tutorial, survey, and open issues,” *IEEE Wireless Communications*, vol. 18, no. 6, pp. 28–35, December 2011.
- [5] D. Feng, C. Jiang, G. Lim, L. J. Cimini, G. Feng, and G. Y. Li, “A survey of energy-efficient wireless communications,” *IEEE Communications Surveys Tutorials*, vol. 15, no. 1, pp. 167–178, First 2013.
- [6] S. Buzzi, Chih-Lin I, T. Klein, H. V. Poor, C. Yang, and A. Zappone, “A survey of energy-efficient techniques for 5G networks and challenges ahead,” *IEEE Journal on Selected Areas in Communications*, vol. 34, no. 4, pp. 697–709, April 2016.
- [7] S. Buzzi and H. V. Poor, “Joint receiver and transmitter optimization for energy-efficient CDMA communications,” *IEEE Journal on Selected Areas in Communications*, vol. 26, no. 3, pp. 459–472, April 2008.
- [8] G. Miao, N. Himayat, G. Li, and S. Talwar, “Distributed interference-aware energy-efficient power optimization,” *IEEE Transactions on Wireless Communications*, vol. 10, no. 4, pp. 1323–1333, April 2011.
- [9] A. Zappone, E. Jorswieck, and A. Leshem, “Distributed resource allocation for energy efficiency in MIMO OFDMA wireless networks,” *IEEE Journal on Selected Areas in Communications*, vol. 34, no. 12, pp. 3451–3465, Dec 2016.
- [10] —, “Distributed assignment and resource allocation for energy efficiency in MIMO wireless networks,” in *WSA 2016; 20th International ITG Workshop on Smart Antennas*, March 2016, pp. 1–5.
- [11] —, “Distributed fractional programming in matched multiple access channels,” in *2016 IEEE Sensor Array and Multichannel Signal Processing Workshop (SAM)*, July 2016, pp. 1–5.
- [12] C. Sun, Y. Cen, and C. Yang, “Energy efficient OFDM relay systems,” *IEEE Transactions on Communications*, vol. 61, no. 5, pp. 1797–1809, May 2013.

- [13] A. Zappone, P. Cao, and E. Jorswieck, "Energy efficiency optimization in relay-assisted MIMO systems with perfect and statistical CSI," *IEEE Transactions on Signal Processing*, vol. 62, no. 2, pp. 443–457, Jan 2014.
- [14] K. Cheung, S. Yang, and L. Hanzo, "Achieving maximum energy-efficiency in multi-relay OFDMA cellular networks: A fractional programming approach," *IEEE Transactions on Communications*, vol. 61, no. 7, pp. 2746–2757, July 2013.
- [15] T. Himsoon, W. Siriwongpairat, Z. Han, and K. Liu, "Lifetime maximization via cooperative nodes and relay deployment in wireless networks," *IEEE Journal on Selected Areas in Communications*, vol. 25, no. 2, pp. 306–317, February 2007.
- [16] R. Madan, N. Mehta, A. Molisch, and J. Zhang, "Energy-efficient cooperative relaying over fading channels with simple relay selection," *IEEE Transactions on Wireless Communications*, vol. 7, no. 8, pp. 3013–3025, August 2008.
- [17] G. Lim and L. Cimini, "Energy-efficient cooperative beamforming in clustered wireless networks," *IEEE Transactions on Wireless Communications*, vol. 12, no. 3, pp. 1376–1385, March 2013.
- [18] Z. Zhou, S. Zhou, S. Cui, and J. Cui, "Energy-efficient cooperative communication in a clustered wireless sensor network," *IEEE Transactions on Vehicular Technology*, vol. 57, no. 6, pp. 3618–3628, Nov 2008.
- [19] A. Bletsas, A. Khisti, D. Reed, and A. Lippman, "A simple cooperative diversity method based on network path selection," *IEEE Journal on Selected Areas in Communications*, vol. 24, no. 3, pp. 659–672, March 2006.
- [20] I. Krikidis, J. Thompson, S. McLaughlin, and N. Goertz, "Amplify-and-forward with partial relay selection," *IEEE Communications Letters*, vol. 12, no. 4, pp. 235–237, April 2008.
- [21] Y. Jing and H. Jafarkhani, "Network beamforming using relays with perfect channel information," *IEEE Transactions on Information Theory*, vol. 55, no. 6, pp. 2499–2517, June 2009.
- [22] S. Ikki and M. Ahmed, "Performance analysis of adaptive decode-and-forward cooperative diversity networks with best-relay selection," *IEEE Transactions on Communications*, vol. 58, no. 1, pp. 68–72, January 2010.
- [23] A. Kalantari, M. Mohammadi, and M. Ardebilipour, "Performance analysis of opportunistic relaying over imperfect non-identical log-normal fading channels," in *2011 IEEE 22nd International Symposium on Personal, Indoor and Mobile Radio Communications*, Sept 2011, pp. 1909–1913.
- [24] A. Nosratinia, T. Hunter, and A. Hedayat, "Cooperative communication in wireless networks," *IEEE Communications Magazine*, vol. 42, no. 10, pp. 74–80, Oct 2004.
- [25] Q. Li, R. Hu, Y. Qian, and G. Wu, "Cooperative communications for wireless networks: techniques and applications in LTE-advanced systems," *IEEE Wireless Communications*, vol. 19, no. 2, April 2012.
- [26] Y. Chen and Q. Zhao, "On the lifetime of wireless sensor networks," *IEEE Communications Letters*, vol. 9, no. 11, pp. 976–978, Nov 2005.
- [27] Q. Zhao and L. Tong, "Opportunistic carrier sensing for energy-efficient information retrieval in sensor networks," *EURASIP Journal on Wireless Communications and Networking*, vol. 2005, no. 2, p. 125040, Apr 2005.
- [28] Y. Chen, Q. Zhao, V. Krishnamurthy, and D. Djonin, "Transmission scheduling for optimizing sensor network lifetime: A stochastic shortest path approach," *IEEE Transactions on Signal Processing*, vol. 55, no. 5, pp. 2294–2309, 2007.
- [29] Y. Chen and Q. Zhao, "An integrated approach to energy-aware medium access for wireless sensor networks," *IEEE Transactions on Signal Processing*, vol. 55, no. 7, pp. 3429–3444, 2007.
- [30] K. Cohen and A. Leshem, "A time-varying opportunistic approach to lifetime maximization of wireless sensor networks," *IEEE Transactions on Signal Processing*, vol. 58, no. 10, pp. 5307–5319, Oct 2010.
- [31] W. Huang, Y. Hong, and C. Kuo, "Lifetime maximization for amplify-and-forward cooperative networks," *IEEE Transactions on Wireless Communications*, vol. 7, no. 5, pp. 1800–1805, May 2008.
- [32] Z. Zhou, S. Zhou, J. Cui, and S. Cui, "Energy-efficient cooperative communication based on power control and selective single-relay in wireless sensor networks," *IEEE transactions on Wireless Communications*, vol. 7, no. 8, 2008.

- [33] K. Cohen and A. Leshem, "Time-varying opportunistic protocol for maximizing sensor networks lifetime," in *2009 IEEE International Conference on Acoustics, Speech and Signal Processing*, April 2009, pp. 2421–2424.
- [34] Y. Yaffe, A. Leshem, and E. Zehavi, "Stable matching for channel access control in cognitive radio systems," in *2010 2nd International Workshop on Cognitive Information Processing*, June 2010, pp. 470–475.
- [35] A. Leshem, E. Zehavi, and Y. Yaffe, "Multichannel opportunistic carrier sensing for stable channel access control in cognitive radio systems," *IEEE Journal on Selected Areas in Communications*, vol. 30, no. 1, pp. 82–95, January 2012.
- [36] O. Naparstek and A. Leshem, "A fast matching algorithm for asymptotically optimal distributed channel assignment," in *2013 18th International Conference on Digital Signal Processing (DSP)*, July 2013, pp. 1–6.
- [37] —, "Fully distributed optimal channel assignment for open spectrum access," *IEEE Transactions on Signal Processing*, vol. 62, no. 2, pp. 283–294, Jan 2014.
- [38] D. Feng, L. Lu, Y. Yuan-Wu, G. Y. Li, G. Feng, and S. Li, "Device-to-device communications underlaying cellular networks," *IEEE Transactions on Communications*, vol. 61, no. 8, pp. 3541–3551, August 2013.
- [39] A. Asadi, Q. Wang, and V. Mancuso, "A survey on device-to-device communication in cellular networks," *IEEE Communications Surveys Tutorials*, vol. 16, no. 4, pp. 1801–1819, Fourthquarter 2014.
- [40] M. N. Tehrani, M. Uysal, and H. Yanikomeroglu, "Device-to-device communication in 5G cellular networks: challenges, solutions, and future directions," *IEEE Communications Magazine*, vol. 52, no. 5, pp. 86–92, May 2014.
- [41] P. Mach, Z. Becvar, and T. Vanek, "In-band device-to-device communication in OFDMA cellular networks: A survey and challenges," *IEEE Communications Surveys & Tutorials*, vol. 17, no. 4, 2015.
- [42] J. H. Song, H.-T. Roh, and J.-W. Lee, "Opportunistic scheduling and incentive mechanism for OFDMA networks with D2D relaying," *Computer Networks*, vol. 91, pp. 772–787, Oct 2010.
- [43] J. Deng, A. A. Dowhuszko, R. Freij, and O. Tirkkonen, "Relay selection and resource allocation for D2D-relaying under uplink cellular power control," in *2015 IEEE Globecom Workshops (GC Wkshps)*, Dec 2015, pp. 1–6.
- [44] A. Chaaban and A. Sezgin, "Device-relaying in cellular D2D networks: A fairness perspective," *CoRR*, vol. abs/1505.00114, 2015. [Online]. Available: <http://arxiv.org/abs/1505.00114>
- [45] A. Al-Hourani, S. Kandeepan, and E. Hossain, "Relay-assisted device-to-device communication: A stochastic analysis of energy saving," *IEEE Transactions on Mobile Computing*, vol. 15, no. 12, pp. 3129–3141, Dec 2016.
- [46] A. Asadi, V. Mancuso, and R. Gupta, "DORE: An experimental framework to enable outband D2D relay in cellular networks," *IEEE/ACM Transactions on Networking*, vol. PP, no. 99, pp. 1–14, 2017.
- [47] Y. Li, J. Li, J. Jiang, and M. Peng, "Performance analysis of device-to-device underlay communication in Rician fading channels," in *2013 IEEE Global Communications Conference (GLOBECOM)*, Dec 2013, pp. 4465–4470.
- [48] Y. J. Chun, S. L. Cotton, H. S. Dhillon, A. Ghayeb, and M. O. Hasna, "A stochastic geometric analysis of device-to-device communications operating over generalized fading channels," *IEEE Transactions on Wireless Communications*, vol. 16, no. 7, pp. 4151–4165, July 2017.
- [49] G. G. Messier, "Opportunistic transmission using large scale channel effects," *IEEE Transactions on Communications*, vol. 58, no. 11, pp. 3110–3114, November 2010.
- [50] X. Liu, Q. He, Y. Li, and J. Wang, "Large-scale fading based power allocation for device-to-device underlay cellular communication," in *2015 IEEE 81st Vehicular Technology Conference (VTC Spring)*, May 2015, pp. 1–5.
- [51] J. Qiao, X. Shen, J. Mark, Q. Shen, Y. He, and L. Lei, "Enabling device-to-device communications in millimeter-wave 5G cellular networks," *IEEE Communications Magazine*, vol. 53, no. 1, pp. 209–215, January 2015.
- [52] C. de Lima, H. Alves, P. Nardelli, and M. Latva-aho, "Effects of relay selection strategies on the spectral efficiency of wireless systems with half- and full-duplex nodes," *IEEE Transactions on Vehicular Technology*, vol. 66, no. 8, pp. 7578–7583, Aug 2017.

- [53] X. Lin, J. Andrews, A. Ghosh, and R. Ratasuk, "An overview of 3GPP device-to-device proximity services," *IEEE Communications Magazine*, vol. 52, no. 4, pp. 40–48, April 2014.
- [54] S. Chang, P. Cosman, and L. Milstein, "Chernoff-type bounds for the Gaussian error function," *IEEE Transactions on Communications*, vol. 59, no. 11, pp. 2939–2944, November 2011.
- [55] 3GPP, "Study on LTE Device to Device Proximity Services; Radio Aspects," 3rd Generation Partnership Project (3GPP), TR 36.843, 3 2014. [Online]. Available: <http://www.3gpp.org/dynareport/36843.htm>
- [56] M. Lauridsen, L. Noël, T. B. Sørensen, and P. Mogensen, "An empirical LTE smartphone power model with a view to energy efficiency evolution," *Intel Technology Journal*, vol. 18, no. 1, pp. 172–193, 2014.
- [57] Y. J. Bultitude and T. Rautiainen, "IST-4-027756 WINNER II D1. 1.2 V1. 2 WINNER II channel models," EBITG, TUI, UOULU, CU/CRC, NOKIA, Tech. Rep., Tech. Rep., 2007.