UAV-Enabled Mobile Edge Computing: Offloading Optimization and Trajectory Design

Fuhui Zhou^{§‡}, Yongpeng Wu*, Haijian Sun[§], Zheng Chu[†]

[§]Utah State University, USA, [‡]Nanchang University, Nanchang, China,

*Shanghai Jiao Tong University, China, [†]University of Surrey, Guildford, U.K

Email: {zhoufuhui@ieee.org, yongpeng.wu2016@gmail.com, h.j.sun@ieee.org, andrew.chuzheng7@gmail.com}

Abstract—With the emergence of diverse mobile applications (such as augmented reality), the quality of experience of mobile users is greatly limited by their computation capacity and finite battery lifetime. Mobile edge computing (MEC) and wireless power transfer are promising to address this issue. However, these two techniques are susceptible to propagation delay and loss. Motivated by the chance of short-distance line-of-sight achieved by leveraging unmanned aerial vehicle (UAV) communications, an UAV-enabled wireless powered MEC system is studied. A power minimization problem is formulated subject to the constraints on the number of the computation bits and energy harvesting causality. The problem is non-convex and challenging to tackle. An alternative optimization algorithm is proposed based on sequential convex optimization. Simulation results show that our proposed design is superior to other benchmark schemes and the proposed algorithm is efficient in terms of the convergence.

Index Terms—Mobile edge computing, resource allocation, unmanned aerial vehicle communications, trajectory optimization, wireless power transfer.

I. INTRODUCTION

ITH the development of Internet of Things (IoT), the emerging diverse mobile applications (augmented reality, face recognition, mobile online gaming, etc.) enable mobile users to enjoy a high quality of experience [1]. However, these applications are latency-sensitive and need a high computation capability. Due to the limited battery and low computation capability, it is challenging for mobile devices to execute these applications [2], [3]. Fortunately, mobile edge computing (MEC) has been recognized as a promising technique to tackle this challenge [4]. It provides the edge network with cloud computing service. Mobile users can offload their computation tasks into the edge network. Unlike mobile cloud computing (MCC), network edge devices in MEC, such as access points, can perform cloud-like computing and are deployed in close proximity to users. MEC has received increasing attention in both academia and industry since it has advantages of saving energy for users, providing low latency services and achieving security for mobile applications [5]-[9].

On the other hand, wireless power transfer (WPT) techniques are promising for prolonging the operational time of energy-limited mobile devices [10], [11]. Particularly, radio frequency (RF) signals are used as energy sources for energy harvesting (EH). Compared to the conventional EH techniques, such as solar charging, WPT techniques can provide a controllable and stable power. They are important for energy-limited mobile devices, which are required to execute local lowcomputation tasks and offload computation-extensive tasks [6]-[9]. However, the harvested power level is greatly influenced by the severe propagation loss. Recently, an unmanned aerial vehicle (UAV)-enabled WPT architecture has been proposed to improve the energy transfer efficiency [12]. It utilizes an UAV as an energy transmitter for powering the ground mobile users. It was shown that the harvested power level can be significantly improved due to the higher chance of shortdistance line-of-sight (LoS) energy transmit links [13].

Motivated by the UAV-enabled WPT architecture, a UAVenabled wireless powered MEC system is studied in this paper. In the system, the UAV transmits energy to multiple ground users and the ground users exploit the harvested energy for local computing and computation tasks offloading. To the authors' best knowledge, this is the first work that establishes an UAV-enabled wireless powered MEC system and studies the joint optimization of computation offloading and trajectory design. The related works are summarized as follows.

In [5], the revenue of the wireless cellular networks with MEC was maximized by jointly optimizing the computation offloading decision and resource allocation. The authors in [6]-[9] extended the resource allocation problems into wireless powered MEC systems. Specifically, in [6], an energyefficient resource allocation strategy was proposed by jointly optimizing the number of the local computation bits and the offloading computation bits under the causal energy harvesting constraint. The authors in [7] proposed an efficient reinforcement learning-based resource management scheme in an MEC system with energy harvesting. It was shown that the computation performance can be significantly improved by using the proposed algorithm. In [8] and [9], a joint optimization framework was proposed in wireless powered MEC systems with different operational paradigms, namely, binary and partial offloading, respectively. In the binary offloading paradigm, the computation task is completely executed in mobile devices or offloaded into network edge devices for computing. In the partial offloading paradigm, the computation task can be divided into two parts, one for local computing and

The research was supported by the U.S. National Science Foundation grant EARS-1547312, the National Natural Science Foundation of China (61701214, 61701301, 61661028, 61631015, and 61561034), the Young Natural Science Foundation of Jiangxi Province (20171BAB212002), the China Postdoctoral Science Foundation (2017M610400) and the Postdoctoral schedule fund of Jiangxi Province(2017RC17).

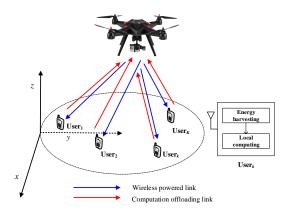


Fig. 1: The system model.

the other for offloading. The computation rate was maximized in [8] and the transmit power was minimized in [9] by jointly optimizing the computing frequency and the transmit power.

In [6]-[9], the access point or the energy transmitter equipped with an MEC server is deployed at the fixed location. It results in a low energy transfer efficiency due to the severe propagation loss [10], [11]. In order to tackle this issue, the authors designed UAV-enabled wireless powered systems and jointly optimized the resource allocation and trajectory of the UAV [12], [13]. However, MEC was not considered in [12] and [13]. Recently, an UAV-enabled MEC system was designed in [14] and the transmit power of users was minimized by jointly optimizing the number of the local computation bits, the offloading computation bits and the downloading bits.

Different from [12]-[14], an UAV-enabled wireless powered MEC system is studied in this paper. A power minimization problem is formulated by jointly optimizing the number of the offloading computation bits, the local computation frequencies of users and the UAV, and the trajectory of the UAV. It is challenging to solve the formulated non-convex problem due to the existing couple among the optimized variables. An alternative optimization algorithm is proposed to solve it by using the sequential convex optimization (SCA) techniques. Simulation results show that our proposed resource allocation scheme outperforms other benchmark schemes.

The remainder of this paper is organized as follows. The system model is presented in Section II. Section III presents the energy minimization problem. Section IV presents simulation results. The paper concludes with Section V.

II. SYSTEM MODEL

An UAV-enabled wireless powered MEC system is considered in Fig. 1, where an UAV equipped with an MEC server transmits energy to K users and provides MEC services for these users. In this paper, the partial offloading paradigm is applied. Similar to [8] and [9], users can simultaneously perform energy harvesting, local computing and computation offloading. Without loss of generality, a three-dimensional (3D) Euclidean coordinate is adopted. Each user is fixed at the ground. The location of the *k*th ground user is denoted by \mathbf{q}_k , where $\mathbf{q}_k = [x_k, y_k]$, $k \in \mathcal{K}$ and $\mathcal{K} = \{1, 2, \dots, K\}$. Boldface lower case letters represent vectors, and x_k and y_k are the horizontal plane coordinate of the *k*th ground user. It is assumed that the positions of users are known to the UAV for designing trajectory. A finite time horizon with during *T* is considered. During the finite time, the UAV flies at a fixed altitude (H > 0). A block fading channel model is applied. During the finite time, the channel is unchanged.

For ease of exposition, the finite time T is discretized into N equal-time slots, denoted by $n = 1, 2, \dots, N$. At the *n*th slot, it is assumed that the horizontal plane coordinate of the UAV is $\mathbf{q}_u[n] = [x_u[n], y_u[n]]$. Similar to [13]-[15], it is assumed that the wireless channel between the UAV and each user is dominated by the LoS channel. Thus, the channel power gain between the UAV and the *k*th user is denoted by $h_k[n]$, given as

$$h_{k}[n] = \beta_{0}d_{k,n}^{-2} = \frac{\beta_{0}}{H^{2} + \left\|\mathbf{q}_{u}[n] - \mathbf{q}_{k}\right\|^{2}}, k \in \mathcal{K}, n \in \mathcal{N},$$
(1)

where β_0 is the channel power gain at a reference distance $d_0 = 1$ m; $d_{k,n}$ is the horizontal plane distance between the UAV and the *k*th user at the *n*th slot, $n \in \mathcal{N}$, $\mathcal{N} = \{1, 2, \dots, N\}$, and $\|\cdot\|$ denotes its Euclidean norm. In order to reach meaningful insights into the design of an UAV-enabled wireless powered MEC system, similar to [6]-[10], a linear EH model is applied. Thus, the harvested energy at the *k*th user during *n* time slots denoted by $E_k[n]$, is given as

$$E_{k}[n] = \sum_{i=1}^{n} \frac{T\eta h_{k}[i] P_{u}}{N},$$
(2)

where η denotes the energy conservation efficiency, $0 < \eta \leq 1$ and P_u is the transmit power of the UAV. In this paper, the UAV employs a constant power transmission [12]-[15]. During the *n*th slot, all users perform energy harvesting, local computing and computation offloading. In order for all users to offload their bits to the UAV for computation, a time division multiple access (TDMA) protocol is applied. The time interval T/N is divided into K time slots with duration $\lambda = T/(NK)$ and K users offload their computation bits to the UAV one by one. Similar to [6]-[9], the received energy and the energy for transmitting the computed results of the UAV are ignored.

Let $l_k[n]$ and $f_k[n]$ denote the number of the offloading bits and the central processing unit (CPU) frequency (cycles/s) of the *k*th user at the *n*th slot, respectively. Thus, the transmit power of the *k*th user for offloading $l_k[n]$ computation bits denoted by $P_k[n]$, is given as

$$P_k[n] = \frac{\Gamma \sigma^2 \left(2^{\frac{l_k[n]}{B\lambda}} - 1 \right)}{h_k[n]},\tag{3}$$

where B is the communication bandwidth and σ^2 denotes the noise power at the user. In (3), Γ is a constant related to the gap from the channel capacity owning to a practical coding and modulation scheme. It is assumed that $\Gamma = 1$ in this paper for simplicity. Let $f_u[n]$ denote the CPU frequency of the UAV at the *n*th slot. According to [6]-[9], the energy consumed for the local computation at the *k*th user and that for the offloading computation at the UAV in the *n*th slot are denoted by $E_{k,l}[n]$ and $E_{u,o}[n]$, respectively given as

$$E_{k,l}[n] = \gamma_c K \lambda [f_k[n]]^3, \qquad (4a)$$

$$E_{u,o}[n] = \gamma_c K \lambda [f_u[n]]^3, \qquad (4b)$$

where γ_c is the effective switched capacitance of the CPU. Similar to the works in [14] and [16], the propulsion energy consumption model at the UAV due to the flying in the *n*th slot denoted by $E_s[n]$, is given as

$$E_s[n] = \kappa \|v_u[n]\|^2, \tag{5a}$$

$$v_u[n] = \frac{\|\mathbf{q}_u[n+1] - \mathbf{q}_u[n]\|}{K\lambda},$$
(5b)

where $\kappa = 0.5WT/N$ and W is the mass of the UAV. Note that the propulsion energy consumption model employed in this paper only depends on the velocity. In future work, we will exploit a more general model that considers both the velocity and acceleration of the UAV.

III. ENERGY MINIMIZATION DESIGN

A. The Energy Minimization Problem Formulation

In the UAV-enabled wireless powered MEC system, in order to minimize the energy consumed at the UAV while guaranteeing the computation bits of all users, the number of the offloading computation bits and the CPU frequency of the users, the CPU frequency and the trajectory of the UAV are jointly optimized. The energy minimization problem can be formulated as P_1 , given as

$$\mathbf{P}_{1}: \min_{\Xi} \sum_{n=1}^{N} \kappa \|v_{u}[n]\|^{2} + TP_{u} + \sum_{n=2}^{N} \gamma_{c} K \lambda [f_{u}[n]]^{3},$$
 (6a)

s.t.
$$C1: \sum_{n=1}^{N} \frac{\lambda K f_k[n]}{M} + \sum_{n=1}^{N-1} l_k[n] = R_k, k \in \mathcal{K},$$
 (6b)

$$C2: \sum_{i=1}^{n} E_{k,l}[i] + \sum_{i=1}^{n} \lambda P_k[i] \le \sum_{i=1}^{n} E_k[i], k \in \mathcal{K}, n \in \mathcal{N},$$
(66)

$$C3: \sum_{j=2}^{n} \frac{f_{u}[j] K\lambda}{M} \le \sum_{k=1}^{K} \sum_{i=1}^{n-1} l_{k}[i], k \in \mathcal{K}, n \in \mathcal{N}_{-N},$$
(6d)

$$C4: \sum_{i=2}^{N} \frac{f_{u}[j] K\lambda}{M} = \sum_{k=1}^{K} \sum_{i=1}^{N-1} l_{k}[i], k \in \mathcal{K},$$
(6e)

$$C5: l_k[N] = 0, f_u[1] = 0, k \in \mathcal{K},$$
(6f)

$$C6: \|\mathbf{q}_u[n+1] - \mathbf{q}_u[n]\| \le V_{\max}K\lambda, n \in \mathcal{N},$$
(6g)

$$C7: \mathbf{q}_u \left[1\right] = \mathbf{q}_0, \mathbf{q}_u \left[N+1\right] = \mathbf{q}_F, \tag{6h}$$

$$C8: f_u[n] \ge 0, f_k[n] \ge 0, k \in \mathcal{K}, n \in \mathcal{N}, \tag{6i}$$

where Ξ denotes the variable set consisting of $f_u[n]$, $\mathbf{q}_u[n]$, $l_k[n]$, $f_k[n]$; R_k denotes the total number of the computation bits of the *k*th user; V_{\max} is the maximum flying speed of the UAV; \mathbf{q}_0 and \mathbf{q}_F are the destined initial

and final locations of the UAV, respectively; M denotes the number of CPU cycles required for computing one bit at the user and the UAV. \mathcal{N}_{-N} denotes the set \mathcal{N} other than N. The constraint C1 is the total computation bits required at the kth user; C2 is the energy causal constraint that the energy consumed for the local computation and offloading computation bits cannot be higher than the harvesting energy; C3 represents that the number of the computation bits at the UAV in the nth slots cannot be higher than the total number of the offloading computation bits of all users before the n-1th slot. Note that the UAV starts to compute the offloading bits at the nth slots only when all users finish offloading the computation bits of the n-1th slot; C4 denotes that all the offloading computation bits of users should be computed; C5 represents that the UAV does not execute the computation task in the first slot and all users do not offload their computation tasks in the last slot; C6 is the flying speed constraint and C7 is the initial and final locations constraint related to the UAV.

It is challenging to solve the non-convex problem P_1 due to the presence of the couple among the optimization variables $\mathbf{q}_u[n]$, $l_k[n]$ and $f_k[n]$. An alternative algorithm is proposed to solve P_1 in the following subsection.

B. Computation Offloading And CPU Frequency Optimization

It is seen from P₁ that P₁ is convex for a given trajectory $\mathbf{q}_{u}[n]$. Thus, for a given $\mathbf{q}_{u}[n]$, P₁ can be transformed as P₂, given as

$$\mathbf{P}_{2}: \min_{f_{u}[n], l_{k}[n], f_{k}[n]} \sum_{n=2}^{N} \gamma_{c} K \lambda[f_{u}[n]]^{3}, \qquad (7a)$$

s.t.
$$C1 - C5$$
 and $C8$. (7b)

Since P_2 is convex, it can be solved by using the Lagrange duality method [17], [18]. By solving P_2 , Theorem 1 can be obtained as follows.

Theorem 1: For a given trajectory $\mathbf{q}_u[n]$, the optimal offloading computation bits and the CPU frequency of the users, and the CPU frequency of the UAV denoted by $l_k^{opt}[n]$, $f_u^{opt}[n]$ and $f_k^{opt}[n]$, can be respectively given as

$$l_{k}^{opt}[n] = B\lambda \log_{2} \left\{ \frac{Bh_{k}[n] \left[\sum_{j=n+1}^{N-1} \theta_{j} + \mu_{k} - \theta_{N} \right]}{\sum_{j=n}^{N} \nu_{k,j} \Gamma \sigma^{2} \ln 2} \right\},$$
(8a)

$$f_u^{opt}[n] = \begin{cases} 0, \ n = 1\\ \sqrt{\frac{\theta_N - \sum\limits_{j=n}^{N-1} \theta_j}{\frac{3\gamma_c M}{3\gamma_c M}}}, \ n = 2, \cdots, N-1 \\ \sqrt{\frac{\theta_N}{3\gamma_c M}}, \ n = N \end{cases}$$
(8b)

$$f_k^{opt}[n] = \sqrt{\frac{\mu_k}{3\gamma_c MK \sum_{j=n}^N \nu_{k,j}}}, k \in \mathcal{K}, n \in \mathcal{N}$$
(8c)

where $\mu_k \geq 0$, $\nu_{k,n} \geq 0$ and $\theta_n \geq 0$ are the dual variables associated with the constraints C1, C2, C3 and C4, respectively.

Proof: See Appendix A.

Remark 1: Theorem 1 indicates that the CPU frequency of the UAV increases with the time slots since $\theta_N > 0$ and $\theta_n \ge 0$ when $n = 2, 3, \dots, N - 1$. It means that the total number of the offloading computation bits increases with the time slots. Thus, in order to decrease the total energy consumed at the UAV, users need to allocate a high energy for local computation so that the number of the offloading computation can be decreased. It is also seen that the number of the offloading computation bits is increased when the channel condition between the UAV and users is improved. This indicates that the number of the offloading computation bits of users increases with the decrease of the distance between the user and the UAV. Finally, the dual variables can be obtained by using the subgradient algorithm [19].

C. Trajectory Optimization

For any given number of the offloading computation bits, the CPU frequencies of users and the UAV, the trajectory optimization problem can be formulated as P_3 , given as

$$\mathbf{P}_{3}: \min_{\mathbf{q}_{u}[n]} \sum_{n=1}^{N} \kappa \|v_{u}[n]\|^{2}$$
(9a)

s.t.
$$C2, C6$$
 and $C7$. (9b)

Due to the constraint C2, P_3 is non-convex. In order to tackle C2, the SCA technique is exploited. It can guarantee that the obtained solutions satisfy the Karush-Kuhn-Tucker (KKT) conditions of P_3 . By using the SCA technique, Theorem 2 is given as follows.

Theorem 2: For any local trajectory $\mathbf{q}_{u}^{j}[n], n \in \mathcal{N}$ at the *j*th iteration, one has

$$\sum_{i=1}^{n} \frac{K\lambda\eta P_{u}\beta_{0}}{H^{2} + \left\|\mathbf{q}_{u}\left[i\right] - \mathbf{q}_{k}\right\|^{2}} \ge K\lambda\eta P_{u}\beta_{0}\overline{h_{k}}\left[n\right],\tag{10a}$$

$$\overline{h_k}[n] = \sum_{i=1}^n \left\{ \frac{H^2 + 2\|\mathbf{q}_u^j[i] - \mathbf{q}_k\|^2 - \|\mathbf{q}_u[i] - \mathbf{q}_k\|^2}{\left(H^2 + \|\mathbf{q}_u^j[i] - \mathbf{q}_k\|^2\right)^2} \right\},$$
(10b)

where the equality holds when $\mathbf{q}_u[n] = \mathbf{q}_u^j[n]$.

Proof: Let $f(z) = \frac{a}{b+z}$, where a and b are positive constants, and $z \ge 0$. Since f(z) is convex with respect to z, the following inequality can be obtain:

$$\frac{a}{b+z} \ge \frac{a}{b+z_0} - \frac{a}{(b+z_0)^2} (z-z_0), \qquad (11)$$

where z_0 is a given local point. By using eq. (11), Theorem 2 is obtained.

Using Theorem 2, P_3 can be solved by iteratively solving the approximate problem P_4 , given as

$$\mathbf{P}_{4}: \min_{\mathbf{q}_{u}[n]} \sum_{n=1}^{N} \kappa \|v_{u}[n]\|^{2},$$
(12a)

s.t.
$$C6 \text{ and } C7$$
, (12b)

$$\sum_{i=1}^{n} E_{k,l}[i] + \sum_{i=1}^{n} \lambda P_k[i] \le K \lambda \eta P_u \beta_0 \overline{h_k}[n], k \in \mathcal{K}, n \in \mathcal{N}.$$
(12c)

It is seen that P_4 is convex and can be readily solved by using the software CVX [10]. Based on solving P_2 and P_4 , an alternative optimization algorithm denoted by Algorithm 1 is given to solve P_1 . The details for Algorithm 1 can be found in Table 1. In Table 1, E_u^i denotes the value of the objective function of P_1 .

TABLE I: The alternative optimization algorithm

Algorithm 1: The alternative optimization algorithm for P_1		
1: Setting:		
$R_k, k \in \mathcal{K}, P_u, T, N, V_{\max}, \mathbf{q}_0, \mathbf{q}_F$, and the tolerance errors ξ, ξ_1 ;		
2: Initialization:		
The iterative number $i = 1$ and $\mathbf{q}_{u}^{i}[n]$;		
3: Repeat 1:		
calculate $l_k^{opt,i}[n], f_u^{opt,i}[n]$ and $f_k^{opt,i}[n]$		
using eq. (8) for given $\mathbf{q}_{u}^{i}[n]$;		
update μ_k , $\nu_{k,n}$ and θ_n using the subgradient algorithm;		
initialize the iterative number $j = 1$;		
Repeat 2:		
solve P ₄ by using CVX for the given $l_k^{opt,i}[n]$,		
$f_u^{opt,i}[n]$ and $f_k^{opt,i}[n]$;		
update $j = j + 1$, and $\mathbf{q}_{u}^{j}[n]$;		
$\text{if } \sum_{n=1}^{N} \left\ \mathbf{q}_{u}^{j}\left[n\right] - \mathbf{q}_{u}^{j}\left[n\right] \right\ \leq \xi$		
$\mathbf{q}_{u}^{i}\left[n ight]=\mathbf{q}_{u}^{j}\left[n ight];$		
break;		
end		
end Repeat 2		
update the iterative number $i = i + 1$;		
$\text{if } \left E_u^i - E_u^{i-1} \right \le \xi_1$		
break;		
end		
end Repeat 1		
4: Obtain solutions:		
$l_k^{opt}[n], f_u^{opt}[n] \text{ and } f_k^{opt}[n] \text{ and } \mathbf{q}_u^{opt}[n].$		

IV. SIMULATION RESULTS

In this section, simulation results are presented to compare the performance obtained by using our proposed design with that achieved by using two benchmark schemes, denoted by Scheme 1 and Scheme 2, respectively. In Scheme 1, the UAV flies straight with a constant speed from the initial position to the final position. In Scheme 2, the UAV flies along the trajectory that is a semi-circle with its diameter being $||\mathbf{q}_F - \mathbf{q}_0||$. The converge performance of the proposed algorithm is also evaluated by simulation results. The simulation settings are based on the works in [9] and [14]. The positions and the total

$$L(\Xi_{1}) = \sum_{n=2}^{N} \gamma_{c} K \lambda[f_{u}[n]]^{3} + \sum_{k=1}^{K} \mu_{k} \left[R_{k} - \sum_{n=1}^{N} \frac{\lambda f_{k}[n]}{M} - \sum_{n=1}^{N-1} l_{k}[n] \right]$$

+
$$\sum_{k=1}^{K} \sum_{n=1}^{N} \nu_{k,n} \left\{ \sum_{i=1}^{n} E_{k,i}[i] + \sum_{i=1}^{n} \lambda P_{k}[i] - \sum_{i=1}^{n} E_{k}[i] \right\} + \sum_{n=1}^{N-1} \theta_{n} \left\{ \sum_{j=2}^{n} \frac{f_{u}[j] K \lambda}{M} - \sum_{k=1}^{K} \sum_{i=1}^{n-1} l_{k}[i] \right\}$$

+
$$\theta_{N} \left\{ \sum_{k=1}^{K} \sum_{i=1}^{N-1} l_{k}[i] - \sum_{j=2}^{N} \frac{f_{u}[j] K \lambda}{M} \right\} + \sum_{k=1}^{K} \rho_{k} l_{k}[N] + \vartheta f_{u}[1]$$
(13)

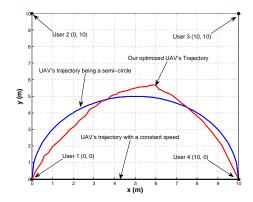


Fig. 2: The trajectories of the UAV under different schemes with T = 2 seconds.

number of the computation bits of users are set as: $\mathbf{q}_1 = [0, 0]$, $\mathbf{q}_2 = [0, 10]$, $\mathbf{q}_3 = [10, 10]$, $\mathbf{q}_4 = [10, 0]$, $R_1 = 2$ Mbits, $R_2 = 4$ Mbits, $R_3 = 6$ Mbits, and $R_4 = 3$ Mbits, respectively. The detail settings are given in Table II.

TABLE II: Simulation Parameters

Parameters	Notation	Typical Values
Numbers of Users	K	4
The height of the UAV	H	10 m
The time length of the UAV flying	T	2 sec
Numbers of CPU cycles	M	10 ³ cycles/bit
Energy conversation efficiency	η	0.8
Communication bandwidth	B	40 MHz
The receiver noise power	σ^2	$10^{-9} W$
The number of time slots	N	50
The mass of the UAV	W	9.65 kg
The effective switched capacitance	γ_c	10^{-28}
The channel power gain	β_0	-50 dB
The tolerance error	ξ, ξ_1	10^{-4}
The initial position of the UAV	\mathbf{q}_0	[0, 0]
The final position of the UAV	\mathbf{q}_F	[10, 0]
The maximum speed of the UAV	$V_{\rm max}$	10 m/s
The transmit power of the UAV	P_u	100 dBm

Fig. 2 shows the trajectories of the UAV under different schemes. The time length of the UAV flying is set as T = 2 seconds. The trajectories of the UAV under Scheme 1 and Scheme 2 are also presented. As shown in Fig. 2, under our proposed optimal trajectory, the UAV firstly flies smoothly and tends to User 2 and User 3, and then the UAV flies

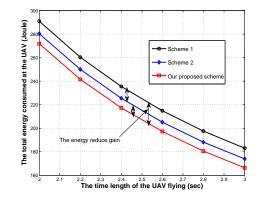


Fig. 3: The total energy consumed at the UAV versus the time length of the UAV flying under different schemes.

smoothly with a higher speed to the final position. The reason is that the UAV needs to provide more energy to User 2 and User 3, which has a larger number of computation bits to be offloaded. Moreover, in order to control the total number of the computation bits of all users offloaded to the UAV, the UAV flies with a higher speed in the end of the flying time so that the harvested energy of users used for offloading the computation bits can be compromised.

Fig. 3 shows the total energy consumed at the UAV versus the time length of the UAV flying under different schemes. It is seen that the energy consumed at the UAV by using our proposed scheme is the smallest among those by using the benchmark schemes. This demonstrates that our proposed scheme that jointly optimizes the number of the offloading computation bits, the CPU frequency of users and the UAV, and the trajectory of the UAV can is more efficient in terms of the energy minimization of the UAV. It is also seen that the total energy consumed at the UAV decreases with the increase of the time length of the UAV flying, irrespective of the adopted scheme. It can be explained by the fact that the total energy consumed at the UAV is dominated by the flying speed and the CPU frequency of the UAV, and the flying speed and the CPU frequency can be decreased when the flying time is increased.

Fig. 4 is presented to verify the efficiency of our proposed alternative algorithm. It can be seen that only several number of iterations are required for Algorithm 1 to converge.

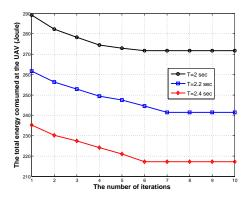


Fig. 4: The total energy consumed at the UAV versus the number of iterations T = 2, 2.2 or 2.4 seconds.

V. CONCLUSION

An UAV-enabled wireless powered MEC system was studied where the UAV provides multiple ground users with computation offloading and sustainable operation opportunities. The number of the offloading computation bits and the CPU frequency of users, the CPU frequency and the trajectory of the UAV were jointly optimized in order to minimize the energy consumed at the UAV. An alternative algorithm was proposed based on the SCA techniques. Simulation results show that our proposed design outperforms other benchmark schemes and that the proposed algorithm only requires several number of iterations to converge.

APPENDIX A Proof of Theorem 1

The Lagrangian of P₂ related to the proof is given by eq. (13) at the top of the previous page, where $\rho_k \ge 0$ and $\vartheta \ge 0$ are the dual variables related to the constraint C5; Ξ_1 is the set consisting of all optimization and dual variables. Thus, the derivations of the Lagrangian of P₂ with respect to $l_k [n]$ and $f_k [n]$, can be respectively given as

$$\frac{\partial L\left(\Xi\right)}{\partial l_{k}\left[n\right]} = \frac{\Gamma\sigma^{2}\left(2^{\frac{l_{k}\left[n\right]}{B\lambda}}\right)\ln 2}{Bh_{k}\left[n\right]}\sum_{j=n}^{N}\nu_{k,j} - \left[\sum_{j=n+1}^{N-1}\theta_{j} + \mu_{k} - \theta_{N}\right],$$
(14a)

$$\frac{\partial L\left(\Xi\right)}{\partial f_k\left[n\right]} = -\frac{\mu_k \lambda}{M} + 3\gamma_c K \lambda \sum_{j=n}^N \nu_{k,j} [f_k\left[n\right]]^2.$$
(14b)

Let their derivations be zero. Thus, eq. (8a) and eq. (8c) are obtained. Let the derivation of the Lagrangian of P₂ with

respect to $f_u[n]$ be zero. One has

$$3\gamma_{c}[f_{u}[n]]^{2} + \frac{\left(\sum_{j=n}^{N-1}\theta_{j} - \theta_{N}\right)}{M} = 0, n = 2, \cdots, N-1,$$
(15a)

$$3\gamma_c [f_u[N]]^2 - \frac{\theta_N}{M} = 0, n = N.$$
 (15b)

From eq. (15), eq. (8b) is obtained. The proof for Theorem 1 is completed.

REFERENCES

- L. Wei, R. Q. Hu, Y. Qian, G. Wu, "Enabling device-to-device communications underlaying cellular networks: challenges and research aspects," *IEEE Commun. Mag.*, vol.52, no.6, pp.90-96, June 2014.
- [2] F. Zhou, Y. Wu, R. Q. Hu, Y. Wang, and K. K. Wong, "Energyefficient NOMA enabled heterogeneous cloud radio access networks," *IEEE Network*, to be published, 2017.
- [3] R. Q. Hu and Y. Qian, "An energy efficient and spectrum efficient wireless heterogeneous network framework for 5G systems," *IEEE Commun. Mag.*, vol.52, no.5, pp.94-101, May 2014.
- [4] L. Wei, R. Q. Hu, Y. Qian, G. Wu, "Key elements to enable millimeter wave communications for 5G wireless systems," *IEEE Wireless Commun. Mag.*, vol.21, no.6, pp. 136-143, Dec. 2014.
- [5] C. Wang, et al., "Computation offloading and resource allocation in wireless cellular networks with moible edge computing," *IEEE Trans. Wireless Commun.*, vol. 16, no. 8, pp. 4924-4938, Aug. 2017.
- [6] C. You, K. Huang, and H. Chae, "Energy efficient mobile cloud computing powered by wireless energy transfer," *IEEE J. Sel. Areas Commun.*, vol. 34, no. 5, pp. 1757-1771, May, 2016.
- [7] J. Xu, L. Chen, and S. Ren, "Online learning for offloading and autoscaling in energy harvesting mobile edge computing," *IEEE Trans. Cogn. Commun. Netw.*, vol. 3, no. 3, pp. 361-373, March, 2017.
- [8] S. Bi and Y. Zhang, "Computation rate maximization for wireless powered mobile egde computing with binary computation offloading," submitted to *IEEE Trans. Wireless Commun.*, https://arxiv.org/abs/1708.08810.
- [9] F. Wang, J. Xu, X. Wang, and S. Cui, "Joint offloading and computing optimization in wireless powered mobile-edge computing systems," submitted to *IEEE Trans. Wireless Commun.*, https://arxiv.org/abs/1702.00606.
- [10] F. Zhou, et al., "Robust AN-aided beamforming and power splitting design for secure MISO cognitive radio with SWIPT," *IEEE Trans. Wireless Commun.*, vol. 16, no. 4, pp. 2450-2464, April 2017.
- [11] X. Lu, P. Wang, D. Niyato, D. I. Kim, and Z. Han, "Wireless networks with RF energy harvesting: A contemporary survey," *IEEE Commun. Surveys Tuts.*, vol. 17, pp. 757-789, Second Quarter, 2015.
- [12] J. Xu, Y. Zeng, and R. Zhang, "UAV-enabled wireless power transfer: Trajectory design and energy optimization," submitted to *IEEE Trans. Wireless Commun.*, https://arxiv.org/abs/1709.07590.
- [13] J. Xu, Y. Zeng, and R. Zhang, "UAV-enabled wireless power transfer: Trajectory design and energy region charaterization," in *Proc. IEEE Global Commun. Conf.* Singapore, 2017,
- [14] S. Jeong, O. Simeone, and J. Kang, "Mobile edge computing via a UAVmounted cloudlet: Optimization of bit allocation and path planning," *IEEE Trans. Vehicular Technol.*, to be published, 2017.
- [15] Y. Zeng and R. Zhang, "Energy-efficient UAV communication with trajectory optimization," *IEEE Trans. Wireless Commun.*, vol. 16, no. 6, pp. 3747-3760, June 2017.
- [16] N. Xue, "Design and optimization of lithiumion batteries for electricvehicle applications," 2014, Doctoral dissertation, University of Michigan.
- [17] S. P. Boyd and L. Vandenberghe, *Convex Optimization*. Cambridge, U.K.: Cambridge Univ. Press, 2004.
- [18] Q. Li, Y. Xu, R. Q. Hu, and Y. Qian, "Optimal fractional frequency reuse and power control in the heterogeneous wireless networks," *IEEE Trans. Wireless Commun.*, vol.12, no.6, pp. 2658- 2668, June 2013.
- [19] F. Zhou, N. C. Beaulieu, Z. Li, J. Si, and P. Qi, "Energy-efficient optimal power allocation for fading cognitive radio channels: Ergodic capacity, outage capacity and minimum-rate capacity," *IEEE Trans. Wireless Commun.*, vol. 15, no. 4, pp. 2741-2755, Apr. 2016.