Dark states in spin-polarized transport through triple quantum dot molecules

K. Wrześniewski* and I. Weymann

Faculty of Physics, Adam Mickiewicz University, Umultowska 85, 61-614 Poznań, Poland

We study the spin-polarized transport through a triple quantum dot molecule weakly coupled to ferromagnetic leads. The analysis is performed by means of the real-time diagrammatic technique including up to the second order of perturbation expansion with respect to the tunnel coupling. The emphasis is put on the impact of dark states on spin-resolved transport characteristics. It is shown that the interplay of coherent population trapping and cotunneling processes results in a highly nontrivial behavior of the tunnel magnetoresistance, which can take negative values. Moreover, a super-Poissonian shot noise is found in transport regimes where the current is blocked by the formation of dark states, which can be additionally enhanced by spin-dependence of tunneling processes, depending on magnetic configuration of the device. The mechanisms leading to those effects are thoroughly discussed.

I. INTRODUCTION

Vast progress in theoretical and experimental studies of artificial molecules, such as those realized in coupled quantum dot systems, ceaselessly brings about many attractive and relevant results and observations [1, 2]. On the one side, such nanostructures have promising applications for quantum computation [3-5], where spinpolarized electron encodes a qubit. On the other side, coupled quantum dots exhibit various promising transport phenomena [6, 7], which may be important for novel spintronic and nanoelectronic devices. A particularly prominent example of an artificial molecular nanostructure is a system built of three quantum dots (TQD).

The properties of triple quantum dot systems have been extensively studied in various regimes and configurations, exposing rich Kondo physics [8–11], various transport effects and complex electron structure [12–17], as well as revealing potential for applications in quantum computing [18–22] and for generation of non-local, entangled electron pairs [23, 24]. When the three quantum dots form a triangular geometry [25-31], the system resembles a simple planar molecule and, due to the interference effects, the formation of dark states is possible [32–37]. This quantum-mechanical phenomenon was first observed in atomic physics [38-41], and then found also in mesoscopic systems, such as, in particular, coupled quantum dots [42, 43]. A dark state emerges when destructive interference of electronic wavefunctions decouples the system from one of the leads. When the system is in a dark state, it results in a coherent electron trapping [42] and, consequently, a strong current suppression, negative differential conductance and enhanced shot noise [32-35]. Interestingly, the dark states in quantum dot systems are also considered to enable the creation of spatially separated spin-entangled two-electron states [44] and, thus, open the possibility to build various quantum logic devices as well as quantum memory [45]. It is important to note that the mechanism of coherent

population trapping is very distinct from Coulomb, spin [46–49] and Franck-Condon [50] blockades or Aharonov-Bohm [51] effect on triangular quantum dots, to name a few.

All this provides a strong motivation for further considerations of dark states in transport through triple quantum dots and, in fact, there are still certain aspects that remain unexplored. One of them involves the role of dark states in spin-resolved transport behavior. In fact, spindependent phenomena in transport through quantum dot systems are currently intensively studied [52]. This is not only due to expected applications for spintronics and spin nanoelectronics [53], but also because of the possibility to controllably explore the fundamental interactions between single charges and spins [54]. First of all, the presence of ferromagnetic (FM) electrodes introduces many qualitative and quantitative changes in transport, resulting in magnetoresistive or spin diode-like behavior [55-57]. Moreover, the effects, such as the suppression of the Kondo effect with the emergence of an exchange field [58], universal magneto-conductance scaling [59], an enhancement of splitting efficiency of entangled Cooper pairs in QD based splitters [60, 61] or spin thermoelectric effects [62–64] are all among many interesting phenomena arising from the coupling of quantum dots to FM leads. In this context, however, the interplay between the coherent population trapping and spin-resolved tunneling has so far hardly been explored. Therefore, in this paper we address this problem and analyze the spin-dependent transport through triple quantum dots weakly attached to two ferromagnetic electrodes, focusing on the parameter regime where the dark states form.

To determine the nonequilibrium transport characteristics, we use the real-time diagrammatic technique [65], including the first and second-order diagrams with respect to the tunnel coupling. This allows us to systematically include the sequential and cotunneling processes in the transport analysis. We study the bias and gate voltage dependence of the current, differential conductance and Fano factor in two different magnetic configurations of the device: the parallel and antiparallel one. Furthermore, by calculating the currents in the two magnetic configurations we also determine the tunnel magnetore-

^{*} wrzesniewski@amu.edu.pl

sistance (TMR) of the system [55–57, 66]. These quantities provide a relevant insight into the spin-dependent transport properties of the considered system, and are especially interesting in the regimes where dark states are present. In particular, we focus on the transport regimes where one and two particle dark states and their hole counterparts form. We show that when the system is trapped in a dark state, the current flows mainly due to cotunneling processes. Moreover, depending on a particular type of dark state, we find a strong dependence of the current on magnetic configuration of the device, which results in a nontrivial behavior of the TMR. A similarly strong dependence on magnetic configuration is also found in the case of shot noise, which is generally super-Poissonian in the dark state regions.

The paper is structured as follows. Section II consists of model description and method used for numerical calculations. In Sec. III we present the numerical results and relevant analysis. This section is divided into four subsections relating to different types of examined dark states. Finally, the work is concluded in Sec. IV.

II. THEORETICAL FRAMEWORK

A. Model

The schematic of the considered system built of three single-level quantum dots forming a triangular geometry is presented in Fig. 1. The dots are coupled to each other via the hopping matrix elements t. The first (second) dot is weakly coupled to the left (right) ferromagnetic electrode with the respective spin-dependent coupling strength Γ^{σ}_{α} . We consider two collinear magnetic configurations of the electrodes: the parallel (P) one, where both leads' magnetizations point in the same direction (two red arrows in Fig. 1) and the antiparallel (AP) one, where the magnetizations point in opposite direction (red and green arrows). The change of system's magnetic configuration can be triggered upon applying a weak external magnetic field, provided the coercive fields of ferromagnets are different. This field is weak enough. such that the Zeeman energy associated with this field can be neglected.

The total Hamiltonian of the system is given by

$$H = H_{\text{Leads}} + H_{\text{TQD}} + H_{\text{T}},\tag{1}$$

where the first term

$$H_{\text{Leads}} = \sum_{\alpha = L,R} \sum_{k\sigma} \varepsilon_{\alpha k\sigma} c^{\dagger}_{\alpha k\sigma} c_{\alpha k\sigma}, \qquad (2)$$

describes the left and right ferromagnetic leads in the noninteracting quasiparticle approximation. Here, the operator $c^{\dagger}_{\alpha k\sigma}$ is the creation operator of an electron with spin σ , momentum k and energy $\varepsilon_{\alpha k\sigma}$ in the left or right ($\alpha = L, R$) electrode. The second term of the Hamilto-

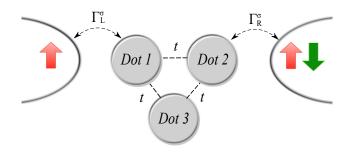


FIG. 1. Schematic of a triangular quantum dot system coupled to ferromagnetic leads. The dot 1 (2) is attached to the left (right) lead with coupling strength Γ_{α}^{σ} , while the dots are coupled to each other via the hopping matrix elements t.

nian models the triple quantum dot and reads

$$H_{\text{TQD}} = \sum_{j\sigma} \varepsilon_j n_{j\sigma} + U_j \sum_j n_{j\uparrow} n_{j\downarrow} + \frac{U_{ij}}{2} \sum_{\langle ij \rangle} \sum_{\sigma\sigma'} n_{i\sigma} n_{j\sigma} + \sum_{\langle ij \rangle} \frac{t_{ij}}{2} \sum_{\sigma} (d^{\dagger}_{i\sigma} d_{j\sigma} + d^{\dagger}_{j\sigma} d_{i\sigma}).$$
(3)

The on-site energy is given by ε_j , with $n_{j\sigma} = d_{j\sigma}^{\dagger} d_{j\sigma}$ and $d_{j\sigma}^{\dagger}$ being the creation operator of an electron with spin σ in the *j*th quantum dot. The intra- and inter-dot Coulomb interactions are of strength U_j and U_{ij} , respectively. The hopping between the dots *t* is assumed to be equal between each pair of the dots.

The last term of the Hamiltonian accounts for the tunneling between TQD and the leads, and it takes the standard form

$$H_{\rm T} = \sum_{k\sigma} (v_L c^{\dagger}_{Lk\sigma} d_{1\sigma} + v_R c^{\dagger}_{Rk\sigma} d_{2\sigma} + \text{H.c.}), \quad (4)$$

where v_L and v_R are the tunnel matrix elements between the left and right leads and the corresponding dots. The dot-lead coupling strength is given by $\Gamma_{\alpha}^{\sigma} = 2\pi |v_{\alpha}|^2 \rho_{\alpha}^{\sigma}$, with ρ_{α}^{σ} being the spin-dependent density of states of lead α . Using the definition of spin polarization of ferromagnetic lead α , $p_{\alpha} = (\rho_{\alpha}^{+} - \rho_{\alpha}^{-})/(\rho_{\alpha}^{+} + \rho_{\alpha}^{-})$, the couplings can be written as, $\Gamma_{\alpha}^{\pm} = \Gamma_{\alpha}(1 \pm p_{\alpha})$, for the spin majority ($\sigma = +$) or minority ($\sigma = -$) subband, where $\Gamma_{\alpha} = (\Gamma_{\alpha}^{+} + \Gamma_{\alpha}^{-})/2$. We assume equal left and right coupling strengths, $\Gamma_L = \Gamma_R \equiv \Gamma$. The applied bias voltage is also assumed to be symmetrical, $\mu_L = eV/2$ and $\mu_R = -eV/2$.

B. Method

The spin-resolved transport properties of considered system are calculated with the aid of the real-time diagrammatic technique [65, 67–69]. This method relies on perturbation expansion of the reduced density matrix and the corresponding operators with respect to the coupling strength Γ . Here we perform all calculations including the first order, accounting for sequential tunneling processes, and the second order of expansion, which describes cotunneling.

The reduced density matrix in the steady state can be found from [65]

$$\mathbf{W}\mathbf{p} = 0, \tag{5}$$

with the normalization condition, $Tr\{\mathbf{p}\} = 1$. In the above equation **W** is a matrix, the elements $W_{\chi\chi'}$ of which describe transitions between the TQD many-body states $|\chi\rangle$ and $|\chi'\rangle$, while **p** denotes the probability vector. The states $|\chi\rangle$ are the eigenstates of H_{TQD} obtained from the numerical solution of the eigenvalue problem. Note that the triple dot Hamiltonian, H_{TQD} , is not diagonal in the local occupation basis. However, in order to explain the microscopic mechanism of the dark states and the blocking of transport through the system, we will often express the states $|\chi\rangle$ as superpositions of local occupation states. Therefore, we assume that a ket in local occupation basis represents occupation of consecutive dots in the following way: $|\chi_1\chi_2\chi_3\rangle$, where χ_i denotes the allowed $(0, \sigma \text{ and } d)$ local states, which stand for empty, spin σ and doubly occupied dot j, respectively. Moreover, to distinguish between different states of the system, we will additionally use the quantum numbers corresponding to the total charge Q and spin zth component S_z of the TQD, $|Q, S_z\rangle$.

The elements of matrix \mathbf{W} are exactly related to selfenergies, $\Sigma_{\chi\chi'} = iW_{\chi'\chi}$, which can be determined diagrammatically order by order in Γ [65, 67–69]. A given order in Γ corresponds to the respective number of tunneling lines in diagrams, therefore to find the first and second order contributions, we consider all topologically different, irreducible diagrams with one and two tunneling lines. An exemplary calculation of two different diagrams can be found in the Appendix. The perturbation expansion of the matrix \mathbf{W} starts in the first order in Γ , while that of \mathbf{p} starts in the zeroth order. The corresponding probabilities can be found from the following kinetic equations [65]

$$\mathbf{W}^{(1)}\mathbf{p}^{(0)} = 0,\tag{6}$$

and

$$\mathbf{W}^{(2)}\mathbf{p}^{(0)} + \mathbf{W}^{(1)}\mathbf{p}^{(1)} = 0, \qquad (7)$$

including Tr $\{\mathbf{p}^{(n)}\} = \delta_{0,n}$.

The current flowing through the system can be calculated from [68]

$$I = \frac{e}{2\hbar} \text{Tr}\{\mathbf{W}^{I}\mathbf{p}\},\tag{8}$$

where \mathbf{W}^{I} is the self-energy matrix, which accounts for the number of electrons transferred through the TQD system. For the current we again perform the perturbation expansion, such that the current in the first order is given by

$$I^{(1)} = \frac{e}{2\hbar} \operatorname{Tr}\{\mathbf{W}^{I(1)}\mathbf{p}^{(0)}\},\tag{9}$$

while the second-order current can be found from

$$I^{(2)} = \frac{e}{2\hbar} \operatorname{Tr} \{ \mathbf{W}^{I(2)} \mathbf{p}^{(0)} + \mathbf{W}^{I(1)} \mathbf{p}^{(1)} \}.$$
(10)

The total current, i.e. the first-order (sequential) plus the second-order (cotunneling) current is then simply given by

$$I = I^{(1)} + I^{(2)}. (11)$$

In addition to the current we also study the tunnel magnetoresistance, which describes the change of system's transport properties when the magnetic configuration of the device is varied. The TMR can be defined as [55-57, 66]

$$TMR = \frac{I^P - I^{AP}}{I^{AP}},$$
(12)

where $I^P(I^{AP})$ denotes the current flowing through the TQD system in the parallel (antiparallel) magnetic configuration of ferromagnetic leads.

Finally, we also determine the zero-frequency shot noise S and the corresponding Fano factor $\mathbf{F} = S/(2|eI|)$, describing the deviation of the shot noise from the Poissonian value, $S_P = 2|eI|$. A detailed description of how to compute the current fluctuations within the real-time diagrammatic technique in a given order of expansion can be found in Ref. [68]. By comparing the shot noise to the Poissonian noise S_P , one can obtain an additional information about the statistics of tunneling processes, which is not contained in the average current [70]. In particular, for F < 1, the shot noise is sub-Poissonian and its reduction is related to antibunching of tunneling events, which are correlated by the charging effects. On the other hand, when F > 1, the noise is super-Poissonian and is associated with some bunching mechanism, e.g. due to the Coulomb blockade [68, 70].

We note that in order to perform the perturbation expansion, the coupling strength Γ is assumed to be the smallest energy scale in the problem. Therefore, the approximations made here allow us to study only the weak coupling limit, while the higher-order correlations, such as those leading to the Kondo physics [71–73], are not captured. Nevertheless, the obtained results are reliable above the exponentially small Kondo temperature in wide range of finite bias and gate voltage, which makes this analysis relevant for present and future experimental investigations of transport through multi-quantum dot systems.

III. RESULTS AND DISCUSSION

In this section, we analyze the transport properties of the considered system for a set of parameters allowing for the formation of one- and two-particle dark states in the TQD. We want to emphasize that there are several possible means to obtain dark states in such systems. An important factor is to distinct one of the relevant quantum dots by detuning its parameters from the remaining two dots. For instance, this can be obtained by dot-jenergy level detuning $\varepsilon_j = \varepsilon \pm \Delta \varepsilon$, which was already considered [35]. Here, we follow the approach proposed by C. Pöltl *et al.* [33], where the formation of dark states is conditioned by an appropriate adjustment of Coulomb interactions, while the dots' energy levels are the same, $\varepsilon_j = \varepsilon$, and all the interdot hoppings are also equal. Experimentally, such setup can be achieved by appropriate tuning of the dot's size and proper position arrangement.

The absolute value of the current in the parallel magnetic configuration with the corresponding differential conductance, as well as the sequential and total (sequential plus cotunneling) TMR are shown in Fig. 2 as a function of the bias voltage V and the position of the dots' levels $\varepsilon_j = \varepsilon$. Since ε can be tuned experimentally by a gate voltage, this figure effectively presents the gate and bias voltage dependence of transport characteristics. Because a typical transport behavior of TQD systems is already relatively well known [29, 31, 74, 75], we will mainly point out the differences due to the chosen set of parameters of discussed model, and especially focus on the effects related to the formation of dark states.

The triple quantum dot, as a multilevel system, is characterized by a relatively complex Coulomb diamond pattern. A first general observation is that, due to different Coulomb interactions relevant for the second dot (j = 2), which is coupled to the right lead (cf. Fig. 1), the magnitude of the current is not the same in both directions with respect to the applied bias voltage, see Fig. 2(a). The current flowing in the positive bias voltage direction is significantly lower, contrary to the current flowing in the opposite direction. For low bias, the pattern exposes strong Coulomb blockade regimes with easily distinguishable number of electrons occupying the TQD, see Fig. 2(b).

Assuming that the hopping between the dots is much smaller than the corresponding inter and intra-dot correlations, one can estimate the energies at which the occupation of TQD changes and there is a resonant peak in the linear conductance. In particular, for $\varepsilon \gtrsim 0$ ($\varepsilon \lesssim -5U + 2\Delta$), the TQD system is unoccupied (fully occupied with 6 electrons). When $-U + \Delta \lesssim \varepsilon \lesssim 0$, there is a single electron on the TQD, for $-2U + \Delta \lesssim \varepsilon \lesssim -U + \Delta$, there are two electrons on the triple dot and for $-3U+2\Delta \lesssim \varepsilon \lesssim -2U+\Delta$ the TQD is triply occupied. On the other hand, when $-4U + 2\Delta \lesssim \varepsilon \lesssim -3U + 2\Delta$ ($-5U + 2\Delta \lesssim \varepsilon \lesssim -4U + 2\Delta$), the TQD is occupied by 4 (5) electrons. The respective electron numbers are indicated in brackets in Fig. 2(b).

The most interesting features visible both in the current and the differential conductance are four extended regions of current blockades, where $I \approx 0$, outgoing from the 1-, 2-, 4- and 5-electron Coulomb blockade regimes.

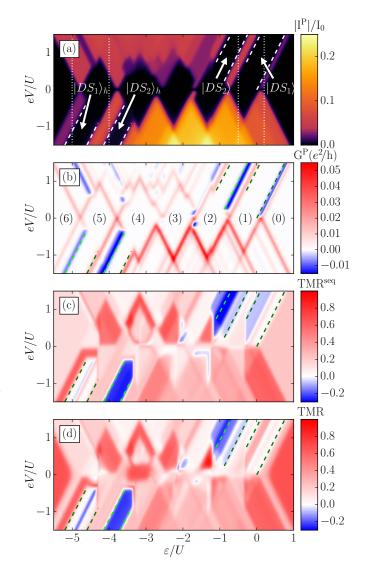


FIG. 2. (a) The absolute value of the current and (b) the differential conductance in the case of parallel configuration, (c) the sequential and (d) total (sequential plus cotunneling) TMR calculated as a function of bias voltage and the position of the dots' levels $\varepsilon_j = \varepsilon$. The parameters are $U_1 = U_2 = U_3 = U_{13} = U$, $U_{12} = U_{23} = U - \Delta$, where $\Delta = U/5$, t = 0.1, $\Gamma = 0.01$, T = 0.03 in units of $U \equiv 1$, and p = 0.5. The current is plotted in units of $I_0 = e\Gamma/\hbar$. The dotted vertical lines in (a) indicate the cross sections related with dark states discussed in further sections. Dashed lines together with arrows show the ranges of voltages, where the current is blocked due to the formation of dark states. The numbers in brackets in (b) indicate the TQD total occupation number in consecutive Coulomb blockade regimes.

The current is suppressed along the energy levels of formed dark states, as they enter the transport window, and strong negative differential conductance lines visible in Fig. 2(b) are the signatures of that transport phenomena. The presence of dark states also introduces a strong asymmetry in the bias dependence of the current, resulting in substantial rectifying properties of the system.

Two of these dark states are formed for TQD energy levels ε close to the Fermi energy ($\varepsilon = 0$) and are accessible by applying the bias voltage. The dots' occupation numbers in those dark states are respectively equal to 1 and 2. For the following discussion, we therefore label the corresponding states as 1- and 2-electron dark states: $|DS_1\rangle$ and $|DS_2\rangle$. On the other hand, the two blockades emerging for $\varepsilon \lesssim -4U + 2\Delta$, see Fig. 2, are related to the formation of 2- and 1-hole dark-states: $|DS_2\rangle_h$ and $|DS_1\rangle_h$, which are symmetric to the aforementioned electron dark states under the particle-hole transformation. The occupation number of the TQD in these states is equal to 4 and 5 electrons, respectively, however it is more convenient to analyze the opposite-direction hole transport in those transport regimes. It is also important to notice that the electron dark states are formed for the opposite sign of the applied voltage bias, as compared to the hole dark states, see Fig. 2. The detailed description of these electron and hole dark states is the main content of the following subsections.

In Fig. 2 we present the current and differential conductance only in the case of parallel magnetic configuration. The transport behavior is qualitatively very similar in the antiparallel configuration and the differences are well captured by the TMR, which is shown in Fig. 2(d). To elucidate the role of cotunneling in transport, in Fig. 2(c) we also show the TMR obtained using only the sequential tunneling processes. First of all, one can note that the TMR behavior within the dark state regimes is quite non-trivial. While for a wide range of bias and gate voltages, one observes a typical spin valve behavior with $|I^P| > |I^{AP}|$, resulting in TMR > 0 [57], this is not the case in the dark state regimes. It can be seen that within the 1-electron and 1-hole dark states, the TMR takes relatively small values in the sequential tunneling approximation and is strongly modified by cotunneling [cf. Figs. 2(c) and (d)], which can lead to a sign change of the TMR. On the other hand, both 2-electron and 2-hole dark state regions are characterized by large negative TMR, TMR ≈ -0.25 , which is much less affected by second-order processes. In fact, these two dark states generate the most significant regions of negative TMR in the system, which implies that, quite counterintuitively, the antiparallel current is exceeding the current flowing in the parallel configuration, $|I^P| < |I^{AP}|$. This behavior is explained in detail in the following subsections. Finally, it is also important to note that cotunneling strongly modifies the TMR value for the empty (fully occupied) system, i.e. for low bias and $\varepsilon \gtrsim 0$ $(\varepsilon \lesssim -5U + 2\Delta)$. In these transport regions the TMR reaches the Julliere's value [66], which is due to the presence of only elastic cotunneling processes [56]. One then finds $TMR = TMR^{Jull} = 2/3$ for considered spin polarization p = 0.5.

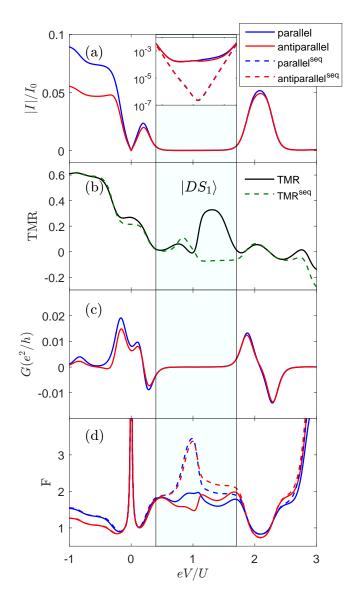


FIG. 3. The bias voltage dependence of (a) the current, (c) the differential conductance and (d) the Fano factor in the parallel and antiparallel magnetic configurations as well as (b) the TMR in the transport regime where 1-electron dark state $|DS_1\rangle$ forms. The inset in (a) presents the close-up of the system's behavior in the dark state regime, where the sequential and total currents are shown on the logarithmic scale. The dashed (solid) lines correspond to sequential (sequential plus cotunneling) results. The dots' energy levels are $\varepsilon/U = 0.2$, while the other parameters are the same as in Fig. 2. Note that in order to obtain a 1-electron dark state we introduced a small detuning in the hopping integral between the first and third dot, $t_{13} = t - \delta t$, with $\delta t = 10^{-2}t$.

A. One-electron dark state

In this section we analyze in a greater detail the system's transport behavior for such gate voltages where the 1-electron dark state $|DS_1\rangle$ is formed. Before proceeding with discussion of distinct transport features, let us first

make a comment regarding the choice of parameters. As already mentioned, to observe dark states it is crucial to introduce some asymmetry between the dots. In the present paper this is obtained by allowing for different Coulomb correlations between the dots. However, contrary to multi-electron states, the 1-electron states are not influenced by Coulomb correlations. Consequently, the assumed asymmetry in Coulomb interactions cannot result in breaking of the symmetry of electronic density distribution in the TQD in the one-electron regime. Therefore, in order to generate an appropriate dark state within the 1-electron sector of the TOD Hamiltonian, we introduced a very small detuning to the hopping parameter between the first and third dot, $t_{13} = t - \delta t$, with $\delta t = 10^{-2}t$. This fine-tuning of parameters suffices to find a dark state in the 1-electron parameter space. We note that in an experimental setup, it is often of great difficulty to prepare such complex system in perfect symmetry, consequently, it should be possible to satisfy the condition favoring the formation of dark states. We also notice that this small detuning does not affect the other dark states, which form due to asymmetry introduced by difference in corresponding Coulomb correlations.

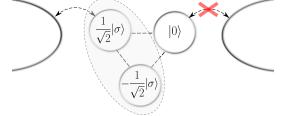
The bias voltage dependence of the current, differential conductance and the Fano factor in both parallel and antiparallel magnetic configurations as well as the TMR is shown in Fig. 3. In the absence of applied voltage, the system's ground state is given by $|Q=0, S_z=0\rangle =$ $|000\rangle$ and the TQD is empty. By increasing the positive bias voltage, eV > 0, the first one-electron state enters the transport window. It is the following spin doublet, $|Q=1, S_z=\pm \frac{1}{2}\rangle = \sqrt{\frac{2}{3}}|0\sigma 0\rangle - \frac{1}{\sqrt{6}}(|\sigma 00\rangle + |00\sigma\rangle).$ This state is a superposition of a single electron delocalized over all the three dots. It is important to note here that both left and right leads are coupled to the dots with finite electron occupation. Therefore, the current can flow through the system and transport takes place by tunneling processes between the above-mentioned excited state $|Q=1, S_z=\pm\frac{1}{2}\rangle$ and the empty TQD state. As a result, there is a peak in the current for $eV/U \approx 0.25$, i.e. for voltages at which the first excited state enters the transport window, preceded by an associated differential conductance peak, see Fig. 3(c).

Further increase of the applied bias voltage enables the next excited state to enter the transport window, which is however the following 1-electron dark state doublet

$$|DS_1\rangle = |Q=1, S_z = \pm \frac{1}{2}\rangle_{DS} = \frac{1}{\sqrt{2}}(|\sigma 00\rangle - |00\sigma\rangle).$$

This state is dominating transport in a wide range of bias voltage, $0.4 \leq eV/U \leq 1.7$, resulting in a strong current suppression and negative differential conductance right before the current plateau, see Figs. 3(a) and (c). The form of this dark state is as follows: the electron occupies evenly the first and third dots, while the amplitude on the second dot is equal to zero. As the electronic density is completely distributed between the dots 1 and 3, see Fig. 4 for a graphical representation of this dark state,

6



Graphical representation of the one-electron dark FIG. 4. state $|DS_1\rangle$. The electron density is distributed between the dots 1 and 3 leaving the dot 2 unoccupied and thus blocking the transport through the right junction.

the electron is not able to leave the system through the second dot and further tunnel to the right electrode coupled with that dot. It stays trapped in the TQD system completely blocking the current. Only if the bias voltage is increased above $eV/U \gtrsim 1.7$, the blockade is lifted as more states enter the transport window.

One can see that the current dependence shows a similar behavior in both magnetic configurations, with generally higher absolute values in the parallel configuration compared to the antiparallel one. In the dark state region, when only sequential tunneling processes are included, TMR^{seq} is relatively low. Despite the leads' spin polarization the system stays in $|DS_1\rangle$ with equal probabilities of both spin components, and in both configurations the current has a similar value. When the system is empty, the tunneling of majority spin electron from the left lead is of higher probability. However, the occupation probabilities of both spin directions are balanced by the fact, that the tunneling event in opposing direction, from the TQD back into the left electrode, is also of higher probability for electron with spin *z*th component aligned with the left electrode spin polarization. Never-sequential processes get exponentially suppressed in the dark state region, while the dominant contribution to the current comes from cotunneling, in which electrons can be transferred between the left and right leads through virtual states of the system. Thus, an accurate analysis of the system's spin-resolved transport behavior requires resorting to the second-order processes. One can see that cotunneling enhances the TMR in the dark state region, which has a maximum around $eV/U \approx 1.3$, indicating that elastic processes are relevant for transport. In such processes the spin of transferred electron is conserved, which tends to enhance the magnetoresistive properties of the device.

Let us now discuss the behavior of the Fano factor in the considered transport regime. Out of the blockade regime the Fano factor is generally sub-Poissonian due to the fact the tunneling events are correlated by Coulomb correlations. In the low bias range, the Fano factor becomes divergent since the current vanishes in the zero voltage limit, while the noise is still finite due to thermal fluctuations. An interesting behavior can be observed

within the dark state bias window, where a moderately enhanced super-Poissonian shot noise develops. When only the first-order processes are included, the Fano factor reaches values $F \gtrsim 3$ in both magnetic configurations, see Fig. 3(d). However, cotunneling processes reduce this value to $F \approx 2$ in whole blockade range, irrespective of magnetic configuration. The reduction of the shot noise due to cotunneling in the dark state region is in agreement with numerical results obtained earlier for a similar system, but with nonmagnetic leads [35].

B. Two-electron dark state

When the position of the TQD's energy levels is lowered to $\varepsilon/U = -0.5$, the ground state of the system changes to the one-electron spin doublet state, $|Q=1, S_z=\pm \frac{1}{2}\rangle = \sqrt{\frac{2}{3}}|0\sigma0\rangle - \frac{1}{\sqrt{6}}(|\sigma00\rangle + |00\sigma\rangle)$. By applying the bias voltage in the positive direction, it is possible to reach a two-electron dark state, which is responsible for another strong current suppression. This can be seen in Fig. 5 which presents the corresponding transport behavior of the system. First, with increasing the bias voltage, for $eV/U \gtrsim 0.3$, the current exhibits the first Coulomb step associated with a two-electron state entering the transport window. However, around $eV/U \approx 1$, see Fig. 5(a), the current suddenly drops due to the following singlet dark state ($|DS_2\rangle = |Q=2, S_z=0\rangle_{DS}$)

$$|DS_2\rangle \approx \frac{1}{2}(|d00\rangle + |\uparrow 0\downarrow\rangle - |\downarrow 0\uparrow\rangle + |00d\rangle)$$

entering the transport window. The distribution of electronic density in this state has a similar feature to the 1-electron dark state, cf. Fig. 4, i.e. the occupation of the second dot has a vanishing amplitude. Nonetheless, in the present case, there is a very small but finite amplitude on dot 2, allowing for a current leakage, see the inset in Fig. 5(a). The presence of dark state again results in a large negative differential conductance, clearly visible in Fig. 5(c).

On the other hand, the TMR is a very sensitive quantity that helps to identify non-trivial behavior within current blockades. One can see that the TMR behavior in the regime where the system is trapped in the state $|DS_2\rangle$ is different from the 1-electron dark state $(|DS_1\rangle)$ case. The TMR has a negative sign in almost whole blockade regime, which also extends slightly above $eV/U \approx 2$, where the consecutive Coulomb step appears and the new states enter the transport window allowing for current flow. The minimum in TMR is well below TMR^{seq} $\lesssim -0.3$ in the sequential approximation, with cotunneling slightly modifying this value to TMR ≈ -0.2 , see Fig. 5(b)

This particular magnetoresistive behavior can be understood by taking a closer look at the transport processes occurring in this regime. First of all, we note that the negative TMR is predicted in the sequential ap-

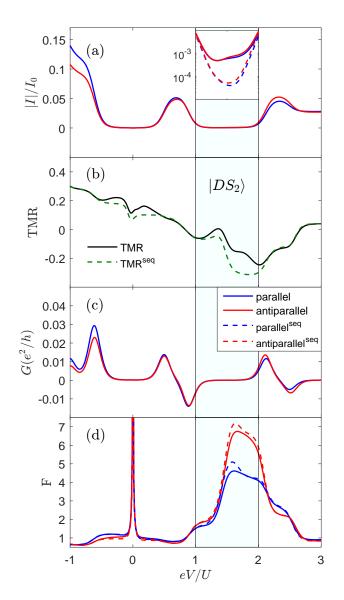


FIG. 5. The bias voltage dependence of (a) the current, (c) the differential conductance and (d) the Fano factor in the parallel and antiparallel magnetic configurations as well as (b) the TMR in in the 2-electron dark state $|DS_2\rangle$ transport regime. The parameters are the same as in Fig. 3 with $\varepsilon/U = -0.5$.

proximation and cotunneling only slightly modifies it.¹ Therefore, in order to identify the most important processes for the effect of negative TMR, let us make a careful analysis of calculated quantities considering sequential tunneling. The most important factor in this case is how the reduced density matrices for both magnetic configurations vary between each other. In the case

¹ Note that now the role of cotunneling is not that crucial as in the case of one-electron dark state, since there is a small leakage current due to sequential tunneling processes resulting from extremely small but finite occupation of the second dot.

of parallel configuration, the occupation probability of $|DS_2\rangle$ is close to unity in whole bias range of the blockade, $p_{|DS_2\rangle} \rightarrow 1$. However, this is not the case for the antiparallel configuration, where with an increase of the bias voltage, there is another state, $|Q=2, S_z=\pm 1\rangle = \sqrt{\frac{7}{8}}|\sigma 0\sigma\rangle + \frac{1}{4}(|\sigma \sigma 0\rangle - |0\sigma \sigma\rangle)$, that starts to get small nonzero probability. It is a two-electron state, polarized in the same direction as the left electrode, with finite electron density on each quantum dot. We note that the occupation of the second dot is finite in this state, which eventually increases the current in the antiparallel configuration compared to the parallel one.

To find the reason for difference in probability distributions, we need to consider and compare the dominating processes in both magnetic configurations. In the parallel configuration, when the system leaves the singlet dark state $|DS_2\rangle$ by removing one of the majority-spin electron, which is a process of finite, but very small probability, the TQD remains occupied by a minority-spin electron. The immediate consecutive tunneling event brings another majority-spin electron onto the TQD restoring $|DS_2\rangle$ dark state, such that the system remains trapped in this state for a relatively long time and, as a result, $p_{|DS_2\rangle} \rightarrow 1$. In the case of antiparallel configuration, a more complex tunneling sequence defines the dominating scenario. Now, the system leaves the two-electron dark state $|DS_2\rangle$ by tunneling of electron with spin aligned along the polarization of the right lead, however, in the antiparallel configuration, this is the opposite spin direction to the magnetization of the left lead. This event leaves the TQD with the electron of spin aligned along the magnetization of the left electrode. Consecutive tunneling of another majority-spin electron from the left lead is now preferred, which results in a transition to the state $|Q=2, S_z=\pm 1\rangle$, instead of a transition to $|DS_2\rangle$, which was the case in the parallel configuration. In consequence, the probability of the state $|Q=2, S_z=\pm 1\rangle$ is enhanced, which results in a larger current in the antiparallel configuration compared to the parallel one, see Fig. 5(a).

The difference in sequences of the most probable transport processes in both magnetic configurations is also visible in the behavior of the shot noise, which is shown in Fig. 5(d). One can see that now the shot noise is enhanced in the dark state region compared to the oneelectron dark state case. Moreover, there is a large difference in the Fano factor in both magnetic alignments. The Fano factor reaches $F \approx 7$ in the antiparallel configuration and $F \approx 4$ in the case of parallel configuration. Note also that the influence of cotunneling on the shot noise is now much smaller compared to the case shown in Fig. 3(d), which is due to the reasons discussed above.

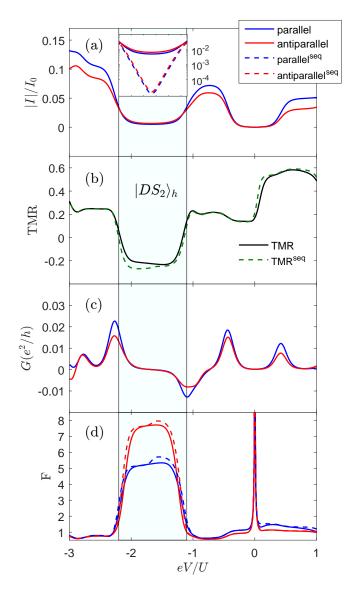


FIG. 6. The bias voltage dependence of (a) the current, (c) the differential conductance and (d) the Fano factor in the parallel and antiparallel magnetic configurations as well as (b) the TMR in the transport regime where the 2-hole dark state $|DS_2\rangle_h$ occurs. The parameters are the same as in Fig. 3 with $\varepsilon/U = -4$.

C. Two-hole dark state

The transport region with values of TQD's energy levels $\varepsilon/U \lesssim -4$ also displays non-trivial transport characteristics, see Fig. 2. The triple dot is then occupied with relatively high number of electrons. There are two strong current blockades, located on the opposite sign of applied bias voltage (compared to previously discussed cases), which, similarly, are formed due to the presence of the dark states. Moreover, the dark states in those regimes consist of four and five electrons trapped in the system.

Let us first discuss the transport regime where the TQD is occupied by five electrons in the absence of applied bias. The associated transport characteristics calculated for $\varepsilon/U = -4$ are presented in Fig. 6. The ground state of the system is then given by the following (unnormalized) doublet state $|Q = 5, S_z = \pm \frac{1}{2}\rangle =$ $2t(|\sigma dd\rangle + |dd\sigma\rangle) + (\sqrt{4\Delta^2 + 4t\Delta + 9t^2} - 2\Delta - t)|d\sigma d\rangle.$ The first excited state, which is responsible for the first Coulomb step in the direction of negative bias voltage is $|Q=4, S_z=0\rangle = \frac{1}{\sqrt{6}}(|0dd\rangle - |\uparrow d\downarrow\rangle + |\downarrow d\uparrow\rangle + |dd0\rangle) + \frac{1}{\sqrt{12}}(|d\uparrow\downarrow\rangle + |\downarrow\uparrow d\rangle - |\uparrow\downarrow d\rangle - |d\downarrow\uparrow\rangle)$. It is a four-electron state build of eight-component linear combination of local occupation basis states, which allows for transport together with the five-electron ground state. The crucial factor for the charge transport to happen is that the state $|Q=4, S_z=0\rangle$ allows for transitions to the five-electron state by means of tunneling process of electron from the right lead onto the TQD. Such processes can happen, when the second dot coupled to the right electrode is not fully occupied in the considered state. This is however not the case for the next state, which enters the transport window with further increase of the bias voltage. This state results in the current blockade, which appears for negative bias voltage in the range of $-2.2 \lesssim eV/U \lesssim$ -1.2, see Fig. 6(a). The explicit form of this four-electron singlet dark state $(|DS_2\rangle_h = |Q=4, S_z=0\rangle_{DS})$ is the following

$$|DS_2\rangle_h \approx \frac{1}{2} (|\downarrow d\uparrow\rangle - |\downarrow d\uparrow\rangle - |dd0\rangle + |0dd\rangle).$$
(13)

In this case, when the system is trapped in state $|DS_2\rangle_h$, the possibility of transition to the five-electron state is blocked. Each of the components building this state contains a fully occupied second dot, therefore tunneling of electron from the lead through the right junction is prohibited. In order to leave this state, the electron has to either tunnel from the TQD through the left junction, however the three-electron states are above the transport window, or tunnel back through the right lead, which is the event of a very low probability. Consequently, the system becomes trapped in the two-hole dark state $|DS_2\rangle_h$ and the current blockade develops.

It is convenient and more intuitive to analyze the transport properties in this regime when the TQD states are considered in the hole basis (h-basis). With the following electron-hole transformation of local dot's states: $|0\rangle \rightarrow |d\rangle_h$, $|\sigma\rangle \rightarrow |\bar{\sigma}\rangle_h$ and $|d\rangle \rightarrow |0\rangle_h$, we can rewrite $|DS_2\rangle_h$ as

$$|DS_2\rangle_h \approx \frac{1}{2}(|\uparrow 0\downarrow\rangle_h - |\downarrow 0\uparrow\rangle_h - |00d\rangle_h + |d00\rangle_h).$$
(14)

Now, the blockade can be understood as the effect of negative interference forming a two-hole dark state, where the second dot is completely unoccupied by holes (doubly occupied by electrons). Then, the second dot is effectively decoupled from the right lead and the hole transport through this junction is suppressed.

Because the structure of the two-hole dark state is quite similar to the two-electron dark state, the transport behavior is qualitatively similar in the two cases, cf. Figs. 5 and 6. First of all, the range of the bias voltage where the dark state dominates transport is of comparable size. Moreover, the behavior of the TMR is also qualitatively similar, i.e. in the whole range of bias where the current is suppressed the TMR has negative values, TMR ≈ -0.2 , see Fig. 6(b). The mechanism leading to such behavior is the same as in the case analyzed in Sec. IIIB. The enhanced Fano factor in the dark state regime reaches $F \approx 8$ in the antiparallel configuration and is reduced to $F \approx 5$ in the case of parallel configuration. A subtle difference when comparing the Fano factor behavior in the case of dark states $|DS_2\rangle$ and $|DS_2\rangle_h$ is that for the latter case the strongly enhanced value is present in the whole range of the current blockade. This is contrary to the two-electron dark state case, where there is a small range of bias voltage in the blockade with significantly lower values of the Fano factor, $F \approx 2$, coincidental with TMR ≈ 0 .

D. One-hole dark state

Finally, in this section we discuss the transport regime where one-hole dark states are formed. To realize such situation, we set the TQD energy levels to $\varepsilon/U = -5$, so that for zero bias the system is fully occupied and the ground state is $|Q = 6, S_z = 0\rangle = |ddd\rangle$. The corresponding transport characteristics are displayed in Fig. 7. When applying the negative bias voltage, the system starts to conduct the current around $eV/U \approx -0.4$ and then, for larger voltages, there is a wide blockade for $-2.2 \lesssim eV/U \lesssim -1.2$, see Fig. 7(a). The dark state responsible for this current suppression is the following doublet state $|DS_1\rangle_h = |Q=5, S_z=\pm\frac{1}{2}\rangle_{DS} =$ $\frac{1}{\sqrt{2}}(|\sigma dd\rangle - |dd\sigma\rangle)$. Similarly to the previous case of twohole dark state, we again see that the second dot is fully occupied by two electrons. This configuration blocks the electron flow through the right junction onto the TQD, which is the promoted direction by the applied bias. The tunneling processes through the left junction are now also energetically very unfavorable and, as a result, the system remains trapped in the dark state $|DS_1\rangle_h$ blocking the current. The discussed dark state can be also conveniently written in the hole-basis as

$$|DS_1\rangle_h = \frac{1}{\sqrt{2}}(|\sigma 00\rangle_h - |00\sigma\rangle_h). \tag{15}$$

It can be now clearly seen that the above one-hole dark state has a similar form to $|DS_1\rangle$ discussed in Sec. III A. see also Fig. 4. Consequently, we find that the blocking mechanism and interference effects are analogous in the two cases, with the difference that the holes are considered instead of the electrons.

The TMR behavior in the current blockade regime also has some similarities to the case of $|DS_1\rangle$ dark state.

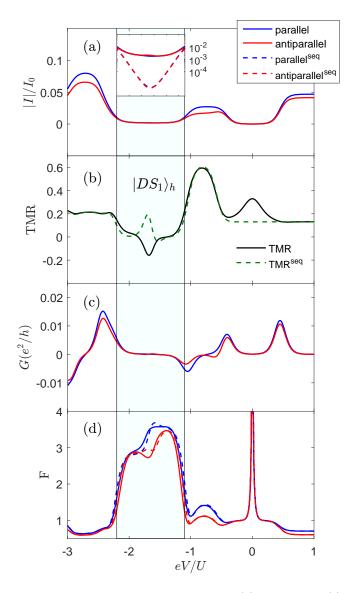


FIG. 7. The bias voltage dependence of (a) the current, (c) the differential conductance and (d) the Fano factor in the parallel and antiparallel magnetic configurations as well as (b) the TMR in the 1-hole dark state $|DS_1\rangle_h$ transport regime. The parameters are the same as in Fig. 3 with $\varepsilon/U = -5$.

In both cases the current obtained within the sequential tunneling approximation is relatively low and the transport behavior is predominantly determined by cotunneling processes. Furthermore, in the case of one-hole dark state cotunneling results in a sign change of the TMR in the middle of the blockade, where the first-order processes resulted in a maximum, see Fig. 7(b). This clearly confirms that the second-order processes are important and dominate in this transport regime. Moreover, these processes strongly enhance the current in the antiparallel configuration. However, the region of negative TMR is now significantly smaller than those predicted in the case of current blockades caused by the formation of two-particle dark states $|DS_2\rangle_h$. Finally, one can

also see that the Fano factor is consistently enhanced in the $|DS_1\rangle_h$ dark state regime, reaching $F \approx 3.5$ in both magnetic configurations, see Fig. 7(d).

IV. CONCLUSIONS

In this paper we have studied the influence of dark states on the spin-resolved transport properties of a triple quantum dot molecule attached to ferromagnetic contacts. The considerations were performed by using the real-time diagrammatic method and considering both sequential and cotunneling processes. By optimizing the system parameters, we have showed that the current flowing through the device can be blocked due to the coherent population trapping in a dark state. We have analyzed the transport behavior in the case of various dark states in the system, including one and two-particle (either electron or hole) dark states. In all those cases we have shown that transport is mainly determined by cotunneling processes, which result in a great modification of the magnetoresistive properties of the system. In particular, we have demonstrated that the interplay of spinpolarized transport with two-particle dark states can lead to negative tunnel magnetoresistance. Moreover, we have found super-Poissonian shot noise in the current blockade regimes, which can be additionally enhanced by spindependence of tunneling processes. Finally, we have also indicated that the dark states with high number of electrons can be conveniently understood and analyzed as states formed by interference of holes, and the resulting transport characteristics can be discussed within the hole current framework. In this respect, we have also emphasized some similarities between the transport regions with the electron and hole dark states containing the same numbers of particles.

ACKNOWLEDGMENTS

This work was supported by the Polish National Science Centre from funds awarded through the decision No. DEC-2013/10/E/ST3/00213.

APPENDIX: DETAILS OF CALCULATIONS

In this appendix we present the details of the performed calculations with the aid of the real-time diagrammatic technique approach. In order to solve the kinetic equation (5) and obtain the density matrix elements, one has to find the self-energies $\Sigma_{\chi\chi'}$, which are related to the elements of matrix **W** through: $\Sigma_{\chi\chi'} = iW_{\chi'\chi}$. The most difficult part of the calculations is to evaluate all irreducible, topologically different diagrams describing tunneling processes, which can be done with the aid of the diagrammatic rules [65, 67]. Because in this paper we studied the effects of sequential tunneling and cotunneling, one needs to determine the self-energies up to the second order of perturbation expansion in the tunnel coupling Γ . In practice, it is necessary to consider all the diagrams containing one and two tunneling lines. Below, we present an exemplary contributions from the first and second order diagrams, as well as their contributions to a one specific self-energy.

A. First-order diagrams

The first-order diagrams involve a single tunneling line. Below, we show a diagram contributing to the following first-order self-energy $\Sigma_{\chi(N)\chi'(N+1)}^{(1)}$.

$$\begin{split} |\chi(N)\rangle & = (-1)^{1} \sum_{j} \int d\omega \frac{\gamma_{\alpha\sigma}(\omega)}{\omega - \varepsilon_{\chi'} + \varepsilon_{\chi} + i\eta} |\langle \chi'| d_{j\sigma}^{\dagger} |\chi\rangle|^{2} \end{split}$$

where $\gamma_{\alpha\sigma} = \frac{\Gamma_{\alpha}^{\sigma}}{2\pi} f_{\alpha}(\omega)$ is a factor associated with each tunneling line, $f_{\alpha}(\omega)$ is the Fermi-Dirac distribution of lead α and $\eta = 0^+$. This diagram corresponds to an electron with spin σ tunneling from the lead α , between $|\chi(N)\rangle$ and $|\chi'(N+1)\rangle$ states, where N indicates total occupation number $N = \sum_{j\sigma} n_{j\sigma}$. When all the topologically different first-order dia-

When all the topologically different first-order diagrams are evaluated, the respective self-energies can be determined. In particular, the self-energy $\Sigma_{\chi(N)\chi'(N+1)}^{(1)}$ is given by

$$\Sigma_{\chi(N)\chi'(N+1)}^{(1)} = 2\pi i \sum_{\alpha\sigma} \sum_{j} \gamma_{\alpha\sigma} (\varepsilon_{\chi'} - \varepsilon_{\chi}) |\langle \chi' | d_{j\sigma}^{\dagger} |\chi \rangle|^2.$$

B. Second-order diagrams

The second-order diagrams involve two tunneling lines. Here, as an example we present a contribution from a diagram that contributes to the second-order self-energy $\Sigma_{\chi(N)\chi'(N+2)}^{(2)}$ due to two tunneling events of electrons with spins σ , σ' , tunneling from the leads α , α' . It is

- D. G. Austing L. P. Kouwenhoven and S. Tarucha, "Fewelectron quantum dots," Rep. Prog. Phys. 64, 701 (2001).
- [2] R. Hanson, L. P. Kouwenhoven, J. R. Petta, S. Tarucha, and L. M. K. Vandersypen, "Spins in few-electron quantum dots," Rev. Mod. Phys. 79, 1217–1265 (2007).
- [3] A. Barenco, D. Deutsch, A. Ekert, and R. Jozsa, "Conditional quantum dynamics and logic gates," Phys. Rev.

given by

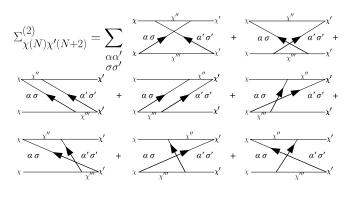
$$\begin{split} |\chi(N)\rangle & \xrightarrow{|\chi''(N+1)\rangle} |\chi'(N+2)\rangle \\ & \mathbf{a} \, \mathbf{\sigma} \qquad \mathbf{a}' \, \mathbf{\sigma}' \\ |\chi(N)\rangle & \xrightarrow{|\chi'''(N+1)\rangle} |\chi'(N+2)\rangle \\ = & (-1)^3 \sum_{\chi''\chi'''} \sum_{jj'} \iint d\omega_1 d\omega_2 \frac{\gamma_{\alpha\sigma}(\omega_1)}{-\omega_1 - \varepsilon_{\chi} + \varepsilon_{\chi'''} + i\eta} \\ & \times \frac{\gamma_{\alpha'\sigma'}(\omega_2)}{-\omega_1 + \omega_2 - \varepsilon_{\chi''} + \varepsilon_{\chi'''} + i\eta} \frac{1}{\omega_2 - \varepsilon_{\chi'} + \varepsilon_{\chi'''} + i\eta} \\ & \times \langle \chi | d_{j\sigma} | \chi''' \rangle \langle \chi'' | d_{j'\sigma'} | \chi' \rangle \langle \chi' | d_{j\sigma}^{\dagger} | \chi'' \rangle \langle \chi'' | d_{j'\sigma'}^{\dagger} | \chi \rangle, \end{split}$$

An important step simplifying the calculations is to use the mirror rule. By reflecting any diagram horizontally and changing directions of all tunneling lines, one obtains the contribution which is an opposite sign complex conjugate of the initial diagram. The pairs of such symmetric diagrams contribute only with a summed imaginary parts, while the real parts cancel out. The integrations in the above formula can be performed analytically by using the Cauchy's principal value theorem and realizing that integrals of the form

$$F_{\alpha\sigma}^{\gamma} = \int_{-\infty}^{\infty} d\omega \frac{\gamma_{\alpha\sigma}(\omega)}{(\omega - \varepsilon + i\eta)^{\gamma}}$$

can be evaluated using the digamma function and its derivatives.

Finally, all contributions to the second-order selfenergy $\Sigma_{\chi(N)\chi'(N+2)}^{(2)}$ can be graphically represented as a sum of the following diagrams



Lett. **74**, 4083–4086 (1995).

- [4] J. A. Brum and P. Hawrylak, "Coupled quantum dots as quantum exclusive-or gate," Superlatt. Microstruct. 22, 431 (1997).
- [5] D. Loss and D. P. DiVincenzo, "Quantum computation with quantum dots," Phys. Rev. A 57, 120–126 (1998).
- [6] L. P. Kouwenhoven L. L. Sohn and G. Schön, *Mesoscopic*

Electron Transport (Springer Netherlands, 1997).

- [7] S. Andergassen, V. Meden, H. Schoeller, J. Splettstoesser, and M. R. Wegewijs, "Charge transport through single molecules, quantum dots and quantum wires," Nanotechnology 21, 272001 (2010).
- [8] T. Kuzmenko Avishai, K. Kikoin, and Y., "Towards twochannel Kondo effect in triple quantum dot," EPL (Europhysics Letters) 64, 218 (2003).
- [9] R. Žitko, J. Bonča, A. Ramšak, and T. Rejec, "Kondo effect in triple quantum dots," Phys. Rev. B 73, 153307 (2006).
- [10] T. Numata, Y. Nisikawa, A. Oguri, and A. C. Hewson, "Kondo effects in a triangular triple quantum dot: Numerical renormalization group study in the whole region of the electron filling," Phys. Rev. B 80, 155330 (2009).
- [11] R. López, T. Rejec, J. Martinek, and R. Žitko, "SU(3) Kondo effect in spinless triple quantum dots," Phys. Rev. B 87, 035135 (2013).
- [12] M. Korkusinski, I. P. Gimenez, P. Hawrylak, L. Gaudreau, S. A. Studenikin, and A. S. Sachrajda, "Topological Hunds rules and the electronic properties of a triple lateral quantum dot molecule," Phys. Rev. B 75, 115301 (2007).
- [13] S. Amaha, W. Izumida, T. Hatano, S. Teraoka, S. Tarucha, J. A. Gupta, and D. G. Austing, "Two- and three-electron Pauli spin blockade in series-coupled triple quantum dots," Phys. Rev. Lett. **110**, 016803 (2013).
- [14] R. Sánchez, G. Granger, L. Gaudreau, A. Kam, M. Pioro-Ladrière, S. A. Studenikin, P. Zawadzki, A. S. Sachrajda, and G. Platero, "Long-range spin transfer in triple quantum dots," Phys. Rev. Lett. **112**, 176803 (2014).
- [15] Y. Cheng, Y. Wang, J. Wei, Z. Zhu, and Y. Yan, "Longrange exchange interaction in triple quantum dots in the Kondo regime," Phys. Rev. B 95, 155417 (2017).
- [16] S. Głodzik, K. P. Wójcik, I. Weymann, and T. Domański, "Interplay between electron pairing and Dicke effect in triple quantum dot structures," Phys. Rev. B 95, 125419 (2017).
- [17] L.-L. Zhang and W.-J. Gong, "Transport properties in a non-Hermitian triple-quantum-dot structure," Phys. Rev. A 95, 062123 (2017).
- [18] E. A. Laird, J. M. Taylor, D. P. DiVincenzo, C. M. Marcus, M. P. Hanson, and A. C. Gossard, "Coherent spin manipulation in an exchange-only qubit," Phys. Rev. B 82, 075403 (2010).
- [19] L. Gaudreau, G. Granger, A. Kam, G. C. Aers, S. A. Studenikin, P. Zawadzki, M. Pioro-Ladriere, Z. R. Wasilewski, and A. S. Sachrajda, "Coherent control of three-spin states in a triple quantum dot," Nat Phys 8, 54–58 (2012).
- [20] J. Luczak and B. R. Bułka, "Readout and dynamics of a qubit built on three quantum dots," Phys. Rev. B 90, 165427 (2014).
- [21] J. Luczak and B.R. Bułka, "Landau-Zener transitions in spin qubit encoded in three quantum dots," Quantum Inf Process 16 (2017).
- [22] M. Russ and G. Burkard, "Three-electron spin qubits," Journal of Physics: Condensed Matter 29, 393001 (2017).
- [23] G. Fülöp, F. Domínguez, S. d'Hollosy, A. Baumgartner, P. Makk, M. H. Madsen, V. A. Guzenko, J. Nygård, C. Schönenberger, A. Levy Yeyati, and S. Csonka, "Magnetic field tuning and quantum interference in a Cooper pair splitter," Phys. Rev. Lett. 115, 227003 (2015).
- [24] F. Domínguez and A. L. Yeyati, "Quantum interference

in a Cooper pair splitter: The three sites model," Physica E: Low-dimensional Systems and Nanostructures **75**, 322 – 329 (2016).

- [25] L. Gaudreau, S. A. Studenikin, A. S. Sachrajda, P. Zawadzki, A. Kam, J. Lapointe, M. Korkusinski, and P. Hawrylak, "Stability diagram of a few-electron triple dot," Phys. Rev. Lett. 97, 036807 (2006).
- [26] S. Amaha, T. Hatano, T. Kubo, Y. Tokura, D. Guy Austing, and S. Tarucha, "Fabrication and characterization of a laterally coupled vertical triple quantum dot device," Physica E: Low-dimensional Systems and Nanostructures 40, 1322–1324 (2008).
- [27] A. K. Mitchell, T. F. Jarrold, and D. E. Logan, "Quantum phase transition in quantum dot trimers," Phys. Rev. B 79, 085124 (2009).
- [28] B. R. Bułka, T. Kostyrko, and J. Luczak, "Linear and nonlinear Stark effect in a triangular molecule," Phys. Rev. B 83, 035301 (2011).
- [29] C.-Y. Hsieh, Y.-P. Shim, M. Korkusinski, and P. Hawrylak, "Physics of lateral triple quantum-dot molecules with controlled electron numbers," Reports on Progress in Physics 75, 114501 (2012).
- [30] M. Seo, H. K. Choi, S.-Y. Lee, N. Kim, Y. Chung, H.-S. Sim, V. Umansky, and D. Mahalu, "Charge frustration in a triangular triple quantum dot," Phys. Rev. Lett. 110, 046803 (2013).
- [31] K. Wrześniewski and I. Weymann, "Spin effects in transport through triangular quantum dot molecule in different geometrical configurations," Phys. Rev. B 92, 045407 (2015).
- [32] C. Emary, "Dark states in the magnetotransport through triple quantum dots," Phys. Rev. B 76, 245319 (2007).
- [33] C. Pöltl, C. Emary, and T. Brandes, "Two-particle dark state in the transport through a triple quantum dot," Phys. Rev. B 80, 115313 (2009).
- [34] T. Kostyrko and B. R. Bułka, "Symmetry-controlled negative differential resistance effect in a triangular molecule," Phys. Rev. B 79, 075310 (2009).
- [35] I. Weymann, B. R. Bułka, and J. Barnaś, "Dark states in transport through triple quantum dots: The role of cotunneling," Phys. Rev. B 83, 195302 (2011).
- [36] Y. Kubo, "Turn to the dark side," Nature Physics 12, 21 EP - (2016).
- [37] M. Niklas, A. Trottmann, A. Donarini, and M. Grifoni, "Fano stability diagram of a symmetric triple quantum dot," Phys. Rev. B 95, 115133 (2017).
- [38] R. M. Whitley and C. R. Stroud, "Double optical resonance," Phys. Rev. A 14, 1498–1513 (1976).
- [39] K.-J. Boller, A. Imamoğlu, and S. E. Harris, "Observation of electromagnetically induced transparency," Phys. Rev. Lett. 66, 2593–2596 (1991).
- [40] M. Fleischhauer, A. Imamoglu, and J. P. Marangos, "Electromagnetically induced transparency: Optics in coherent media," Rev. Mod. Phys. 77, 633–673 (2005).
- [41] K. Xia, R. Kolesov, Y. Wang, P. Siyushev, R. Reuter, T. Kornher, N. Kukharchyk, A. D. Wieck, B. Villa, S. Yang, and J. Wrachtrup, "All-optical preparation of coherent dark states of a single rare earth ion spin in a crystal," Phys. Rev. Lett. 115, 093602 (2015).
- [42] B. Michaelis, C. Emary, and C. W. J. Beenakker, "All-electronic coherent population trapping in quantum dots," EPL (Europhysics Letters) 73, 677 (2006).
- [43] M. Bayer, "Coherent population trapping: Quantum optics with dots," Nat Phys 4, 678–679 (2008).

- [44] C. Pöltl, C. Emary, and T. Brandes, "Spin-entangled two-particle dark state in quantum transport through coupled quantum dots," Phys. Rev. B 87, 045416 (2013).
- [45] E. Aharon, R. Pozner, E. Lifshitz, and U. Peskin, "Multibit dark state memory: Double quantum dot as an electronic quantum memory," Journal of Applied Physics 120, 244301 (2016).
- [46] K. Ono, D. G. Austing, Y. Tokura, and S. Tarucha, "Current rectification by Pauli exclusion in a weakly coupled double quantum dot system," Science 297, 1313– 1317 (2002).
- [47] J. Fransson and M. Råsander, "Pauli spin blockade in weakly coupled double quantum dots," Phys. Rev. B 73, 205333 (2006).
- [48] M. Busl, G. Granger, L. Gaudreau, R. Sanchez, A. Kam, M. Pioro-Ladriere, S. A. Studenikin, P. Zawadzki, Z. R. Wasilewski, A. S. Sachrajda, and G. Platero, "Bipolar spin blockade and coherent state superpositions in a triple quantum dot," Nat Nano 8, 261–265 (2013).
- [49] A. Noiri, T. Takakura, T. Obata, T. Otsuka, T. Nakajima, J. Yoneda, and S. Tarucha, "Cotunneling spin blockade observed in a three-terminal triple quantum dot," Phys. Rev. B 96, 155414 (2017).
- [50] R. Leturcq, C. Stampfer, K. Inderbitzin, L. Durrer, C. Hierold, E. Mariani, M. G. Schultz, F. von Oppen, and K. Ensslin, "Franck-Condon blockade in suspended carbon nanotube quantum dots," Nat Phys 5, 327–331 (2009).
- [51] T. Kuzmenko, K. Kikoin, and Y. Avishai, "Magnetically tunable Kondo-Sharonov-Bohm effect in a triangular quantum dot," Phys. Rev. Lett. 96, 046601 (2006).
- [52] David D. Awschalom, Lee C. Bassett, Andrew S. Dzurak, Evelyn L. Hu, and Jason R. Petta, "Quantum spintronics: engineering and manipulating atom-like spins in semiconductors," Science 339, 1174–1179 (2013).
- [53] Igor Žutić, Jaroslav Fabian, and S. Das Sarma, "Spintronics: Fundamentals and applications," Rev. Mod. Phys. 76, 323–410 (2004).
- [54] R. Hanson, L. P. Kouwenhoven, J. R. Petta, S. Tarucha, and L. M. K. Vandersypen, "Spins in few-electron quantum dots," Rev. Mod. Phys. 79, 1217–1265 (2007).
- [55] J. Barnaś and A. Fert, "Magnetoresistance oscillations due to charging effects in double ferromagnetic tunnel junctions," Phys. Rev. Lett. 80, 1058–1061 (1998).
- [56] I. Weymann, J. König, J. Martinek, J. Barnaś, and G. Schön, "Tunnel magnetoresistance of quantum dots coupled to ferromagnetic leads in the sequential and cotunneling regimes," Phys. Rev. B 72, 115334 (2005).
- [57] J. Barnaś and I. Weymann, "Spin effects in singleelectron tunnelling," Journal of Physics: Condensed Matter 20, 423202 (2008).
- [58] J. Martinek, Y. Utsumi, H. Imamura, J. Barnaś, S. Maekawa, J. König, and G. Schön, "Kondo effect in quantum dots coupled to ferromagnetic leads," Phys. Rev. Lett. **91**, 127203 (2003).

- [59] M. Gaass, A. K. Hüttel, K. Kang, I. Weymann, J. von Delft, and Ch. Strunk, "Universality of the Kondo effect in quantum dots with ferromagnetic leads," Phys. Rev. Lett. 107, 176808 (2011).
- [60] I. Weymann and P. Trocha, "Superconducting proximity effect and zero-bias anomaly in transport through quantum dots weakly attached to ferromagnetic leads," Phys. Rev. B 89, 115305 (2014).
- [61] K. Wrześniewski, P. Trocha, and I. Weymann, "Current cross-correlations in double quantum dot based Cooper pair splitters with ferromagnetic leads," Journal of Physics: Condensed Matter 29, 195302 (2017).
- [62] R. Świrkowicz, M. Wierzbicki, and J. Barnaś, "Thermoelectric effects in transport through quantum dots attached to ferromagnetic leads with noncollinear magnetic moments," Phys. Rev. B 80, 195409 (2009).
- [63] I. Weymann and J. Barnaś, "Spin thermoelectric effects in Kondo quantum dots coupled to ferromagnetic leads," Phys. Rev. B 88, 085313 (2013).
- [64] L. Karwacki and P. Trocha, "Spin-dependent thermoelectric effects in a strongly correlated double quantum dot," Phys. Rev. B 94, 085418 (2016).
- [65] H. Schoeller and G. Schön, "Mesoscopic quantum transport: Resonant tunneling in the presence of a strong Coulomb interaction," Phys. Rev. B 50, 18436–18452 (1994).
- [66] M. Julliere, "Tunneling between ferromagnetic films," Physics Letters A 54, 225–226 (1975).
- [67] J. König, J. Schmid, H. Schoeller, and G. Schön, "Resonant tunneling through ultrasmall quantum dots: Zero-bias anomalies, magnetic-field dependence, and boson-assisted transport," Phys. Rev. B 54, 16820–16837 (1996).
- [68] A. Thielmann, M. H. Hettler, J. König, and G. Schön, "Cotunneling current and shot noise in quantum dots," Phys. Rev. Lett. 95, 146806 (2005).
- [69] I. Weymann, "Effects of different geometries on the conductance, shot noise, and tunnel magnetoresistance of double quantum dots," Phys. Rev. B 78, 045310 (2008).
- [70] Y. M. Blanter and M. Büttiker, "Shot noise in mesoscopic conductors," Physics Reports 336, 1–166 (2000).
- [71] J. Kondo, "Resistance minimum in dilute magnetic alloys," Prog Theor Phys 32, 37–49 (1964).
- [72] D. Goldhaber-Gordon, H. Shtrikman, D. Mahalu, D. Abusch-Magder, U. Meirav, and M. A. Kastner, "The Kondo effect in a single-electron transistor," Nature 391, 156–159 (1998).
- [73] A. C. Hewson, *The Kondo problem to heavy fermions* (Cambridge University Press, Cambridge, 1997).
- [74] M. C. Rogge and R. J. Haug, "Two-path transport measurements on a triple quantum dot," Phys. Rev. B 77, 193306 (2008).
- [75] G. Granger, L. Gaudreau, A. Kam, M. Pioro-Ladrière, S. A. Studenikin, Z. R. Wasilewski, P. Zawadzki, and A. S. Sachrajda, "Three-dimensional transport diagram of a triple quantum dot," Phys. Rev. B 82, 075304 (2010).