Time-reversal-symmetry breaking and unconventional pairing in the noncentrosymmetric superconductor La_7Rh_3 probed by μSR

D. Singh,¹ M. S. Scheurer,² A. D. Hillier,³ and R. P. Singh^{1,*}

¹Department of Physics, Indian Institute of Science Education and Research Bhopal, Bhopal, 462066, India

²Department of Physics, Harvard University, Cambridge MA 02138, USA

Harwell Science and Innovation Campus, Oxfordshire, OX11 0QX, UK

(Dated: January 27, 2023)

Noncentrosymmetric superconductors are expected to exhibit many exciting properties, such as the admixture of spin-singlet and spin-triplet Cooper pairs. Unconventional pairing, however, has yet to be conclusively verified in any noncentrosymmetric superconductor to this date. Here we report that the superconducting ground state of La_7Rh_3 is gapped and spontaneously breaks time reversal symmetry at the onset of superconductivity. The analysis of the pairing symmetries identifies the ground states compatible with time reversal symmetry breaking. Theoretical results suggest that superconductivity is driven by electron-electron interactions, confirming the unconventional nature of superconductivity.

The symmetry of the order parameter plays a pivotal role in determining the nature of the superconducting ground state [1]. The key symmetries that are associated with superconductivity are the spatial inversion, gauge and time-reversal symmetry (TRS). TRS is intimately related to superconductivity as Cooper pairs are built from Kramers partners [2]. The superconducting ground state in systems which exhibit inversion symmetry in the crystal structure (centrosymmetric superconductors) can be expressed distinctly via the parity of the Cooper pair state. If the spin part of the Cooper pair state is spinsinglet, then the orbital part corresponds to even parity whereas the spin-triplet pair state requires odd parity orbital pair wave function. However, a remarkably different situation occurs in a noncentrosymmetric superconductor (NCS). As parity is not a good quantum number in the normal state, the absence of inversion symmetry leads to the mixing of singlet and triplet pairing [3-6]. Together with the antisymmetric spin-orbital coupling, which removes the spin degeneracy of the electronic bands [7], this leads to the emergence of many exciting superconducting properties [3-6, 8-16].

A particularly interesting and rare phenomenon, which cannot be explained within the BCS model, is TRS breaking. Exclusivity of TRS breaking can be adjudged by the fact that to date only a few superconductors were found to break TRS, e.g., Sr_2RuO_4 [17, 18], UPt₃ and (U,Th)Be₁₃ [19–22], (Pr,La)(Os,Ru)₄Sb₁₂ [23, 24], PrPt₄Ge₁₂ [25], LaNiGa₂ [26], Lu₅Rh₆Sn₁₈ [27], Ba_{0.27}K_{0.73}Fe₂As₂ [28]. In systems with broken TRS, the non-zero moments of the Cooper pairs locally align to induce an extremely small spontaneous internal field (0.01 μ_B), which is difficult to be detected by most measurement techniques. Muon spin rotation and relaxation (μSR) [29–31] is a technique which is extremely sensitive to such tiny changes in internal fields and can relatively easily measure fields as small as 0.1 G, thus can measure the effect of TRS breaking in such exotic superconductors. Moreover, the symmetry of the superconducting gap function can also be accurately determined from μSR by measuring the temperature dependence of the magnetic penetration depth.

Due to admixed pair states, NCSs were expected to be the prime candidates to exhibit broken TRS. However, it was observed only in a few compounds e.g., $LaNiC_2$ [32], Re_6Zr [33], Re_6Hf [34], SrPtAs [35], La_7Ir_3 [36] even though many NCSs have been studied so far [37– 43]. Henceforth, the search for new NCSs with broken TRS is valuable for the better understanding of the tie between inversion symmetry of crystal structure, spinorbit coupling and TRS.

In this letter, we report the μ SR study of the NCS La₇Rh₃. Zero-field μ SR reveals that spontaneous magnetic fields develop at the superconducting transition temperature, confirming the presence of TRS breaking. Furthermore, the temperature dependence of the magnetic penetration depth determined from the transverse field muon measurements indicates a nodeless, isotropic gap. We show that our findings impose strong restrictions on the possible microscopic superconducting order parameters and indicate that the mechanism of superconductivity must be unconventional, i.e., driven by electron-electron interactions.

Single phase polycrystalline samples of La_7Rh_3 were prepared by melting together a stoichiometric mixture of La (99.95%, Alfa Aesar) and Rh (99.99%, Alfa Aesar) in an arc furnace under a high purity argon gas atmosphere on a water-cooled copper hearth. The sample buttons were melted and flipped several times to ensure phase homogeneity with negligible weight loss. The room temperature powder x-ray diffraction (XRD) confirmed that

³ISIS Facility, STFC Rutherford Appleton Laboratory,

^{*} rpsingh@iiserb.ac.in

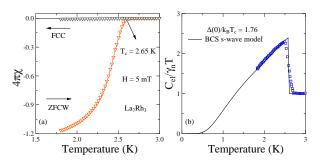


FIG. 1. (color online) (a) Superconductivity appears around $T_c = 2.65$ K with the onset of strong diamagnetic signal in the zero-field cooled warming (ZFCW) and field cooled cooling (FCC) magnetization measurements. (b) Low temperature specific heat data in the superconducting regime fits well for BCS s-wave model for a fitting parameter $\Delta(0)/k_BT_c = 1.76$.

the sample crystallizes with a hexagonal structure and space group $P6_3mc$ (no.186) [44]. The lattice constants are: $a = 10.203 \pm 0.002$ Å and $c = 6.505 \pm 0.002$ Å. Very importantly, no impurity phases were observed. The superconducting transition temperature was observed at T_c $= 2.65 \pm 0.02$ K [Fig. 1(a)] from magnetization measurements, which is in good agreement with the published literature [44]. The lower and upper critical fields $H_{c1}(0)$ and $H_{c2}(0)$ were evaluated using Ginzburg-Landau expressions, which yields $H_{c1}(0) = 2.51 \pm 0.02$ mT and $H_{c2}(0) = 1.02 \pm 0.03$ T. The value of the Pauli paramagnetic limiting field, given by $H_{c2}^p(0) = 1.86T_c$, was calculated to be 4.93 T. The lower value of H_{c2} compared to H_{c2}^p suggest that TRS breaking is least expected to be found in this system. The superconducting parameters were calculated using the standard relations given in Ref. [45], which yields a coherence length $\xi_{GL}(0) =$ 179 Å and the penetration depth $\lambda_{GL}(0) = 4620$ Å. The normalized specific heat jump at T_c is $\Delta C_{el}/\gamma_n T_c = 1.38$ \pm 0.02, which is close to the value reported earlier [46], suggesting weakly-coupled superconductivity in La₇Rh₃. The specific heat data in the superconducting state below T_c fits perfectly well for a superconductor with a single, isotropic gap [Fig. 1(b)], for $\Delta(0)/k_BT_c = 1.76$.

In order to probe the superconducting ground state locally and to further understand the superconducting gap structure of our sample, μ SR experiments were carried out at the ISIS pulsed muon and neutron spallation source. A full description of the μ SR technique may be found in Ref. [31]. μ SR measurements in transverse-field (TF), zero-field (ZF) and longitudinal-field (LF) configurations are used to probe the flux line lattice (FLL) and TRS breaking respectively. The powdered sample of La₇Rh₃ was mounted on a high purity silver sample holder which is then placed in a dilution fridge, which can operate in the temperature range 40 mK - 4 K.

Transverse-field μ SR (TF- μ SR) measurements provide detailed information on the nature of the superconducting gap. The TF- μ SR measurements were performed in

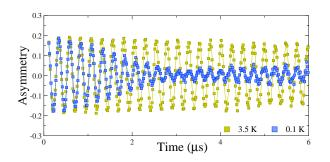


FIG. 2. (color online) Transverse field muon spectra collected in an applied magnetic field of 30 mT at temperature 3.5 K ($> T_c$) and 0.1 K ($< T_c$). The solid lines are fits using Eq. (1).

the superconducting mixed state in applied fields between 15 mT $\leq H \leq 50$ mT, well above the $H_{c1}(0)$ of this material. The data were collected in the field-cooled mode, where a field of H = 30 mT was applied perpendicular to the initial muon spin direction from a temperature above the transition temperature to the base temperature, in order to establish a well ordered FLL in the mixed state. Fig. 2 shows the signal in the normal state $(T = 3.5 \text{ K} > T_c)$ where the depolarization rate is small, attributed to the homogeneous field distribution throughout the sample. The significant depolarization rate in the superconducting state $(T = 0.1 \text{ K} < T_c)$ is due to an inhomogeneous field distribution of the FLL.

The TF- μ SR asymmetry spectra can be described by the sum of cosines, each damped with a Gaussian relaxation term: [47, 48]:

$$G_{\rm TF}(t) = \sum_{i=1}^{N} A_i \exp\left(-\frac{1}{2}\sigma_i^2 t^2\right) \cos(\gamma_\mu B_i t + \phi), \quad (1)$$

where A_i is the initial asymmetry, σ_i is the Gaussian relaxation rate, $\gamma_{\mu}/2\pi = 135.5$ MHz/T is the muon gyromagnetic ratio, common phase offset ϕ , and B_i is the first moment for the *i*th component of the field distribution. We found that the asymmetry spectra of our sample can best be described by two oscillating functions (N=2), where the second component of the depolarization rate was fixed to zero ($\sigma_2 = 0$) which accounts for the non-depolarizing muons that stop in the silver sample holder. Additional Gaussian terms were also tried, but no improvement in the fit quality was obtained. The field distribution in the mixed state of a superconductor is broadened by the presence of static fields arising from the nuclear moments.

The temperature dependence of the muon-spin relaxation rate σ has been determined for different applied magnetic fields and is displayed in Fig. 3(a). The background nuclear dipolar relaxation rate $\sigma_{\rm N}$ obtained from the spectra above T_c was assumed to be temperature independent over the temperature range of study. It is shown by the dotted horizontal orange line in Fig. 3(a),

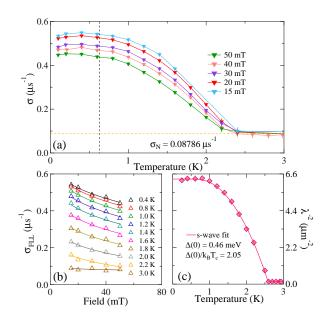


FIG. 3. (color online) (a) TF- μ SR measurements done at different applied magnetic fields from 15 mT to 50 mT. (b) Muon spin depolarization rate as the function of field at various temperatures. The data were fitted using Eq. (3) to extract the temperature dependence of the inverse magnetic penetration depth squared. (c) Temperature dependence of λ^{-2} is shown where the solid line represents the best fit using Eq. (4).

with $\sigma_{\rm N} = 0.08786 \pm 0.003 \ \mu {\rm s}^{-1}$, which is then subtracted quadratically from the total sample relaxation rate σ to extract the superconducting contribution to the muon-spin relaxation rate $\sigma_{\rm FLL}$ written as:

$$\sigma_{\rm FLL} = \sqrt{\sigma^2 - \sigma_{\rm N}^2}.$$
 (2)

Fig. 3(b) shows the field dependence of the depolarization rate $\sigma_{\text{FLL}}(H)$ evaluated using isothermal cuts of the $\sigma(T)$ data sets in Fig. 3(a). In an isotropic type-II superconductor with a hexagonal Abrikosov vortex lattice the magnetic penetration depth λ is related to σ_{FLL} by the equation [49]:

$$\sigma_{\rm FLL}(\mu s^{-1}) = 4.854 \times 10^4 (1-h) [1+1.21(1-\sqrt{h})^3] \lambda^{-2},$$
(3)

where $h = H/H_{c2}$ is the reduced field. The temperature dependence of λ^{-2} is displayed in Fig. 3(c), which was extracted by fitting Eq. (3) in the data sets presented in Fig. 3(b). The temperature dependence of λ^{-2} is nearly constant below $T_c/3 \simeq 0.88$ K. This possibly suggests the absence of low-lying excitations and is indicative of a nodeless superconducting gap at the Fermi surface. This is verified by the temperature dependence of the London magnetic penetration depth $\lambda(T)$ within the local London approximation for a s-wave BCS superconductor in the

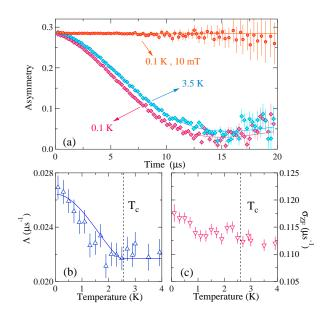


FIG. 4. (color online) (a) ZF- μ SR spectra at 0.1 K and 3.5 K. The orange circles refer to measurements in the presence of a small magnetic field. (b) The temperature dependence of the electronic relaxation rate Λ shows a systematic increase below temperature T = 2.5 K, which is close to T_c . (c) The temperature dependence of the nuclear relaxation rate $\sigma_{\rm ZF}$ shows no appreciable change at T_c .

clean limit using the following expression:

$$\frac{\lambda^{-2}(T)}{\lambda^{-2}(0)} = 1 + 2 \int_{\Delta(T)}^{\infty} \left(\frac{\partial f}{\partial E}\right) \frac{EdE}{\sqrt{E^2 - \Delta^2(T)}} \qquad (4)$$

where $f(E) = [\exp(E/k_BT) + 1]^{-1}$ is the Fermi function and $\Delta(T)/\Delta(0) = \tanh[1.82(1.018(T_c/T - 1))^{0.51}]$ is the BCS approximation for the temperature dependence of the energy gap. The above discussed model fits ideally [see Fig. 3(c)] for the fitted value of the energy gap $\Delta(0)$ = 0.462 ± 0.004 meV, which yields the BCS parameter $2\Delta(0)/k_BT_c = 4.04 \pm 0.03$. This is larger than the value of 3.5 expected from the BCS theory in the weak coupling limit, which indicates enhanced coupling in the superconducting state.

The zero-field muon spin relaxation (ZF- μ SR) measurements are carried out in order to detect the tiny spontaneous magnetization associated with the broken TRS in the superconducting state. The time evolution of the relaxation spectra was collected below (T = 0.1 K) and above (T = 3.5 K) the transition temperature ($T_c = 2.65$ K) as displayed in Fig. 4(a). There are no visible oscillatory components in the spectra, ruling out the presence of any ordered magnetic structure. As Fig. 4(a) illustrates, there is stronger relaxation below the superconducting transition temperature T_c , which suggests the presence of internal magnetic fields in the superconducting state.

The ZF- μ SR in the absence of atomic moments and muon

diffusion is best described by the Gaussian Kubo-Toyabe (KT) function [50]

$$G_{\rm KT}(t) = \frac{1}{3} + \frac{2}{3} (1 - \sigma_{\rm ZF}^2 t^2) \exp\left(\frac{-\sigma_{\rm ZF}^2 t^2}{2}\right), \quad (5)$$

where $\sigma_{\rm ZF}$ denotes the relaxation due to static, randomly oriented local fields associated with the nuclear moments at the muon site.

The spectra obtained for La_7Rh_3 comprise additional relaxation signals below T_c , that can be described by the function

$$A(t) = A_1 G_{\rm KT}(t) \exp(-\Lambda t) + A_{\rm BG}, \qquad (6)$$

where A_1 is the initial asymmetry, $A_{\rm BG}$ is the time independent background contribution from the muons stopped in the sample holder whereas the exponential term (exp($-\Lambda t$)) accounts for the presence of additional electronic relaxation channels.

The fit yields temperature independent values for the asymmetry parameters $A_1 = 0.2550 \pm 0.0017$ and $A_{\rm BG}$ = 0.0326 \pm 0.0022. The nuclear depolarization rate $\sigma_{\rm ZF}$ was also found to be approximately temperature independent as displayed in Fig. 4(c). Interestingly, the electronic relaxation rate parameter Λ shows a clear increase below the temperature $T = 2.5 \pm 0.1$ K [see Fig. 4(b)], which is close to the superconducting transition temperature. Such a systematic increase in Λ below T_c was also identified in compounds like Sr_2RuO_4 [17], LaNiC₂ [32] and the locally noncentrosymmetric compound SrPtAs [35] by μ SR measurements, where the particular behavior was attributed to the formation of spontaneous magnetic fields below T_c , which in turn ascertain TRS breaking in these compounds. These observations clearly suggest that TRS is broken in the superconducting state of La₇Rh₃.

To eliminate the possibility that the above signal is due to extrinsic effects such as impurities, we applied 10 mT longitudinal field. As depicted by the orange circles in Fig. 4(a), this was sufficient to fully decouple the muons from the electronic relaxation channel. This indicates that the associated magnetic fields are in fact static or quasistatic on the time scale of the muon precession. This further provides unambiguous evidence for TRS breaking in La₇Rh₃ in the superconducting state. The increase $\Delta\Lambda$ in the relaxation channel below T_c for most of the NCS superconductors with broken TRS was found between 0.005 μ s⁻¹ and 0.05 μ s⁻¹ [17, 19, 32, 33, 35, 36, 51]. In our case, $\Delta\Lambda \simeq 0.0052 \ \mu$ s⁻¹, suggesting a smaller TRS breaking field with fully gapped superconducting state.

Let us next discuss the implications of our experimental findings on the possible microscopic superconducting order parameters. The point group C_{6v} of the normal state above T_c together with the expected sizable spinorbit coupling resulting from the large atomic numbers of La and Rh allows for 10 distinct pairing states – four associated with the four different 1D ($d_n = 1$) irreducible representations (IRs) and three with each of the two 2D $(d_n = 2)$ IRs of C_{6v} , see Table I. In centrosymmetric systems, the superconducting order parameter is usually expressed in the spin basis, $\Delta_{\mathbf{k},\alpha\beta}$ with α , β denoting the spin of the two electrons forming a Cooper pair and k their relative momentum. This is not a good basis in systems without a center of inversion, like La₇Rh₃, where the spin-degeneracy of the electronic bands is removed and it is physically more insightful to describe $\Delta_{k,\alpha\beta}$ in the band basis: At low energies, the superconducting order parameter is described by a single complex function $\Delta_{ka} \in \mathbb{C}$ for each band a of the normal state which is obtained by projecting $\Delta_{\boldsymbol{k},\alpha\beta}$ on the respective band [52]. If the order parameter transforms under the IR n, it holds $\Delta_{\mathbf{k}a} = \sum_{\mu=1}^{\hat{d}_n} \eta_{\mu} \varphi_{na}^{\mu}(\mathbf{k})$ with complex coefficients η_{μ} and scalar basis functions $\varphi_{na}^{\mu}(\mathbf{k})$ with transformation behavior given in Table I.

Under time-reversal, it holds $\eta_{\mu} \to (\eta_{\mu})^*$ and, hence, only the two 2D IRs are consistent with the observation of broken TRS. Furthermore, by performing a Ginzburg-Landau analysis for E_1 and E_2 , one finds that only the three discrete configurations $(\eta_1, \eta_2) = (1, 0), (0, 1), (1, i)$ can arise. Only the third option is consistent with the broken TRS which reduces the number of 10 possible pairing states to the two remaining states $E_1(1,i)$ and $E_2(1,i)$. The corresponding gap functions [52] of the these states are given by $|\Delta_{k,a}| = |Z|\sqrt{X^2 + Y^2}$ and $|\Delta_{\boldsymbol{k},a}| = X^2 + Y^2$ for $E_1(1,i)$ and $E_2(1,i)$, respectively. While the latter is consistent with our observation of a nodeless gap for any generic Fermi surface in the normal state, the former is only consistent with Fermi surfaces not crossing the $k_z = 0, \pi$ planes (otherwise nodal lines are expected). Consequently, further knowledge about the band structure of the normal state can potentially leave $E_2(1,i)$ as the single remaining pairing state.

Our experimental results also provide important information about the mechanism of superconductivity. As was shown theoretically in Ref. 53 for a general noncentrosymmetric superconductor, electron-phonon coupling cannot give rise to TRS-breaking superconductivity, which indicates that the superconductivity of La_7Rh_3 must be crucially driven by electron-electron interactions ("unconventional pairing"). Furthermore, the results of Ref. 53 imply that the collective electronic mode providing the "pairing glue" must be time-reversal odd. This is, e.g., the case for spin fluctuations, signs of which have been reported for La_7Rh_3 [46].

In conclusion, we have determined that the superconducting ground state in La_7Rh_3 breaks TRS. However, the TF data suggest that the superconducting order parameter is described well by an isotropic gap, similar to that of La_7Ir_3 . The current results suggest a complex superconducting ground state of a dominant s-wave component with a smaller triplet component. The group theoretical considerations and energetic arguments show that there are only two possible symmetries which can yield a time-reversal broken state, and coupling must be

TABLE I. Possible pairing states in La₇Rh₃ as constrained by the point group C_{6v} and spin-orbit coupling. We denote $X = \sin(k_x), Y = \sin(k_y), Z = \sin(k_z)$ and have taken into account the constraint, $\varphi_{na}^{\mu}(\mathbf{k}) = \varphi_{na}^{\mu}(-\mathbf{k})$, of the scalar basis functions resulting from TRS and Fermi statistics [52].

IR	d_n	Symmetry/leading basis functions $\varphi^{\mu}_{na}({m k})$
A_1	1	$1, X^2 + Y^2, Z^2$
A_2	1	$XY(3X^2 - Y^2)(3Y^2 - X^2)$
B_1	1	$XZ(3Y^2 - X^2)$
B_2	1	$YZ(3X^2 - Y^2)$
E_1	2	(XZ, YZ)
E_2	2	$(X^2 - Y^2, 2XY)$

electron-electron rather than phonon. Further experimental work on single crystals, coupled with theoretical work, is required to fully determine the nature of the superconductivity in this important family of materials.

R. P. S. acknowledges Science and Engineering Research Board, Government of India for the Ramanujan Fellowship through Grant No. SR/S2/RJN-83/2012. M. S. acknowledges support from the German National Academy of Sciences Leopoldina through grant LPDS 2016-12. We thank ISIS, STFC, UK for the Newton funding and beamtime to conduct the μ SR experiments.

- [1] M. Sigrist and K. Ueda, Rev. Mod. Phys. 63, 239 (1991).
- [2] P. W. Anderson, J. Phys. Chem. Solids 11 (1959).
- [3] L. P. Gor'kov, E. I. Rashba, Phys. Rev. Lett. 87, 037004 (2001).
- [4] E. Bauer, G. Hilscher, H. Michor, Ch. Paul, E. W. Scheidt, A. Gribanov, Yu. Seropegin, H. Noël, M. Sigrist, and P. Rogl, Phys. Rev. Lett. 92, 027003 (2004).
- [5] P. A. Frigeri, D. F. Agterberg, A. Koga, and M. Sigrist, Phys. Rev. Lett. 93, 099903 (2004).
- [6] E. Bauer and M. Sigrist, Non-centrosymmetric Superconductor:Introduction and Overview (Heidelberg, Springer-Verlag 2012).
- [7] E. I. Rashba, Sov. Phys. Solid State 2, 1109 (1960).
- [8] A. B. Karki, Y. M. Xiong, I. Vekhter, D. Browne, P. W. Adams, D. P.Young, K. R. Thomas, J.Y. Chan, H.Kim, and R. Prozorov, Phys. Rev. B 82, 064512 (2010).
- [9] J. Chen, M.B. Salamon, S. Akutagawa, J. Akimitsu, J. Singleton, J.L. Zhang, L. Jiao, and H.Q. Yuan, Phys. Rev. B 83, 144529 (2011).
- [10] T. Takimoto and P. Thalmeier, J. Phys. Soc. Jpn. 78, 103703 (2009).
- [11] A. D. Caviglia, M. Gabay, S. Gariglio, N. Reyren, C. Cancellieri, and J.-M. Triscone, Phys. Rev. Lett. 104, 126803 (2010).
- [12] X.L. Qi, T. L. Hughes, and S.C. Zhang, Phys. Rev. B 81, 134508 (2010).
- [13] M. S. Scheurer, J. Schmalian, Nature Communications 6, 6005 (2015).
- [14] T. T. Ong and P. Coleman, Phys. Rev. B 90, 174506

(2014).

- [15] M. S. Scheurer, M. Hoyer, and J. Schmalian, Phys. Rev. B 92, 014518 (2015).
- [16] G. Bian, Tay-Rong Chang, R. Sankar, Su-Yang Xu, H. Zheng, T. Neupert, Ching-Kai Chiu, Shin-Ming Huang, G. Chang, I. Belopolski, D. S. Sanchez, M. Neupane, N. Alidoust, C. Liu, B. Wang, Chi-Cheng Lee, Horng-Tay Jeng, C. Zhang, Z. Yuan, S. Jia, A. Bansil, F. Chou, H. Lin, and M. Z. Hasan Nature Communications 7, 10556 (2016).
- [17] G. M. Luke, Y. Fudamoto, K. M. Kojima, M. I. Larkin, J. Merrin, B. Nachumi, Y. J. Uemura, Y. Maeno, Z. Q. Mao, Y. Mori, H. Nakamura, and M. Sigrist, Nature (London) 394, 558 (1998).
- [18] J. Xia, Y. Maeno, P. T. Beyersdorf, M. M. Fejer, and A. Kapitulnik, Phys. Rev. Lett. 97, 167002 (2006).
- [19] G. M. Luke, A. Keren, L. P. Le, W. D. Wu, Y. J. Uemura, D. A. Bonn, L. Taillefer, and J. D. Garrett, Phys. Rev. Lett. 71, 1466 (1993).
- [20] P. D. de Reotier, A. Huxley, A. Yaouanc, J. Flouquet, P. Bonville, P. Impert, P. Pari, P. C. M. Gubbens, and A. M. Mulders, Phys. Lett. A 205, 239 (1995).
- [21] W. Higemoto, K. Satoh, N. Nishida, A. Koda, K. Nagamine, Y. Haga, E. Yamamoto, N. Kimura, and Y. Onuki, Physica (Amsterdam)281B-282B, 984 (2000).
- [22] R. H. Heffner, J. L. Smith, J. O. Willis, P. Birrer, C. Baines, F. N. Gygax, B. Hitti, E. Lippelt, H. R. Ott, A. Schenck, E. A. Knetsch, J. A. Mydosh, and D. E. MacLaughlin, Phys. Rev. Lett. 65, 2816 (1990).
- [23] Y. Aoki, A. Tsuchiya, T. Kanayama, S. R. Saha, H. Sugawara, H. Sato, W. Higemoto, A. Koda, K. Ohishi et al., Phys. Rev. Lett. 91, 067003 (2003).
- [24] L. Shu, W. Higemoto, Y. Aoki, A. D. Hillier, K. Ohishi, K. Ishida, R. Kadono, A. Koda, O. O. Bernal, D. E. MacLaughlin, Y. Tunashima, Y. Yonezawa, S. Sanada, D. Kikuchi, H. Sato, H. Sugawara, T. U. Ito, and M. B. Maple, Phys. Rev. B 83, 100504 (2011).
- [25] A. Maisuradze, W. Schnelle, R. Khasanov, R. Gumeniuk, M. Nicklas, H. Rosner, A. Leithe-Jasper, Y. Grin, A. Amato, and P. Thalmeier, Phys. Rev. B 82, 024524 (2010).
- [26] A. D. Hillier, J. Quintanilla, B. Mazidian, J. F. Annett, and R. Cywinski, Phys. Rev. Lett. 109, 097001 (2012).
- [27] A. Bhattacharyya, D. T. Adroja, J. Quintanilla, A. D. Hillier, N. Kase, A. M. Strydom, and J. Akimitsu, Phys. Rev. B 91, 060503 (2015).
- [28] V. Grinenko, P. Materne, R. Sarkar, H. Luetkens, K. Kihou, C. H. Lee, S. Akhmadaliev, D. V. Efremov, S.-L. Drechsler, and H.-H. Klauss Phys. Rev. B 95, 214511 (2017).
- [29] A. Schenck, Muon Spin Rotation Spectroscopy: Principles and Applications in Solid State Physics (Taylor and Francis, London, 1985).
- [30] A. Yaouanc and P. D. de Reotier, Muon Spin Rotation, Relaxation, and Resonance (Oxford University Press, New York, 2011).
- [31] MuonScience: Muons in Physics, Chemistry and Materials, edited by S. L. Lee, S. H. Kilcoyne, and R. Cywinski (Taylor and Francis, Abingdon, 1999).
- [32] A. D. Hillier, J. Quintanilla, and R. Cywinski, Phys. Rev.Lett. 102, 117007 (2009).
- [33] R. P. Singh, A. D. Hillier, B. Mazidian, J. Quintanilla, J. F. Annett, D. M. Paul, G. Balakrishnan, and M. R. Lees, Phys. Rev. Lett. 112, 107002 (2014).
- [34] D. Singh, J. A. T. Barker, A. Thamizhavel, D. McK. Paul, A. D. Hillier, and R. P. Singh, Phys. Rev. B 96,

180501(R) (2017).

- [35] P. K. Biswas, H. Luetkens, T. Neupert, T. Stürzer, C. Baines, G. Pascua, A. P. Schnyder, M. H. Fischer, J. Goryo, M. R. Lees, H. Maeter, F. Brückner, H.H. Klauss, M. Nicklas, P. J. Baker, A. D. Hillier, M. Sigrist, A. Amato, and D. Johrendt, Phys. Rev. B 87, 180503 (2013).
- [36] J. A. T. Barker, D. Singh, A. Thamizhavel, A. D. Hillier, M. R. Lees, G. Balakrishnan, D McK. Paul, and R. P. Singh, Phys. Rev. Lett. 115, 267001 (2015).
- [37] R. P. Singh, A. D. Hillier, D. Chowdhury, J. A. T. Barker, D. M. Paul, M. R. Lees, and G. Balakrishnan, Phys. Rev. B 90, 104504 (2014).
- [38] V. K. Anand, A. D. Hillier, D. T. Adroja, A. M. Strydom, H. Michor, K. A. McEwen, and B. D. Rainford, Phys. Rev. B 83, 064522 (2011).
- [39] M. Smidman, A. D. Hillier, D. T. Adroja, M. R. Lees, V. K. Anand, R. P. Singh, R. I. Smith, D. M. Paul, and G. Balakrishnan, Phys. Rev. B 89, 094509 (2014).
- [40] V. K. Anand, D. Britz, A. Bhattacharyya, D. T. Adroja, A. D. Hillier, A. M. Strydom, W. Kockelmann, B. D. Rainford, and K. A. McEwen, Phys. Rev. B 90, 014513 (2014).
- [41] T. Klimczuk, F. Ronning, V. Sidorov, R. J. Cava, and J. D. Thompson, Phys. Rev. Lett. 99, 257004 (2007).
- [42] P. K. Biswas, A. D. Hillier, M. R. Lees, and D. M. Paul,

Phys. Rev. B 85, 134505 (2012).

- [43] E. Bauer, C. Sekine, U. Sai, P. Rogl, P. K. Biswas, and A. Amato, Phys. Rev. B 90, 054522 (2014).
- [44] T. H. Geballe, B. T. Matthias, V. B. Compton, E. Corenzwit, G. W. Hull, Jr., and L. D. Longinotti, Phys. Rev. 137, A119 (1965).
- [45] M. Tinkham, Introduction to Superconductivity, 2nd ed. (McGraw-Hill, New York, 1996).
- [46] P. Pedrazzini, G. Schmerber, M. Gomez Berisso, J.P. Kappler, and J.G. Sereni, Physica C 336, 10 (2000).
- [47] A. Maisuradze, R. Khasanov, A. Shengelaya, and H. Keller, J Phys.: Condens. Matter 21, 075701 (2009).
- [48] M. Weber, A. Amato, F. N. Gygax, A. Schenck, H. Maletta, V. N. Duginov, V. G. Grebinnik, A. B. Lazarev, V. G. Olshevsky, V. Y. Pomjakushin et al., Phys. Rev. B 48, 13022 (1993).
- [49] E. H. Brandt, Phys. Rev. B 68, 054506 (2003).
- [50] R. S. Hayano, Y. J. Uemura, J. Imazato, N. Nishida, T. Yamazaki, and R. Kubo, Phys. Rev. B 20, 850 (1979).
- [51] M. N. Wilson, A. M. Hallas, Y. Cai, S. Guo, Z. Gong, R. Sankar, F. C. Chou, Y. J. Uemura, and G. M. Luke, Phys. Rev. B 95, 224506 (2017).
- [52] M. S. Scheurer, D. F. Agterberg, and J. Schmalian, npj: Quantum Mater. 2, 9 (2017).
- [53] M. S. Scheurer, Phys. Rev. B 93, 174509 (2016).