Planetary-like spirals caused by moving shadows in transition discs

Matías Montesinos^{1,2*} & Nicolás Cuello^{1,2}

¹ Instituto de Astrofísica, Pontificia Universidad Católica de Chile, Santiago, Chile

² Millennium Nucleus "Protoplanetary discs", Chile

Accepted \dots Received \dots

ABSTRACT

Shadows and spirals seem to be common features of transition discs. Among the spiraltriggering mechanisms proposed, only one establishes a causal link between shadows and spirals so far. In fact, provided the presence of shadows in the disc, the combined effect of temperature gradient and differential disc rotation, creates strong azimuthal pressure gradients. After several thousand years, grand-design spirals develop in the gas phase. Previous works have only considered static shadows caused by an inclined inner disc. However, in some cases the inner regions of circumbinary discs can break and precess. Thus, it is more realistic to consider moving shadow patterns in the disc. In this configuration, the intersection between the inner and the outer discs defines the line of nodes at which the shadows are cast. Here, we consider moving shadows and study the resulting circumbinary disc structure. We find that only static and prograde shadows trigger spirals, in contrast to retrograde ones. Interestingly, if a region of the disc corotates with the shadow, a planet-like signature develops at the co-rotation position. The resulting spirals resemble those caused by a planet embedded in the disc, with similar pitch angles.

Key words: protoplanetary discs – planets and satellites : formation – hydrodynamics – methods: numerical.

1 INTRODUCTION

The most recent spatially-resolved observations of protoplanetary discs have revealed intriguing structures such as spirals, vortices, shadows, and gaps. Observations of spirals and shadows in discs (Garufi et al. 2013; Benisty et al. 2015; Stolker et al. 2016; Pérez et al. 2016; Benisty et al. 2017) show a broad range of morphologies, with apparently moving features in some cases. For instance, in HD 135344B, Stolker et al. (2017) report temporal variations in the azimuthal brightness distribution of all epochs. The dark narrow lanes in the disc are interpreted as shadows exhibiting variations up to 10% in the JHK bands.

Shortly after these discoveries, many physical processes and scenarios were proposed in order to reproduce these exotic features in discs. In particular, the most common spiraltriggering mechanisms considered are: planet torques (Dong et al. 2015), self-gravity effects (Kratter & Lodato 2016, and references therein) and stellar encounters Pfalzner (2003). However, local thermodynamic effects due to shadowing patterns in the disc can also cause spirals in the gas distribution as shown by Montesinos et al. (2016). In this context,

the case of HD142527 is of particular interest. In this wellstudied circumbinary disc, spirals and shadows have been observed by Christiaens et al. (2014) and Avenhaus et al. (2014) respectively. In order to explain the two diametrically opposed dips in scattered light observations, Marino et al. (2015) proposed a scenario where the shadows are cast by an inclined optically thick inner disc able to block a large fraction of the stellar irradiation in two azimuthal sectors of the outer disc. More recently, Facchini et al. (2017) showed that for inclined precessing inner discs, asymmetric shadow patterns can appear in scattered light observations (cf. their figure 9). This happens for modestly inclined inner discs compared to the outer one ($\approx 30^{\circ}$), and it is caused by the interaction with a stellar companion. Surprisingly, in this configuration, the position angle of the line connecting the shadows cannot be directly related to the position angle of the inner disc as shown by Min et al. (2017). However, provided that the inclination angle of the outer disc is known, this peculiar effect allows to constrain the inclination and the position angle of the inner disc.

In addition to these observation-oriented works, Kama et al. (2016) studied the geometric effect of a rotating lightobstructing clump in the disc, which results in spiral-shaped shadow patterns. This mechanism, dubbed as "azimuthal

^{*} Email: mmontesinos@gmail.com

2 Montesinos & Cuello

lag", is solely due to photon traveling effects since no thermodynamics are considered whatsoever. For transition discs with cavities of several tens of au, this produces observable effects for clumps on Keplerian orbits typically below 0.1 au (cf. their figure 1). In this work, we assume that the shadow-casting material is located further away from the central star, hence we neglect any azimuthal lag.

Here, we aim to answer the following questions: how does the shadow rotation affect the triggering and the structure of the resulting spirals? Is there a difference between prograde and retrograde shadows? What are their characteristic observational signatures? In Section 2 we present the equations that describe the moving shadows, and explain how they can be modeled through hydrodynamic simulations. In Section 3 we present our results, which are then discussed in Section 4. Finally, in Section 5, we draw our conclusions in the context of planet formation.

2 MOVING SHADOWS SIMULATIONS

In Section 2.1, we detail the geometry of the binary system considered and the method by which we estimate the precession period of the inner disc, noted $T_{\rm p}$. In Section 2.2 we describe the disc geometry and the numerical setup of our hydro-simulations.

2.1 Precession period of the inner disc

Here we consider the evolution of a circumbinary disc that has broken due to the interaction with an inner stellar companion, presumably on an inclined orbit. In the discbreaking scenario (Papaloizou & Pringle 1983; Doğan et al. 2015; Facchini et al. 2017), there are two discs with different inclinations and the (light-obstructing) inner disc is subject to precession. Under our assumptions, this precession translates into a rotation of the line of nodes¹ at the same frequency. Hence, the shadows' (T_s) and the inner disc' precession periods are equal: $T_s = T_p$. The inner disc precession depends on both the disc properties and the orbital parameters of the binary (Nixon et al. 2013; Facchini et al. 2017), noted with the subscripts "d" and "b" respectively. Interestingly, T_p can be expressed in a simple manner by introducing the two following factors:

$$f_{\rm b} = \frac{4}{3\mu_1\mu_2\cos\tilde{\beta}_{\rm in}}$$
(1)
$$f_{\rm d} = \left(\frac{p+1}{5/2-p}\right) \left(\frac{r_{\rm in}}{a}\right)^{7/2} \frac{\left(r_{\rm break}/r_{\rm in}\right)^{5/2-p} - 1}{1 - \left(r_{\rm break}/r_{\rm in}\right)^{-(p+1)}}$$
(2)

where -p is the exponent of the surface density powerlaw (later defined as -1), *a* the binary semi-major axis and $\mu_i = M_i/(M_1 + M_2)$ with $i = \{1, 2\}$. The angle $\tilde{\beta}_{in} = 50^{\circ}$ is defined as the average angle between the inner disc and the binary plane during the first precession period (Facchini et al. 2017). r_{in} and r_{break} are respectively the inner radius of the circumbinary disc (Artymowicz & Lubow 1994), and the radius at which the disc breaks². For an inviscid disc,

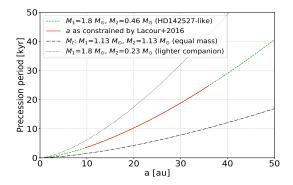


Figure 1. Precession periods as a function of the binary semimajor axis for different stellar masses.

Nixon et al. (2013) report that $r_{\text{break}} \approx 2.8 a$. Then, according to equation 4 in Facchini et al. (2017), the inner disc precession T_{p} reads:

$$T_{\rm p} = f_{\rm b} f_{\rm d} T_{\rm b} \tag{3}$$

where $T_{\rm b}$ is the binary period. The only relevant binary parameters in Eq. 3 are the stellar masses (M_i) and the semimajor axis a. Interestingly, under Facchini et al. (2017) assumptions, $f_{\rm b}$ depends on the binary inclination trough the $\tilde{\beta}_{\rm in}$ parameter, and independently of the eccentricity e. In fact, here we assume for simplicity that $r_{\rm break}$ and $r_{\rm in}$ do not depend on these quantities, and that they can both be written as a multiples of a: $r_{\rm in} = 1.5 a$ (Artymowicz & Lubow 1994) and $r_{\rm break} = 3 a$ (Facchini et al. 2017). Given that the binary period is given by the Kepler's third law:

$$T_{\rm b}^2 = \frac{4\pi^2}{G\left(M_1 + M_2\right)} a^3 , \qquad (4)$$

we find that $T_{\rm p} \propto (M_1 + M_2)^{3/2}/M_1 M_2$ and $T_{\rm p} \propto a^{3/2}$. In Figure 1, we plot $T_{\rm p}$ as a function of a for different pairs of binary masses. We set $M_1 = 1.8 M_{\odot}$ (in agreement with Casassus et al. 2015) and the mass ratio to 0.25, i.e. $M_2 =$ 0.46. We note that, for a fixed value of M_1 , an increase (decrease) in M_2 translates into an decrease (increase) in $T_{\rm p}$. In addition, we also see that, if the binary masses are not well constrained (ranging between $0.2 - 2M_{\odot}$), for a fixed value of a there is a wide range of values allowed for $T_{\rm p}$, comprised between 1 and 50 kyr approximately. These values justify the shadows' periods used in our simulations.

2.2 Hydrodynamical simulations with shadows

For this study, we use our modified version of FARGO-ADSG (Baruteau & Masset 2008), which models an irradiated disc in the presence of shadows (Montesinos et al. 2016). We consider a 2D self-gravitating gaseous disc orbiting an HD142527-like binary system, i.e. $M_1 = 1.8 M_{\odot}$ and $M_2 = 0.46 M_{\odot}$, with *a* ranging from 10 to 35 au approximately. For simplicity, we assume a point-like central potential with mass $M_{\star} = 2.26$ (instead of a binary one) and a luminosity $L_{\star} = 23 L_{\odot}$ (Avenhaus et al. 2014).

The computational domain in physical units extends from $r_{\rm in} = 70$ to $r_{\rm out} = 1000$ au over $n_r = 512$ logarithmically spaced radial cells. The grid samples 2π in azimuth

 $^{^1\,}$ defined as the intersection of the two disc planes.

 $^{^2}$ this happens when the torque exerted by the companion is larger than the internal torques generated by pressure forces.

with $n_{\theta} = 1024$ equally spaced sectors. The initialization of the disc is performed assuming radiative equilibrium, i.e. the energy received from the star equates the energy loss irradiated through the disc's surface, implying an initial flared disc with aspect ratio $h = 0.03 (r/au)^{0.14}$, needed to reach a quasi-steady state in short time-scales (less than 5000 yrs). The density is initialized with a low-density inner cavity up to 90 au, and a power-law profile given by:

$$\Sigma(r) = \begin{cases} 10^{-3} \mathrm{g} \, \mathrm{cm}^{-2}, & \text{if } 70 \, \mathrm{au} \le \mathrm{r} < 90 \, \mathrm{au} \\ 0.62 \, \mathrm{g} \, \mathrm{cm}^{-2} \times \left(\frac{r}{90 \, \mathrm{au}}\right)^{-1} & \text{if } \mathrm{r} \ge 90 \, \mathrm{au}. \end{cases}$$
(5)

By doing so, the total disc mass is equal to 0.017 M_{\odot} . We model an α -disc (Shakura & Sunyaev 1973), with the α parameter set to 10^{-4} , and only heated by stellar irradiation. For simplicity, we take a constant opacity $\kappa = 1 \text{ cm}^2\text{g}^{-1}$, which fits well for low temperature discs (e.g., Bell & Lin 1994, Bitsch et al. 2013).

We implement the shadows in the disc in the same fashion as in Montesinos et al. (2016). We assume the presence of an inner disc inside the large cavity³, with a certain inclination i with respect to the circumbinary disc. In the previous work by Montesinos et al. (2016), it was assumed that the circumbinary and the inner discs were face-on and edge-on respectively, i.e. $i = 90^{\circ}$, with static cast shadows. However, Facchini et al. (2017) recently showed that, after the disc breaking phase, the angle i could vary between 20° and 110° over time-scales of the order of several hundred binary periods. For simplicity we will assume here that $i \approx 70^{\circ}$, and that inclination is high enough to produce two diametricallyopposed shadows of a certain angular width (cf. their figure 8 for example). This means that there are two moving shadows in the disc, for which the stellar radiation is practically null

The shadows rotate as a rigid body in either a prograde or a retrograde motion with respect to the sense of the rotation of the gas. Initially, they are set at angles 0° (right side) and 180° (left side), with an angular width of approximately 10°. Once the simulation starts, the shadows begin to rotate at fixed angular frequency ω_0 . Their azimuthal speed is given by $v_s(r) = \omega_0 r$, where $\omega_0 = 2\pi/T_p$ (cf. Eq. 3). Further details about the shadows implementation and the non-stationary energy equation can be found in Montesinos et al. (2016).

3 RESULTS

We study the triggering of spirals in discs with shadows rotating in retrograde, static, and prograde motions. In Table 1 we report the set of hydrodynamical simulations for which we observe spirals. Interestingly, we see that retrograde shadows do not lead to spiral formation in the disc⁴. In Figure 2, we plot the integrated pressure (top) and the surface density (bottom) fields for the static and prograde shadows, after 20 kyr of disc evolution. At this evolutionary stage, the shadows are projected at angles 0° and 180°. It is worth mentioning that spirals develop very early (after ~5 kyrs), with a morphology that sustains in time. The observed asymmetries in Figure 2 are solely due to shadowing effects. In fact, in these low-mass disc models, the disc's self-gravity is not strong enough to trigger fragmentation or any kind of structures. In addition, in simulations without shadows, the density field remains practically unchanged as reported by Montesinos et al. (2016).

In Figure 2, we notice that all the prograde simulations exhibit a *peculiar perturbation* in both the density and the pressure fields, which are rather similar to the spiral wakes created by a planet. The radial distance of this local perturbation increases as we increase the period of the rotating shadows $T_{\rm s}$. For the model with $T_{\rm s} = \infty$ (fixed shadows), no perturbation is observed, just a weak spiral feature as already shown by Montesinos et al. $(2016)^5$. In Table 1 we report the radial co-rotating position of the locally induced perturbation $(R_{\rm co})$, for each value of $T_{\rm s}$. The relation between both quantities is discussed in Section 4. In order to compare the shadows-triggered spirals to planetary ones, we also ran a simulation with a planet of 1 Jupiter mass on a circular orbit at a radius equal to 464 au. This corresponds to the co-rotating location in the prograde shadow simulation with $T_{\rm s} = 10$ kyr. We fit the spiral waves in the density field (Fig. 2) with a generalized Archimedean spiral of equation $r(\theta) = A_0 + A_1 \theta^n$, where θ is the azimuth and $\{A_0, A_1, n\}$ are the fitting parameters. We perform this analysis for the outer and the inner (if present) spirals. On the one hand, we observe that all the outer spirals have similar pitch angles ($|\phi| \sim 16^{\circ}$), but the simulation with $T_{\rm s} = 20$ kyrs ($|\phi| \sim 20^{\circ}$). On the other hand, we find that the inner spirals for the moving shadows $(|\phi| \sim 23^{\circ})$ are bit larger than the planetary ones $(|\phi| \sim 14^{\circ})$. Again, we see that the pitch angle increases with $T_{\rm s}$ (see Table 1).

In Fig. 3 we show a synthetic image of the emission of the disc at a wavelength equal to 1 μ m, where the intensity has been normalized and scaled by r^2 . This calculation is done by means of the RADMC-3D code (Dullemond et al. 2012), modifying it to mimic the shadows by blocking the photons sent from the star in the shadowed regions. It is based on the density field for the simulation with prograde shadows with $T_s = 10$ kyr, assuming a dust-to-gas ratio of 0.01.

4 DISCUSSION

Moving shadows dramatically changes the disc structure and evolution. For retrograde rotations, we do not observe any spirals, despite the fact that there are two shadows cast in the disc. Because the shadows are always confronting the gas motion, there is not enough time for it to cool down in order to create a gradient pressure to act as a symmetry breaking. This could be different if a more efficient cooling mechanism is taken into account (e.g., β cooling prescription, Gammie 2001). Realistically, it is expected that upper layers of the gas cool down faster, resulting in a colder shadowed region able to produce a gradient pressure, promoting sharper spiral features for this mode. For static shadows, we obtain similar results as in Montesinos et al. (2016).

 $^{^{3}\,}$ not included in the simulation

⁴ unless the rotation period is extremely low, i.e. almost static.

 $^{^5}$ the present model is 10 times less massive than the model in Montesinos et al. (2016), explaining the fainter spiral.

4 Montesinos & Cuello

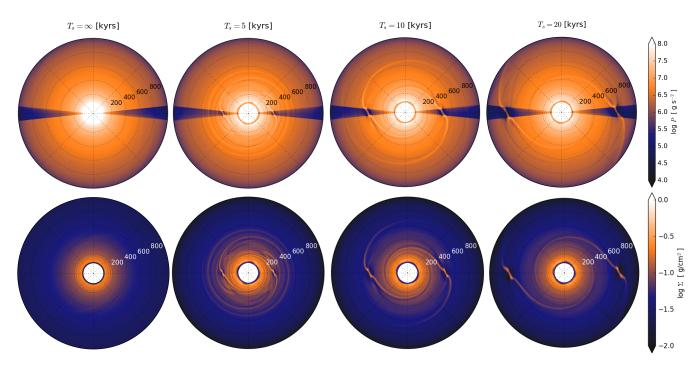


Figure 2. Snapshots taken after 20 kyrs of disc evolution, of the pressure (top) and surface density field (bottom) for models with shadows rotating at different periods: $T_s = \infty$ (static), 5, 10 and 20 kyr.

Table 1. Set of simulations after 20 kyrs of disc evolution with shadows, for different shadow's rotating frequencies.

$T_{ m sh}~({ m kyr})$	$R_{\rm CO}$ (au)	A_{in}	B_{in}	n_{in}	$\phi_{\rm in}(^{\circ})$		A_{out}	B_{out}	n_{out}	$\phi_{\rm out}(^{\circ})$
∞	n/a	n/a	n/a	n/a	n/a	1	603	194	1.24	-15.52
5	292	285	-93	0.35	-23.22	i	307	88	0.57	-15.15
10	464	431	-136	0.47	-22.09	i	484	136	0.46	-16.16
Jupiter mass planet	464	389	-103	0.58	-14.39	i	498	157	0.72	-17.21
20	717	635	-220	0.66	-28.06	i	764	178	0.55	-19.95

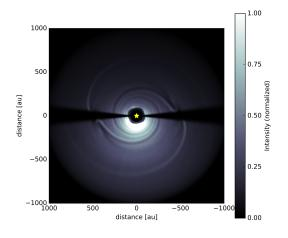


Figure 3. Radiative transfer calculation at 1 μ m for the simulation of prograde shadows with $T_{\rm s} = 10$ kyr, shown in the third column of Fig. 2. We assume a dust-to-gas ratio equal to 0.01.

However, in the prograde rotation case, a gas portion under the shadow moving at the same shadow's speed, will always be in the shade. This co-rotating position, can be obtained by equating the azimuthal velocity with the shadow speed $v_{\rm s} = (2\pi/T_{\rm s}) \ r$. For a Keplerian disc, where $v_{\rm k} = \sqrt{GM/r}$, we obtain: $R_{\rm co} = (GM_{\star}(T_{\rm s}/2\pi)^2)^{1/3}$. In Figure 4, we plot $R_{\rm co}$ as a function of the shadow's period, and the azimuthal velocity along with the shadow speed for the different periods $T_{\rm s}$. The intersection between both curves gives the corotating location for each model (red dots). These points are in excellent agreement with the location of the local perturbations observed in the density fields shown in Figure 2 (see also Table 1). We also found that the perturbation development is independent of the stellar luminosity or the gas density.

The process by which prograde shadows promote planet-like spirals can be explained as follows: If we set a reference frame at the co-rotating point $R_{\rm co}$ then the shadows are static. The disc rotates anti-clockwise in our models, therefore, in this frame, at $r < R_{\rm co}$ the azimuthal gas velocity is positive, and negative for $r > R_{\rm co}$. The pressure gradients produced at the interfaces between shadowed and illuminated regions create a *net force* acting in the negative azimuthal direction (clockwise)⁶. Therefore, at $r < R_{\rm co}$ (where $v_{\phi} > 0$) particles lose angular momentum, forcing

⁶ cf. figure 3 from Montesinos et al. (2016).

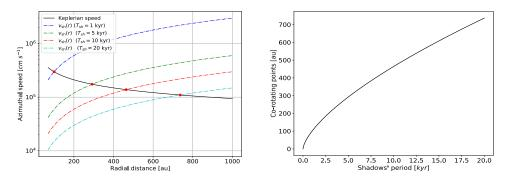


Figure 4. Left: Shadow rotation speed ($v_s = 2\pi/T_s r$) for different periods T_s (colored dotted lines) along with the azimuthal velocity (solid curve). The intersections (red dots) give the co-rotating locations, in remarkable agreement with the location of the perturbations in our simulations. Right: Co-rotating location as a function of the shadow's period for prograde rotations.

them to move inwards. On the contrary, at $r > R_{\rm co}$ (where $v_{\phi} < 0$) the gas gains angular momentum, forcing outward accumulation. This results in the triggering of spiral in the density field, spreading inwards and outwards arms from the co-rotating location.

Interestingly, since the pressure field decreases with the radius, the force from the pressure gradient also decreases in the radial direction. Therefore, the loss of angular momentum in regions where $r < R_{\rm co}$ is larger than the gain of angular momentum at $r > R_{\rm co}$. This asymmetry explains why the inner arms are more open (larger pitch angle) than the outer arms (smaller pitch angle) as noted in Table 1. It is worth mentioning that the main morphological difference between spirals caused by planets and by moving shadows lies in the value of the pitch angle of the inner spirals.

The inner disc breaking likely happens because of the periodic gravitational perturbations of the inner stellar companion. It is worth highlighting that, once the shadows appear in the disc, one could use the spirals morphology to estimate the semi-major axis of the (potentially unseen) companion inside the central cavity (cf. Section 2.1). Hence, this scenario constitutes a robust alternative to explain some enigmatic spirals observed in transition discs where embedded planets are still missing. In fact, this could very well explain why, despite the active search for companions, many spirals in transition discs remain uncorrelated with any planetary or stellar companion.

5 CONCLUSIONS

We explored the hydrodynamical effect of rotating shadows on spiral formation in transition discs, extending the previous study by Montesinos et al. (2016) to a broader range of disc configurations: static, retrograde and prograde shadows. The main results of this work can be summarized as follows:

• The shadows movement affects the triggering and the morphology of the spirals: retrograde rotations do not produce any spirals in the disc, while static and prograde ones do. The shadowing effects could in principle be observed in scattered light (cf. Fig. 3).

• For a broad range of values of T_s , a prograde rotating shadow produce a spot in the density field, at exactly the

co-rotating location (cf. Fig. 4), where the gas has the same orbital period as the rotating shadow.

• The morphology of the shadow-triggered spirals, notably resemble the planetary wakes caused by embedded planets in the disc, which are also characterized by two spiral arms. The pitch angle of the inner spiral is slightly lower in the planetary case, but the outer one is indistinguishable (see Table 1).

• Given that the shadow's period (or equivalently the precession period of the inclined inner disc) depends linearly on $T_{\rm b}$ (cf. Eq. 3), $T_{\rm s}$ can help to constrain the value of the binary semi-major axis for undetected companions.

Future observations, coupled to a better understanding of the underlying physics involved in planet formation, will allow to compare planetary and shadow-triggered spirals in protoplanetary discs in further detail.

ACKNOWLEDGEMENTS

We thank Jorge Cuadra for useful discussions throughout this project. M.M. and N.C. acknowledge financial support from Millenium Nucleus grant RC130007 (Chilean Ministry of Economy). N.C. acknowledges financial support provided by FONDECYT grant 3170680. We also thank the referee for constructive suggestions that have improved this letter.

REFERENCES

Artymowicz P., Lubow S. H., 1994, ApJ, 421, 651

- Avenhaus H., Quanz S. P., Schmid H. M., Meyer M. R., Garufi A., Wolf S., Dominik C., 2014, ApJ, 781, 87
- Baruteau C., Masset F., 2008, ApJ, 678, 483
- Bell K. R., Lin D. N. C., 1994, ApJ, 427, 987
- Benisty M., et al., 2015, A&A, 578, L6
- Benisty M., et al., 2017, A&A, 597, A42
- Bitsch B., Crida A., Morbidelli A., Kley W., Dobbs-Dixon I., 2013, A&A, 549, A124
- Casassus S., et al., 2015, ApJ, 811, 92
- Christiaens V., Casassus S., Perez S., van der Plas G., Ménard F., 2014, ApJ, 785, L12

Dong R., Zhu Z., Rafikov R. R., Stone J. M., 2015, ApJ, 809, L5

Doğan S., Nixon C., King A., Price D. J., 2015, MNRAS, 449, 1251

6 Montesinos & Cuello

- Dullemond C. P., Juhasz A., Pohl A., Sereshti F., Shetty R., Peters T., Commercon B., Flock M., 2012, Astrophysics Source Code Library (ascl:1202.015)
- Facchini S., Juhász A., Lodato G., 2017, preprint, (arXiv:1709.08369)

Gammie C. F., 2001, ApJ, 553, 174

- Garufi A., et al., 2013, A&A, 560, A105
- Kama M., Pinilla P., Heays A. N., 2016, A&A, 593, L20
- Kratter K., Lodato G., 2016, ARA&A, 54, 271
- Marino S., Perez S., Casassus S., 2015, ApJ, 798, L44
- Min M., Stolker T., Dominik C., Benisty M., 2017, A&A, 604, L10
- Montesinos M., Perez S., Casassus S., Marino S., Cuadra J., Christiaens V., 2016, ApJ, 823, L8
- Nixon C., King A., Price D., 2013, MNRAS, 434, 1946
- Papaloizou J. C. B., Pringle J. E., 1983, MNRAS, 202, 1181
- Pérez L. M., et al., 2016, Science, 353, 1519
- Pfalzner S., 2003, ApJ, 592, 986
- Shakura N. I., Sunyaev R. A., 1973, A&A, 24, 337
- Stolker T., et al., 2016, A&A, 595, A113
- Stolker T., et al., 2017, preprint, (arXiv:1710.02532)