Critical points of solutions for mean curvature equation in strictly convex and nonconvex domains^{*}

Haiyun Deng¹[†], Hairong Liu², Long Tian¹

¹School of Science, Nanjing University of Science and Technology, Nanjing, 210094, China; ²School of Science, Nanjing Forestry University, Nanjing, 210037, China

Abstract: In this paper, we mainly investigate the set of critical points associated to solutions of mean curvature equation with zero Dirichlet boundary condition in a strictly convex domain and a nonconvex domain respectively. Firstly, we deduce that mean curvature equation has exactly one nondegenerate critical point in a smooth, bounded and strictly convex domain of $\mathbb{R}^n (n \ge 2)$. Secondly, we study the geometric structure about the critical set K of solutions u for the constant mean curvature equation in a concentric (respectively an eccentric) spherical annulus domain of $\mathbb{R}^n (n \ge 3)$, and deduce that K exists (respectively does not exist) a rotationally symmetric critical closed surface S. In fact, in an eccentric spherical annulus domain, K is made up of finitely many isolated critical points (p_1, p_2, \dots, p_l) on an axis and finitely many rotationally symmetric critical Jordan curves (C_1, C_2, \dots, C_k) with respect to an axis.

 ${\bf Key \ Words: \ mean \ curvature \ equation, \ critical \ point, \ nodal \ set.}$

2010 Mathematics Subject Classification. 35B38; 35J93; 53C44.

1 Introduction

In this paper we consider the following mathematical models with zero Dirichlet boundary condition

$$\begin{cases} Lu = f(u) & \text{in } \Omega, \\ u = 0 & \text{on } \partial\Omega, \end{cases}$$
(1.1)

where f is a real value function, Ω is a smooth, bounded, strictly convex and nonconvex domain in $\mathbb{R}^n (n \ge 2)$ respectively, and L is a mean curvature operator

$$Lu = div(\frac{\nabla u}{\sqrt{1+|\nabla u|^2}}) = \sum_{i,j=1}^n a_{ij}(\nabla u) \frac{\partial^2 u}{\partial x_i \partial x_j}, \quad n \ge 2,$$
(1.2)

where $a_{ij} = \frac{1}{\sqrt{1+|\nabla u|^2}} (\delta_{ij} - \frac{u_{x_i}u_{x_j}}{1+|\nabla u|^2}).$

Equation (1.2) is a special case of the following A-Laplacian equation (see [15])

$$\begin{cases} \operatorname{div}(A(|\nabla u|)\nabla u) = f(u) & \text{in } \Omega, \\ u = 0 & \text{on } \partial\Omega, \end{cases}$$
(1.3)

which satisfies A(h) + hA'(h) > 0, h > 0. For example, if $A(h) \equiv 1$, the A-Laplacian equation is the well-known semilinear elliptic equation $\Delta u = f(u)$. On the other hand, if $A(h) = \frac{1}{\sqrt{1+h^2}}$, we obtain the

^{*}The work is supported by National Natural Science Foundation of China (No.11401307, No.11401310), High level talent research fund of Nanjing Forestry University (G2014022) and Postgraduate Research & Practice Innovation Program of Jiangsu Province (KYCX17_0321). The second author is sponsored by Qing Lan Project of Jiangsu Province.

[†]Corresponding author E-mail: haiyundengmath1989@163.com, Tel.: +86 15877935256.

well-known mean curvature equation. In this paper, we mainly consider the critical points of solutions for mean curvature equation.

Critical set of solutions for elliptic problems is a subject of important research. The investigations about critical points of solutions for elliptic equations have many results. However, the critical set Khas not been fully investigated, except for some few special domains, which still is an open problem for general domains, especially for higher dimension spaces. Now let us review some known results. In 1971 Makar-Limanov [20] solved the Poisson equation with constant inhomogeneous term in a convex domain, and proved that u has one unique critical point. In 1985 Kawohl [18] extended Makar-Limanov's result under some hypothesis on the second derivative of f. In 1998 Cabré and Chanillo [6] proved that the Poisson equation $-\Delta u = f(u)$ in smooth, bounded and convex domains of $\mathbb{R}^n (n \ge 2)$ has exactly one nondegenerate critical point under the assumption of semi-stable solutions. Under the similar assumptions about the domains, Arango [2] showed Poisson equation has exactly one nondegenerate critical point, provided that f is a smooth and increasing function satisfying f(0) > 0. In 2008 Finn [13] proved the uniqueness and nondegeneracy of critical points, under the same hypothesis of [6], and the weaker assumptions that Ω is a strictly convex $C^{2,\alpha}$ domain. Moreover, other authors have solved this problem and some other related problems in convex domains (see [7, 8, 9, 12, 16, 23]). For instance, in 2017 Deng, Liu and Tian [12] proved that the solution of constant mean curvature equation with Neumann or Robin boundary condition has exactly one nondegenerate critical point in $\mathbb{R}^n (n \geq 2)$. However, there exists a few results about the geometric distribution of critical set K in nonconvex domains (see [1, 3, 11]).

For nonconvex domains, the critical set K of solutions for elliptic problems seems to be less considered. In 1992 Alessandrini and Magnanini [1] studied the geometric structure of the critical set of solutions to semilinear elliptic equations in a planar nonconvex domain, whose boundary is composed of finite simple closed curves. They deduced that the critical set is made up of finitely many isolated critical points. In 2012 Arango and Gómez [3] considered the geometric distribution of critical points of the solutions to a quasilinear elliptic equation with Dirichlet boundary condition in strictly convex and nonconvex planar domains respectively. In 2017 Deng and Liu [11] investigate the geometric stucture of interior critical points of solutions u to a quasilinear elliptic equation with nonhomogeneous Dirichlet boundary conditions in a simply connected or multiply connected domain Ω in \mathbb{R}^2 . They develop a new method to prove $\sum_{i=1}^{k} m_i + 1 = N$ or the different result $\sum_{i=1}^{k} m_i = N$, where m_1, \dots, m_k are the respective multiplicities of interior critical points x_1, \dots, x_k of u and N is the number of global maximum points of u on $\partial\Omega$.

However, so far, the result about the critical set of solutions for quasilinear elliptic problems in higher dimension spaces is still an open problem. The goal of this paper is to obtain some results about the critical set of solutions for mean curvature equation in smooth, bounded, strictly convex and nonconvex domains of $\mathbb{R}^n (n \ge 2)$ respectively. Moreover, the domains Ω are some domains of revolution formed by taking a strictly convex and nonconvex planar domain about one axis respectively. Owing to the domains are symmetric with respect to some axis, therefore, we consider that the solutions of mean curvature equation should be symmetric about some axis, and the detail conclusion about symmetric solution of mean curvature equation can been seen in [4, 19, 24, 25, 27].

Throughout this paper, we shall suppose that Ω is a smooth, bounded, strictly convex and nonconvex domain respectively, and that f is a real analytic, nondecreasing function. As we know that the coefficients a_{ij} of mean curvature operator L are analytic in \mathbb{R}^n , and L is uniformly elliptic. Within this assumptions and conditions, the existence of solutions cannot be taken for granted, but if there has a positive solution, then it is unique and analytic (see [22, 26]). The key idea is that we turn quasilinear elliptic equation associated to u into a linear elliptic equation associated to $v = u_{\theta}$. The results of this paper can be shown as the following three main theorems:

Theorem 1. Let Ω be a smooth, bounded and strictly convex domain of rotational symmetry with respect to an axis in $\mathbb{R}^n (n \geq 3)$. Suppose that f is a real analytic, nondecreasing function in \mathbb{R} and that u is a positive solution of equation (1.1). Then u has one unique nondegenerate critical point in Ω . **Theorem 2.** Let Ω be a symmetric concentric spherical annulus domain with external boundary S_E^{n-1} and internal boundary S_I^{n-1} in $\mathbb{R}^n (n \ge 3)$, where the spherical surfaces S_E^{n-1} and S_I^{n-1} centered at the origin. Let u be a solution of the constant mean curvature equation (1.1) for the case H = 0. Then the critical set K of u exists exactly one closed surface S, and S is a spherical surface centered at the origin.

Theorem 3. Let Ω be a rotationally symmetric eccentric spherical annulus domain with respect to an axis in $\mathbb{R}^n (n \geq 3)$, which has external boundary S_E^{n-1} and internal boundary S_I^{n-1} . Let u be a solution of the constant mean curvature equation (1.1) for the case H = 0. Then the critical set K of u does not exist a rotationally symmetric closed surface S with respect to an axis. In fact, K is made up of finitely many isolated critical points (p_1, p_2, \dots, p_l) on an axis and finitely many rotationally symmetric critical Jordan curves (C_1, C_2, \dots, C_k) with respect to an axis.

The rest of this paper is written as follows. In Section 2, we describe the nodal set N_{θ} and the critical set M_{θ} of u_{θ} , prove that N_{θ} cannot enclose any subdomain of Ω and $M_{\theta} = \emptyset$, i.e., the solution u of equation (1.1) is a Morse function. In Section 3, we give some descriptions about the geometric distribution of critical points in planar domain Ω , where Ω is a strictly convex domain and annulus domain respectively. In Section 4, our difficulty is to prove the rationality of projection. Firstly, we give some known results about symmetric solution of mean curvature equation in strictly convex domain Ω of $\mathbb{R}^n (n \geq 3)$ and the detailed proof of Theorem 4.2. Furthermore, we study the geometric distribution about the critical set K of solutions u for the constant mean curvature equation (1.1) for the case H = 0 in a concentric (respectively an eccentric) spherical annulus domain Ω of $\mathbb{R}^n (n \geq 3)$, and deduce that K exists (respectively does not exist) a rotationally symmetric critical closed surface S respectively. In fact, in an eccentric spherical annulus domain Ω , K is made up of finitely many isolated critical points (p_1, p_2, \dots, p_l) on an axis and finitely many rotationally symmetric critical Jordan curves (C_1, C_2, \dots, C_k) with respect to an axis.

2 The nodal set N_{θ} and critical set M_{θ} of u_{θ}

In order to conveniently describe the critical set $K = \{x \in \Omega | \nabla u(x) = 0\}$, we need introduce some notations and auxiliary terms. Now, for any direction $\theta = (\theta_1, \theta_2, \dots, \theta_n) \in S^{n-1}$ and any function u, we define the nodal set of directional derivative $N_{\theta} = \{x \in \Omega | u_{\theta} = \nabla u(x) \cdot \theta = 0\}$. We know that $K = N_{\theta} \cap N_{\alpha}$, if θ and α are two noncollinear directions of S^{n-1} , and we consider the following critical set of directional derivative u_{θ}

$$M_{\theta} = \{ x \in N_{\theta} | \nabla u_{\theta}(x) = D^2 u(x) \cdot \theta = 0 \} \subset N_{\theta},$$

$$(2.1)$$

where $D^2u(x)$ denotes the Hessian matrix of u at x.

Near the regular points of u_{θ} , N_{θ} can be locally parametrized as a solution of the following Hamiltonian system associated to u_{θ}

$$\dot{x}(t) = B\nabla u_{\theta}(x), \tag{2.2}$$

where B is the Poisson matrix.

In particular when n = 2, then

$$B = \left(\begin{array}{cc} 0 & 1\\ -1 & 0 \end{array}\right),$$

we assume $x(t) = x(t; \theta, p)$ be the solution of equation (2.2) satisfying x(0) = p. Since f is a real analytic function, we know that u is also analytic in Ω , so the solution of equation (2.2) is analytic too.

Next, we will give a key idea for studying the critical set of solution u for mean curvature equation (1.1). Assume u is a positive solution of equation (1.1), for any $\theta \in S^{n-1}$, we turn quasilinear elliptic

equation associated to u into a linear elliptic equation associated to $v = u_{\theta}$. Firstly, we differentiate the equation (1.1), then take inner product with θ , hence we can get the following equation

$$L_u v + h_1(x) \frac{\partial v}{\partial x_1} + h_2(x) \frac{\partial v}{\partial x_2} + \dots + h_n(x) \frac{\partial v}{\partial x_n} = f'(u)v,$$
(2.3)

where

$$L_u v = \sum_{i,j=1}^n a_{ij} (\nabla u) \frac{\partial^2 v}{\partial x_i \partial x_j}, \quad n \ge 2$$

and

$$h_k(x) = \sum_{i,j=1}^n u_{x_i x_j} \frac{\partial a_{ij}}{\partial u_{x_k}}, \quad 1 \le k \le n.$$

The following we will give the crucial lemma of the proof of Theorem 3.1 for dimension n = 2.

Lemma 2.1. Let Ω be a strictly convex planar domain. Suppose that f is a real analytic, nondecreasing function in \mathbb{R} and that u is a positive solution of equation (1.1). Then for any $\theta \in S^1$, N_{θ} cannot enclose any subdomain of Ω , i.e., N_{θ} without self-intersection.

Proof. By contradiction. Assume N_{θ} enclose some subdomain of Ω for some θ , let $C \in N_{\theta}$ be a Jordan curve and Ω_C be the intersection of the interior of C with Ω . Since f is an nondecreasing function and v satisfies the zero boundary condition. By the maximum principle, the only solution of equation (2.3) is $v \equiv 0$ in Ω_C . On the other hand, if C is the only boundary of Ω_C , and u_{θ} is analytic, then we have $u_{\theta} = 0$ in Ω , it means that u is a constant in the θ direction. Since u = 0 on $\partial\Omega$, we get u = 0 in $\overline{\Omega}$, which contradicts with the fact u > 0 in Ω . Therefore C cannot be the only boundary of Ω_C , and Ω_C is not simply connected. It is contradictory with the convexity of domain Ω , hence N_{θ} cannot enclose any subdomain of Ω .

Lemma 2.2. (see[10, Theorem 2.5]) If v is a nonzero solution of equation (2.3) for n = 2. Then the critical points of v on its nodal set are isolated and the nodal set N_{θ} is a regular analytic curve at regular points. Moreover, at any critical point, the nodal set is locally an equiangular system of at least four rays splitting Ω into a finite number of connected subregions.

Remark 2.3. According to Lemma 2.1 and Lemma 2.2, we easily know that $M_{\theta} = \emptyset$ and N_{θ} is homeomorphic to the interval [0,1], since $M_{\theta} = \emptyset$, we get $\nabla u_{\theta}(x) = D^2 u(x) \cdot \theta \neq 0$ for any θ , so $rank(D^2 u(x)) = 2$. Furthermore, owing to $K \subset N_{\theta}$ for any θ , we deduce that the solution u of equation (1.1) is a Morse function. The descriptions about the Morse and semi-Morse function have been already studied(see [5]).

3 The critical set for planar domain

In this section, we investigate the geometric distribution of critical points in planar domain Ω , where Ω is a smooth, bounded, strictly convex domain and nonconvex domain respectively.

Theorem 3.1. Let Ω be a smooth, bounded and strictly convex domain in \mathbb{R}^2 , whose boundary has positive curvature. Suppose that f is a real analytic, nondecreasing function in \mathbb{R} and that u is a positive solution of equation (1.1). Then u has one unique nondegenerate critical point in Ω .

Proof. We divide the proof into two steps.

Step 1, By Lemma 2.1 and Remark 2.3, since $M_{\theta} = \emptyset$ for any $\theta \in S^1$, we deduce that the solution u of equation (1.1) is a Morse function, so all critical points of u are nondegenerate.

Step 2, we will prove the uniqueness of critical points. Indeed, if $x \in \overline{\Omega} \setminus K$, we note

$$\nabla u(x) = |\nabla u(x)|(\cos \lambda(x), \sin \lambda(x)), \tag{3.1}$$

which $\lambda(x) \in R$ and $\cos \lambda(x) = \frac{u_{x_1}}{|\nabla u|}$, $\sin \lambda(x) = \frac{u_{x_2}}{|\nabla u|}$. This expression defines a smooth function λ locally in x, for any $x \in \overline{\Omega} \setminus K$, we have $x \in N_{\theta}$ if and only if $\theta \perp \nabla u(x)$, since $\nabla u \cdot (\cos(\lambda(x) \pm \pi/2), \sin(\lambda(x) \pm \pi/2)) = 0$, hence we deduce

$$x \in N_{\lambda(x)\pm\pi/2}.$$

Next we need compute, locally, an expression for $\nabla \lambda$. By formula (3.1), since $\sin \lambda(x) = \frac{u_{x_2}}{|\nabla u|}$, then we have

$$\begin{cases} \lambda_{x_1} \cos \lambda(x) = \frac{u_{x_1 x_2} u_{x_1}^2 - u_{x_1 x_1} u_{x_1} u_{x_2}}{|\nabla u|^3}, \\ \lambda_{x_2} \cos \lambda(x) = \frac{u_{x_2 x_2} u_{x_1}^2 - u_{x_1 x_2} u_{x_1} u_{x_2}}{|\nabla u|^3}, \end{cases}$$

in case that $\cos \lambda(x) \neq 0$, we deduce

$$\nabla \lambda = \frac{1}{|\nabla u|^2} (u_{x_1 x_2} u_{x_1} - u_{x_1 x_1} u_{x_2}, u_{x_2 x_2} u_{x_1} - u_{x_1 x_2} u_{x_2})$$

= $\frac{1}{|\nabla u|^2} D^2 u \cdot (-u_{x_2}, u_{x_1}).$

Even though λ be defined only locally, the above expression allows us to define the vector field

$$X = \frac{1}{|\nabla u|^2} D^2 u \cdot (-u_{x_2}, u_{x_1}) \quad \text{in} \quad \overline{\Omega} \setminus K,$$
(3.2)

which accords with $X(x) = \nabla \lambda(x)$.

On one hand, we can know that $X(x) \neq 0$ for any $x \in \overline{\Omega} \setminus K$. Indeed, since $rank(D^2u(x)) = 2$, we get $X = \frac{1}{|\nabla u|^2} D^2 u \cdot (-u_{x_2}, u_{x_1}) \neq 0$.

On the other hand, since $rank(D^2u(x)) = 2$, at all points in some neighborhood of K, for some constant C > 0, we obtain

$$|X| = \frac{1}{|\nabla u|} |D^2 u \cdot (-\sin \lambda(x), \cos \lambda(x)) \ge \frac{C}{|\nabla u|}$$

in a neighborhood of K. Since $X(x) \neq 0$ in $x \in \overline{\Omega} \setminus K$, then we deduce

$$|X| \ge \frac{C}{|\nabla u|} \quad \text{in} \quad x \in \overline{\Omega} \backslash K.$$
(3.3)

By Hopf boundary lemma, we get $\langle X, t \rangle = |\nabla u|^{-1} u_{tt} = \kappa$, where $\langle \cdot, \cdot \rangle$ denotes interior product, κ is the curvature of $\partial \Omega$ and t is the positive oriented tangent vector to $\partial \Omega$. Hence we have

$$\langle X,t\rangle > 0$$
 on $\partial\Omega$.

Next we revise X in a neighborhood of Ω to agree with t on $\partial\Omega$. Further there exists a smooth vector field Y on $\overline{\Omega} \setminus K$ such that

$$Y = \begin{cases} X & \text{in } \Omega \setminus K, \\ t & \text{on } \partial \Omega, \end{cases}$$
(3.4)

so $\langle Y, X \rangle > 0$ in $\overline{\Omega} \setminus K$.

Then we define another vector field Z associated to Y, which is smooth in $x \in \overline{\Omega} \setminus K$, and tangent to $\partial \Omega$.

$$Z = \begin{cases} \frac{Y}{\langle Y, X \rangle} & \text{in } \overline{\Omega} \setminus K, \\ 0 & \text{in } K, \end{cases}$$
(3.5)

we claim that field vector Z can be extended to be Lipschitz in $\overline{\Omega}$, that is

$$|Z(x_2) - Z(x_1)| \le C|x_2 - x_1| \quad \forall \ x_1, x_2 \in \overline{\Omega}$$
(3.6)

for some constant C > 0.

Indeed, since $Z = \frac{X}{|X|^2}$ in $\overline{\Omega} \setminus K$, by (3.3) we have

$$|Z| \le C |\nabla u| \quad \text{in} \quad \overline{\Omega} \tag{3.7}$$

for another positive constant C > 0, hence Z is continuous in Ω .

Firstly, if either x_1 or x_2 belong to K, without loss of generality, let $x_1 \in K$, then

$$|Z(x_2) - Z(x_1)| \le |Z(x_2)| + |Z(x_1)| = |Z(x_2)| \le C|\nabla u(x_2)| = C|\nabla u(x_2) - \nabla u(x_1)| \le C|x_2 - x_1|.$$
(3.8)

Secondly, if a segment l joining x_1 and x_2 intersects with K, note that $l \subset \overline{\Omega}$, since we select $\overline{\Omega}$ to be convex. According to (3.8), for any $p \in K$, we have

$$|Z(x_2) - Z(x_1)| \le |Z(x_2) - Z(p)| + |Z(x_1) - Z(p)|$$

= |Z(x_2)| + |Z(x_1)|
\$\le C|x_2 - x_1|.

Finally, suppose that this segment l is included in $\overline{\Omega} \setminus K$. Hence we can differentiate Z along l, where D denotes the full differential, by (3.3), we have

$$|DZ| = |D(\frac{X}{|X|^2})| \leq C \frac{|DX|}{|X|^2} \leq C |\nabla u|^2 |DX| \quad \text{in} \quad \overline{\Omega} \backslash K.$$

Note that differentiating $X = \frac{1}{|\nabla u|^2} D^2 u \cdot (-u_{x_2}, u_{x_1})$ in $\overline{\Omega} \setminus K$, we get $|DX| \leq C |\nabla u|^{-2}$. So we deduce that $|DZ| \leq C$ along l, and complete the proof of (3.6).

Since each Lipschitz vector field locally can generate a one-parameter transformation group (i.e., flow). Now, we assume that there is an open convex neighborhood E of K, provides $K \subset E \subset \overline{E} \subset \Omega$. Next, we will consider the one-parameter transformation group φ_t at time t associated to the Lipschitz vector field Z, which satisfies

$$\begin{cases} \varphi_0(p) = p & \forall \ p \in E, \\ \varphi_s \circ \varphi_t = \varphi_{s+t} & \forall \ s, t \in \mathbb{R}, \end{cases}$$
(3.9)

and

$$Z(p) = \frac{d\varphi_t(p)}{dt} \mid_{t=0} \quad \forall \ p \in E.$$
(3.10)

Since Z is parallel to $\partial\Omega$, hence we know that φ_t is a continuous flow that keep $\overline{\Omega}$ invariant. Moreover, the flow φ_t keep any critical point of u fixed. Then, we can easily to deduce that

$$\varphi_t(N_\theta) \subset N_{\theta+t}$$

for any nodal set N_{θ} (i.e., path associated with the flow φ_t) and any time t. Indeed, by reversing time, we know that φ_t is an homeomorphism from N_{θ} onto $N_{\theta+t}$, i.e., $\varphi_t(N_{\theta}) = N_{\theta+t}$. Then we choose the time $t = \pi$, we get

$$\varphi_{\pi}(N_0) = N_{0+\pi} = N_0, \tag{3.11}$$

where φ_{π} is a homeomorphism of N_0 that interchanges the two end-points of N_0 . According to Remark 2.3, since N_0 is homeomorphic to the interval [0, 1], so φ_{π} keep that N_0 has one unique fixed point. Moreover, because the flow φ_{π} keep any critical point of u fixed, thus the solution u of equation (1.1) has exactly one critical point.

Remark 3.2. The convexity of all the nodal set of any solution u in Theorem 3.1 is an open problem, even for semilinear case in dimension 2. Note that the strict convexity of nodal set is a stronger property than the uniqueness of critical points of the solution u. The related research results can be found in [17].

Next we study the geometric structure about critical set K of solutions u for the constant mean curvature equation in planar nonconvex domain Ω , where Ω is a concentric and an eccentric circle annulus domain respectively.

Lemma 3.3. Let Ω be a symmetric planar concentric circle annulus domain with internal boundary γ_I and external boundary γ_E , where the circles γ_I and γ_E centered at the origin. Let u be a solution of the constant mean curvature equation (1.1). Then u has exactly one critical Jordan curve C in Ω , and C is a circle centered at the origin.

Proof. Due to the results of Theorem 11 in [3], we know that the critical set K of solution u is either finitely many isolated critical points, or is made up of exactly one critical Jordan curve, that is, the critical points and critical Jordan curve can't exist at the same time. And according to the results of [4], the constant mean curvature equation (1.1) has a unique radial symmetric solution u in concentric circle annulus domain Ω , so we deduce that the critical set K of solution u reduces to exactly one critical Jordan curve C, and C is a circle centered at the origin.

Remark 3.4. For the case of dimension n = 2, if the domain Ω is a symmetric planar eccentric annulus with respect to one axis, with internal boundary γ_I and external boundary γ_E , moreover, γ_I and γ_E are circles, then the constant mean curvature equation (1.1) exists only a finite number of critical points, the result from [3]. At the same time, if critical set K exists a Jordan curve C in an annulus domain Ω , then the geometry structure of N_{θ} as follows:

(1) For any $\theta \in S^1$, N_{θ} contains the curve C.

(2) There exists exactly two corresponding branching points of N_{θ} in critical Jordan curve C, denotes by points p and p^* , and θ is tangent to C at this two points.

(3) The nodal set N_{θ} exists exactly four branches departing from p (respectively p^*), where two branches of them are included in C, and the other two branches end respectively at the internal boundary γ_I and external boundary γ_E .

(4) The points on external boundary γ_E (respectively γ_I), the branches starting at q and q^{*} end, are corresponding points, and θ is tangent to $\partial\Omega$ at this two points.

(5) N_{θ} contains no any other points except for the above (1) ~ (4).

For a given $\theta \in S^1$, next we will give the geometric structure of N_{θ} .

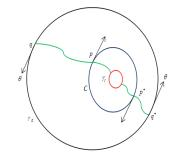


Figure 1 The geometric distribution of N_{θ} .

4 The critical set for higher dimension spaces

This section is aimed to deduce that the geometric structure of critical set K for mean curvature equation (1.1) in higher dimension spaces. Next we will give some results about radial symmetric solution of mean curvature equation (1.1) in strictly convex domains, as follows:

Lemma 4.1. (see[22, Theorem 8.2.2]) Let Ω be an open ball in $\mathbb{R}^n, n \geq 3$. Assume $u \in C^1(\overline{\Omega})$ is a distribution solution of the problem (1.1), while the function f(u) is locally Lipschitz continuous in \mathbb{R}^+_0 . Then every solution $u \in C^1(\overline{\Omega})$ is radially symmetric and satisfies $u_r < 0$.

According to the above results about symmetric solution of problem (1.1), next we investigate the geometric distribution of critical set for higher dimension spaces. Our difficulty is to prove the rationality of projection of higher dimensional space onto two dimension plane.

Theorem 4.2. Let Ω be a smooth, bounded and strictly convex domain of rotational symmetry with respect to an axis in $\mathbb{R}^n (n \geq 3)$. Suppose that f is a real analytic, nondecreasing function in \mathbb{R} and that u is a positive solution of equation (1.1). Then u has one unique nondegenerate critical point in Ω .

Proof. Without loss generality, let Ω be a domain of revolution formed by taking a strictly convex planar domain in the x_1, x_n plane with respect to the x_n axis. In the sequel, $x = (x', x_n), x' = (x_1, \dots, x_{n-1})$ and $r = \sqrt{x_1^2 + \dots + x_{n-1}^2}$.

Due to the results of Pucci and Serrin [22, 25], we deduce that the solution u satisfies

$$u(x', x_n) = u(|x'|, x_n) \triangleq v(r, x_n)$$

$$(4.1)$$

and

$$\frac{\partial v}{\partial r}(r, x_n) < 0 \quad \text{for} \quad r \neq 0. \tag{4.2}$$

From (4.2), we can know that the critical points of u lie on x_n axis. Next, according to (4.1) we have that

$$u_{x_n}(x', x_n) = v_{x_n}(r, x_n).$$
(4.3)

Moreover, we can deduce that u_{x_n} satisfies the following equation

$$(Lu)_{x_n} = \sum_{i,j=1}^n a_{ij}(\nabla u) \frac{\partial^2 u_{x_n}}{\partial x_i \partial x_j} + \sum_{i,j=1}^n \frac{\partial a_{ij}(\nabla u)}{\partial x_n} \frac{\partial^2 u}{\partial x_i \partial x_j} = f'(u)u_{x_n}, \quad n \ge 2,$$

That is

$$\mathcal{L}u_{x_n} = \sum_{i,j=1}^n a_{ij} (\nabla u) \frac{\partial^2 u_{x_n}}{\partial x_i \partial x_j} + \sum_{i,j=1}^n \frac{\partial^2 u}{\partial x_i \partial x_j} \frac{\partial a_{ij} (\nabla u)}{\partial x_n} - f'(u) u_{x_n} = 0,$$
(4.4)

where $a_{ij} = \frac{1}{\sqrt{1+|\nabla u|^2}} (\delta_{ij} - \frac{u_{x_i}u_{x_j}}{1+|\nabla u|^2})$ and $\frac{\partial a_{ij}(\nabla u)}{\partial x_n}$ as the first derivative of u_{x_n} .

By (1.1), the strict convexity of Ω and the Hopf boundary point lemma, we can know that u_{x_n} vanishes precisely on the n-2 dimensional sphere given by

$$S = \{x_n = a\} \cap \partial\Omega,$$

for some $a \in \mathbb{R}$. For convenience, we define the nodal set

$$\mathcal{N} = \{ x \in \Omega | u_{x_n}(x) = 0 \}.$$

It is clear that all critical points of solution u are contained in \mathcal{N} . Also from (4.3), \mathcal{N} is rotationally invariant about the x_n axis.

So we turn the mean curvature equation (1.1) for dimension n

$$Lu = div(\frac{\nabla u}{\sqrt{1+|\nabla u|^2}}) = f(u) \tag{4.5}$$

into the following similar mean curvature equation for dimension 2

$$Lv = div(\frac{\nabla v}{\sqrt{1 + |\nabla v|^2}}) + \frac{1}{\sqrt{1 + |\nabla v|^2}} \frac{n-2}{r} v_r = f(v),$$

that is

$$Lv = \sum_{i,j=1}^{2} a_{ij}(\nabla v)v_{ij} + \frac{1}{\sqrt{1+|\nabla v|^2}} \frac{n-2}{r}v_r = f(v),$$
(4.6)

where $\nabla v = \left(\frac{\partial v}{\partial r}, \frac{\partial v}{\partial x_n}\right), a_{ij} = \frac{1}{\sqrt{1+|\nabla v|^2}} \left(\delta_{ij} - \frac{v_i v_j}{1+|\nabla v|^2}\right) \text{ and } v_1 = \frac{\partial v}{\partial r}, v_2 = \frac{\partial v}{\partial x_n}.$

Next, the proof is essentially same as the proof of Theorem 2 in [6]. Their work is based on the results of Gidas, Ni and Nirenberg [14], the ideas of Payne [21] and Sperb [28]. To prove that, on one hand, whenever critical set has exactly one point, since all critical points of u are contained in $\mathcal{N} \cap \{x_2 = \cdots = x_{n-1} = 0\}$

and lie on the x_n axis. The nodal set $\mathbb{N} = \{x \in \Omega | u_{x_n}(x) = 0\}$ is rotationally invariant about the x_n axis, formed by a set N_2 contained in the x_1, x_n 2-dimensional plane rotation about the x_n axis, by (4.6), where N_2 can be seen as the projection of \mathbb{N} in the x_1, x_n 2-dimensional plane and \mathbb{N} cannot enclose any subdomain of Ω (By Lemma 2.1, N_2 cannot enclose any planar subdomain of $\Omega \cap \{x_2 = \cdots = x_{n-1} = 0\}$, where N_2 looks like the nodal set of some homogeneous polynomial in x_1, x_n .). Because N_2 is symmetric with respect to the x_n axis and intersects the x_n axis at exactly one point, hence we prove the uniqueness of critical points.

On the other hand, how to show that critical point p is nondegenerate, we restatement that u is rotationally symmetric with respect to x_n axis and critical point p lies on this axis. From (4.1) and (4.2), we have that $\{u_{x_k} = 0\} = \{x_k = 0\} \cap \Omega$ for all $1 \leq k \leq n-1$. Hence $u_{x_ix_j}(p) = 0$ for any index $1 \leq i < j \leq n$, that is, $D^2u(p)$ is diagonal. By (4.2), we can know that $u_{x_k} < 0$ in domain $\mathcal{D}_k = \{x_k > 0\} \cap \Omega$ for $1 \leq k \leq n-1$. What's more, in domain \mathcal{D}_k , u_{x_k} satisfies

$$\mathcal{L}u_{x_k} = \sum_{i,j=1}^n a_{ij} (\nabla u) \frac{\partial^2 u_{x_k}}{\partial x_i \partial x_j} + \sum_{i,j=1}^n \frac{\partial^2 u}{\partial x_i \partial x_j} \frac{\partial a_{ij} (\nabla u)}{\partial x_k} - f'(u) u_{x_k} = 0,$$
(4.7)

where $\frac{\partial a_{ij}(\nabla u)}{\partial x_k}$ as the first derivative of u_{x_k} . According to the Hopf boundary point lemma, we deduce that $u_{x_k x_k}(p) < 0$ for all $1 \le k \le n-1$, where critical point $p \in \partial \mathcal{D}_k$.

Finally, we recall that the function u_{x_n} satisfies (4.4). By the definition of \mathbb{N} , $u_{x_n} < 0$ to one side of \mathbb{N} . Then applying the Hopf boundary point lemma to u_{x_n} at $p \in \mathbb{N}$, we have that $u_{x_nx_n}(p) < 0$. So we prove that the Hessian matrix $D^2u(x)$ of u is diagonal and negative definite at critical point p, hence p is a unique nondegenerate critical point.

Next we will study the geometric structure about critical set K of solutions u for the constant mean curvature equation (i.e. f(u) = H, H = constant) in a symmetric concentric spherical annulus domain with external boundary S_E^{n-1} and internal boundary S_I^{n-1} of $\mathbb{R}^n (n \ge 3)$, where the spherical surfaces S_E^{n-1} and S_I^{n-1} centered at the origin. It is known that for H small enough, there exists a unique symmetric solution u for the constant mean curvature equation (1.1), where u satisfies that $\frac{\partial u}{\partial r} > 0$ for the case H = 0 (see [4]).

Theorem 4.3. Let Ω be a symmetric concentric spherical annulus domain with external boundary S_E^{n-1} and internal boundary S_I^{n-1} in $\mathbb{R}^n (n \ge 3)$, where the spherical surfaces S_E^{n-1} and S_I^{n-1} centered at the origin. Let u be a solution of the constant mean curvature equation (1.1) for the case H = 0. Then the critical set K of u exists exactly one closed surface S, and S is a spherical surface centered at the origin.

Proof. Without loss of generality, we assume that the domain Ω is a domain of revolution formed by taking a symmetric planar concentric circle annulus domain Ω' in the x_1, x_n plane about x_n axis, where the domain Ω' centered at the origin.

By the results of Bergner [4], so we deduce that the solution u satisfies

$$u(x', x_n) = u(|x'|, x_n) \triangleq v(x_n, r)$$

$$(4.8)$$

and

$$\frac{\partial v}{\partial r}(x_n, r) > 0, \tag{4.9}$$

where $x' = (x_1, \dots, x_{n-1})$ and $r = \sqrt{x_1^2 + \dots + x_{n-1}^2}$.

So we turn the constant mean curvature equation (1.1) for dimension n

$$Lu = div\left(\frac{\nabla u}{\sqrt{1 + |\nabla u|^2}}\right) = 0 \tag{4.10}$$

into the following similar mean curvature equation for dimension 2

$$Lv = div(\frac{\nabla v}{\sqrt{1 + |\nabla v|^2}}) + \frac{1}{\sqrt{1 + |\nabla v|^2}} \frac{n-2}{r} v_r = 0.$$

that is

$$Lv = \sum_{i,j=1}^{2} a_{ij}(\nabla v)v_{ij} + \frac{1}{\sqrt{1+|\nabla v|^2}} \frac{n-2}{r}v_r = 0,$$
(4.11)

where $\nabla v = (\frac{\partial v}{\partial x_n}, \frac{\partial v}{\partial r}), a_{ij} = \frac{1}{\sqrt{1+|\nabla v|^2}} (\delta_{ij} - \frac{v_i v_j}{1+|\nabla v|^2})$ and $v_1 = \frac{\partial v}{\partial x_n}, v_2 = \frac{\partial v}{\partial r}$. For any $\theta = (\theta_1, \theta_2) = (\cos \alpha, \sin \alpha) \in S^1$, where $\alpha \in [0, \pi)$. We turn quasilinear elliptic equation

For any $\theta = (\theta_1, \theta_2) = (\cos \alpha, \sin \alpha) \in S^1$, where $\alpha \in [0, \pi)$. We turn quasilinear elliptic equation associated to v into a linear elliptic equation associated to $w = v_{\theta} = \nabla v \cdot \theta$. Firstly, we differentiate the equation (4.11), then take inner product with θ . In order to conveniently, we denote $y = (y_1, y_2) = (x_n, r)$, hence we can get the following equation

$$L_{v}w + h_{1}(y)\frac{\partial w}{\partial y_{1}} + h_{2}(y)\frac{\partial w}{\partial y_{2}} + \frac{1}{(1+|\nabla v|^{2})^{\frac{3}{2}}}\frac{n-2}{r}[(1+v_{y_{1}}^{2})\frac{\partial w}{\partial y_{2}} - v_{y_{1}}v_{y_{2}}\frac{\partial w}{\partial y_{1}}] = \frac{1}{\sqrt{1+|\nabla v|^{2}}}\frac{n-2}{r^{2}}v_{r}\theta_{2}, \quad (4.12)$$

where

$$L_v w = \sum_{i,j=1}^2 a_{ij} (\nabla v) \frac{\partial^2 w}{\partial y_i \partial y_j}$$

and

$$h_k(y) = \sum_{i,j=1}^2 v_{y_i y_j} \frac{\partial a_{ij}}{\partial v_{y_k}}, \quad 1 \le k \le 2.$$

By (4.9) and (4.12), we deduce that

$$Lw = L_v w + h_1(y) \frac{\partial w}{\partial y_1} + h_2(y) \frac{\partial w}{\partial y_2} + \frac{1}{(1+|\nabla v|^2)^{\frac{3}{2}}} \frac{n-2}{r} [(1+v_{y_1}^2) \frac{\partial w}{\partial y_2} - v_{y_1} v_{y_2} \frac{\partial w}{\partial y_1}] \ge 0.$$
(4.13)

By (4.13), so we can consider the result that graphic projected onto x_1, x_n plane. Due to Lemma 3.3, we have known that the constant mean curvature equation (1.1) exists only one unique critical Jordan curve C in symmetric planar concentric circle annulus domain. In turn, we rotate the geometry distribution of critical Jordan curve C in symmetric planar concentric circle annulus domain with respect to x_n axis. Therefore we get the geometry distribution of critical set K in a symmetric concentric spherical annulus domain Ω as shown in the following Figure 2.

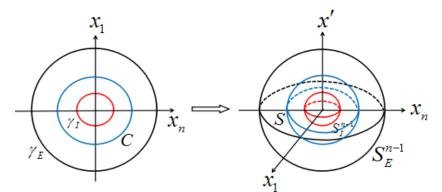


Figure 2 The geometric distribution of critical set K in a symmetric concentric spherical annulus domain.

Figure 2 shows that the critical set K of u exists exactly one closed surface S, and S is a spherical surface centered at the origin.

The rest of this section is aimed to prove that, in the case of the constant mean curvature equation in a rotationally symmetric eccentric spherical annulus domain Ω with respect to an axis, the critical set K does not exist a critical closed surface S, where S is rotationally symmetric with respect to an axis.

Theorem 4.4. Let Ω be a rotationally symmetric eccentric spherical annulus domain with respect to an axis in $\mathbb{R}^n (n \geq 3)$, which has external boundary S_E^{n-1} and internal boundary S_I^{n-1} . Let u be a solution of the constant mean curvature equation (1.1) for the case H = 0. Then the critical set K of u does not exist a closed surface S, where S is rotationally symmetric with respect to an axis.

Proof. The proof is based on the idea of Theorem 4.3, and we prove the theorem for two cases. Without loss of generality, we assume that the center of spherical surfaces S_E^{n-1} and S_I^{n-1} both on x_n axis, so we deduce that the solution u satisfies

$$u(x', x_n) = u(|x'|, x_n)$$

where $x' = (x_1, \cdots, x_{n-1}).$

Case 1, if the critical set K enclose a subdomain of Ω , denotes by closed surface S, where S is rotationally symmetric with respect to x_n axis. According to the assumptions, we can know that critical set K is the closed surface S and the center of S on x_n axis. Because the domain Ω and the solution uare rotationally symmetric with respect to x_n axis, in the same way, so we can consider the result that graphic projected onto a two-dimensional plane which pass through x_n axis, without loss of generality, denotes by x_1, x_n plane. Therefore we get the geometry distribution of critical Jordan curve C in planar nonconvex domain as shown in the following Figure 3.

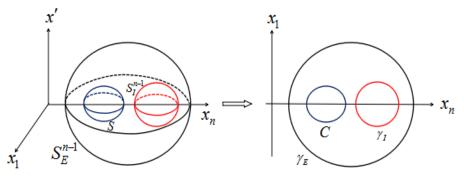


Figure 3 The geometric distribution of critical set K for case 1.

Because the interior of critical Jordan curve C is simply connected, it is contradictory with Lemma 2.1, so the critical set K cannot enclose a subdomain of Ω .

Case 2, if the critical set K enclose the internal boundary S_I^{n-1} , denotes by closed surface S, where S is rotationally symmetric with respect to x_n axis. we can consider the result that graphic projected onto x_1, x_n plane, hence we can get the following geometry distribution of critical Jordan curve C in planar nonconvex domain.

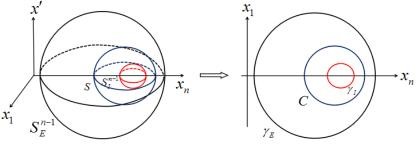


Figure 4 The geometric distribution of critical set K for case 2.

Due to Remark 3.4, we have known that constant mean curvature equation (1.1) exists only a finite number of isolated critical points in a symmetric planar eccentric circle annulus domain Ω with respect to one axis. Figure 4 shows that it is contradictory with Remark 3.4, Therefore K cannot enclose the internal boundary S_I^{n-1} .

As an incidental consequence of Theorem 4.4 we can fully describe the geometric distribution of critical set K to the constant mean curvature equation (1.1) in a rotationally symmetric eccentric spherical annulus domain Ω with respect to an axis in $\mathbb{R}^n (n \geq 3)$, as stated in the following corollary.

Corollary 4.5. We have known that the constant mean curvature equation (1.1) exists only a finite number of isolated critical points in a planar eccentric circle annulus domain Ω , where Ω is symmetric

with respect to one axis. Hence we can deduce that the geometric distribution of critical set K of the constant mean curvature equation (1.1) for the case H = 0 in a rotationally symmetric eccentric spherical annulus domain Ω with respect to an axis in $\mathbb{R}^n (n \geq 3)$, without loss of generality, denotes by x_n axis. Then critical set K is made up of finitely many isolated critical points (p_1, p_2, \dots, p_l) on x_n axis and finitely many rotationally symmetric critical Jordan curves (C_1, C_2, \dots, C_k) with respect to x_n axis, and the geometric distribution of critical set K as shown in the following Figure 5.

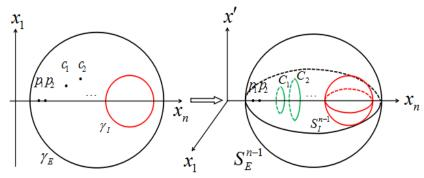


Figure 5 The geometric distribution of critical set K in an eccentric spherical annulus.

Remark 4.6. If the general quasilinear elliptic equation $Lu = \sum_{i,j=1}^{n} a_{ij}(\nabla u) \frac{\partial^2 u}{\partial x_i \partial x_j} = f(u)$ satisfies the above corresponding assumptions, conditions and exists the corresponding symmetric solution as in Theorem 4.2, Theorem 4.3 and Theorem 4.4, then the general quasilinear elliptic equation has the same results about the geometric distribution of critical set K as in Theorem 4.2, Theorem 4.3 and Theorem 4.4.

Acknowledgement. The first author is very grateful to his advisor Professor Xiaoping Yang for his expert guidances and useful conversations.

References

- G. Alessandrini, R. Magnanini, The index of isolated critical points and solutions of elliptic equations in the plane. Ann. Scuola Norm. Sup. Pisa Cl. Sci. 19(4) (1992) 567-589.
- [2] J. Arango, Uniqueness of critical points for semi-linear elliptic problems in convex domains. Electron. J. Differential Equations, 2005 (2005) 1-5.
- [3] J. Arango, A. Gómez, Critical points of solutions to quasilinear elliptic problems. Nonlinear Anal. 75 (2012) 4375-4381.
- [4] M. Bergner, On the Dirichlet problem for the prescribed mean curvature equation over general domains. Differential Geom. Appl. 27 (2009) 335-343.
- [5] R. Bott, Lectures on Morse theory, old and new. Bull. Amer. Math. Soc. (N.S.) 7 (1982) 331-358.
- [6] X. Cabré, S. Chanillo, Stable solutions of semilinear elliptic problems in convex domains. Selecta Math. (N.S.) 4 (1998) 1-10.
- [7] L. A. Caffarelli, A. Friedman, Convexity of solutions of semilinear elliptic equations. Duke Math. J. 52 (1985) 431-456.
- [8] L. A. Caffarelli, J. Sprock, Convexity properties of solutions to some classical variational problems. Comm. Partial Differential Equations 7 (1982) 1337-1379.
- [9] J. T. Chen, W. H. Huang, Convexity of capillary surfaces in the outer space. Invent. Math. 67 (1982) 253-259.
- [10] S. Cheng, Eigenfunctions and nodal sets. Comment. Math. Helv. 51 (1976) 43-55.
- [11] H. Y. Deng, H. R. Liu, Critical points of solutions to a quasilinear elliptic equation with nonhomogeneous Dirichlet boundary conditions. preprint.
- [12] H. Y. Deng, H. R. Liu, L. Tian, Uniqueness of critical points of solutions to the mean curvature equation with Neumann and Robin boundary conditions. preprint.
- [13] D. Finn, Convexity of level curves for solutions to semilinear elliptic equations. Commun. Pure Appl. Anal. 7 (2008) 1335-1343.
- [14] B. Gidas, W. M. Ni, L. Nirenberg, Symmetry and related properties via the maximum principle. Commun. Math. Phys. 68 (1979) 209-243.
- [15] D. Gilbarg, N. S. Trudinger, Elliptic partial differential equations of second order. New York: Springer-Verlag, 1983.

- [16] F. Hamel, N. Nadirashvili, Y. Sire, Convexity of level sets for elliptic problems in convex domains or convex rings: two counterexamples. Amer. J. Math. 138 (2) (2016) 499-527.
- [17] B. Kawohl, Rearrangements and convexity of level sets in PDE. Lect Notes Math, 1150. Berlin: Springer-Verlag, 1985.
- [18] B. Kawohl, When are solutions to nonlinear elliptic boundary value problems convex? Comm. Partial Differential Equations 10 (1985) 1213-1225.
- [19] Y. Li, W. M. Ni, Radial symmetry of positive solutions of nonlinear elliptic equations in R^N. Comm. Partial Differential Equations 18 (1993) 1043-1054.
- [20] L. G. Makar-Limanov, The solution of the Dirichlet problem for the equation $\Delta u = -1$ in a convex region. Math. Notes Acad. Sci. USSR. 9 (1971) 52-53.
- [21] L. E. Payne, On two conjectures in the fixed membrane eigenvalue problem. Z. Angew. Math. Phys. 24 (1973) 721-729.
- [22] P. Pucci, J. Serrin, The maximum principle, in: Progress in nonlinear differential equations and their applications. vol. 73, Bassel: Birkhäuser, 2007.
- [23] S. Sakaguchi, Uniqueness of critical point of the solution to some semilinear elliptic boundary value problem in ℝ². Trans. Amer. Math. Soc. 319 (1990) 179-190.
- [24] J. Serrin, A symmetry problem in potential theory. Arch. Ration. Mech. Anal. 43 (1971) 304-318.
- [25] J. Serrin, Positive solutions of a prescribed mean curvature problem. Calc. Var. partial differential equations (Trento, 1986), 248-255, Lecture Notes in Math. 1340, Berlin: Springer, 1988
- [26] J. Serrin, The problem of Dirichlet for quasilinear elliptic differential equations with many independent variables. Philos. Trans. Roy. Soc. London Ser. A 264 (1969) 413-496.
- [27] J. Serrin, H. F. Zou, Symmetry of ground states of quasilinear elliptic equations. Arch. Ration. Mech. Anal. 148 (1999) 265-290.
- [28] R. P. Sperb, Extension of two theorems of Payne to some nonlinear Dirichlet problems. Z. Angew. Math. Phys. 26 (1975) 721-726.