

Entanglement Distribution in Star Network Based on Spin Chain in Diamond

Yuan-Ming Zhu¹ and Lei Ma¹

¹College of Physics and Materials Science, East China Normal University, Shanghai 200241, China

*

(Dated: April 15, 2021)

Since star network of spins was proposed, generating entanglement directly through spin interactions between distant parties became much possible. We propose an architecture which involves coupled spin chains based on nitrogen-vacancy centers and nitrogen defect spins to expand star network, the numerical analysis shows that the length of spin chains M and spin noise can determine the maximally achievable entanglement E_m . The entanglement capability of this configuration under effect of disorder and spin loss is also studied. Moreover, it is shown that with this kind of architecture, star network of spins is feasible in measurement of magnetic-field gradient.

INTRODUCTION.

Quantum state transfer and entanglement distribution are necessary in a solid quantum information processing system[1–3]. However, most short distance interaction strength decays rapidly on account of physical separation. Thus it is significant to have appropriate physical system which can serve as channel for quantum communication. In star network configuration[4], one can create entangled state easily according to the number of spins. What restricts the application of this configuration is that the entangled particles will be created very close to each other, usually at the nanoscale. If interactions between qubits can be made long range, then this structure could be used for entanglement distributions between several distant parties.

The nitrogen-vacancy (NV^-) centers in diamond are excellent quantum processor in solids[5, 6]. The spin qubits of NV^- center can be optically initialized and read out[7] and has a long spin-coherence time up to milliseconds even at room temperature[8, 9]. Meanwhile, many quantum gates[10, 11], algorithms[12, 13] and simulations[14] have been demonstrated on NV scheme as well. Recently, NV^- center has been used to detect AC magnetic fields[15], magnetic noises[16] and single nuclear spins[17] via dynamical decoupling. All of above features may be used for extending the star configuration of spins to practical range.

In recent years, a proposal suggested a chain which consists of implanted nitrogen impurities as a coherent quantum channel to transfer quantum states between distant nitrogen-vacancy centers at room temperature[18]. The NV^- centers interact with nitrogen defects through dipole-dipole coupling. This protocol alleviated the stringent constraints currently limiting the realization of scalable quantum processors. The later research[19] extended nearest-neighbor dipole-dipole coupling to non-nearest-neighbor coupling, proved that distribution of a finite amount of entanglement appears realistic with current systems.

In this paper, we describe and numerically simulate a feasible star configuration of spins for entanglement distribution, the practical application of this configuration in measurement

of magnetic-field gradient is also discussed. This work is inspired by scheme of star network of spins and the rise of research on NV technologies. More details are described in Sec.II & III.

PHYSICAL MODEL AND METHODS.

First we give an overview of the star network of spins[4]. The structure is depicted in Fig. 1, where 0 depicts the central spin. The spins 1-5 interact only with the central spin and not with each other. The ground state of this configuration is an interesting multiparticle entangled state, symmetric in the outer spins. The key of the entanglement between the outer spins at zero temperature to a degree is the total number of spins in the spin star. The Hamiltonian of this system is given by

$$H = \lambda(\sigma_{0x} \sum_{\text{outer}} \sigma_{ix} + \sigma_{0y} \sum_{\text{outer}} \sigma_{iy}). \quad (1)$$

where the summation over outer refers to the outer spins, λ is coupling strength between central spin and outer spins, σ_{ix} and σ_{iy} denote the σ_x and σ_y Pauli operators for the i th outer spin, σ_{0x} and σ_{0y} denote the Pauli operators for the central spin. It is convenient to use $J_x = \sum_{\text{outer}} \sigma_{ix}$, $J_y = \sum_{\text{outer}} \sigma_{iy}$ and $J_z = \sum_{\text{outer}} \sigma_{iz}$ where $J = iJ_x + jJ_y + kJ_z$ ($\hbar = 1$). Accordingly, we can therefore rewrite the Hamiltonian in Eq. (1) with the raising and lowering operators $\sigma_{\pm} = (\sigma_x \pm i\sigma_y)/2$ and $J_{\pm} = \sum_{\text{outer}} \sigma_{\pm}$ as

$$H = \lambda(\sigma_{0+}J_- + \sigma_{0-}J_+). \quad (2)$$

This Hamiltonian can be seemed as a resonant interaction between a spin 1/2 and a higher spin scheme. It is readily seen that such a scheme is similar to Jaynes-Cummings Model, especially in the form of Hamiltonian. Thus the eigenstates of this Hamiltonian yield the form

$$\frac{1}{\sqrt{2}}(|0\rangle|j, m\rangle \pm |1\rangle|j, m-1\rangle). \quad (3)$$

where the states $|0\rangle$ and $|1\rangle$ represent the $|-1/2\rangle$ and $|1/2\rangle$ spin states of central spin, and the second ket is an eigenstate

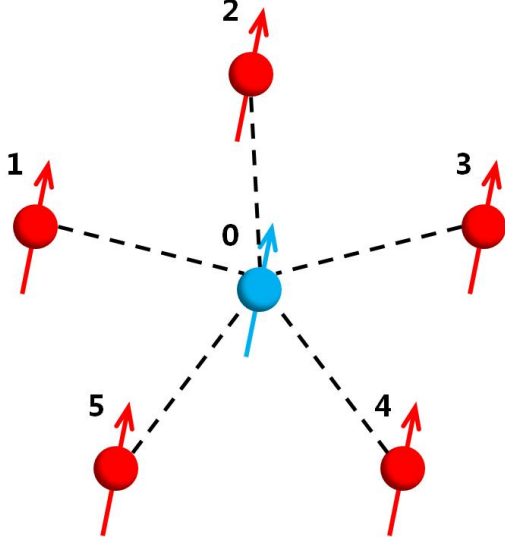


FIG. 1. (color online). Star configuration of spins, central spin is labeled 0 and spins labeled 1-5 interact with central spin.

of J^2 . Both m and $m-1$ range from $-j$ to j , therefore $-j+1 \leq m \leq j$. The energy eigenvalues for the star-spin system are given by

$$E = \pm \lambda \sqrt{(j+m)(j-m+1)}. \quad (4)$$

To focus on the ground state, we assume λ positive and the number of outer spins be N . For the case N odd, the energy eigenvalue will be lowest when $m = 1/2$, i.e., the eigenstate

$$|\psi_{\text{odd}}\rangle = \frac{1}{\sqrt{2}}(|0\rangle|N/2, 1/2\rangle - |1\rangle|N/2, -1/2\rangle). \quad (5)$$

and if N is even, the ground state is degenerate because there are two states with the lowest possible energy, when $m = 0$ or $m = 1$:

$$|\psi_{\text{even1}}\rangle = \frac{1}{\sqrt{2}}(|0\rangle|N/2, 0\rangle - |1\rangle|N/2, -1\rangle). \quad (6)$$

$$|\psi_{\text{even2}}\rangle = \frac{1}{\sqrt{2}}(|0\rangle|N/2, 1\rangle - |1\rangle|N/2, 0\rangle). \quad (7)$$

For example, for $N = 3$, we can get these familiar W_3 states

$$|3/2, 1/2\rangle = \frac{1}{\sqrt{3}}(|011\rangle + |101\rangle + |110\rangle). \quad (8)$$

$$|3/2, -1/2\rangle = \frac{1}{\sqrt{3}}(|001\rangle + |010\rangle + |100\rangle). \quad (9)$$

To conclude this brief introduction to this scheme, one can achieve a N -qubit W -states through measurement on central spin, and with measuring the outer spins, a 2-qubit maximally entangled state will be created as well.

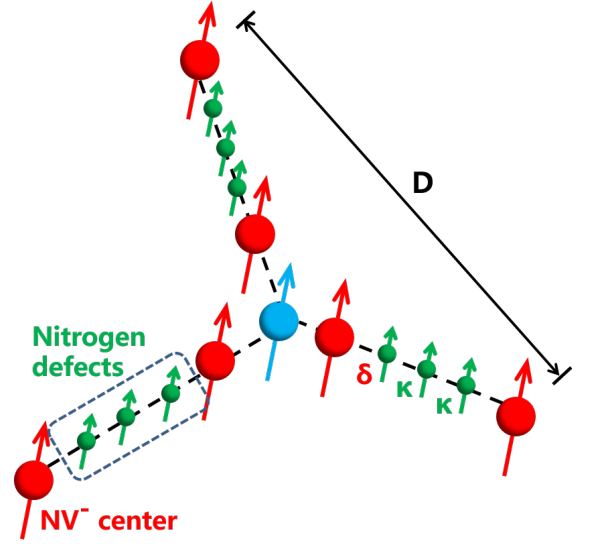


FIG. 2. (color online). Conceptual schematic of our structure. Star configuration is expanded by spin chains consisting of N nitrogen defects, all spins in chain interact with each others through nearest-neighbor and second-nearest-neighbor dipole-dipole coupling. κ and δ are the dipolar coupling strength between Nitrogen-Nitrogen and Nitrogen-NV $^-$ center, respectively. The separation between outer NV $^-$ centers is D .

With the rising interest on NV technologies, we can also utilize NV $^-$ center as individual spins. However, the dipole-dipole interaction between NV $^-$ centers is too weak (the coupling strength is about 26kHz when separation between spins is 10 nm), therefore entangled particles would be created very close to each other. In this case, NV $^-$ center qubits would lose individual addressability[20]. To assure the star configuration work, spin chain structure[1] will be useful to extend the separation between spins. Nitrogen defects consist media channel in spin chain.

From Ref.[19], we derive the following effective Hamiltonian for a chain consisting of M spins plus two register spins located at either end of the chain (Fig. 2)

$$H_{\text{eff}} = \sum_{i=1}^{M-1} \kappa \sigma_+^i \sigma_-^{i-1} + \sum_{j=0, M} \delta \sigma_+^j \sigma_-^{j-1} + \text{H.c.} \quad (10)$$

where $\sigma_{\pm}^i = \sigma_x^i \pm i\sigma_y^i$ denote Pauli operators acting on i th spin, the coupling strengths κ and δ (actually in our simulation, δ can be tuned to $\delta = 0.9\kappa$ for better performance Ref.[19]) are proportional to distance $1/r^3$. H.c. represents the Hermitian conjugate. We simulate the full spin chain dynamics by numerically integrating a Lindblad master equation using Hamiltonian in Eq. (10)

$$\dot{\rho} = -i[H_{\text{eff}}, \rho] + \sum_{i=0}^{M+1} \Gamma_i (L_i \rho L_i^\dagger - 1/2(L_i^\dagger L_i \rho + \rho L_i^\dagger L_i)). \quad (11)$$

where Γ_i and L_i denote the noise rates and Lindblad operators, respectively. Considering that phase coherence time (T_2)

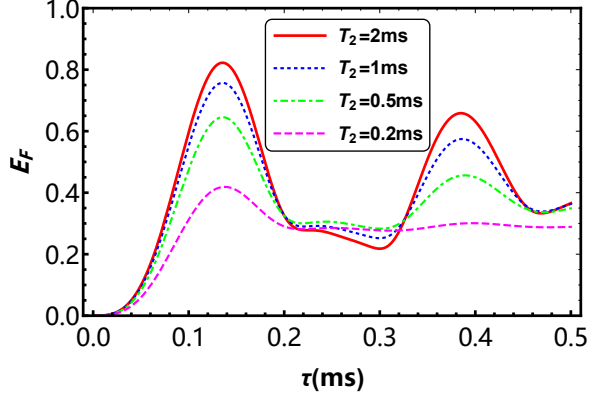


FIG. 3. (color online). Entanglement of formation E_F between two outer spins versus transfer time τ with noise rate $\Gamma = 1/T_2$, the length and initial state of both branch of spin star are $M = 3$ and $|+\rangle|000\rangle|0\rangle$, respectively. δ/κ is fixed to 0.9 for $\kappa = 26$ kHz ($r = 10$ nm).

of NV⁻ center or nitrogen defect is far less than energy relaxation time (T_1), we only discuss T_2 -like process, all noise rates are given by $\Gamma_i = 1/T_2$, and $L_i = \sigma_z^i$.

Before further discussion, there is a restriction on the total number of outer spins. Because both nearest-neighbor and second-nearest-neighbor interactions are included, and δ/κ is fixed to 0.9, the distance D between outer spins should be greater than $2r$, hence N and M yield the inequality

$$\sin\left(\frac{\pi}{2N}\right) > \frac{1}{M + \frac{20\sqrt{10}}{3}}. \quad (12)$$

Now we were supposed to test the feature of star configuration, which is, the entanglement of W -states. Unfortunately we haven't found an appropriate way to measure the entanglement of mixed W -states[21] directly, thus we have to keep measuring the outer spins to create a 2-qubit maximally entangled state. To reduce the complexity of operation, the number of outer spins is $N = 3$, i.e., this scheme can create W_3 states.

RESULTS.

Let us omit all noise created in measurement process, consider both nearest-neighbor and second-nearest-neighbor interactions. Starting with $M = 3$ as the shortest nontrivial odd chain (notice that value of M and N satisfies Eq. (12)). Fig. 3 shows that T_2 has damaging effect on the chain. However, unlike the fidelity of quantum state or quantum gate in practical, it is not necessary for entanglement of formation to reach at 0.9 or higher level, thus this property allow us to study longer chains(Fig. 4(a)). Unsurprisingly, the performance of the chain is becoming worse drastically as long as M getting larger, because more spins are exposed to the noise. We also calculate the maximally achievable entanglement E_m (Fig. 4(b)), on account of deficiency of data (the demand for

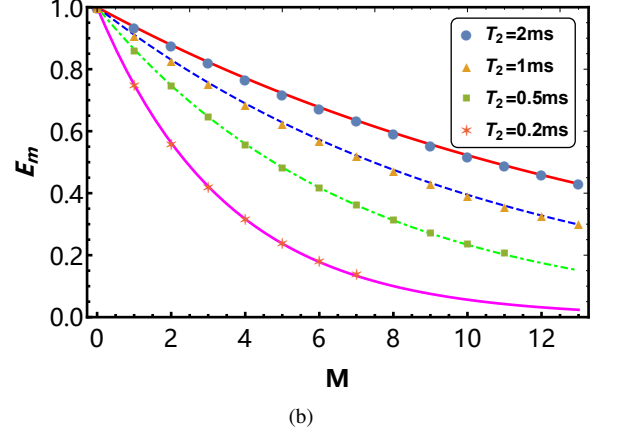
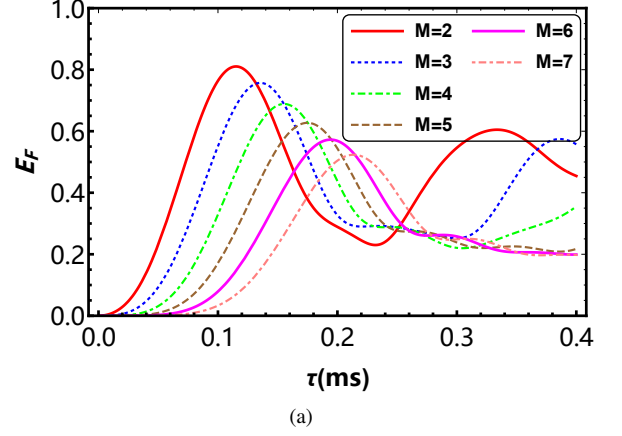


FIG. 4. (color online). (a) Entanglement of formation E_F versus transfer time τ in longer chains with $T_2 = 1$ ms. (b) Maximally achievable entanglement E_m between outer spins versus length of chain.

memory of computation is exponential), we may not derive precise expression, but still can find the E_m exhibit exponential dependence on T_2 and M :

$$E_m \propto \exp\left[-a\left(\frac{1}{T_2}\right)^b M\right]. \quad (13)$$

where parameter a, b depends on the value of δ/κ and initial state of chain. Simulation results show feasibility of distributing entanglement in outer spins.

The Effect of Coupling-Strength Disorder.

In experiment, the imperfection of implantation will cause disorder, coupling strength usually is affected by the inhomogeneous of space interval (r) in chain. We assume the spacings between neighbouring spins obey a Normal distribution around the mean value $r = 10$ nm, and choose 5% disorder on r . Our each data point consists of one hundred independent runs. Fig. 5 shows that 5% disorder on r does not have severe impact on E_m when length is not quite long ($M < 11$). But as

the chain becomes much longer, effect of disorder will cause more chaos in chain.

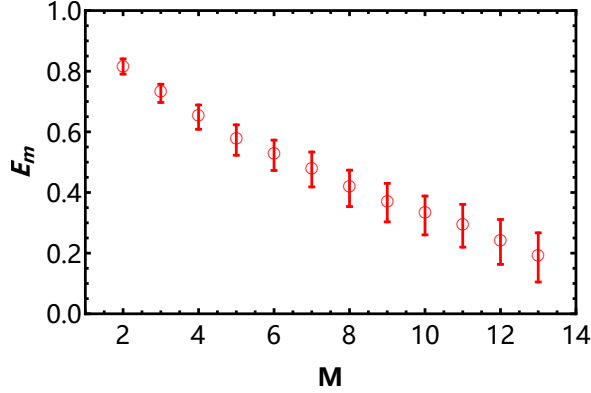


FIG. 5. (color online). Maximally achievable entanglement E_m versus length M under effect of disorder, the spacings between neighbouring spins obey a Normal distribution around the mean value $r = 10$ nm with variance $\sigma^2 = 0.25$, $T_2 = 1$ ms, each data point consists of one hundred independent runs.

The Effect of Spin Loss.

Now we study the entanglement distribution in the presence of spin loss. Assuming that only one-spin loss and two-spin loss behaviors exist, we calculate E_m at all possible place that spin loss will occur. Because we only consider nearest-neighbor and second-nearest-neighbor dipole-dipole coupling, loss of two neighboring spins (which means this protocol is hardly working) are not included in our simulation. Because of the symmetry in $M = 5$ chain (Fig. 6(a)), we only focus on spin loss occur in position I, II & III, Fig. 6(c) and Fig. 6(d) show that spin loss in different position will cause different dynamics of E_F .

In some special cases, two-spin loss can achieve even better result than one-spin loss effect. For example, the chain which lost first and last spin simultaneously will achieve the highest E_m in Fig. 6(d). Because that chain now can be considered as a $M = 3$ chain with $\delta/\kappa = 0.12$. Fig. 6(b) denotes expectation of E_m versus length M with one-spin loss and two-spin loss progress, the value of $\langle E_m \rangle$ are calculated by averaging over all possible missing spin configurations in two branches. It is clearly that there are oscillations with even and odd M in the creation of a expectation of E_m between two outer spins. Spin chain with odd number is more robust against effect of spin loss than those with even number, this result is in agreement with Ref.[18, 19].

DETECTION OF MAGNETIC-FIELD GRADIENT.

In addition to quantum information processing, spins star may be used in other area, we investigate the feasibility of

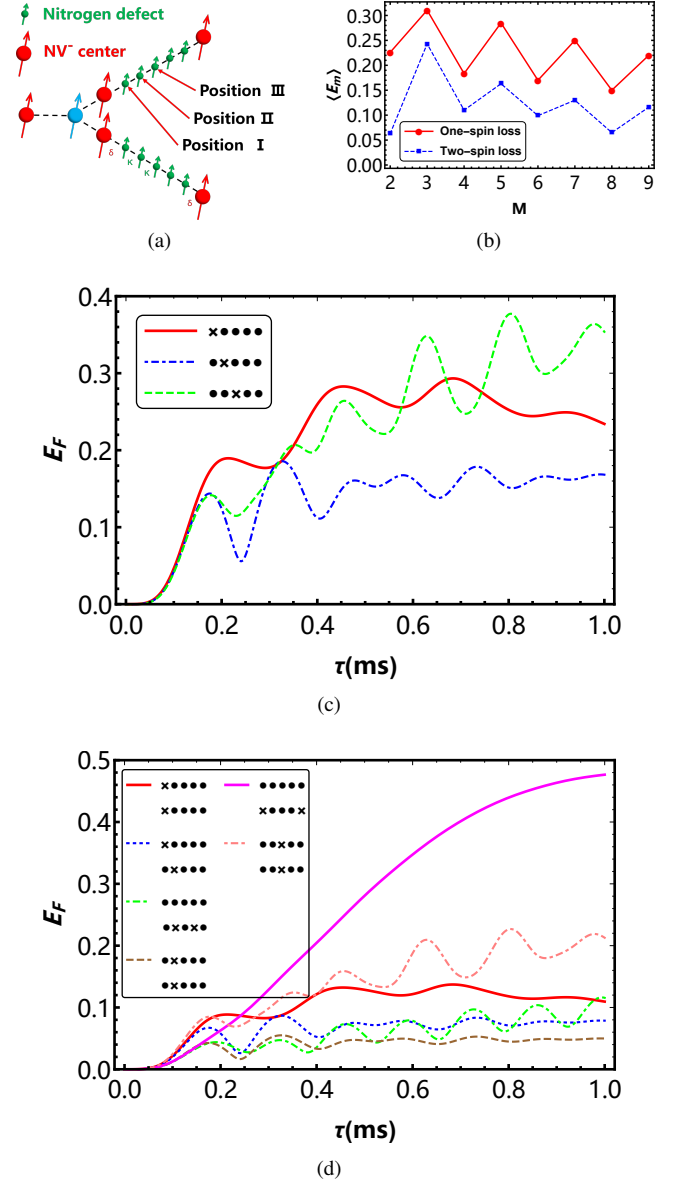


FIG. 6. (color online). (a) Schematic diagram of spin loss in position I, II & III. (b) Expectation of E_m versus length M with one-spin loss and two-spin loss progress. Entanglement of formation E_F versus transfer time τ in $M = 5$ chains under effect of one-spin loss (c) and effect of two-spin loss (d), the dots in linelegend denote spins while the crosses represent spin losses, $T_2 = 1$ ms.

measurement of magnetic-field gradient with star network of spins. First we consider an atom to have two hyperfine spin states. By measuring the difference of the transition frequencies of two atoms at the two different locations, the magnetic-field gradient can be determined. Based on above assumption, several methods[22–24] have been proposed, and using star configuration can both detect magnitude and direction of magnetic-field gradient easily as well.

For reducing complexity, we still choose $N = 3$. The assumptive magnetic field (Fig. 7(a)) linearly varies with the

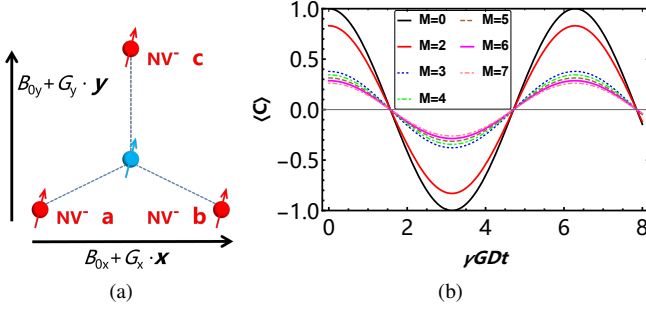


FIG. 7. (color online). (a) Schematic diagram of detection of magnetic-field gradient with star configuration. (b) Quantum coherence factor $\langle C \rangle$ versus $\gamma G D t$ for different length M , $T_2 = 1$ ms.

position

$$B(\mathbf{x}, \mathbf{y}) = B_0 + G_x \mathbf{x} + G_y \mathbf{y}. \quad (14)$$

where B_0 is the reference magnetic field, G_x and G_y is the magnetic-field gradient along X and Y axis, respectively. The transition frequency ω rely on the magnetic-field gradient $\omega = \omega_0 + \gamma B(x, y)$, where γ denotes gyromagnetic ratio and ω_0 is transition frequency without the external magnetic-field. The 2-qubit maximally entangled states of NV^- centers ψ becomes $e^{-2i\omega t}|10\rangle + e^{-4i\omega t}|01\rangle$ under gradient magnetic-field. Consider that C is quantum coherence factor

$$C = 2\rho - (\rho_{10} + \rho_{01}). \quad (15)$$

where ρ denotes the density matrix of the entangled NV^- center spins, $\rho_{10} = |10\rangle\langle 10|$ and $\rho_{01} = |01\rangle\langle 01|$. Omitting global phase factor, the expectation value of C is given by

$$\langle C \rangle = \langle \psi | C | \psi \rangle = \cos(\gamma G D t). \quad (16)$$

$\langle C \rangle$ is function of gradient G and can easily be experimentally measured[23], i.e., after first time measurement (making NV_a^- and NV_b^- entangled) on the quantity of $\langle C \rangle$, we can derive gradient G_x , then the second round trial (making NV_a^- and NV_c^- entangled) will figure out the value of G_y . Fig. 7(b) shows coherence factor $\langle C \rangle$ versus $\gamma G D t$ for different length M , as M getting larger, the precision of measurement is much lower. Thus when NV^- centers are distant enough to be addressable, it is better for this protocol to use shorter chain in detection.

CONCLUSION.

In conclusion, through numerical simulation we construct a feasible spin chain structure to extend star network. This configuration could be used for creating N -qubit W -states and entanglement distribution between several distant parties after extension. The performance is directly affected by the length of spin chains and spin noise, E_m can reach 0.4 at length $M =$

11 and $T_2 = 1$ ms, we find the E_m exhibit exponential dependence on M and T_2 . Unfortunately, because of the numerical limitations, verifying this directly seems to be unrealistic. We have also numerically studied the effect of disorder and spin loss. It is shown that coupling-strength disorder does not have severe impact on E_m when chain is not long ($M < 11$), and chains with odd number are more robust against effect of spin loss than those with even number. Thus it is hopeful for spins star to work under ambient conditions (in the presence of realistic noise and room temperature). Moreover, we have found that star configuration can be applied to quantum detection. The magnitude and orientation of magnetic-field gradient can be both determined by measuring the coherence $\langle C \rangle$ twice.

However, realization of star network is not easy, the imperfection of implantation will definitely cause much disorder, thus the space intervals in spin chain should be designed precisely. Accurate implantation of NV^- and nitrogen impurity require more complicated and precise operation, but it is usually quite difficult for reaching such precision in experiment for now. Another challenge is extension of phase coherence time, actually experimental evidence shows that T_2 time of NV^- can be extended to about 2 ms through 128-pulse CPMG control sequences[25], T_2 time of nitrogen impurity are even shorter[26]. Overcoming these difficulties will offer huge possibility to realize star network of spins in solid system.

ACKNOWLEDGEMENT.

We thank Ren-Bao Liu and Erik M. Gauger for their useful discussions.

* Email: lma@phy.ecnu.edu.cn

- [1] Sougato Bose. Quantum communication through an unmodulated spin chain. *Phys. Rev. Lett.*, 91:207901, Nov 2003.
- [2] Man-Hong Yung and Sougato Bose. Perfect state transfer, effective gates, and entanglement generation in engineered bosonic and fermionic networks. *Phys. Rev. A*, 71:032310, Mar 2005.
- [3] Daniel Burgarth and Sougato Bose. Conclusive and arbitrarily perfect quantum-state transfer using parallel spin-chain channels. *Phys. Rev. A*, 71:052315, May 2005.
- [4] A. Hutton and S. Bose. Mediated entanglement and correlations in a star network of interacting spins. *Phys. Rev. A*, 69:042312, Apr 2004.
- [5] G. D. Fuchs, V. V. Dobrovitski, D. M. Toyli, F. J. Heremans, and D. D. Awschalom. Gigahertz dynamics of a strongly driven single quantum spin. *Science*, 326(5959):1520–1522, 2009.
- [6] Marcus W. Doherty, Neil B. Manson, Paul Delaney, Fedor Jelezko, Jrg Wrachtrup, and Lloyd C.L. Hollenberg. The nitrogen-vacancy colour centre in diamond. *Physics Reports*, 528(1):1 – 45, 2013.
- [7] A. Gruber, A. Dräbenstedt, C. Tietz, L. Fleury, J. Wrachtrup, and C. von Borczyskowski. Scanning confocal optical microscopy and magnetic resonance on single defect centers. *Science*, 276(5321):2012–2014, 1997.

- [8] P. C. Maurer, G. Kucsko, C. Latta, L. Jiang, N. Y. Yao, S. D. Bennett, F. Pastawski, D. Hunger, N. Chisholm, M. Markham, D. J. Twitchen, J. I. Cirac, and M. D. Lukin. Room-temperature quantum bit memory exceeding one second. *Science*, 336(6086):1283–1286, 2012.
- [9] Torsten Gaebel, Michael Domhan, Iulian Popa, Christoffer Wittmann, Philipp Neumann, Fedor Jelezko, James R. Rabeau, Nikolas Stavrias, Andrew D. Greentree, Steven Prawer, Jan Meijer, Jason Twamley, Philip R. Hemmer, and Jorg Wrachtrup. Room-temperature coherent coupling of single spins in diamond. *Nat Phys*, 2(6):408–413, 2006. 10.1038/nphys318.
- [10] F. Jelezko, T. Gaebel, I. Popa, M. Domhan, A. Gruber, and J. Wrachtrup. Observation of coherent oscillation of a single nuclear spin and realization of a two-qubit conditional quantum gate. *Phys. Rev. Lett.*, 93:130501, Sep 2004.
- [11] Xing Rong, Jianpei Geng, Zixiang Wang, Qi Zhang, Chenyong Ju, Fazhan Shi, Chang-Kui Duan, and Jiangfeng Du. Implementation of dynamically corrected gates on a single electron spin in diamond. *Phys. Rev. Lett.*, 112:050503, Feb 2014.
- [12] Fazhan Shi, Xing Rong, Nanyang Xu, Ya Wang, Jie Wu, Bo Chong, Xinhua Peng, Juliane Kniepert, Rolf-Simon Schoenfeld, Wolfgang Harneit, Mang Feng, and Jiangfeng Du. Room-temperature implementation of the deutsch-jozsa algorithm with a single electronic spin in diamond. *Phys. Rev. Lett.*, 105:040504, Jul 2010.
- [13] Kebiao Xu, Tianyu Xie, Zhaokai Li, Xiangkun Xu, Mengqi Wang, Xiangyu Ye, Fei Kong, Jianpei Geng, Changkui Duan, Fazhan Shi, and Jiangfeng Du. Experimental adiabatic quantum factorization under ambient conditions based on a solid-state single spin system. *Phys. Rev. Lett.*, 118:130504, Mar 2017.
- [14] Fei Kong, Chenyong Ju, Ying Liu, Chao Lei, Mengqi Wang, Xi Kong, Pengfei Wang, Pu Huang, Zhaokai Li, Fazhan Shi, Liang Jiang, and Jiangfeng Du. Direct measurement of topological numbers with spins in diamond. *Phys. Rev. Lett.*, 117:060503, Aug 2016.
- [15] G. de Lange, D. Ristè, V. V. Dobrovitski, and R. Hanson. Single-spin magnetometry with multipulse sensing sequences. *Phys. Rev. Lett.*, 106:080802, Feb 2011.
- [16] L. T. Hall, J. H. Cole, C. D. Hill, and L. C. L. Hollenberg. Sensing of fluctuating nanoscale magnetic fields using nitrogen-vacancy centers in diamond. *Phys. Rev. Lett.*, 103:220802, Nov 2009.
- [17] T. H. Taminiau, J. J. T. Wagenaar, T. van der Sar, F. Jelezko, V. V. Dobrovitski, and R. Hanson. Detection and control of individual nuclear spins using a weakly coupled electron spin. *Phys. Rev. Lett.*, 109:137602, Sep 2012.
- [18] N. Y. Yao, L. Jiang, A. V. Gorshkov, Z.-X. Gong, A. Zhai, L.-M. Duan, and M. D. Lukin. Robust quantum state transfer in random unpolarized spin chains. *Phys. Rev. Lett.*, 106:040505, Jan 2011.
- [19] Yuting Ping, Brendon W. Lovett, Simon C. Benjamin, and Erik M. Gauger. Practicality of spin chain wiring in diamond quantum technologies. *Phys. Rev. Lett.*, 110:100503, Mar 2013.
- [20] P. C. Maurer, J. R. Maze, P. L. Stanwix, L. Jiang, A. V. Gorshkov, A. A. Zibrov, B. Harke, J. S. Hodges, A. S. Zibrov, A. Yacoby, D. Twitchen, S. W. Hell, R. L. Walsworth, and M. D. Lukin. Far-field optical imaging and manipulation of individual spins with nanoscale resolution. *Nat Phys*, 6(11):912–918, 2010. 10.1038/nphys1774.
- [21] Valerie Coffman, Joydip Kundu, and William K. Wootters. Distributed entanglement. *Phys. Rev. A*, 61:052306, Apr 2000.
- [22] H. T. Ng. Quantum-limited measurement of magnetic-field gradient with entangled atoms. *Phys. Rev. A*, 87:043602, Apr 2013.
- [23] H.T. Ng and K. Kim. Quantum estimation of magnetic-field gradient using w-state. *Optics Communications*, 331(Supplement C):353 – 358, 2014.
- [24] Iñigo Urizar-Lanz, Philipp Hyllus, Iñigo Luis Egusquiza, Morgan W. Mitchell, and Géza Tóth. Macroscopic singlet states for gradient magnetometry. *Phys. Rev. A*, 88:013626, Jul 2013.
- [25] L. M. Pham, N. Bar-Gill, C. Belthangady, D. Le Sage, P. Cappellaro, M. D. Lukin, A. Yacoby, and R. L. Walsworth. Enhanced solid-state multispin metrology using dynamical decoupling. *Phys. Rev. B*, 86:045214, Jul 2012.
- [26] Susumu Takahashi, Ronald Hanson, Johan van Tol, Mark S. Sherwin, and David D. Awschalom. Quenching spin decoherence in diamond through spin bath polarization. *Phys. Rev. Lett.*, 101:047601, Jul 2008.