

An empirical model of low-energy np scattering: Insights beyond ERT

R. W. Hackenburg*

Physics Department, Brookhaven National Laboratory, Upton, NY 11973

(Dated: December 4, 2021)

A model is presented of s -wave np elastic scattering as proceeding through an intermediate, off-shell dibaryon d^* , with corrections to the npd vertex and d^* propagator. The model relies on plausible conjectures and hypotheses to match *identically* the form of the simple amplitude given by the shape-independent effective range theory (SI ERT), which exactly describes the extant np elastic data (within errors) to at least 3 MeV. The result provides insight into the mechanisms involved in np scattering, which go beyond what ERT can reveal because ERT is a product of wave-mechanics and is therefore generally independent of mechanism. For example, in this model, the signs of the triplet and singlet scattering lengths are determined by the (opposite) spatial symmetries of the triplet and singlet np wavefunctions and pion exchange in the vertex corrections.

PACS numbers: 13.75.Cs, 24.50.Dn

I. INTRODUCTION

Shortly after the discovery of the neutron, Wigner determined the np elastic scattering (partial) cross section essentially as $1/m_N(T + \epsilon_d)$ times an effective range correction, where m_N is the nucleon mass, T is the np c.m. kinetic energy, and where ϵ_d is the binding energy either of the deuteron or of a virtual singlet np state[1, 2]. This result is very nearly identical to that of the shape-independent effective range theory (SI ERT), which came into use in the late 1940s[3, 4] and is still in use today. At low energy, the factor $1/m_N(T + \epsilon_d) \cong 4/(E^2 - m_d^2)$, where E is the total np relativistic energy and $m_d = m_n + m_p - \epsilon_d$. This is suggestive of a propagator of pole mass m_d . In effective-field theoretic treatments employing dibaryons (dEFT), (e.g., Refs. [5–10]), low-energy neutron-proton elastic scattering is treated as if it proceeded through an intermediate dibaryon d^* , as shown in Fig. 1A. There are two (np) dibaryons: the spin-triplet ($J = 1$) and the spin-singlet ($J = 0$), with masses m_t and m_s corresponding to the two shallow s -wave np scattering poles.

A diagrammatic model of low-energy np scattering is presented which yields an amplitude that matches identically the form of the SI ERT amplitude as expressed in terms of the scattering length and effective range. This matching is accomplished with the aid of a few hypotheses and conjectures which are based on plausible physical mechanisms and arguments. The result permits the uncorrected propagator and, separately, the corrections to the npd vertex and d^* propagator to be lifted directly from SI ERT, thereby enabling several observations to be made regarding mechanism. Natural units ($\hbar = c = 1$) are used throughout.

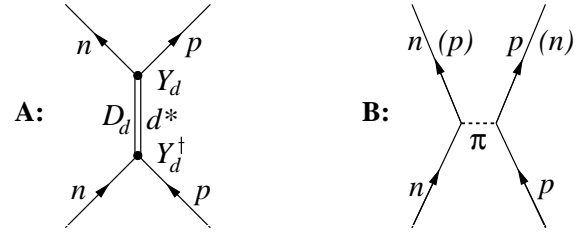


FIG. 1. **A:** Uncorrected effective-field amplitude: d^* propagator D_d , npd vertex operator Y_d . **B:** Single pion exchange.

II. THE CONSTRUCTED AMPLITUDE

Let E be the total c.m. energy of a two-particle scattering system. Let $P_i = p_1 + p_2$ and $P_f = p_3 + p_4$, where p_1, p_2 are the 4-momenta of the initial particles and p_3, p_4 those of the final particles. In the c.m., $|\mathbf{p}_1| = |\mathbf{p}_2| \equiv p_i$, $|\mathbf{p}_3| = |\mathbf{p}_4| \equiv p_f$, and $P_i = P_f = (-E, 0)$. With initial relative velocity $v = p_i E / p_1^0 p_2^0$, the normalized, covariant flux-and-phase-space factor is [11]

$$\frac{(2\pi)^2}{2p_1^0 2p_2^0 v} \int \frac{d^3 \mathbf{p}_3}{2p_3^0} \frac{d^3 \mathbf{p}_4}{2p_4^0} \delta^{(4)}(P_f - P_i) = \frac{\pi^2}{4E^2} \frac{p_f}{p_i} d\Omega. \quad (2.1)$$

For elastic scattering, $p_i = p_f \equiv p$. Let $|np_i\rangle$ and $|np_f\rangle$ be initial and final np non-interacting two-particle wavepacket states. For a matrix element $\langle np_f | \mathcal{T} | np_i \rangle$, the s -wave elastic differential cross section is

$$d\sigma/d\Omega = (\pi^2/4E^2) |\langle np_f | \mathcal{T} | np_i \rangle|^2. \quad (2.2)$$

In what follows, d represents either t or s for the spin-triplet or spin-singlet off-shell dibaryon. Let Y_d (short-hand for Y_{npd}) be the npd vertex operator, where the lone subscript indicates the off-shell particle. Let D_d be the dibaryon propagator, and let $|d^*\rangle \langle d^*|$ be a projection onto the dibaryon state. A convenient notation combines D_d with $|d^*\rangle \langle d^*|$ to form a propagator-projection, thus,

$$D_d \equiv |d^*\rangle D_d \langle d^*|. \quad (2.3)$$

* hack@bnl.gov

With vertex correction v_d (real, as will be shown) and propagator correction q_d (complex), both scalars, the constructed amplitude is

$$A_d = \langle np_f | \mathcal{T} | np_i \rangle = \langle np_f | v_d Y_d \mathbf{D}_d q_d Y_d^\dagger v_d | np_i \rangle. \quad (2.4)$$

This *unitless* amplitude does not include the flux-and-phase-space factor, which would appear as the square root of the factor $\pi^2/4E^2$ from Eq. (2.2). Separating this factor from the amplitude simplifies the extension to related inelastic channels, where this factor is, more generally, $(\pi^2/4E^2)p_f/p_i$.

With Eq. (2.3), the amplitude Eq. (2.4) is

$$A_d = v_d^2 q_d \langle np_f | Y_d | d^* \rangle D_d \langle d^* | Y_d^\dagger | np_i \rangle.$$

Y_d annihilates a d^* , creates an np , and is characterized by the single-vertex transition element y_d , thus,

$$\langle np | Y_d | d^* \rangle = y_d, \quad \langle d^* | Y_d^\dagger | np \rangle = \bar{y}_d. \quad (2.5)$$

The quantity $|y_d|^2$ is a transition rate, and has units of energy. But what energy? The simplest (and perhaps obvious) choice is the energy of the off-shell leg, which is the energy of the mediating field, i.e., the dibaryon, and which also happens to be the total energy of the np system. Given that Y_d has no angular dependence, y_d contains the s -wave spherical harmonic $Y_0^0 = 1/\sqrt{4\pi}$. By hypothesis, define¹

$$y_d \equiv Y_0^0 \sqrt{E} = \sqrt{E/4\pi}. \quad (2.6)$$

The amplitude is then

$$A_d = v_d^2 q_d y_d D_d \bar{y}_d = v_d^2 q_d D_d E / 4\pi. \quad (2.7)$$

III. THE VERTEX CORRECTION

Consider an infinite sequence of diagrams formed by Fig. 1A joined to chains of increasing length, formed of Fig. 1B. The first-order terms in this sequence are shown in Fig. 2. The energy and total momentum of the np must be the same at the npd vertex as in the initial or final non-interacting state, and this is true for any number of pion exchanges between the np at a vertex. These pion exchanges therefore have no effect on Y_d . The effect of pion exchanges between the np legs is simply to add diagrams to the amplitude, which will either increase or decrease the amplitude, depending on the phase of the contributions from these extra diagrams. All that is needed is the probability that a single exchange will occur, along with the relative phase of the np after the exchange. The pion-nucleon interaction is

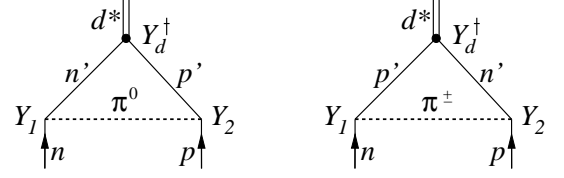


FIG. 2. The first-order corrections at the initial npd vertex due to π^0 and π^\pm exchange. The corrections at the final vertex are the same. Y_1 and Y_2 are $NN\pi$ vertex operators.



FIG. 3. The pion exchange operators H_0 and H_1 . H_1 inverts the phase of the singlet $|np\rangle$, where the spatial wavefunction is antisymmetric, but preserves the phase of the triplet. H_0 always preserves the phase because there is no np exchange.

spin-independent, so an exchange comprising a particular pion and its corresponding pair of $NN\pi$ transition elements contributes to the amplitude with exactly the same magnitude whether the np is in the triplet or singlet spin state (though not necessarily with the same phase).

Conjecture I: Pion-exchange between the np legs near an npd vertex may be implemented with a pair of commuting operators H_0 and H_1 acting on $|np\rangle$, with scalar eigenvalues h_0 and h_1 , where H_0 corresponds to π^0 exchange and H_1 to π^\pm exchange. These eigenvalues (squared) correspond to the probability that a π^0 or π^\pm exchange occurs, and their phases give the relative change in the phase of the np wavefunction.

If h_0 and h_1 are obtained empirically, as is done here, then they will include other (e.g., non-pionic) exchanges, but at low energies it is reasonable to ignore non-pionic exchanges. When necessary to distinguish between π^- and π^+ exchange, take $H_1 = H_- + H_+$ and $h_1 = h_- + h_+$, but for what follows this would add unnecessary clutter. The important distinction is between H_0 and H_1 (Fig. 3), because neutron-proton exchange occurs under H_1 , but not under H_0 , thus,

$$H_0 |np\rangle = h_0 |np\rangle \quad (\text{no } np \text{ exchange}), \quad (3.1)$$

$$H_1 |np\rangle = \begin{cases} +h_1 |np\rangle & \text{triplet} \\ -h_1 |np\rangle & \text{singlet} \end{cases} \quad (np \text{ exchange}), \quad (3.2)$$

where the signs in the np exchange follow the spatial symmetries of the triplet (symmetric) and singlet (antisymmetric). By making the factor ± 1 from np exchange explicit in Eq. (3.2), the same eigenvalue h_1 can be used for both singlet and triplet. The series containing all

¹ With Eq. (2.5) as a normalized overlap integral, this corresponds to 100% overlap between the $|d^*\rangle$ and $|np\rangle$ wavefunctions.

orders (including zero) of pion exchange at one vertex is

$$\begin{aligned}
& (1 + H_0 + H_1 + H_0^2 + 2H_0H_1 + H_1^2 + \dots)|np\rangle \\
&= (1 + (h_0 \pm h_1) + (h_0 \pm h_1)^2 + (h_0 \pm h_1)^3 \dots)|np\rangle \\
&= \begin{cases} (1 - h_0 - h_1)^{-1} |np\rangle & \text{triplet} \\ (1 - h_0 + h_1)^{-1} |np\rangle & \text{singlet} \end{cases}, \quad (3.3)
\end{aligned}$$

provided that $|h_0 \pm h_1| < 1$. The vertex corrections are

$$v_t \equiv (1 - h_0 - h_1)^{-1}, \quad v_s \equiv (1 - h_0 + h_1)^{-1}. \quad (3.4)$$

IV. THE PROPAGATOR CORRECTION

The first-order propagator correction is shown in Fig. 4. Because $E > m_n + m_p$, the neutron and proton in the loop are on-shell. Let the correction due to pion exchange in each loop of the propagator correction be given by V_d , which is different than v_d (or v_d^2): Whereas pion exchange need not always occur at the initial and final (external) npd vertices, it is *obligatory* in the loop, because if there is no pion exchange between the np in the loop, then they will escape. A pion exchange does not guarantee that the np loop will close, but without any exchanges, they certainly will not close. By hypothesis, each pion exchanged in the loop is associated with an internal npd vertex, which may be either vertex. Because the np are on-shell, the same eigenvalues h_0 and $\pm h_1$ characterizing pion exchange at an external npd vertex should apply equally well to pion exchange at an internal npd vertex. Let $L \equiv h_0 \pm h_1$ be the first-order pion-exchange contribution from the “left” vertex, and $R \equiv h_0 \pm h_1$ that from the “right” vertex (upper sign for the triplet). Then the lowest order contribution is $L + R = 2(h_0 \pm h_1)$, the next is $L^2 + LR + R^2 = 3(h_0 \pm h_1)^2$, etc. Instead of Eq. (3.3), the expansion in the loop is

$$(L+R) + (L^2+LR+R^2) + (L^3+L^2R+LR^2+R^3) + \dots,$$

which yields for V_d the series (upper sign for the triplet)

$$\begin{aligned}
V_d &= \sum_{n=1}^{\infty} (n+1)(h_0 \pm h_1)^n \\
&= \frac{d}{d(h_0 \pm h_1)} \left[\sum_{n=0}^{\infty} (h_0 \pm h_1)^n - (h_0 \pm h_1) - 1 \right] \\
&= \frac{d(1 - h_0 \mp h_1)^{-1}}{d(h_0 \pm h_1)} - 1 = (1 - h_0 \mp h_1)^{-2} - 1 \\
&= v_d^2 - 1. \quad (4.1)
\end{aligned}$$

This is just the vertex correction Eq. (3.4) squared, with the uncorrected contribution (unity) subtracted off.

Conjecture II: The propagator correction consists of a series of frustrated attempts by the np to break away and return to the free state, but forced to close by pion exchanges in the loop.

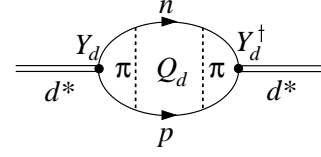


FIG. 4. The first-order d^* propagator correction. It includes the uncorrected propagator of *one* of the two d^* shown. Q_d is a double-nucleon propagator, and includes the pion exchange correction. The two pions shown represent an infinite sequence of pion exchanges.

The correction therefore contains the phase space $\int_{4\pi} d\Omega(p/4E) = \pi p/E$, applied to the opening vertex of each loop. Because there is no loop if the np do not close, there is no need for a flux factor at the closing vertex. Including the effect of the pion exchanges, the contribution from each loop contains the factor $(v_d^2 - 1)(\pi p/E)$.

By hypothesis, define the double-nucleon propagator-projection, including the pion-exchange correction, to be

$$Q_d \equiv |np\rangle Q_d \langle np| \quad Q_d \equiv (v_d^2 - 1)(\pi p/E). \quad (4.2)$$

Inserting the entire series of corrections into Eq. (2.4) in place of q_d ,

$$\begin{aligned}
A_d &= \langle np_f | v_d Y_d (\mathbf{D}_d + \mathbf{D}_d Y_d^\dagger Q_d Y_d \mathbf{D}_d + \\
&\quad + \mathbf{D}_d Y_d^\dagger Q_d Y_d \mathbf{D}_d Y_d^\dagger Q_d Y_d \mathbf{D}_d + \dots) Y_d^\dagger v_d | np_i \rangle.
\end{aligned}$$

Arbitrarily designating the propagator \mathbf{D}_d on the left of each term as the uncorrected propagator and factoring it out on the left, and allowing for the possibility that the dibaryon propagators in the correction might be different than the uncorrected propagator, with $\mathbf{D}_{d0} \equiv |d^*\rangle \mathbf{D}_{d0} \langle d^*|$ the dibaryon propagator-projection in the correction, yields (the notation anticipates a result from Sec. VI)

$$\begin{aligned}
A_d &= \langle np_f | v_d Y_d \mathbf{D}_d (1 + Y_d^\dagger Q_d Y_d \mathbf{D}_{d0} + \\
&\quad + Y_d^\dagger Q_d Y_d \mathbf{D}_{d0} Y_d^\dagger Q_d Y_d \mathbf{D}_{d0} + \dots) Y_d^\dagger v_d | np_i \rangle \\
&= v_d^2 \langle np_f | Y_d | d^* \rangle \mathbf{D}_d (\langle d^* | + \\
&\quad + \langle d^* | Y_d^\dagger | np \rangle Q_d \langle np | Y_d | d^* \rangle \mathbf{D}_{d0} \langle d^* | + \dots) Y_d^\dagger | np_i \rangle \\
&= v_d^2 |y_d|^2 \mathbf{D}_d (1 + |y_d|^2 Q_d \mathbf{D}_{d0} + |y_d|^4 Q_d^2 \mathbf{D}_{d0}^2 + \dots) \\
&= v_d^2 (E/4\pi) \mathbf{D}_d [1 - p(v_d^2 - 1) \mathbf{D}_{d0}/4]^{-1}, \quad (4.3)
\end{aligned}$$

where the last step uses Eqs. (2.6), (4.2), and requires

$$|p(v_d^2 - 1) \mathbf{D}_{d0}/4| < 1. \quad (4.4)$$

Define the (scalar) propagator correction to be

$$q_d \equiv [1 - p(v_d^2 - 1) \mathbf{D}_{d0}/4]^{-1}. \quad (4.5)$$

A contribution from the d -wave for the triplet can be ignored at $T \lesssim 3$ MeV, or even $T \lesssim 10$ MeV to a very good approximation [12, 13].

V. SINGLET-TRIPLET INTERFERENCE

For unpolarized beams and targets, there are three equal contributions to the amplitude from the triplet, and one from the singlet; ordinarily, none of these interfere. For very low energies, the scattering may be coherent. In this case, for nearby pairs of scatterers in opposite spin-states, the four $|J, M\rangle$ states are equally populated and interfere. The coherent amplitude is [14]

$$2\left(\frac{3}{4}A_t + \frac{1}{4}A_s\right) = \left(\frac{3}{2}v_t^2 q_t D_t + \frac{1}{2}v_s^2 q_s D_s\right) E/4\pi. \quad (5.1)$$

For polarized beams and targets, the $M = \pm 1$ amplitudes are pure triplet, but the $M = 0$ amplitude is an interfering mixture of singlet and triplet, thus,

$$A_t + A_s = (v_t^2 q_t D_t + v_s^2 q_s D_s) E/4\pi. \quad (5.2)$$

Under the phase normalization convention of Ref. [15] for the construction of a two-particle helicity state from two single-particle helicity states for spin- $\frac{1}{2}$ particles, the np wavepacket-state phase normalization is $(-1)^{\frac{1}{2}-\frac{1}{2}} = 1$ for the triplet and $(-1)^{\frac{1}{2}-(-\frac{1}{2})} = -1$ for the singlet, or, equivalently, $(-1)^{J-1}$ for both. These phase-normalizations might seem to cancel in the matrix element $\langle np_f | \mathcal{T} | np_i \rangle$, but if the phase of the intermediate dibaryon is to be continuous with the initial and final free np states, then the dibaryon propagator must also have this same phase-normalization, thus,

$$D_d \propto (-1)^{J-1}. \quad (5.3)$$

The well-known destructive interference between the triplet and singlet amplitudes in Eqs. (5.1) and (5.2) then follows from their opposite phase normalizations, which in turn follows from the spatial symmetries of the free s -wave np wavefunctions.

VI. COMPARISON WITH ERT

The ERT partial amplitude (which implicitly includes the phase space) is

$$f_d = -1 / \left(ip + a_d^{-1} - \frac{1}{2} r_d p^2 \right), \quad (6.1)$$

where p is the np c.m. momentum, a_d and r_d are the scattering length and effective range, and where d is either t or s for the spin-triplet or spin-singlet. There are two poles (each, for triplet and singlet) in the amplitude Eq. (6.1). Both lie on the imaginary axis of the complex p -plane, at $p = i\gamma_d$ and $p = i\beta_d$, given by

$$\gamma_d = r_d^{-1} \left(1 - \sqrt{1 - 2r_d/a_d} \right), \quad (6.2)$$

$$\beta_d = r_d^{-1} \left(1 + \sqrt{1 - 2r_d/a_d} \right). \quad (6.3)$$

These solutions are assigned so that $|\gamma_d|^2 < |\beta_d|^2$. Because $2r_d < |a_d|$, both γ_d and β_d are real if a_d is real.

In terms of the poles, Eq. (6.1) is

$$f_d = \frac{-\gamma_d \beta_d a_d}{(\gamma_d + ip)(\beta_d + ip)} = \frac{-\gamma_d a_d}{(\gamma_d + ip)(1 + ip/\beta_d)}. \quad (6.4)$$

Define the *effective range correction* to be

$$R_d \equiv \gamma_d a_d / (1 + ip/\beta_d). \quad (6.5)$$

Then, for real p and φ_d ,

$$f_d = -R_d e^{i\varphi_d} / \sqrt{p^2 + \gamma_d^2}. \quad (6.6)$$

The np c.m. kinetic energy is $T \equiv E - m_n - m_p$. At the pole $p = i\gamma_d$, we have $p^2 = -\gamma_d^2 < 0$, which corresponds to $T = -\epsilon_d < 0$ [12, 16] and $E = m_d \equiv m_n + m_p - \epsilon_d$, where ϵ_d is the np binding energy and m_d is the pole mass. (Nonrelativistically, $\gamma_d^2 = 2m_{np}\epsilon_d$, with reduced np mass m_{np} .) The relativistic, kinematic relation between E and p^2 relates m_d to γ_d^2 , thus,

$$p^2 = \frac{1}{4}[E^2 - 2(m_n^2 + m_p^2) + (m_n^2 - m_p^2)^2/E^2], \\ -\gamma_d^2 = \frac{1}{4}[m_d^2 - 2(m_n^2 + m_p^2) + (m_n^2 - m_p^2)^2/m_d^2]. \quad (6.7)$$

With $n_d \equiv 1 - (m_n^2 - m_p^2)^2/E^2 m_d^2$ and Eq. (6.7),

$$p^2 + \gamma_d^2 = \frac{1}{4} n_d (E^2 - m_d^2). \quad (6.8)$$

Since n_d differs from unity by less than 5×10^{-7} ($n_d \rightarrow 1$ as $E \rightarrow \infty$), it will be dropped. Then

$$f_d = -2R_d e^{i\varphi_d} / \sqrt{E^2 - m_d^2}. \quad (6.9)$$

Equating f_d to A_d times the square root of the phase space factor in Eq. (2.2) yields $(\pi/2E)A_d = f_d$. Then, from Eqs. (6.9) and (2.7),

$$\frac{1}{8} v_d^2 q_d D_d = -2R_d e^{i\varphi_d} / \sqrt{E^2 - m_d^2}. \quad (6.10)$$

By hypothesis, the effective range correction R_d is identified with the vertex and propagator corrections. Then

$$v_d^2 q_d = R_d, \quad (6.11)$$

$$\frac{1}{8} D_d = -2e^{i\varphi_d} / \sqrt{E^2 - m_d^2}. \quad (6.12)$$

Adopting a phase-normalization convention to agree with Eq. (5.3), i.e., $-e^{i\varphi_d} = (-1)^{J-1} e^{i\varphi}$, with φ an undetermined phase (the *same* for both triplet and singlet),

$$D_d = (-1)^{J-1} 16 e^{i\varphi} / \sqrt{E^2 - m_d^2} \quad (6.13)$$

$$= (-1)^{J-1} 16 e^{i\varphi} / \sqrt{E_{d^*}^2 - p_{d^*}^2 - m_d^2}, \quad (6.14)$$

where $p_{d^*} = 0$ and $E_{d^*} = E$ in the rest frame of the d^* .

Equation (6.14) is a curious form for a propagator – usually, one sees this form *without* the radical. This may be attributed to the timelike nature of the intermediate state, which should actually have a finite lifetime consistent with the uncertainty principle. I.e., for some brief

period $\sim 1/2(E - m_d)$, E is indistinguishable from m_d , so the propagator applies to a particle (amplitude-squared), and not simply the amplitude. To correctly incorporate such a propagator into the amplitude, it is necessary to take the square root, in the same fashion as the square root of the phase space must be employed when it is incorporated into an amplitude. The factor 16 suggests an unidentified counting rule, though it could also, at least in part, reflect the choice of normalization in Eq. (2.1).

From Eqs. (6.5) and (6.11), the zero-energy correction is, with $q_d(p=0) = 1$,

$$v_d^2 = R_d(p=0) = \gamma_d a_d . \quad (6.15)$$

From Eqs. (6.2), (6.3), and (6.15),

$$\beta_d = \gamma_d / (\gamma_d a_d - 1) = \gamma_d / (v_d^2 - 1) . \quad (6.16)$$

From Eqs. (6.5), (6.11), (6.15), and (6.16),

$$q_d = 1/(1 + ip/\beta_d) = [1 + ip(v_d^2 - 1)/\gamma_d]^{-1} . \quad (6.17)$$

The two poles at $i\beta_d$ given by Eq. (6.3), which have been called “physically meaningless” [17] or “unphysical deep” [18] poles, have a physical interpretation in this model: They are momentum scales in the propagator correction, determined by the pole masses (through γ_d) and the obligatory pion exchange ($v_d^2 - 1$) in the propagator correction.

Comparing Eqs. (4.5) and (6.17) reveals

$$D_{d0} = -4i/\gamma_d . \quad (6.18)$$

From Eq. (6.8), where $E = m_n + m_p$ for $p = 0$, and dropping n_d ,

$$\gamma_d^2 = \frac{1}{4} [(m_n + m_p)^2 - m_d^2] . \quad (6.19)$$

Because the sign of D_{d0} is unimportant in Eq. (4.5), the only requirement being that D_{d0} is pure imaginary, the phase convention from Eq. (6.14) is adopted, yielding

$$D_{d0} = (-1)^{J-1} 8 e^{i\varphi} / \sqrt{(m_n + m_p)^2 - m_d^2} , \quad (6.20)$$

which requires $\varphi = \pm \frac{\pi}{2}$. Thus, D_{d0} is simply $\frac{1}{2}D_d$ at $p = 0$. Why D_{d0} would be independent of the energy is something of a puzzle, but this is how the form of SI ERT determines it to be. The factor $\frac{1}{2}$ (i.e., 8 vs. 16) suggests an unidentified counting rule. Using Eqs. (6.18) and (6.20) to determine the relation between $e^{i\varphi}$ and the sign of γ_d as given by Eq. (6.19) gives

$$\gamma_d = -i\frac{1}{2}(-1)^{J-1} e^{-i\varphi} \sqrt{(m_n + m_p)^2 - m_d^2} , \quad (6.21)$$

which is consistent with Eq. (6.2), i.e. $\gamma_d > 0$ for $J = 1$ (triplet) and $\gamma_d < 0$ for $J = 0$ (singlet), if and only if $\varphi = -\frac{\pi}{2}$, which hereafter will be adopted. Then,

$$D_d = i(-1)^J 16 / \sqrt{E_{d*}^2 - p_{d*}^2 - m_d^2} , \quad (6.22)$$

$$D_{d0} = i(-1)^J 8 / \sqrt{(m_n + m_p)^2 - m_d^2} . \quad (6.23)$$

The SI ERT parameters from Ref. [12] are

$$\begin{aligned} a_t &= 5.4112(15) \text{ fm} & r_t &= 1.7436(19) \text{ fm} \\ a_s &= -23.7148(43) \text{ fm} & r_s &= 2.750(59) \text{ fm} . \end{aligned} \quad (6.24)$$

With Eqs. (6.2), (6.15), and (6.24), the vertex corrections are

$$v_t = 1.119 \text{ }^{33}(16) , \quad v_s = 0.973 \text{ }^{60}(53) . \quad (6.25)$$

The non-exchange and exchange eigenvalues h_0 and h_1 can be solved for in terms of v_t and v_s from Eq. (3.4), thus,

$$h_0 = 1 - \frac{1}{2} (v_s^{-1} + v_t^{-1}) = 0.039 \text{ }^{75}(28) , \quad (6.26)$$

$$h_1 = \frac{1}{2} (v_s^{-1} - v_t^{-1}) = 0.066 \text{ }^{86}(28) . \quad (6.27)$$

These satisfy the requirement $|h_0 \pm h_1| < 1$.

The condition in Eq. (4.4) can now be tested for validity. With Eq. (6.18), the condition in Eq. (4.4) becomes

$$|p(v_d^2 - 1)D_{d0}/4| = |p(v_d^2 - 1)/\gamma_d| < 1 . \quad (6.28)$$

Because $v_d^2 - 1$ and γ_d have the same sign (positive for the triplet, negative for the singlet),

$$p < \gamma_d / (v_d^2 - 1) = \begin{cases} 181 \text{ MeV/c} & \text{triplet} \\ 151 \text{ MeV/c} & \text{singlet} \end{cases} . \quad (6.29)$$

These correspond to c.m. kinetic energies of 34 MeV and 24 MeV, well above the low-energy range for which SI ERT is an excellent description of the data. With the reasonable assumption that h_0 and h_1 (and perhaps even D_{d0}) are energy dependent, and with $v_d^2 - 1 = (h_0 \pm h_1)(2 - h_0 \mp h_1)/(1 - h_0 \mp h_1)^2$, it is possible that the condition in Eq. (6.28) is always satisfied, provided that $h_0, h_1 \rightarrow 0$, or $D_{d0} \rightarrow 0$, as $p \rightarrow \infty$.

VII. CONCLUSION AND DISCUSSION

From Eqs. (6.2), (6.15), and (6.25),

$$a_d^{-1} = \gamma_d (1 - \frac{1}{2} \gamma_d r_d) , \quad |\frac{1}{2} \gamma_d r_d| < 1 . \quad (7.1)$$

$$\text{For } p = 0 : R_d = v_d^2 = (1 - \frac{1}{2} \gamma_d r_d)^{-1} , \quad (7.2)$$

$$R_t = 1.252 \text{ }^{90}(35) , \quad R_s = 0.9479(10) . \quad (7.3)$$

The sign of a_d , which determines the sign of γ_d through Eq. (7.1) (or vice versa), manifests itself in the shape of the spectrum through the term $\frac{1}{2} \gamma_d r_d$ in Eq. (7.2): At zero energy $R_d > 1$ for $a_d > 0$ and $R_d < 1$ for $a_d < 0$. But, by the mechanism proposed here, $R_d = v_d^2 q_d$ has precedence over a_d , rather than the other way around. That is, whether R_d is greater or less than unity at zero energy determines the sign of the scattering length. From Eqs. (3.4), (7.2), $1 \gg h_1 > h_0 > 0$, and $r_d > 0$,

$$\gamma_d = \begin{cases} 2(h_0 + h_1)(2 - h_0 - h_1)/r_d > 0 & \text{triplet} \\ 2(h_0 - h_1)(2 - h_0 + h_1)/r_d < 0 & \text{singlet} \end{cases} . \quad (7.4)$$

Thus, the sign of γ_d , and therefore the sign of a_d , is determined by pion exchange and the spatial symmetry of the free np wavefunction: The triplet amplitude is increased by π^\pm exchange because there is no sign change in the exchanged triplet np wavefunction, while the singlet amplitude is reduced by π^\pm exchange because of the change in sign of the exchanged singlet np wavefunction. This behavior follows from Eq. (3.4), and is independent of the comparison with ERT in Sec. VI.[19]

Referring back to Fig. 2, the first-order vertex correction, the $NN\pi$ transition elements are $y_1 = y_{nn'\pi^0}$, $y_2 = y_{pp'\pi^0}$ for π^0 exchange, and $y_1 = y_{np'\pi^\pm}$, $y_2 = y_{pn'\pi^\pm}$ for π^\pm exchange. A Coulomb correction F_\pm is present in $y_{np'\pi^-}$ (F_+) and $y_{pn'\pi^-}$ (F_-), where $p\pi^-$ occur together, but not in $y_{np'\pi^+}$ nor $y_{pn'\pi^+}$, where no charged particles occur together. The $np'\pi^-$ and $pn'\pi^-$ vertices always appear together, so only the product F_+F_- occurs. Nonrelativistically [20],

$$F_+F_- = \pi^2\eta^2 / \sinh^2 \pi\eta, \quad (7.5)$$

where $\eta \equiv \alpha/\beta$ is the Sommerfeld parameter, β is the $p\pi^-$ relative velocity, and $\alpha \cong 1/137$ is the electromagnetic coupling. F_+F_- is very nearly unity, except for low pion-proton relative velocities, where $F_+F_- \rightarrow 0$. The effect is to attenuate the contribution from π^- exchange compared to the contributions from π^0 and π^+ exchanges. There being two charged and one neutral pion, ignoring differences in the pion-nucleon couplings we would have $h_1 = 2h_0$. However, because the coulomb correction attenuates the contribution from the π^- , h_1 should be somewhat smaller than twice h_0 . Let $C_\pi \lesssim 1$ be a factor accounting for the Coulomb correction. Then

$$h_1 = h_+ + h_- = h_0 + C_\pi h_0, \quad (7.6)$$

where the $h_+ = h_0$ term applies to π^+ exchange (no Coulomb correction) and $h_- = C_\pi h_0$ applies to π^- exchange (Coulomb correction). Then

$$C_\pi = (h_1/h_0) - 1 = 0.682(14). \quad (7.7)$$

Any differences (besides the Coulomb correction) in the pion-nucleon coupling strengths of $pp\pi^0$, $nn\pi^0$, and $np\pi^\pm$, such that $h_+ \neq h_0$ for example, are unavoidably included in C_π , but that should be a small part of the value shown in Eq. (7.7) for low energies.

From Eqs. (6.15) and (7.2), (upper sign for the triplet)

$$a_d = v_d^2/\gamma_d = 1/\gamma_d(1 - h_0 \mp h_1)^2, \quad (7.8)$$

$$r_d = 2(1 - v_d^{-2})/\gamma_d = 2(h_0 \pm h_1)(2 - h_0 \mp h_1)/\gamma_d. \quad (7.9)$$

The extension from the shape-independent ERT to the shape-dependent ordinarily involves obtaining the coefficients of p^4 and higher orders of p^2 in the expression for the phase shift $p \cot \delta_d = -1/a_d + \frac{1}{2}r_d p^2 - P_d p^4 + \dots$, but if the *exact* expression for the effective range r_d is employed [4, 12], then the higher-order terms are accounted

for in the energy dependence of r_d . From Eq. (7.9), the condition for shape-independence, or constant r_d , is that h_0 and h_1 have no energy dependence, i.e., the energy domain over which the SI ERT is an excellent description is coincident with the domain over which the energy dependence of the nucleon-pion interaction is negligible.

Presumably, h_0 and h_1 are energy-dependent, which should become noticeable somewhere above 3-10 MeV with the currently available data. Therefore, a_d and r_d , as given by Eqs. (7.8) and (7.9), also depend on the energy, through h_0 and h_1 . While r_d depends on $h_0 \pm h_1$ at the lowest order, a_d depends on $h_0 \pm h_1$ only at the next order: At higher energies, a_d is much better approximated by a constant than is r_d . Note that Eqs. (7.8) and (7.9) are not truncated expansions; they permit an extension to higher energies, if only the energy dependence of h_0 and h_1 were determined, either from data or through *ab initio* calculations of h_0 and $h_1 = h_- + h_+$, including non-pionic contributions. For exchange of mesons with spin, where the meson-nucleon coupling is *not* spin-independent, h_0 and h_1 will acquire contributions which differ for the triplet and the singlet. At higher energies, the d -wave in the triplet propagator and its correction would also need to be treated, as well as the appearance of heavier baryons in the propagator and vertex corrections.

Because v_t and v_s are well-approximated by constants at low energy, the infinite-series argument leading to Eq. (3.3), i.e., $[1 - h_0 \mp h_1]^{-1}$, could have been replaced with a one-pion-exchange approximation, yielding instead $1 + h_0 \pm h_1$, and slightly different values for h_0 and h_1 . The conclusions drawn herein regarding the scattering length sign and spatial symmetry of the free np wavefunction remain the same in either case, because $h_1 > h_0$. However, with a one-pion-exchange approximation, the derivation leading to Eq. (4.1) would not have been so clear-cut.

Quite the contrary with Eq. (4.3), because of its explicit energy-dependence. Only the form in Eq. (4.3) produces a result identical to that of the SI ERT. Simply taking the leading term in the series yields, instead of Eq. (4.5), $q_d = 1 + ip(v_d^2 - 1)D_{d0}/4$, which performs poorly at low energies, whereas Eq. (4.5) continues to perform fairly well even at energies that violate Eq. (6.29). No obvious line of reasoning produces the form Eq. (4.3), other than the infinite series one. No simple energy-dependent forms for h_0 , h_1 , and D_{d0} seem to satisfy the condition in Eq. (6.29) for higher energies, without also compromising the low-energy agreement with ERT. In particular, taking $D_{d0} = \frac{1}{2}D_d$ guarantees that Eq. (6.29) is always satisfied, but performs poorly at low energies. Likewise, simple forms such as $h_0(p) = h_0(0)/[1 + ph_0']$, do not have sufficient energy-dependence to rescue Eq. (6.29). Threshold effects, which are certainly present, would rule out any simple energy-dependent forms for h_0 , h_1 , and D_{d0} . (The same argument can be applied to the standard shape-dependent expansion – threshold effects should rule out simple, constant values for the coefficients

P_d , etc.) In any case, because Eq. (4.3) works so well at low energies and because it does not fail catastrophically at higher energies as it should if Eq. (6.29) were really required, it may be that the condition in Eq. (6.29) applies to the *validity of the derivation*, but not to Eq. (4.3) itself.

VIII. EXTENSION: pp AND nn SCATTERING

To fully treat pp scattering by the diagrammatic approach presented here would require the introduction of the Coulomb barrier (e.g. [21, 22])

$$C \equiv 2\pi\eta / (e^{2\pi\eta} - 1), \quad \eta \equiv \alpha/\beta, \quad (8.1)$$

where β is the relative pp velocity. The problem is further complicated by interference between the Coulomb and nuclear interactions. However, because there are available in the literature values of the ERT pp scattering parameters a_{pp} and r_{pp} which have had the Coulomb effect removed, these should be comparable to ones that could be obtained with the method used here, without introducing the Coulomb barrier and its attendant complicating interference effects. On the other hand, the nn scattering parameters should follow directly from the results presented here for np scattering, notwithstanding the fact that the nn parameters are somewhat indirectly obtained, owing to the impracticality of directly performing nn scattering experiments. For both pp and nn scattering, only the spin-singlet can contribute.

For np scattering, π^0 exchange does not result in a change of identities between the neutron and proton; that is, the n and p do not change places, hence Eq. (3.1). For nn or pp scattering, however, π^0 exchange *does* produce such a change because the particles are indistinguishable fermions, and the spin-singlet wavefunction therefore changes sign. Instead of Eq. (3.1), one expects

$$H_0|pp\rangle = -h_0|pp\rangle, \quad H_0|nn\rangle = -h_0|nn\rangle. \quad (8.2)$$

Charged π exchange is not possible, so there is no equivalent to Eq. (3.2). If the $np\pi^0$ coupling were the same as that of $pp\pi^0$ and $nn\pi^0$ (i.e., charge independence and charge symmetry), then h_0 would be the same for np , nn , and pp . The vertex correction for both nn and pp would then be given by Eq. (3.4), if h_0 occurred with opposite sign and if h_1 did not occur at all, thus

$$v_{pp} = v_{nn} = (1 + h_0)^{-1} = 0.961\,77(26). \quad (8.3)$$

Because $v_{pp} = v_{nn} < 1$, the pp and nn scattering lengths should be negative, as they are observed to be. Instead of Eqs. (7.8) and (7.9), we have

$$a = 1/\gamma(1 + h_0)^2, \quad r = -2h_0(2 + h_0)/\gamma. \quad (8.4)$$

The nn and pp ERT parameters (with Coulomb and magnetic effects removed) from [23] are

$$\begin{aligned} a_{pp} &= -17.3(4) \text{ fm} & r_{pp} &= 2.85(4) \text{ fm} \\ a_{nn} &= -18.8(3) \text{ fm} & r_{nn} &= 2.75(11) \text{ fm}. \end{aligned} \quad (8.5)$$

The model presented here makes no prediction of the scattering pole masses, or equivalently γ_{pp} and γ_{nn} . Without fitting to data (which would greatly exceed the scope of this work), there is no choice but to obtain those from the ERT parameters above. These give

$$\gamma_{pp} = -0.0537(12) \text{ fm}^{-1} \quad \gamma_{nn} = -0.04978(77) \text{ fm}^{-1}.$$

With those, Eq. (8.4), and h_0 from Eq. (6.26),

$$\begin{aligned} a_{pp} &= -17.23(38) \text{ fm} & r_{pp} &= 3.020(70) \text{ fm} \\ a_{nn} &= -18.58(29) \text{ fm} & r_{nn} &= 3.257(56) \text{ fm}. \end{aligned} \quad (8.6)$$

While the agreement between these scattering lengths and those in Eq. (8.5) is quite good, the disagreement between the effective ranges is substantial. It is well-known that charge symmetry breaking (CSB) and charge independence breaking (CIB) have a larger effect on the effective ranges than on the scattering lengths. This is precisely what is happening here, and it is because the effective range depends on the vertex corrections at the lowest order, whereas the scattering lengths depend on them only at the next order, as mentioned in Sec. VII.

In terms of the scattering length and effective range, the vertex corrections for pp and nn are given by

$$v = \sqrt{(a/r)(1 - \sqrt{1 - 2r/a})}. \quad (8.7)$$

With $h = (1/v) - 1$ and the parameters in Eq. (8.5) from [23],

$$h_{pp} = 0.03755(58) \quad h_{nn} = 0.03366(41). \quad (8.8)$$

The difference between these and h_0 from np in Eq. (6.26) is 3.4 times the np and pp combined errors for pp , 12 times the np and nn combined errors for nn , and the difference between h_{pp} and h_{nn} is 5.5 times their combined errors. This is to be compared with the much smaller relative difference (dividing by the corresponding combined error) between any combination of r_s for np from Eq. (6.24) and r_{pp} and r_{nn} from Eqs. (8.5) and (8.6). The isolated π^0 exchange eigenvalues h_0 , h_{pp} , and h_{nn} , then, are even more sensitive to CSB and CIB than are the effective ranges.

ACKNOWLEDGMENTS

I would like to thank R. Chrien, S. U. Chung, and L. Trueman of BNL, and G. Hale of Los Alamos, for informative discussions. I am grateful to S. Borzakov of JINR, Dubna, Russia, for drawing my attention to his and other works. I would also like to thank L. Littenberg for his assistance. This work was supported by the United States Department of Energy, under Contract No. DE-AC02-98CH10886.

-
- [1] E. Wigner, Z. f. Physik **83**, 253 (1933)
 - [2] H. A. Bethe and R. F. Bacher, Rev. Mod. Phys. **8**, 82 (1936)
 - [3] J. M. Blatt and J. D. Jackson, Phys. Rev. **76**, 18 (1949)
 - [4] H. A. Bethe, Phys. Rev. **76**, 38 (1949)
 - [5] S. ichi Ando and C. H. Hyun, Phys. Rev. C **72**, 14008 (2005)
 - [6] D. B. Kaplan, Nucl. Phys. **B494**, 471 (1997)
 - [7] J.-W. Chen, G. Rupak, and M. J. Savage, Phys. Lett. **B464**, 1 (1999)
 - [8] S. Fleming, T. Mehen, and I. W. Stewart, Nucl. Phys. **A677**, 313 (2000)
 - [9] S. R. Beane and M. J. Savage, Nucl. Phys. **A694**, 511 (2001)
 - [10] S. Ando, R. H. Cyburt, S. W. Hong, and C. H. Hyun, Phys. Rev. C **74**, 25809 (2006)
 - [11] A. D. Martin and T. D. Spearman, *Elementary Particle Theory* (North-Holland, Amsterdam, 1970)
 - [12] R. W. Hackenburg, Phys. Rev. C **73**, 044002 (2006)
 - [13] J. D. Jackson and J. M. Blatt, Rev. Mod. Phys. **22**, 77 (1950)
 - [14] J. M. Blatt and V. F. Weisskopf, *Theoretical Nuclear Physics* (John Wiley & Sons, Inc. New York, 1952)
 - [15] M. Jacob and G. C. Wick, Ann. Phys. (NY) **7**, 404 (1959), see also [11], pp. 123-4.
 - [16] L. P. Kok, Phys. Rev. Lett. **45**, 427 (1980)
 - [17] S. B. Borzakov, Phys. At. Nucl. **57**, 488 (1994)
 - [18] P. F. Bedaque, H.-W. Hammer, and U. van Kolck, Phys. Rev. C **58**, R641 (1998)
 - [19] While the model presented here says nothing of the dibaryon state and its “internal workings”, if an on-shell dibaryon (i.e., the deuteron) were modeled as a series of off-shell np loops with pion exchange, then π^\pm exchange would enhance the wavefunction in the triplet state, but attenuate it in the singlet state, possibly to the point where the singlet state has no amplitude as a final state in some reaction, even though its corresponding scattering pole is below the np mass [12, 16]. Thus, the same conclusion with respect to the existence of a bound state and the sign of the corresponding scattering length *might* be reached with this model as with ERT. Indeed, this attenuation of the singlet could be an even more compelling argument against the existence of a singlet bound state, because causality arguments [24], and the introduction of time-dependence, can be used to argue in favor of such a state, which would decay through $M1$ to the bound triplet with a lifetime of about 10^{-10} sec.
 - [20] E. Konopinski, *The Theory of Beta Radioactivity* (Oxford on the Clarendon Press, 1966)
 - [21] J. R. Bergervoet, P. C. van Campen, W. A. van der Sanden, and J. J. de Swart, Phys. Rev. C **38**, 15 (1988)
 - [22] L. Mathelitsch and B. J. VerWest, Phys. Rev. C **29**, 739 (1984)
 - [23] G. A. Miller, M. K. Neftkens, and I. Šlaus, Phys. Rep. **194**, 1 (1990)
 - [24] H. M. Nussenzveig, *Causality and Dispersion Relations* (Academic Press, 1972)