

Performance Analysis of Inband FD-D2D Communications with Imperfect SI Cancellation for Wireless Video Distribution

Mansour Naslcheraghi^{1,*}, *Member, IEEE*

Seyed Ali Ghorashi^{1,2}, *Senior Member, IEEE*, Mohammad Shikh-Bahaei³, *Senior Member, IEEE*

1. Department of Electrical Eng., Shahid Beheshti University, G.C. Tehran, Iran

2. Cyberspace Research Institute, Shahid Beheshti University, G.C. Tehran, Iran

3. Centre for Telecommunications Research, King's College London, UK

m.naslcheraghi@mail.sbu.ac.ir, a_ghorashi@sbu.ac.ir, m.sbahaei@kcl.ac.uk

Abstract—Tremendous growing demand for high data rate services is the main driver for increasing traffic in wireless cellular networks. Device-to-Device (D2D) communications have recently been proposed to offload data via direct communications by bypassing cellular base stations (BSs). Such an offloading schemes increase capacity and reduce end-to-end delay in cellular networks and help to serve the dramatically increasing demand for high data rate. In this paper, we aim to analyze inband full-duplex (FD) D2D performance for the wireless video distribution by considering imperfect self-interference (SI) cancellation. Using tools from stochastic geometry, we analyze outage probability and spectral efficiency. Analytic and simulation results are used to demonstrate achievable gain against its half-duplex (HD) counterpart.

Index Terms—stochastic geometry, D2D, outage probability, full-duplex, video distribution.

I. INTRODUCTION

Increasing demand for high data rate and live video streaming in cellular networks has attracted researchers' attention to cache-enabled cellular network architectures [1]. These networks exploit D2D communications as a promising technology of 5G heterogeneous networks, for cellular video distribution. In a cellular content delivery network assisted by D2D communications, user devices can capture their desired contents, either via cellular infrastructure or via D2D links from other devices in their vicinity. Recently, several studies in both content placement policies and delivery strategies are conducted to minimize the downloading time, and to maximize the overall network throughput in terms of rate and area spectral efficiency. From the content placement perspective of view, contents can be placed on collaborative nodes (user devices) formerly, either according to a predefined caching policy (reactive caching) [2], or more intelligently, according to statistics of user devices' interest (proactive caching) [3]. Higher layer protocols for resource allocation and scheduling have been studied for LTE and WiFi networks with half duplex transceivers [4]–[7]. In contrast with device-centric caching policy, cluster-centric caching policy is proposed in [8] to maximize area spectral efficiency. The main idea in [8] is to place the content in each cluster in order to maximize the

collective performance of all devices. Most of conventional architectures of wireless video distribution schemes in both wireless cellular and D2D opportunities, are based on half-duplex (HD) transmission and, recently full-duplex (FD) capability and its advantages in wireless video distribution with D2D opportunities has been investigated in [9]. It is shown that FD capability can promise near double spectral efficiency, providing self-interference (SI) is entirely canceled. Recent advances in FD radio design [10], materialized by advanced signal processing techniques that can suppress SI at the receiver, have enabled simultaneous transmission and reception over the same frequency band, which is called inband FD communication. Our main contribution in this paper is analyzing the performance of the FD-enabled D2D opportunities in a cache-enabled cellular network, by employing stochastic geometry that captures physical layer characteristics of an ultra dense network. Details along with the main contributions are as follows.

- We propose new system model based on Poisson point process (PPP) to characterize the performance of the system, in terms of closed form expressions of the outage probability and per link spectral efficiency.
- Despite [9] in which perfect SI cancellation considered, in this paper, we consider imperfect SI cancellation that have major impact on FD radios performance.
- Despite [11] in which HD/FD collaboration probabilities are derived in a uniformly distributed network, in this paper, we provide new analysis for HD/FD collaboration probabilities that captures the extremely random nature of a stochastic network.

Extensive simulations are used to verify analytic results, to prove achievable gain of FD-enabled opportunities in an ultra dense network against its HD counterpart. The remainder of this paper is organized as follows. In section II, system model is clarified. Section III provides the analysis for HD/FD collaboration probabilities. Section IV provides performance analysis of the system. Section V provides analytic and simulation results, and finally section VI concludes the paper.

II. SYSTEM MODEL

A. Network and Channel Model

We consider an in-band overlay spectrum access strategy in which part of cellular spectrum allocated for D2D communications, and therefore there is no interference between D2D and cellular communications [12]. All user devices within cell area have capability of operating in FD mode and are under full control of the BS. We also assume that self-interference (SI) cancellation allows the FD radios to transmit and receive simultaneously over the same time/frequency. Both analog and digital SI cancellation methods can be used to partially cancel the SI. However, in practice, it is difficult or even impossible to cancel the SI, perfectly. The SI in FD nodes is assumed to be canceled imperfectly with residual self-interference-to-power ratio β , where $0 \leq \beta \leq 1$. The parameter β denotes the amount of SI cancellation. When $\beta = 0$, there is perfect SI cancellation, and when $\beta = 1$, there is no SI cancellation.

A Poisson point process (PPP) Ψ is considered to model the UEs with the intensity of λ . For D2D links, standard power-law path-loss model is considered in which the signal power decays at the rate of $r^{-\alpha}$, where $\alpha > 2$ is the path-loss exponent. For FD-D2D links, the channel between FD cooperative nodes are reciprocal and hence the path-loss exponent for both links in FD-D2D mode is the same. Independent Rayleigh fading with unit mean is assumed between any D2D pair. D2D transmitters are transmitting with fixed power ρ_d .

B. Caching Model

Denote the set of popular video contents as $\mathbf{V} = \{v_1, v_2, \dots, v_m\}$ with size m . Each user has a unique identity number ω . We use Zipf distribution for modeling the popularity of video contents [13] and thus, the popularity of the cached video content v_ω cached in user u_i , is inversely proportional to its rank:

$$f_{i\omega}(\gamma_r, m) = \left(i^{\gamma_r} \sum_{j=1}^m j^{-\gamma_r} \right)^{-1}, \quad 1 \leq i \leq m. \quad (1)$$

Zipf exponent γ_r is skew exponent that characterizes the distribution by controlling the popularity of contents for a given library size, i.e., m . Assuming each user have a considerable storage to cache video contents, we provide *optimal* caching policy for content placement strategy in UEs' storage. In this mechanism, contents are placed in users' caches in advance in which each user with a considerable storage capacity can cache a subset of contents $\mathbf{F}_\ell \subset \mathbf{V}$ from the library, i.e., $\mathbf{F}_\ell = \{f_{\ell 1}, f_{\ell 2}, \dots, f_{\ell \mathfrak{X}}\}$, $\mathfrak{X} \leq m$ and there is no overlap between users' caches, i.e., $\mathbf{F}_p \cap \mathbf{F}_q = \emptyset$. Assuming each user has an identity number, in this mechanism, h top cached at the first user ($\ell = 1$), h second cached at the second user ($\ell = 2$), etc.

We assume that a fraction of users with intensity $\mu\lambda$ are making request at the same time. We call $\mu \rightarrow 0$ as *Low Load* scenario which means few users making request

and call $\mu \rightarrow 1$ as *High Load* scenario which means all users demand content at the same time. Each user randomly requests a content from the library randomly, and according to Zipf distribution with exponent γ_r . Although, the signaling mechanisms do not affect our analysis in this work, however, efficient D2D discovery mechanisms can be adopted to discover D2D pairs in an underlay cellular scenario [14]. According to the information of caches and UEs' requests, from D2D node establishment point of view, there are two different possible configurations for a D2D collaborating node; (i) half-duplex D2D (HD-D2D) mode with probability of \mathcal{P}_{HD} , in which an arbitrary user node within network can transmit a demanding video content to its respective receiver and (ii) full-duplex D2D (FD-D2D) mode with probability of \mathcal{P}_{FD} , in which any arbitrary node can operate in FD mode to receive its desired content and simultaneously serve for demanding video content at same time/frequency band (inband FD-D2D). According to Slivnyak's theorem [15], the statistics observed at any arbitrary random point of PPP is the same as those considered at the origin. Hence, in the analysis sections, we consider a typical receiver at the origin and provide analysis for the typical user. According to this, Since the receivers and their density do not affect our main analysis, the cases of interests, namely, \mathcal{P}_{HD} and \mathcal{P}_{FD} , will be derived just by considering transmitters' intensities across the entire network. Now, according to *Thinning Theorem* [15], the caching nodes storing video contents can be modeled as the independent PPP in two different cases as follows:

- An independent PPP Φ_{HD} with intensity $\mu\mathcal{P}_{\text{HD}}\lambda$. In this case, all transmitting nodes are operating in HD mode.
- An independent PPP Φ_{FD} with intensity $\mu\mathcal{P}_{\text{FD}}\lambda$. In this case, all transmitting nodes are operating in FD mode.

TABLE I
SUMMARY OF NOTATION

Notation	Description
\mathbf{V}	Video Content Library
v_i	i th video content in library
m	Library size
γ_r	Requesting Zipf exponent
\mathbf{F}_ℓ	Cached contents in user u_ℓ
\mathfrak{X}	Number of cached contents per user
$f_{\ell i}$	ℓ th file cached in i th user
μ	Fraction of the users ($0 \leq \mu \leq 1$)
δ	D2D operation mode; $\delta \in \{\text{HD}, \text{FD}\}$
Υ^δ	SINR in receiver of interest by D2D operation mode δ
ρ_d	D2D transmit power
ρ_r	Received power
$\mathcal{I}_{d,\delta}$	Interference from DUEs in mode δ on the receiver of interest
β	SI cancellation factor
α	path-loss exponent for D2D links
λ	UEs density
λ_a	Interfering CUEs density
Φ	PPP constituted by the UEs
Ψ	PPP constituted by the macro BSs
h	Rayleigh fading channel gain
σ^2	Noise power
$\mathbb{1}_{\{\cdot\}}$	Indicator function
\mathcal{R}_d	Distance from typical receiver to its transmitter
θ_d	SINR threshold for D2D communication

III. ANALYZING HD/FD COLLABORATION PROBABILITIES

Denoting $\mathcal{P}(i)$ as the popularity of the cached contents at u_i , according to the described caching policy in II-B, we have

$$f(i) = \sum_{\omega=1}^{\mathfrak{X}} f_{i\omega}(\gamma_r, m), \quad (2)$$

where $f_{i\omega}(\gamma_c, m)$ is as in eq (1). For given N users, we define f_{hit} as the hitting probability which denotes total popularity of contents cached in all users and can be defined as

$$f_{\text{hit}} = \sum_{i=1}^N f(i). \quad (3)$$

By using *Thinning theorem* [15], in the following lemma, we obtain the expected number of nodes within a circle region which are considered as demanding users, and consequently can potentially operate in D2D communications. This means that the density of nodes which are considered as demanding users is $\mu\lambda$ as described in section II.

Lemma III.1. *In a PPP network, the expected number of nodes denoted by N within a ball of radius R , is $N = \mu\lambda\pi R^2$.*

Proof. By taking expectation of the Poisson distributed random variable N , where the probability density function (PDF) of the Poisson distribution is $\frac{e^{-\mu\lambda A}(\mu\lambda A)^N}{N!}$, we can get $\mathbb{E}[N] = \mu\lambda A$, where A is the area of the region and in our case it is $A = \pi R^2$. \square

Since the number of nodes is an integer value, we round N toward positive infinity in lemma III.1. Now, by considering the expected value of N , we can define the following propositions for a δ -D2D network, where $\delta \in \{\text{HD}, \text{FD}\}$.

Proposition 1. *In a wireless δ -D2D enabled network with optimal caching policy, described in section II, the probability that a user operates in δ mode, denoted by \mathcal{P}_δ , can be defined as*

$$\mathcal{P}_\delta = \sum_{i=1}^N \mathcal{Q}_\delta(i) A(i) f(i), \quad (4)$$

where,

$$A(i) = \sum_{n=1}^{N-1} \binom{N-1}{n} (f(i))^n (1-f(i))^{N-n-1}, \quad (5)$$

$$\mathcal{Q}_{\text{HD}}(i) = 1 - (f_{\text{hit}} - f(i)), \quad (6)$$

$$\mathcal{Q}_{\text{FD}}(i) = f_{\text{hit}} - f(i). \quad (7)$$

Proof. See Appendix A. \square

IV. PERFORMANCE ANALYSIS

First, we define the following indicator function $\mathbb{1}_\delta$ to simplify the upcoming expressions, i.e., $\mathbb{1}_\delta = \begin{cases} 1 & ; \delta = \text{FD} \\ 0 & ; \delta = \text{HD} \end{cases}$

A. SINR Analysis

For the δ -D2D inband overlay cellular system described in section II, the experienced signal-to-interference-plus-noise ratio (SINR), denoted by Υ^δ , at receiver of interest located at the origin, can be defined as

$$\Upsilon^\delta = \frac{\rho_r}{\sigma^2 + \mathcal{I}_{d,\delta} + \mathbb{1}_\delta(\beta\rho_d)}, \quad (8)$$

where $\rho_r = \rho_d h \mathcal{R}_d^{-\alpha}$, and

$$\mathcal{I}_{d,\delta} = \sum_{z_i \in \Phi_\delta \setminus \{z_o\}} \rho_d h_i \|z_i\|^{-\alpha}. \quad (9)$$

B. Laplace Transform of the Interferences

In this subsection, we aim to derive Laplace transform of the interference $\mathcal{I}_{d,\delta}$ in eq. (9).

Lemma IV.1. *Laplace transform of the interference in eq. (9) can be written as*

$$\mathcal{L}_{\mathcal{I}_{d,\delta}}(s) = \exp\left(\frac{-2\pi^2}{\alpha} \mu \mathcal{P}_\delta \lambda (s\rho_d)^{\frac{2}{\alpha}} \csc\left(\frac{2}{\alpha}\pi\right)\right), \quad (10)$$

where $\csc(x) = \frac{1}{\sin(x)}$.

Proof. See Appendix B. \square

C. Outage Probability

Theorem IV.2. *For an inband-overlay δ -D2D network described in section II, the outage probability on cellular and D2D links denoted by \mathbb{Q}_o can be calculated as*

$$\begin{aligned} \mathbb{Q}_o(\lambda, \theta_d, \alpha) &= \mathbb{P}(\Upsilon^\delta \leq \theta_d) \\ &= 1 - \mathcal{J}(\theta_d, \rho_d, \beta, \alpha) \mathcal{L}_{\mathcal{I}_{d,\delta}}\left(\frac{\theta_d \mathcal{R}_d^\alpha}{\rho_d}\right). \end{aligned} \quad (11)$$

where, $\mathcal{J}(\theta_d, \rho_d, \beta, \alpha) = \exp\left(\frac{-\theta_d \mathcal{R}_d^\alpha (\sigma^2 + \mathbb{1}_\delta(\beta\rho_d))}{\rho_d}\right)$,

Proof. See Appendix C. \square

D. Spectral Efficiency

Theorem IV.3. *In the δ -D2D enabled cellular network, the spectral efficiency of a D2D link denoted by \mathcal{S}_δ , can be calculated as*

$$\mathcal{S}_\delta = \frac{\kappa}{\ln(2)} \int_0^\infty \frac{e^{\frac{-(\sigma^2 + \mathbb{1}_\delta(\beta\rho_d)) \mathcal{R}_d^\alpha}{\rho_d} \tau}}{1 + \tau} \mathcal{L}_{\mathcal{I}_{d,\delta}}\left(\frac{\tau \mathcal{R}_d^\alpha}{\rho_d}\right) d\tau. \quad (12)$$

where, $\kappa = \begin{cases} 1 & ; \delta = \text{HD} \\ 2 & ; \delta = \text{FD} \end{cases}$

Proof. See Appendix D. \square

E. Special Cases

1) $\alpha = 4$:

Corollary IV.3.1. *When $\alpha = 4$, the Laplace transform can be simplified as*

$$\mathcal{L}_{\mathcal{I}_{d,\delta}}(s) = \exp\left(\frac{-\pi^2}{2} \mu \mathcal{P}_\delta \lambda \sqrt{s\rho_d}\right). \quad (13)$$

Proof. By substituting $\alpha = 4$ in eq. (10), we can the expression in eq. (13). \square

The interference power dominates background noise. Hence, background noise can often be neglected, i.e., $\sigma^2 = 0$.

2) *Interference limited regime, ($\alpha = 4$) and Perfectly Canceled SI:*

Corollary IV.3.2. *If $\sigma^2 = 0$, $\alpha = 4$ and $\beta = 0$, then the spectral efficiency in eq. (12) can be directly solved, and the final expression will be*

$$S_\delta = \frac{\kappa}{\ln(2)} [\pi - 2Si(T)] \sin(T) - 2ci(T) \cos(T), \quad (14)$$

where, $T = -\frac{\pi^2}{2} \mu \mathcal{P}_\delta \lambda \mathcal{R}_d^2$, and $Si(x) = \int_0^x \frac{\sin(t)}{t} dt$, $ci(x) = -\int_x^\infty \frac{\cos(t)}{t} dt$, respectively, are standard Sine and Cosine special integral functions, respectively.

Proof. By directly using the formula [16] $\int_0^\infty \frac{e^{-\sqrt{u}} du}{u+\psi} = [\pi - 2Si(\sqrt{\psi})] \sin(\sqrt{\psi}) - 2ci(\sqrt{\psi}) \cos(\sqrt{\psi})$, we get the final expression. \square

V. RESULTS AND DISCUSSIONS

Fig. 1 demonstrates collaboration probabilities versus λ for HD and FD modes, for different Zipf exponents. For lower densities, users' demands mostly can be captured via HD collaboration. However, When the density increases, FD collaboration outperforms HD one, because, for any arbitrary node, the probability of finding users' demand within vicinity increases. In other words, due to increasing network, cache hit probability increases which is directly relates to successful cache hits. Zipf exponent in Fig. 1 plays crucial role, so that the high redundancy in the contents popularity, i.e., most popular contents capture majority of the interests, leads to multiple requests to the same content. By increasing network density, due to the increasing the number of interfering transmitters, for a given D2D link SINR threshold (θ_d), the outage probability for both HD and FD modes increases (Fig. 2). The impact of the parameter μ is clear since it accounts for the density of demanding users which leads to increasing transmitters and consequently increasing outage probability in both HD and FD modes. The main difference between HD and FD mode is because of SI cancellation factor β which have major impact on FD performance. We demonstrate the impact of the parameter β in Fig. 3. Typical values for efficient digital and analog SI cancellation in FD radios reported by [10] which is around 10^{-5} and 10^{-6} , i.e., -50 dB and -60 dB. AS can be seen from Fig. 3, better SI cancellation factor (lower β) can increase FD radios performance and consequently decrease outage probability of FD mode. Outage probability's behavior for the system threshold θ_d is clear since increasing θ_d means guaranteeing D2D link quality for a successful decoding and demodulation at receivers. The impact of parameter μ in outage probability by considering different system SINR thresholds in Fig. 4 is similar to Fig. 2. Fig. The spectral efficiency of the D2D link is demonstrated in Fig. 5 for different values of parameter β . As can be seen from this

figure, FD mode's performance converges to double against its HD counterpart, i.e., better SI cancellation factor (lower β) can theoretically double the spectral efficiency of an FD link. In higher densities, due to higher interference, spectral efficiency for both HD and FD modes decreases.

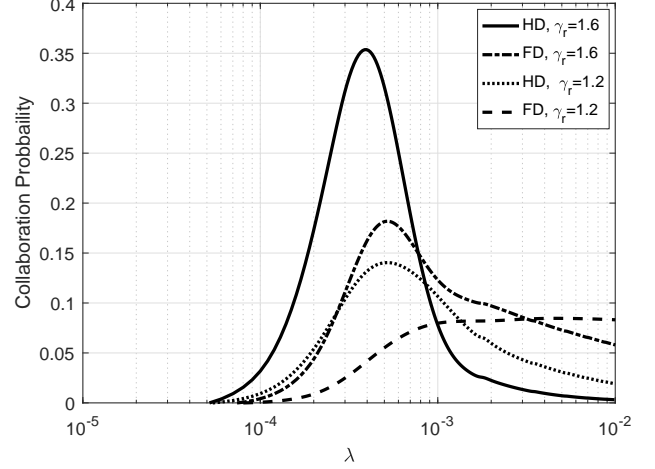


Fig. 1. Collaboration Probability versus λ for $\mu = 0.3$.

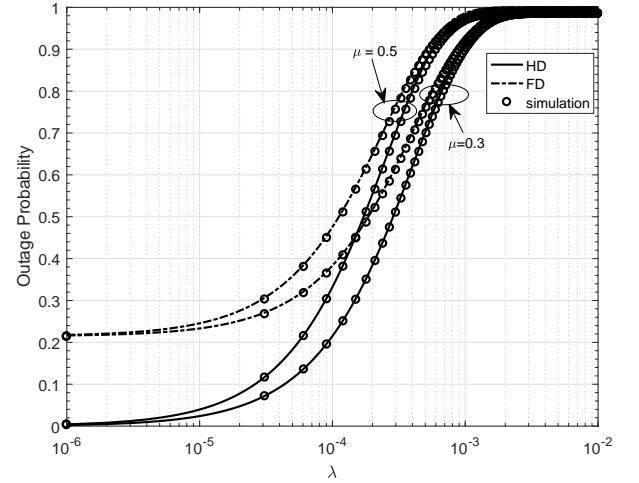


Fig. 2. Outage probability versus λ for $\gamma_r = 1.2$, $\beta = 10^{-5}$, $\theta_d = 10$ dBm.

VI. CONCLUSION

In this paper, we analyzed the performance of the FD-enabled D2D network for the wireless video distribution. While FD radios can leads to more satisfaction in users' demand, analytic and simulation results confirms that there is a tradeoff between outage probability and the spectral efficiency; in which that FD radios suffers from the SI and hence leads to higher outage probability, while it can potentially double the spectral efficiency if a better SI cancellation factor is employed.

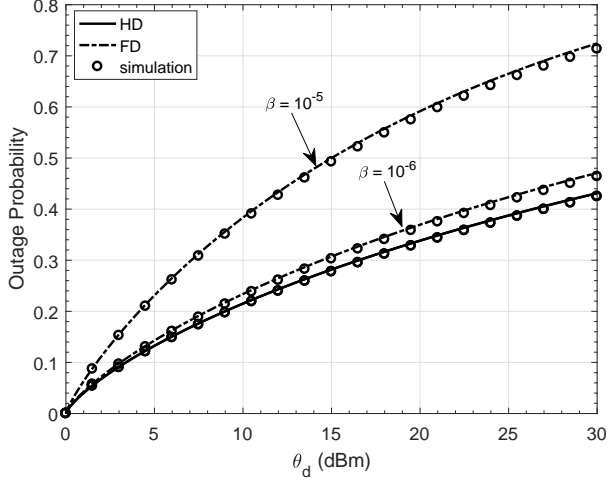


Fig. 3. Outage probability versus θ_d for $\mu = 0.3$, $\gamma_r = 1.2$, $\lambda = 10^{-3}$.

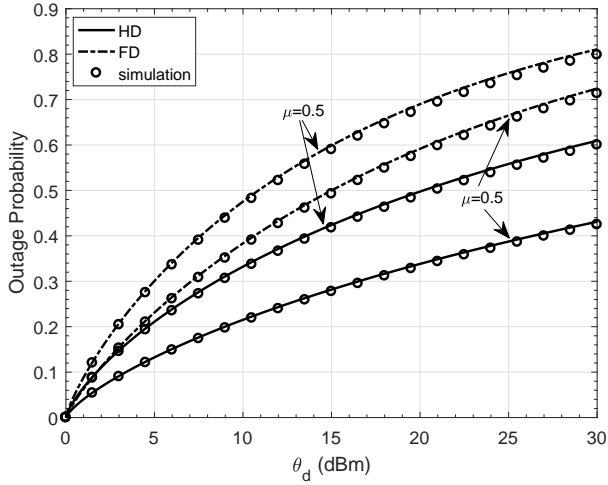


Fig. 4. Outage probability versus θ_d for $\gamma_r = 1.2$, $\beta = 10^{-5}$, and $\lambda = 10^{-3}$.

APPENDIX A PROOF OF PROPOSITION 1

We define $\mathcal{P}_{\delta|i}$ which is conditioned on cached contents on user u_i , as the probability that user u_i can potentially operate in δ mode. We also define $\mathcal{Q}_{\delta}(i)$ as the probability that u_i 's request cannot be served ($\delta = \text{HD}$) or can be served ($\delta = \text{FD}$), and $\Lambda(i)$ as the probability that u_i can serve for at least one user's demand. Since the requests of contents are identically and independent distributed (i.i.d) at each user, we can say

$$\mathcal{P}_{\delta|i} = \mathcal{Q}_{\delta}(i)\Lambda(i). \quad (15)$$

From the explanations in section II, we can observe that

$$\mathcal{Q}_{\text{HD}}(i) = 1 - (f_{\text{hit}} - f(i)), \quad (16)$$

$$\mathcal{Q}_{\text{FD}}(i) = f_{\text{hit}} - f(i). \quad (17)$$

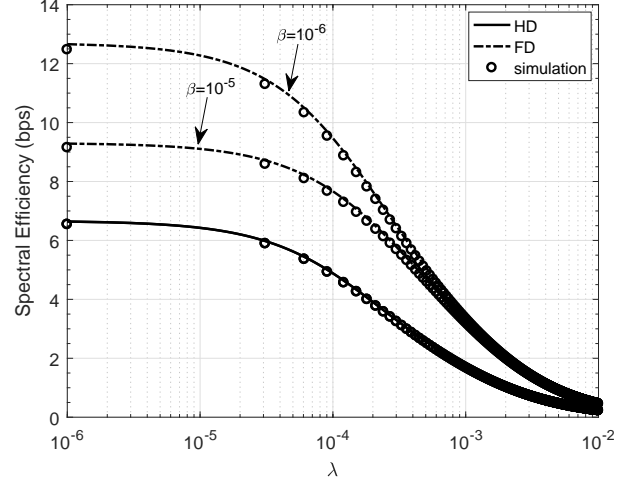


Fig. 5. Spectral Efficiency versus λ for $\mu = 0.3$, $\gamma_r = 1.2$.

Now, given N users and assuming user u_i caches contents with popularity $f(i)$ as in eq. (2), and excluding user u_i from N users, the number of requests for cached contents at user u_i is a random variable denoted by n and follows binomial distribution with parameters $N - 1$ and $f(i)$, i.e., $n \sim \mathcal{B}(N - 1, f(i))$. Since, u_i can serve for multiple requests at the same time, it can be easily shown that

$$\Lambda(i) = \sum_{n=1}^{N-1} \binom{N-1}{n} (f(i))^n (1 - f(i))^{N-n-1}. \quad (18)$$

By substituting eqs. (16, 17 and 18) in eq. (15), we obtain final expression for $\mathcal{P}_{\delta|i}$ in eq. (15). Given N users, the probability of that an arbitrary user among N users, can operate in δ -D2D mode, denoted by $\mathcal{P}_{\delta|N}$, can be obtained by taking expectation over all possible values for i . Therefore we have $\mathcal{P}_{\delta|N} = \sum_{i=1}^N \mathcal{P}_{\delta|i} f(i)$, which completes the proof.

APPENDIX B PROOF OF LEMMA IV.1

$$\begin{aligned} \mathcal{L}_{\mathcal{I}_{d,\delta}}(s) &= \mathbb{E}_{\mathcal{I}_{d,\delta}}[e^{-s\mathcal{I}_{d,\delta}}] \\ &= \mathbb{E}_{\mathcal{I}_{d,\delta}} \left[\exp \left(\sum_{z_i \in \Phi_{\delta}} -s\rho_d h_i \|z_i\|^{-\alpha} \right) \right] \\ &= \mathbb{E}_{z_i, h_i} \left[\prod_{z_i \in \Phi_{\delta}} \exp \left(-s\rho_d h_i \|z_i\|^{-\alpha} \right) \right] \\ &= \mathbb{E}_{\Phi_{\delta}} \left[\prod_{z_i \in \Phi_{\delta}} \mathbb{E}_{h_i} \left[\exp \left(-s\rho_d h_i \|z_i\|^{-\alpha} \right) \right] \right] \\ &\stackrel{(a)}{=} \mathbb{E}_{\Phi_{\delta}} \left[\prod_{z_i \in \Phi_{\delta}} \left(\int_0^{\infty} e^{-s\rho_d h_i \|z_i\|^{-\alpha}} e^{-h_i} dh_i \right) \right] \\ &= \mathbb{E}_{\Phi_{\delta}} \left[\prod_{z_i \in \Phi_{\delta}} \frac{1}{1 + s\rho_d \|z_i\|^{-\alpha}} \right] \end{aligned}$$

$$\begin{aligned}
&\stackrel{(b)}{=} \exp \left(-\mu \mathcal{P}_\delta \lambda \int_0^\infty \int_0^{2\pi} \left[1 - \frac{1}{1 + s\rho_d r^{-\alpha}} \right] r dr d\phi \right) \\
&\stackrel{(c)}{=} \exp \left(-2\pi \mu \mathcal{P}_\delta \lambda \int_0^\infty \left(\frac{1}{1 + (s\rho_d)^{-1} r^\alpha} \right) r dr \right) \\
&\stackrel{(d)}{=} \exp \left(\frac{-2\pi \mu \mathcal{P}_\delta \lambda (s\rho_d)^{\frac{2}{\alpha}}}{\alpha} \underbrace{\int_0^\infty \frac{u^{\frac{2}{\alpha}-1} du}{1+u}}_{\Theta} \right) \\
&\stackrel{(e)}{=} \exp \left(\frac{-2\pi^2}{\alpha} \mu \mathcal{P}_\delta \lambda (s\rho_d)^{\frac{2}{\alpha}} \csc\left(\frac{2}{\alpha}\pi\right) \right), \quad (19)
\end{aligned}$$

where (a) follows Rayleigh fading channel model which is exponential distribution with unit mean, i.e., $h \sim \exp(1)$, (b) follows using probability generating functional (PGFL) of a PPP and (c) follows the density of process Φ_δ which is defined in section II, (d) follows substituting variable $u = (s\rho_d)^{-1} r^\alpha$, and (e) is direct solution for integral Θ from the table [16, 3.241 eq. (2)] , i.e., $\int_0^\infty \frac{u^{\psi-1} du}{1+u^\zeta} = \frac{\pi}{\zeta} \csc\left(\frac{\psi\pi}{\zeta}\right) \operatorname{Re}\{\zeta\} > \operatorname{Re}\{\psi\} > 0$.

APPENDIX C PROOF OF THEOREM IV.2

$$\begin{aligned}
\mathbb{P}(\Upsilon^\delta \leq \theta_d) &= \mathbb{P}\left(\frac{\rho_r}{\sigma^2 + \mathcal{I}_{d,\delta} + \mathbb{1}_\delta(\beta\rho_d)} \leq \theta_d\right) \\
&= \mathbb{P}(\rho_d h \mathcal{R}_d^\alpha \leq \theta_d (\sigma^2 + \mathcal{I}_{d,\delta} + \mathbb{1}_\delta(\beta\rho_d))) \\
&= \mathbb{P}\left(h \leq \frac{\theta_d \mathcal{R}_d^\alpha}{\rho_d} (\sigma^2 + \mathcal{I}_{d,\delta} + \mathbb{1}_\delta(\beta\rho_d))\right) \\
&\stackrel{(a)}{=} 1 - e^{-\frac{\theta_d \mathcal{R}_d^\alpha}{\rho_d} (\sigma^2 + \mathcal{I}_{d,\delta} + \mathbb{1}_\delta(\beta\rho_d))} \\
&= 1 - e^{-\frac{\theta_d \mathcal{R}_d^\alpha (\sigma^2 + \mathbb{1}_\delta(\beta\rho_d))}{\rho_d}} \mathcal{L}_{\mathcal{I}_{d,\delta}}\left(\frac{\theta_d \mathcal{R}_d^\alpha}{\rho_d}\right),
\end{aligned}$$

where (a) follows Rayleigh fading channel model which is exponential distribution with unit mean, i.e., $h \sim \exp(1)$.

APPENDIX D PROOF OF THEOREM IV.3

It is clear that inband FD mode provides two simultaneously links at the same time/frequency, while HD mode provides single link between a D2D pair. We assume that channels in both links of the FD mode are reciprocal, hence we denote κ as the number of links for each mode as in eq. (12). Now, according to the Shannon-Hartley theorem, we have

$$\begin{aligned}
\mathcal{S}_\delta &= \kappa \mathbb{E}[\log_2(1 + \Upsilon^\delta)] \\
&= \kappa \int_0^\infty \mathbb{P}(\log_2(1 + \Upsilon^\delta) \geq t) dt \\
&= \kappa \int_0^\infty \mathbb{P}(\Upsilon^\delta \geq 2^t - 1) dt \\
&= \kappa \int_0^\infty \mathbb{P}\left(\frac{\rho_r}{\sigma^2 + \mathcal{I}_{d,\delta} + \mathbb{1}_\delta(\beta\rho_d)} \geq 2^t - 1\right) dt \\
&\stackrel{(a)}{=} \kappa \int_0^\infty \mathbb{P}\left(h \geq \frac{2^t - 1}{\rho_d \mathcal{R}_d^{-\alpha}} (\sigma^2 + \mathcal{I}_{d,\delta} + \mathbb{1}_\delta(\beta\rho_d))\right) dt
\end{aligned}$$

$$\begin{aligned}
&\stackrel{(b)}{=} \kappa \int_0^\infty e^{-\frac{(2^t-1)(\sigma^2 + \mathbb{1}_\delta(\beta\rho_d))}{\rho_d \mathcal{R}_d^{-\alpha}}} e^{-\frac{2^t-1}{\rho_d \mathcal{R}_d^{-\alpha}} (\mathcal{I}_{d,\delta})} dt \\
&= \kappa \int_0^\infty e^{-\frac{(2^t-1)(\sigma^2 + \mathbb{1}_\delta(\beta\rho_d))}{\rho_d \mathcal{R}_d^{-\alpha}}} \mathcal{L}_{\mathcal{I}_{d,\delta}}\left(\frac{2^t-1}{\rho_d \mathcal{R}_d^{-\alpha}}\right) dt \\
&\stackrel{(c)}{=} \frac{\kappa}{\ln(2)} \int_0^\infty e^{-\frac{(\sigma^2 + \mathbb{1}_\delta(\beta\rho_d)) \mathcal{R}_d^\alpha \tau}{\rho_d}} \mathcal{L}_{\mathcal{I}_{d,\delta}}\left(\frac{\tau \mathcal{R}_d^\alpha}{\rho_d}\right) d\tau, \quad (20)
\end{aligned}$$

where (a) follows the substitution $\rho_r = \rho_d \mathcal{R}_d^{-\alpha}$ with simple manipulations, (b) follows Rayleigh fading channel model which is modeled with the random variable h with the exponential distribution of unit mean, and finally by using the substitution $(2^t - 1) \rightarrow \tau$ in (c), and simple manipulations, we get the final results which completes the proof.

REFERENCES

- [1] Golrezaei, Negin, et al. "Femtocaching and device-to-device collaboration: A new architecture for wireless video distribution." *IEEE Communications Magazine* 51.4 (2013): 142-149.
- [2] Malak, Derya, Mazin Al-Shalash, and Jeffrey G. Andrews. "Optimizing content caching to maximize the density of successful receptions in device-to-device networking." *IEEE Transactions on Communications* 64.10 (2016): 4365-4380.
- [3] Bastug, Ejder, Mehdi Bennis, and Mérouane Debbah. "Living on the edge: The role of proactive caching in 5G wireless networks." *IEEE Communications Magazine* 52.8 (2014): 82-89.
- [4] Shadmand, Amir, and Mohammad Shikh-Bahaei. "Multi-user time-frequency downlink scheduling and resource allocation for LTE cellular systems." *Wireless Communications and Networking Conference (WCNC), 2010 IEEE*. IEEE, 2010.
- [5] Shadmand, Amir, and Mohammad Shikh-Bahaei. "TCP dynamics and adaptive MAC retry-limit aware link-layer adaptation over IEEE 802.11 WLAN." *Communication Networks and Services Research Conference, 2009. CNSR'09. Seventh Annual. IEEE*, 2009.
- [6] Bobarshad, Hossein, and Mohammad Shikh-Bahaei. "M/M/1 queueing model for adaptive cross-layer error protection in WLANs." *Wireless Communications and Networking Conference, 2009. WCNC 2009. IEEE*. IEEE, 2009.
- [7] Shojafard, Arman, Farhad Zarringhalam, and Mohammad Shikh-Bahaei. "Joint physical layer and data link-layer optimization of CDMA-based networks." *IEEE transactions on wireless communications* 10.10 (2011): 3278-3287.
- [8] Afshang, Mehrnaz, Harpreet S. Dhillon, and Peter Han Joo Chong. "Fundamentals of cluster-centric content placement in cache-enabled device-to-device networks." *IEEE Transactions on Communications* 64.6 (2016): 2511-2526.
- [9] Naslcheraghi, Mansour, Seyed Ali Ghorashi, and Mohammad Shikh-Bahaei. "FD device-to-device communication for wireless video distribution." *IET Communications* 11.7 (2017): 1074-1081.
- [10] Knox, Michael E. "Single antenna full duplex communications using a common carrier." *Wireless and microwave technology conference (WAMICON), 2012 IEEE 13th annual. IEEE*, 2012.
- [11] Naslcheraghi, Mansour, Seyed Ali Ghorashi, and Mohammad Shikh-Bahaei. "Full-Duplex Device-to-Device Collaboration for Low-Latency Wireless Video Distribution." *arXiv preprint arXiv:1704.03704* (2017).
- [12] Asadi, Arash, Qing Wang, and Vincenzo Mancuso. "A survey on device-to-device communication in cellular networks." *IEEE Communications Surveys and Tutorials* 16.4 (2014): 1801-1819.
- [13] Cha, Meeyoung, et al. "Analyzing the video popularity characteristics of large-scale user generated content systems." *IEEE/ACM Transactions on Networking (TON)* 17.5 (2009): 1357-1370.
- [14] Naslcheraghi, Mansour, Leila Marandi, and Seyed Ali Ghorashi. "A Novel Device-to-Device Discovery Scheme for Underlay Cellular Networks." *arXiv preprint arXiv:1702.08053* (2017).
- [15] Haenggi, Martin. *Stochastic geometry for wireless networks*. Cambridge University Press, 2012.
- [16] Jeffrey, Alan, and Daniel Zwillinger, eds. *Table of integrals, series, and products*. Academic Press, 2007.