$N\!EW\ HORIZONS$ UPPER LIMITS ON O_2 IN PLUTO'S PRESENT DAY ATMOSPHERE

J. A. KAMMER AND G. R. GLADSTONE Southwest Research Institute San Antonio, TX 78238, USA

S. A. STERN, L. A. YOUNG, C. B. OLKIN, AND A. STEFFL Southwest Research Institute Boulder, CO 80302, USA

> H. A. WEAVER Johns Hopkins Applied Physics Laboratory Laurel, MD 20723, USA

> > K. ENNICO NASA Ames Research Center Moffett Field, CA 94035, USA

AND THE New Horizons Atmospheres and Alice UV Spectrograph Teams

ABSTRACT

The surprising discovery by the *Rosetta* spacecraft of molecular oxygen (O_2) in the coma of comet 67P/Churyumov-Gerasimenko (Bieler et al. 2015) challenged our understanding of the inventory of this volatile species on and inside bodies from the Kuiper Belt. That discovery motivated our search for oxygen in the atmosphere of Kuiper Belt planet Pluto, because O_2 is volatile even at Pluto's surface temperatures. During the *New Horizons* flyby of Pluto in July 2015, the spacecraft probed the composition of Pluto's atmosphere using a variety of observations, including an ultraviolet solar occultation observed by the Alice UV spectrograph (Stern et al. 2015; Gladstone et al. 2016; Young et al. 2017). As described in these reports, absorption by molecular species in Pluto's atmosphere yielded detections of N₂, as well as hydrocarbon species such as CH₄, C₂H₂, C₂H₄, and C₂H₆. Our work here further examines this data to search for UV absorption from molecular oxygen (O₂), which has a significant cross section in the Alice spectrograph bandpass. We find no evidence for O₂ absorption, and place an upper limit on the total amount of O₂ in Pluto's atmosphere as a function of tangent height up to 700 km. In most of the atmosphere this upper limit in line of sight abundance units is $\sim 3 \times 10^{15}$ cm⁻², which depending on tangent height corresponds to a mixing ratio of 10^{-6} to 10^{-4} , far lower than in comet 67P/CG.

Keywords: planets and satellites: atmospheres — planets and satellites: individual (Pluto)

1. INTRODUCTION

In situ mass spectroscopy measurements aboard the Rosetta spacecraft at comet 67P/Churyumov-Gerasimenko(67P/CG) detected molecular oxygen (O₂), which represents the first detection of O₂ in a cometary coma (Bieler et al. 2015). Subsequently, FUV stellar occultation observations (Keeney et al. 2017) by the Rosetta Alice ultraviolet spectrograph (Stern et al. 2007) also detected O₂. The molecular oxygen in comet 67P/CG was found to be present at

KAMMER ET AL.

surprisingly high levels (several to several tens of percent relative to the line of sight column abundance of H_2O), suggesting that the O_2 is primordial, rather than the byproduct of coma chemistry, and therefore has likely been stored in the nucleus of the comet since its formation. O_2 has been found in atmospheres throughout the solar system, from terrestrial planets like Earth to icy moons such as Europa (Hall et al. 1995), and can also be found produced in the rings of Saturn (Johnson et al. 2006). However, comet 67P/CG originated in the distant reaches of the Kuiper Belt. Because such comets are theorized candidates for the building blocks of bodies like Pluto, this naturally motivates a search for molecular oxygen in the atmosphere of Pluto by making use of the datasets acquired by the *New Horizons* mission during its flyby in July 2015.

One of the powerful tools for atmospheric study on the New Horizons spacecraft is the Alice extreme-/far-ultraviolet imaging spectrograph (for a thorough instrument description, see Stern et al. 2008). This instrument has a bandpass of 52 to 187 nm, a wavelength region that is highly diagnostic for signatures of absorption by molecular species. Initial results from the analysis of a UV solar occultation of Pluto observed by this instrument yielded strong detections of both N_2 and CH_4 , detections of minor hydrocarbon species such as C_2H_2 , C_2H_4 , and C_2H_6 , as well as a measurement of the absorption by the haze that enshrouds the planet (Stern et al. 2015; Gladstone et al. 2016; Young et al. 2017). Because molecular oxygen also has significant absorption in this region of the UV (Ackerman et al. 1970; Brion & Tan 1979; Gibson et al. 1980), this work delves further into the New Horizons Alice occultation dataset with the goal of detecting or constraining the abundance of O_2 in the atmosphere of Pluto. In §2, we compare the absorption of O_2 to other species detected in the UV solar occultation, and set upper limits on O_2 line of sight column abundances as a function of tangent height. In §3, we discuss these results at Pluto within the context of *Rosetta* findings at comet 67P/CG. Finally, in §4, we consider possible explanations for the dramatic difference we observe in O_2 abundances, and suggest future observations that could improve our understanding of the prevalence of O_2 in the Kuiper Belt.

2. O_2 IN THE ULTRAVIOLET

2.1. Comparison to Other UV Absorbing Species

Figure 1 compares the general features of the UV cross-section of O_2 with other species detected in Pluto's atmosphere, including N_2 , CO, and CH₄ along with its photochemical derivatives (C_2H_2 , C_2H_4 , C_2H_6). Disentangling the combined effects of absorption by these various species can be achieved due to their distinctly different cross sections as a function of wavelength. References for these cross-sections are listed in Table 1.

Species	Name	Source
N_2	Nitrogen	Shaw et al. (1992); Heays et al. (2011)
CH_4	Methane	Lee et al. (2001); Kameta et al. (2002); Chen & Wu (2004)
CO	Carbon Monoxide	Chan et al. (1993); Visser et al. (2009); Stark et al. (2014)
C_2H_6	Ethane	Kameta et al. (1996); Lee et al. (2001); Chen & Wu (2004)
C_2H_2	Acetylene	Nakayama et al. (1964); Cooper et al. (1995); Wu et al. (2001)
C_2H_4	Ethylene	Cooper et al. (1995); Wu et al. (2004)
O_2	Oxygen	Ackerman et al. (1970); Brion & Tan (1979); Gibson et al. (1980)

Table 1. Absorption Cross-Sections of Relevant Species

Young et al. (2017) (hereafter Y17) derived line of sight abundances of N_2 , CH_4 , C_2H_2 , C_2H_4 , C_2H_6 , and a neutralabsorbing haze to match the observed Pluto occultation spectra at wavelengths from 55-65 nm and 100-185 nm. The results of Y17 provide our initial best fit models for wavelength-dependent transmission at each level in the atmosphere. We note that N_2 , the hydrocarbons, and haze together account for the bulk of all atmospheric absorption detected during the Alice ultraviolet solar occultation. Here we reanalyze this same dataset at the longer wavelength end in order to determine how much O_2 can be accommodated in a modeled atmosphere given the Alice detection limits.

As demonstrated in the top panel of Figure 2, which shows model results from Y17, followed in lower panels by modeled absorption due to O_2 fixed at 200 km altitude, we found that sensitivity to O_2 remains high despite the absorptions of other species. We tested three simple cases in which the mixing ratio of O_2 was fixed to a constant value with altitude, then calculated the effect on the atmospheric absorption in the UV, while keeping all other species abundances the same. This yielded an initial estimate of the maximum tolerable mixing ratio of O_2 . More specifically,

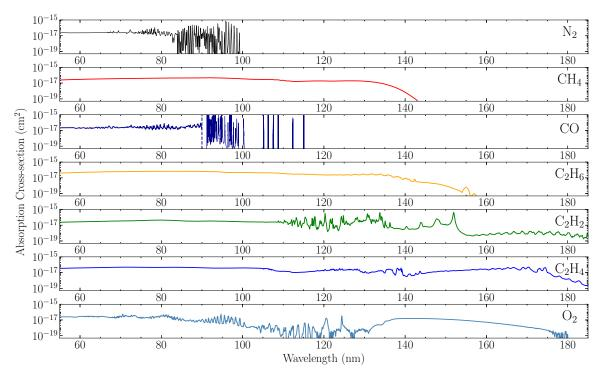


Figure 1. Absorption cross-section of O_2 in the ultraviolet compared to those of several other species found in the atmosphere of Pluto. Note that CO is represented by both low and high resolution cross-sections where available, with a transition region from low to high located at 90 nm; the other species have relatively lower resolution cross sections at the relevant temperatures. The sources for the cross-sections used in this work are compiled in Table 1.

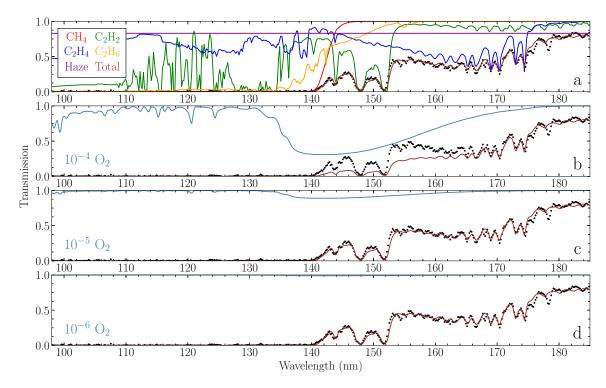


Figure 2. Effects of various assumed O_2 mixing ratios on the observed ingress Pluto solar occultation spectrum at 200 km tangent height above the surface compared to the observed spectrum at this altitude (black points). Panel a: Best fit contributions to absorption by each of the detected hydrocarbon species from Y17, and the total model transmission (brown). Panels b-d: Absorption by O_2 is added to the existing best fit model in bulk atmospheric mixing ratios of 10^{-4} , 10^{-5} , and 10^{-6} , respectively. Only O_2 mixing ratios at or below 10^{-5} remain consistent with the data at this tangent height.

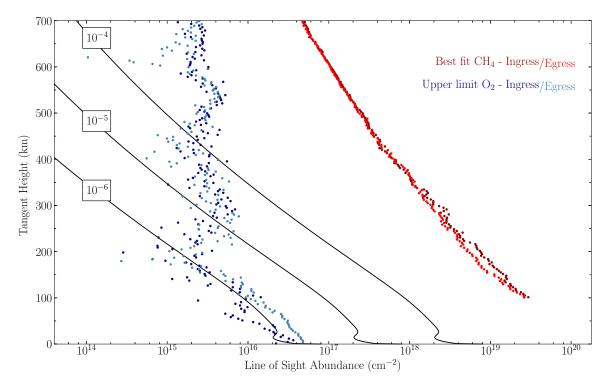


Figure 3. Profiles of the derived upper limit on the line of sight column abundances of O_2 (blue, light blue) during the Pluto solar occultation ingress (entry) and egress (exit) at tangent heights up to 700 km above the surface. Solid black lines indicate line of sight abundances equivalent to constant mixing ratios of 10^{-4} , 10^{-5} , and 10^{-6} relative to the N₂ model of Y17. The best fit values for CH₄ line of sight abundances (red, light red) from the analysis of Y17 are also shown for comparison.

when using this approach the Pluto solar occultation is sensitive to and clearly rules out absorption by O_2 at the $\sim 10^{-5}$ mixing ratio level or higher.

2.2. Vertical Profiles of Upper Limits on O_2 Abundance

We note, however, that constraints on O_2 abundances using this dataset depend upon the tangent height of the observed spectra. Because a primary physical quantity measured by the occultation is the absorbing species line of sight (LOS) column abundance (cm⁻²), we also report the O_2 LOS abundance upper limits as a function of tangent height for both ingress and egress. During this part of our analysis, the contribution to UV absorption from O_2 was added as another free parameter in a simultaneous fit to the spectra, as done in Y17. The upper limit on LOS abundance of O_2 was then derived at each tangent height based on an optimized model spectral fit, briefly summarized here (see Y17 for a full description and discussion of the procedure). Starting at a tangent height of 2000 km altitude, spectra from each level in the atmosphere were iteratively fit down toward the surface. To retrieve the parametrized line-of-sight abundances from each spectrum, the spectrum from the previous level acted as an initial guess in a weighted Levenberg-Marquardt least-squares fit to minimize the weighted sum of squared residuals, or χ^2 . The upper limits derived for LOS abundances of O_2 are shown in Figure 3.

In most of the upper atmosphere, the limit on the O_2 LOS column abundance is $\sim 3 \times 10^{15}$ cm⁻². Depending on tangent height, this LOS abundance is generally equivalent to a constant mixing ratio model of 10^{-4} at 450 km, 10^{-5} at 250 km, and 10^{-6} at 150 km, becoming smaller as the tangent height decreases. This trend significantly weakens below 150 km, because the transmission of sunlight begins to approach zero at all wavelengths that are sensitive to O_2 absorption, and thus additional O_2 absorption no longer has a significant effect on the model fit.

3. PLUTO COMPARED TO COMET 67P/CG

While the *in situ* results from the *Rosetta* mission at comet 67P/CG reported an O_2/H_2O ratio, it is far more useful at Pluto to compare the measured O_2/CO and O_2/N_2 ratios, because the temperatures in Pluto's atmosphere are too cold for H_2O to remain in gas phase but are not too cold for CO or N_2 to remain in gas phase. The relative abundances of these species in the atmosphere of Pluto and the coma of comet 67P/CG may then shed light on the provenance of the O_2 .

For comet 67P/CG, the O₂/CO ratio varied from about 0.1 to 1.0 (Bieler et al. 2015). At Pluto, the mixing ratio of CO has been most recently estimated from observations by ALMA to be 515 ± 40 ppm (Lellouch et al. 2017). Taken together with the upper limit from this work of $\sim 10^{-5}$ O₂ mixing ratio in Pluto's entire atmospheric column, this implies a Pluto O₂/CO upper limit of $\sim 2 \times 10^{-2}$. This is 5-50 times lower than the O₂/CO ratio found in the coma of comet 67P/CG.

In the case of O_2/N_2 ratios, the difference is even more extreme. For comet 67P/CG, the O_2/N_2 ratio varied from about 20-100, with much more O_2 detected in outgassing from the comet than N_2 . This is in stark contrast to Pluto's atmosphere, which is dominated by N_2 , and which has an upper limit O_2 mixing ratio relative to N_2 of $\sim 10^{-5}$.

4. CONCLUSIONS

We suggest several explanations for the relative lack of atmospheric O_2 on Pluto, which indicate that this warrants further study. First, it may be that comet 67P/CG is simply not typical of the material that went into the formation of Pluto. Alternatively, perhaps Pluto contains a similar inventory of primordial O_2 , but it is not found in appreciable amounts in the present day atmosphere, i.e., it may be sequestered in the planet's interior. Or as another alternative, O_2 inside Pluto may have been chemically converted into other oxygen-bearing species such as H_2O , CO, CO_2 , or minerals, owing to the expected significantly different thermal and chemical evolution of Pluto, which is ~10⁹ times as massive as comet 67P/CG.

In order to make further progress, we suggest that new observations are needed. Specifically, it is necessary to determine how typical the O_2 abundance in comet 67P/CG is for Kuiper Belt comets as a whole; Keeney et al. (2017) have shown that the O_2 in comet 67P/CG can also be detected by FUV stellar occultation techniques, opening the possibility that future observations with the Hubble Space Telescope or similarly capable future observatories could address this issue.

We thank the entire *New Horizons* team for making the exploration of Pluto possible, and we thank NASA for financial support of the *New Horizons* project.

REFERENCES

- Ackerman, M., et al. 1970, Planet. Space Sci. 18, 1639
- Bieler, A., et al. 2015, Nature 526, 678
- Brion, C. E., & Tan, K. H. 1979, J. Electron Spectr. Related Phenom. 17, 101
- Chan, W. F., et al. 1993, Chemical Physics, Volume 170, 123
- Chen, F. Z., & Wu, C. Y. R. 2004, J Quant. Spectr. Rad. Trans. 85, 195
- Cooper G., et al. 1995, J. Electron Spectrosc. Relat. Phenom. 73 (2), 139
- Gibson, S. T., et al. 1980, J. Quant. Spectr. Rad. Trans. 30, 385
- Gladstone, G. R., et al. 2016, Science 351, 1280
- Hall, D. T., et al. 1995, Nature 373, 677
- Heays, A. N., et al. 2011, J. Chem. Phys. 135, 244301-1
- Johnson, R. E., et al. 2006, Icarus 180, 393
- Kameta, K., et al. 1996, J. Electron Spectrosc. Related Phenom. 79, 391
- Kameta, K., et al. 2002, J. Electron Spectrosc. Related Phenom. 123, 225
- Keeney, B. A., et al. 2017, arXiv: 1706.01948, MNRAS, in press
 Lee, A. Y. T., et al. 2001, Astrophys. J. 551, L93
 Lellouch, E., et al. 2017, Icarus 286, 289
 Nakayama, T. & Watanabe, K. 1964, J. Chem. Phys. 40, 558
 Shaw, D. A., et al. 1992, Chemical Physics 166, 379
 Stark, G., et al. 2014, Astrophys. J. 788, 67
 Stern, S. A., et al., 2007, Space Sci. Rev. 128, No. 1-4, 507
 Stern, S. A., et al. 2015, Science 350, 292
 Visser, R., et al. 2009, Astron. Astrophys. 503, 323
- Wu, C. Y. R., et al. 2001, J. Geophys. Res. 106 E7629
- Wu, C. Y. R., et al. 2004, J. Geophys. Res. 109, E07S15
- Young, L. A., et al. 2017, arXiv: 1704.01511, Icarus, submitted