EVIDENCE FOR UNIVERSALITY IN THE INITIAL PLANETESIMAL MASS FUNCTION

JACOB B. SIMON^{1,2,3}, PHILIP J. ARMITAGE^{1,3,4}, ANDREW N. YOUDIN⁵ AND RIXIN LI⁵

¹JILA, University of Colorado and NIST, 440 UCB, Boulder, CO 80309-0440

 $^2\mathrm{Department}$ of Space Studies, Southwest Research Institute, Boulder, CO 80302

³Kavli Institute for Theoretical Physics, UC Santa Barbara, Santa Barbara, CA 93106

⁴Department of Astrophysical and Planetary Sciences, University of Colorado, Boulder

⁵Department of Astronomy and Steward Observatory, University of Arizona, 933 North Cherry Avenue, Tucson, AZ 85721

ABSTRACT

Planetesimals may form from the gravitational collapse of dense particle clumps initiated by the streaming instability. We use simulations of aerodynamically coupled gas-particle mixtures to investigate whether the properties of planetesimals formed in this way depend upon the sizes of the particles that participate in the instability. Based on three high resolution simulations that span a range of dimensionless stopping time $6 \times 10^{-3} \leq \tau \leq 2$ no statistically significant differences in the initial planetesimal mass function are found. The mass functions are fit by a power-law, $dN/dM_p \propto M_p^{-p}$, with p = 1.5 - 1.7 and errors of $\Delta p \approx 0.1$. Comparing the particle density fields prior to collapse, we find that the high wavenumber power spectra are similarly indistinguishable, though the large-scale geometry of structures induced via the streaming instability is significantly different between all three cases. We interpret the results as evidence for a near-universal slope to the mass function, arising from the small-scale structure of streaming-induced turbulence.

Keywords: planets and satellites: formation-hydrodynamics-instabilities

1. INTRODUCTION

The streaming instability (Youdin & Goodman 2005) leads to clustering of aerodynamically coupled solids across a broad range of protoplanetary disk conditions (Johansen & Youdin 2007; Bai & Stone 2010). Because the physical origin of the instability is closely tied to that of radial drift (Whipple 1972; Weidenschilling 1977)—the most widespread barrier to growth beyond small macroscopic sizes—there is a compelling circumstantial argument that streaming plays a major role in planetesimal formation. The simplest scenario is that coagulation and radial drift lead to local conditions that trigger the streaming instability, which then forms dense particle clumps that collapse gravitationally to form planetesimals (Johansen et al. 2007). More involved variants, in which persistent or transient disk structures (ice lines, zonal flows, vortices, dead zone edges, etc.) are prerequisites for streaming-initiated collapse, are also possible (Johansen et al. 2014; Armitage 2015).

The parameters that determine the operation of the streaming instability include the particle size (measured via the dimensionless stopping time τ), the ratio of the solid to gas surface density Z, which we colloquially refer to as "metallicity", and the degree of pressure sup-

port in the gas. These parameters vary with radius in the disk, and a successful theory of planetesimal formation must therefore work across a range of starting conditions. This requirement is readily satisfied by the streaming instability at the linear level, where a broad array of gas / particle mixtures are linearly unstable (Youdin & Goodman 2005). At the non-linear level, simulations for $\tau \sim 1$ show that the metallicity Z needs to exceed the nominal dust to gas ratio of 0.01 before the instability produces the strong clumping that precedes collapse (Johansen et al. 2009), but provided high Z can be reached particles with $10^{-3} \lesssim \tau \lesssim 5$ are viable progenitors (Carrera et al. 2015; Yang et al. 2016).¹ The allowable range of τ may be more strongly restricted at the low end by intrinsic turbulence in the gas, though recent theoretical results (Simon et al. 2015) and observations (Flaherty et al. 2015) suggest that at least some disks may be less turbulent than was previously thought.

In this *Letter* we investigate whether the outcome of streaming-initiated collapse is universal, in the sense of forming an initial mass function of planetesimals whose shape is independent of the aerodynamic properties of the particles that participate in the instability. High res-

¹ The precise values of Z and τ for which the streaming instability operates also depend on the radial pressure gradient (Bai & Stone 2010).

olution simulations have shown that the prediction for the initial mass function is a power-law, with a cut-off at high masses that is set by the local mass of solids that participates in the instability (Johansen et al. 2012; Simon et al. 2016; Schäfer et al. 2017). The existing simulations, however, have focused on a range of τ that is much smaller than that realized in actual disks. Here, we present results from simulations that span a range of τ between 0.006 and 2. We analyze the non-linear particle structures and the mass function of collapsed objects produced in the simulations, and show that any deviations from universality across this range of parameters must be small.

2. METHODS

Our results are based on supplementing the highest resolution simulation (512³ gas zones, 1.536×10^8 particles) from Simon et al. (2016) with two further calculations initialized with differing values of the stopping time and metallicity. We work in a locally Cartesian "shearing box" with radial, azimuthal and vertical co-ordinates (x, y, z), and model the fluid as an isothermal gas with pressure $P = \rho c_s^2$. In the rotating frame the hydrodynamics of the gas is described by,

0

$$\frac{\partial \rho}{\partial t} + \nabla \cdot (\rho \mathbf{u}) = 0, \qquad (1)$$

$$\frac{\partial \rho \mathbf{u}}{\partial t} + \nabla \cdot (\rho \mathbf{u} \mathbf{u} + P \mathbf{I}) = 3\rho \Omega^2 x \hat{\mathbf{x}} - \rho \Omega^2 z \hat{\mathbf{z}}$$

$$-2\mathbf{\Omega} \times \rho \mathbf{u} + \rho_p \frac{\mathbf{v} - \mathbf{u}}{t_{\text{stop}}}. \qquad (2)$$

Here **u** and **v** are velocities of the gas and particle fluids, respectively, **I** is the identity matrix, ρ_p is the particle density, t_{stop} is the dimensional stopping time, and Ω the angular velocity which is assumed to be Keplerian.

The solids are represented as discrete super-particles (Youdin & Johansen 2007) i = 1, ..., N. In the shearing box frame they are subject to the fictitious forces arising from the rotating co-ordinate system, the vertical component of stellar gravity, a force representing the dynamical effect of the radial pressure gradient, and self-gravity,

$$\frac{\mathrm{d}\mathbf{v}_{i}}{\mathrm{d}t} = 2\mathbf{v}_{i} \times \mathbf{\Omega} + 3\Omega^{2}x\hat{\mathbf{x}} - \Omega^{2}z\hat{\mathbf{z}} - \frac{\mathbf{v}_{i} - \mathbf{u}}{t_{\mathrm{stop}}} - \mathbf{F}_{\mathrm{p}} + \mathbf{F}_{\mathrm{g}}.$$
(3)

A shearing box representation necessarily has no radial pressure gradient across the domain. To induce radial drift we instead impose a constant inward force on the particles $\mathbf{F}_{\rm p} = -2\eta v_K \Omega \hat{\mathbf{x}}$, where ηv_K is the deviation from Keplerian orbital velocity due to radial pressure gradients in the physical system. The term $\mathbf{F}_{\rm g}$ is the particle self-gravity term, derived from a solution to Pois-

son's equation,

$$\nabla^2 \Phi_{\rm p} = 4\pi G \rho_{\rm p} \tag{4}$$

$$\mathbf{F}_{\mathrm{g}} = -\nabla \Phi_{\mathrm{p}}.\tag{5}$$

Where necessary, interpolation is used to map fluid quantities defined on a fixed grid to the locations of individual particles, and vice versa (Bai & Stone 2010; Simon et al. 2016).

The coupled particle-gas system is solved using the ATHENA code (Stone et al. 2008), in practice in a slightly different form that subtracts off the local orbital advection velocity. Established methods are used to implement the shearing boundary conditions (Stone & Gardiner 2010), particle integration (Bai & Stone 2010) and particle self-gravity (Koyama & Ostriker 2009; Simon et al. 2016), which is calculated using a Particle-Mesh scheme.

The streaming instability is characterized by the dimensionless stopping time of the participating particles,

$$\tau \equiv t_{\rm stop}\Omega,\tag{6}$$

the local metallicity, defined via the ratio of particle to gas surface densities,

$$Z \equiv \frac{\Sigma_p}{\Sigma_g},\tag{7}$$

a pressure gradient parameter,

$$\Pi \equiv \eta v_K / c_s, \tag{8}$$

and a parameter describing the the relative strength of self-gravity versus tidal shear,

$$\tilde{G} \equiv \frac{4\pi G \rho_0}{\Omega^2}.$$
(9)

Here, ρ_0 is the mid-plane gas density. We fix $\Pi = 0.05$ and $\tilde{G} = 0.05$, equivalent to a gaseous Toomre $Q \approx 32$. Our three runs sample a range of stopping times and metallicities,

- $\tau = 0.3, Z = 0.02$. This is the highest resolution run from Simon et al. (2016).
- $\tau = 2, Z = 0.1$. This is a distinct parameter set that remains relatively easy to simulate. Radial drift means that it is hard to attain the $\tau > 1$ regime in real disks (Birnstiel et al. 2012), but it could be physically relevant if solids grow in particle traps in the outer disk (Pinilla et al. 2012).
- $\tau = 0.006$, Z = 0.1. These parameters approach those expected for mm-cm sized solids that drift and pile-up in the dense region interior to the snow line (Youdin & Chiang 2004).

The results of Carrera et al. (2015) and Yang et al. (2016) imply that all three runs ought to result in strong

clustering that is unstable to gravitational collapse, and this expectation is confirmed.

All other numerical details follow those described in Simon et al. (2016). The simulations use a cubical box of size $(0.2H)^3$, where $H = c_s/\Omega$, 512³ grid zones for the gas, and $N = 1.536 \times 10^8$ particles.

3. MASS FUNCTION OF COLLAPSED STRUCTURES

In common with most prior work, the simulations are run in two steps. Initially, we evolve the aerodynamically coupled system in the absence of self-gravity. When the system has attained a saturated state (defined as when the maximum particle mass density is statistically constant in time, with moderate stochastic fluctuations about this constant value) self-gravity is turned on and collapse to planetesimals proceeds. For the $\tau = 0.006, 0.03$, and 2 runs, self-gravity is switched on at 346.3 Ω^{-1} , 110 Ω^{-1} , and 37 Ω^{-1} , (at which point the RMS scale height for the particles are 0.01H, 0.006H, and 0.002H) respectively. This two step procedure is followed to reduce the computational expense of the runs. It is justified by tests (admittedly at lower resolution) that find no evidence that the outcome depends on the timing of self-gravity onset (Simon et al. 2016).

In addition, we have chosen to stop each simulation when ~ 100 planetesimals have formed. This number is a compromise between statistical precision and computational cost. The chosen stopping times are 468.2 Ω^{-1} 117.6 Ω^{-1} , and 45.8 Ω^{-1} for the $\tau = 0.006, 0.03$, and 2 runs, respectively. Upon examination of the particle mass surface density, it is possible that, at least for the $\tau = 0.006$ and 0.3 runs, further planetesimal formation will occur. However, based on the evolution of the power law index and minimum and maximum planetesimal masses (as discussed further below), we believe that further planetesimal formation will not appreciably change the mass functions.

Figure 1 shows projections of the surface density of solid material for the three simulation runs in the orbital plane after dense clumps have formed. Visually, they are quite distinct. The prominence of axisymmetric bands in the solid surface density decreases with increasing τ , and notably less material collapses promptly into bound clumps for the $\tau = 0.006$ run. In the smaller τ runs, the planetesimals form primarily in two azimuthally extended bands. In contrast, the planetesimals in the $\tau = 2$ run fill the box much more uniformly.

From these snapshots, we use a clump-finding routine to identify and measure the bound masses $M_{p,i}$ of collapsed objects (we use an identical algorithm to Simon et al. 2016). For visual purposes, we compute an unsmoothed estimate of the differential mass function at

 Table 1. Summary of simulation results

τ	Z	$p^{\mathbf{a}}$	m^{b}
0.006	0.1	1.73 ± 0.11	1.50 ± 0.02
0.3	0.02	1.61 ± 0.08	1.65 ± 0.10
2.0	0.1	1.54 ± 0.04	1.62 ± 0.11

 a Slope of the differential mass function

^bSlope of the power spectrum of solids within the range $100 < kH/2\pi < 1250$ prior to turning on self-gravity

masses corresponding to each planetesimal,

$$\left. \frac{\mathrm{d}N}{\mathrm{d}M_{\mathrm{p}}} \right|_{i} = \frac{2}{M_{\mathrm{p},i+1} - M_{\mathrm{p},i-1}},\tag{10}$$

The resulting mass functions are plotted in the left plot of Figure 2. The shape of the mass functions is generally consistent with a single power-law for all three runs, though, as we discuss in more detail below, there is likely a cut-off at high mass. The single power law fit is clearest in the intermediate and high- τ runs which form planetesimals with a broader range of masses. Assuming that the data is indeed drawn from a power-law distribution, $dN/dM_p \propto M_p^{-p}$, we proceed to estimate the index p and error σ using a maximum likelihood estimator (Clauset et al. 2009). Given n planetesimals with masses $M_{p,i} \geq M_{p,\min}$, we have,

$$p = 1 + n \left[\sum_{i=1}^{n} \ln \left(\frac{M_{\mathrm{p},i}}{M_{\mathrm{p,min}}} \right) \right]^{-1}, \qquad (11)$$

$$\sigma = \frac{p-1}{\sqrt{n}}.$$
(12)

The derived slopes and their associated errors are given in Table 1. Within 1-1.5 σ all three runs are consistent with p = 1.6, as found both in our previous work (Simon et al. 2016) and in Johansen et al. (2015). It is also worth noting that despite the consistent value of p, the total fraction of mass converted to planetesimals varies strongly with stopping time; ~ 10%, 40%, and 70% of the total mass in solids is converted to planetesimals for the $\tau = 0.006, 0.3$, and 2 simulations, respectively. For the smaller mm–cm sized solids present in the inner regions of disks, our results suggest a relatively low planetesimal formation efficiency in these regions.

We also calculate the cumulative mass function, as shown in the right plot of Fig. 2. A power law index of -0.6 clearly agrees with the mass function slope for low mass objects. This suggests that the differential mass functions are well fit by a single power law because there is a significantly larger number of planetesimals at small masses, thus weighting the fit towards the small mass end. Therefore, while in reality the mass distribution will have a cut off at some high mass value (which depends on τ), the differential distribution can be well fit

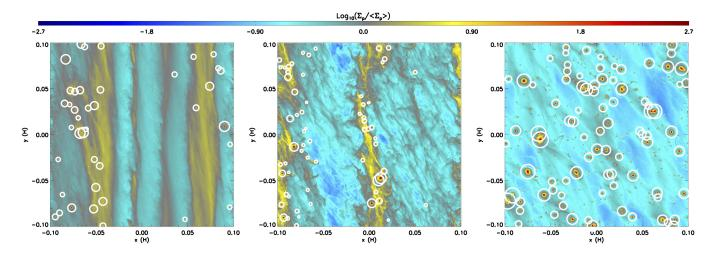


Figure 1. The surface density of solids in the x-y (orbital) plane, shown after self-gravity has been turned on and dense clumps have collapsed. From left to right, the panels depict runs with $\tau = 0.006$, $\tau = 0.3$ and $\tau = 2$, at times $105.4\Omega^{-1}$, $7.6\Omega^{-1}$ and $8.8\Omega^{-1}$ after self-gravity has been switched on, respectively. White circles depicts the Hill spheres for a subset of the identified planetesimals. Both the solid surface density structure and the initial positions of planetesimals become more axisymmetric at low values of the stopping time.

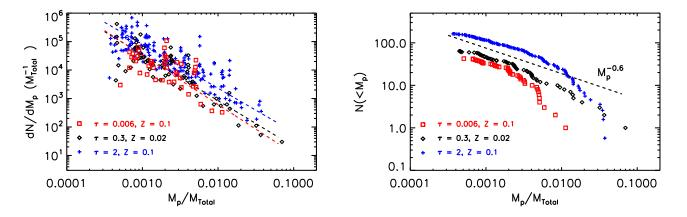


Figure 2. The differential (left) and cumulative (right) initial planetesimal mass function derived from the simulations. In the left plot, the points show unsmoothed "local" estimates of the mass function, and the lines show best-fit solutions derived using a maximum likelihood estimator assuming a power-law form. The simulation with the smallest particles ($\tau = 0.006$, red) forms a significantly smaller total mass of planetesimals throughout the duration of the run, but no significant differences in the slope of the derived mass function are observed. The agreement between the points on the low mass end of the cumulative function and the $M_p^{-0.6}$ power law (dashed line) demonstrates that at small masses, the mass function is well represented by the single power law fit that we have calculated.

by a single power law that is representative of masses away from the cut off.

Finally, we have also examined the evolution of p and the maximum and minimum planetesimal masses (in all the three simulations) for times after which a significant number of planetesimals have formed; the results are shown in Fig. 3. Note that due to limitations with the clump finder algorithm (as described more fully in Simon et al. 2016), we smoothed the curves (with a box car average) to remove noise associated with this algorithm. As the figure shows, p and the minimum planetesimal mass are relatively constant in time ², whereas the maximum planetesimal mass grows by a factor of or-

 $^{^2}$ We do observe a slight decrease in the minimum mass in some instances, a behavior that could arise from a combination of processes, including tidal stripping of smaller bodies by large planetesimals, fragmentation of smaller bodies, and/or the preferential production of smaller planetesimals as the reservoir of particles from which to produce planetesimals decreases in size (Johansen et al. 2015). Elucidating the nature of this behavior requires a more sophisticated clump-finding algorithm and will thus be reserved for future work.

der unity in each simulation, likely due to accretion of smaller particles and/or mergers with smaller planetesimals. Despite this growth the mass function does not evolve appreciably once planetesimals have formed.

Our ability to directly measure any potential dependence of the mass function on particle properties is limited by the relatively small number of collapsed clumps, but across the range of τ considered, we can bound deviations at the level of $\Delta p \leq 0.1 - 0.2$. We can therefore exclude, with moderately high confidence, the possibility that the streaming instability might result in a steep mass function (p > 2) with most of the mass in the smallest planetesimals.

4. PARTICLE CLUSTERING PRIOR TO COLLAPSE

The similarity in the mass functions from the different runs is somewhat surprising given the visual differences in the large-scale particle structures that are collapsing (Figure 1). To identify possible differences on smaller spatial scales, we compute the power spectra of the precollapse particle density fields. The power spectrum maps uniquely to the mass function in the case where the density is a gaussian random field (Press & Schechter 1974). In the more complex case relevant here we use the power spectra only to test whether the non-linear structures produced by the streaming instability *prior* to the onset of self-gravity are indifferent to the particle size.

Figure 4 shows the three dimensional power spectra $\tilde{\rho}_p(k)$ computed from a time slice just before self-gravity is switched on. The thickness of the particle layer at this stage varies substantially with τ (higher τ allows for greater settling). To minimize artifacts in the power spectra created by the different thicknesses, we compute $\tilde{\rho}_p(k)$ from the interpolated density field $\rho(\mathbf{x})$ in a midplane slice whose thickness is chosen to be smaller than the scale height of the *thinnest* particle layer (for $\tau = 2$). The three-dimensional power spectra are then averaged over shells of constant $|\mathbf{k}|$.

Up to normalization differences the power spectra for all three runs display a high level of similarity. From calculating the largest Hill radius in each run, we expect scales of $kH/2\pi \gtrsim 100$ to seed the collapse.³. Fitting a power-law, $\tilde{\rho}_p(k) \propto k^{-m}$, to the data at $kH/2\pi > 100$, we find that $m \approx 1.5$ –1.7 with reasonably large errors for the larger two τ values,⁴ with the precise values and their associated errors shown in Table 1. All three runs yield statistically consistent slopes, suggesting that the nearidentical mass functions formed from those runs result from commonality in the small-scale particle structures formed in the non-self-gravitating non-linear evolution of the streaming instability. It should be noted, however, that from a visual inspection (Fig. 4) the shape and slope of the power spectrum for $\tau = 0.006$ is significantly different (and better fit with a single power law) than for the higher τ cases, even though their fitted power-law slopes are statistically equal. It is possible that any such differences in the power spectra translate into differences in the mass function at a level that is smaller than our current measurement uncertainties.

5. DISCUSSION

We have presented results from a small number of high resolution simulations of the streaming instability (Youdin & Goodman 2005) that model the gravitational collapse of over-dense structures toward planetesimals. The simulations were initialized with values of the dimensionless stopping time and local metallicity that promote strong clustering and prompt collapse (Carrera et al. 2015; Yang et al. 2016). For $0.006 \leq \tau \leq 2$ we find that the power law part of the resulting mass function $(dN/dM_p \propto M_p^{-p})$ has an approximately universal slope, $p \simeq 1.6$, consistent with that measured previously for particle sizes in the middle of this range (Johansen et al. 2012; Simon et al. 2016).

The similar planetesimal mass distributions in the different runs is somewhat surprising, given differences in the larger scale geometry of the particle clustering. However, this similarity is consistent with the approximately equal slopes in the power spectra of particle clustering on the smaller scales relevant to collapse. It is possible that the observed differences in the shape of the power spectra would translate into small deviations from universality, but within the uncertainties outlined here, our results strongly support a top-heavy mass function for planetesimals. This finding is consistent with previous streaming instability simulations, but is now shown over a broader range of τ -Z parameter space.

Our ability to directly determine the predicted initial mass function is limited by small number statistics. The statistics could be improved by co-adding samples derived from independent runs, by increasing the spatial resolution, or by increasing the domain size. In Simon et al. (2016), we showed that the planetesimal mass distribution is essentially independent of the time at which self-gravity is turned on in the simulation. However this independence still remains to be tested at higher resolutions and across the broader ranges of parameters considered here.

Where gravitational collapse is encountered in other astrophysical settings, notably in the hydrodynamic formation of stars (Bastian et al. 2010) and in the collision-less collapse of dark matter haloes (Navarro et al. 1997), it is known to exhibit universal features. Planetesimals may in principle form

 $^{^3~}kH/2\pi = 100$ is also the minimum k allowed by choosing a thin z layer

⁴ This error partially results from fitting a single slope to a spectra that deviates from a simple power law.

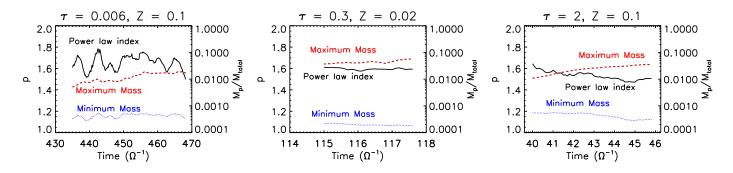


Figure 3. Time evolution of the power law index (solid, black line), maximum planetesimal mass (dashed, red line), and minimum planetesimal mass (dotted, blue line) for the $\tau = 0.006$ (left), $\tau = 0.3$ (middle), and $\tau = 2$ (right) simulations for a period of time after planetesimals have formed. Both the power law index, p, and the minimum planetesimal mass are relatively constant in time, whereas the maximum planetesimal mass grows slowly, presumably due to continued accretion of small particles and/or mergers with smaller planetesimals.

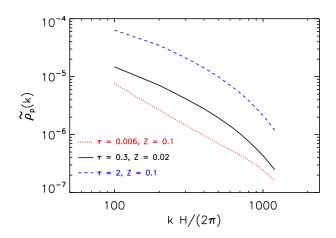


Figure 4. The power spectrum of the particle density field, computed via interpolation on to the hydrodynamic grid in a fixed (across runs) slice centered on the disk mid-plane. The power spectra are computed *prior* to turning on self-gravity, in the saturated state of the streaming instability. At high k the slopes for the $\tau = 0.3$ (black, solid) and $\tau = 2$ (blue, dashed) runs are the same, while the run with smaller particles ($\tau = 0.006$; red, dotted) is significantly flatter.

from gravitational collapse via other routes, for example from the direct collapse of dense particle layers (Goldreich & Ward 1973; Youdin & Shu 2002; Shi & Chiang 2013), secular gravitational instability (Youdin 2011; Takahashi & Inutsuka 2014) or when vortices accumulate solids (Barge & Sommeria 1995; Raettig et al. 2015). It is of interest to explore whether these processes lead to similar or identical top-heavy power-law mass functions to those found here, and hence whether constraints on planetesimal formation from the asteroid (Morbidelli et al. 2009) and Kuiper belts (Nesvorný et al. 2010) test specifically the streaming instability or rather a broader class of gravitational collapse scenarios. On the other hand, if the mass function is indeed intimately coupled to the non-linear state of the streaming instability, turbulence driven by other means (e.g., the magnetorotational instability, Balbus & Hawley 1998) and imposed onto the streaming instability may fundamentally alter the mass function of planetesimals.

JBS and PJA acknowledge support from NASA through grants NNX13AI58G and NNX16AB42G, and from the NSF through grant AST 1313021. ANY acknowledges support from the NSF through grant AST 1616929. We thank Doug Lin and Katherine Kretke for useful discussions regarding this work. We also thank the anonymous referee whose comments greatly improved the quality of this paper. The computations were performed on Stampede and Maverick at the Texas Advanced Computing Center through XSEDE grant TG-AST120062. We thank the Kavli Institute for Theoretical Physics, supported in part by the National Science Foundation under Grant No. NSF PHY-1125915, for hospitality during the completion of the paper.

REFERENCES

- Armitage, P. J. 2015, ArXiv e-prints (1509.06382)
- Bai, X.-N., & Stone, J. M. 2010, ApJ, 722, 1437
- Bai, X.-N., & Stone, J. M. 2010, The Astrophysical Journal Letters, 722, L220
- Balbus, S. A., & Hawley, J. F. 1998, Reviews of Modern Physics, 70, 1
- Barge, P., & Sommeria, J. 1995, A&A, 295, L1
- Bastian, N., Covey, K. R., & Meyer, M. R. 2010, ARA&A, 48, 339
- Birnstiel, T., Klahr, H., & Ercolano, B. 2012, A&A, 539, A148
- Carrera, D., Johansen, A., & Davies, M. B. 2015, A&A, 579, A43
- Clauset, A., Shalizi, C. R., & Newman, M. E. J. 2009, SIAM Review, 51, 661
- Flaherty, K. M., Hughes, A. M., Rosenfeld, K. A., et al. 2015, ApJ, 813, 99

- Goldreich, P., & Ward, W. R. 1973, ApJ, 183, 1051
- Johansen, A., Blum, J., Tanaka, H., et al. 2014, Protostars and Planets VI, 547
- Johansen, A., Mac Low, M.-M., Lacerda, P., & Bizzarro, M. 2015, Science Advances, 1, 1500109
- Johansen, A., Oishi, J. S., Mac Low, M.-M., et al. 2007, Nature, 448, 1022
- Johansen, A., & Youdin, A. 2007, ApJ, 662, 627
- Johansen, A., Youdin, A., & Mac Low, M.-M. 2009, ApJL, 704, L75
- Johansen, A., Youdin, A. N., & Lithwick, Y. 2012, A&A, 537, A125
- Koyama, H., & Ostriker, E. C. 2009, ApJ, 693, 1316
- Morbidelli, A., Bottke, W. F., Nesvorný, D., & Levison, H. F. 2009, Icarus, 204, 558
- Navarro, J. F., Frenk, C. S., & White, S. D. M. 1997, ApJ, 490, 493
- Nesvorný, D., Youdin, A. N., & Richardson, D. C. 2010, AJ, 140, 785
- Pinilla, P., Birnstiel, T., Ricci, L., et al. 2012, A&A, 538, A114
- Press, W. H., & Schechter, P. 1974, ApJ, 187, 425
- Raettig, N., Klahr, H., & Lyra, W. 2015, ApJ, 804, 35

- Schäfer, U., Yang, C.-C., & Johansen, A. 2017, Astronomy and Astrophysics, 597, A69
- Shi, J.-M., & Chiang, E. 2013, ApJ, 764, 20
- Simon, J. B., Armitage, P. J., Li, R., & Youdin, A. N. 2016, ApJ, 822, 55
- Simon, J. B., Lesur, G., Kunz, M. W., & Armitage, P. J. 2015, MNRAS, 454, 1117
- Stone, J. M., & Gardiner, T. A. 2010, ApJS, 189, 142
- Stone, J. M., Gardiner, T. A., Teuben, P., Hawley, J. F., & Simon, J. B. 2008, ApJS, 178, 137
- Takahashi, S. Z., & Inutsuka, S.-i. 2014, ApJ, 794, 55
- Weidenschilling, S. J. 1977, MNRAS, 180, 57
- Whipple, F. L. 1972, in From Plasma to Planet, ed. A. Elvius, 211
- Yang, C.-C., Johansen, A., & Carrera, D. 2016, ArXiv e-prints
- Youdin, A., & Johansen, A. 2007, The Astrophysical Journal, 662, 613
- Youdin, A. N. 2011, ApJ, 731, 99
- Youdin, A. N., & Chiang, E. I. 2004, ApJ, 601, 1109
- Youdin, A. N., & Goodman, J. 2005, ApJ, 620, 459
- Youdin, A. N., & Shu, F. H. 2002, ApJ, 580, 494