Efficient reconstruction of CASCI-type wave functions for a DMRG state using quantum information theory and genetic algorithm

Zhen Luo,¹ Yingjin Ma,^{2, a)} Chungen Liu,¹ and Haibo Ma^{1, b)} ¹⁾*Key Laboratory of Mesoscopic Chemistry of MOE, School of Chemistry and Chemical Engineering, Nanjing University, Nanjing* 210023, *China*

²⁾Department of High Performance Computing Technology and Application Development, Computer Network Information Center, Chinese Academy of Sciences, Beijing 100190, China

(Dated: 1 May 2017)

We improve the methodology to construct a complete active space-configuration interaction (CAS-CI) expansion for density-matrix renormalization group (DMRG) wave function using matrix-product state representation, inspired by the sampling-reconstructed CAS [SR-CAS, Boguslawski et al, *J. Chem. Phys.* **2011**, 134, 224101] algorithm. In our scheme, a genetic algorithm, in which the "crossover" and "mutation" process can be optimized based on quantum information theory, is employed when reconstructing the CASCI-type wave function in the Hilbert space. Test analysis results for the ground and excited state wave functions of conjugated molecules and transition metal compounds illustrate that our scheme is very efficient for searching the most important CI expansions in large active spaces.

^{a)}Electronic mail: yingjin.ma@sccas.cn

^{b)}Electronic mail: haibo@nju.edu.cn

I. INTRODUCTION

In recent years, ab initio density matrix renormalization group (DMRG)¹⁻¹⁹ method, which was originally introduced by White^{1,2} for solid state physics, emerges as a promising quantum chemical approach which can deal with active spaces (ASs) larger than those by traditional full configuration interaction (FCI)/completely active space-configuration interaction (CAS-CI) methods. In DMRG, the M eigenvectors with largest eigenvalues of the reduced density-matrix (RDM) of sub-systems constitute a renormalized basis set for the purpose of reducing the freedom of the full configurational space. Because its computational cost scales only polynomially⁴, i.e. $O(k^3M^3) + O(k^4M^2)$, where k is the number of active orbitals. DMRG is nowadays regarded as an efficient alternative to the FCI or the CAS-CI method which has an exponential scaling. For example, a (50e, 50o) AS is explored by Hachmann et al.'s DMRG calculation²⁰ and their results firstly illustrated the polyradical nature in higher acenes; and later Mizukami et al.²¹ further extended the radical nature study to GNRs by (84e, 84o) DMRG calculations, and demonstrated that the interactions among large number of π electrons is responsible for mesoscopic size effect, which in turn lead to the polyradical nature in GNRs. Considering DMRG's significant advantage of computational efficiency and accuracy, quantum chemists have successively developed many DMRG-based multi-configuration (MC) or multi-reference (MR) approaches, such as DMRG with self-consistent field (DMRG-SCF)²²⁻²⁷, DMRG with perturbation theory (DMRG-CASPT2 and DMRG-NEVPT2)²⁸⁻³¹, DMRG with canonical transformation theory (DMRG-CT)^{32,33}, DMRG with MR configuration interaction (CI) theory^{34,35}, as well as linear response theory for the density matrix renormalization group (LR-DMRG)^{36,37}. These approaches have already been implemented for researches in many fields, such as transition metal complexes³⁸, catalytic metalloenzymes³⁹ and aromatic excimers⁴⁰.

The large capacity of AS in DMRG calculation benefits the deep view of the electronic structure for a chemist. The concepts of quantum entropy/entanglement and the general quantum information theory (QIT) now are constituting an integral part in the toolbox for measuring orbital interactions and analyzing a DMRG wave function¹². Comparing to the commonly used electron density (i.e. one-particle RDM or its natural occupation numbers⁴¹, the two-particle RDM or its cumulant in terms of the Frobenius norm⁴²⁻⁴⁴),

the entropy/entanglement quantifies the intrinsic interaction among orbitals in the AS. For example, single orbital entropy indicates that how much an orbital can be entangled with the rest of the orbital space. In addition, the entanglement (two-orbital mutual information) determines how orbitals interact with each other, i.e., it gives the correlation between two orbitals as they are both embedded in the whole orbital space. It can illustrate the nature of calculated system in the electron-correlation level, and as such, the QIT can be an unique tool for analyzing bonding property^{45,46}, distinguishing static or dynamical correlation^{47,48}, choosing AS automatically^{49,50}, and dissecting chemical reactions^{51,52} etc. For example, Boguslawski *et al.*⁴⁵ demonstrated that entanglement analysis is convenient to dissect these electron correlation effects and to provide a conceptual understanding of bond-forming and bond-breaking processes. Szilvási *et al.*⁵³ also showed that species of chemical bond (e.g. covalent bond, donor-acceptor dative bond, charge-shift bond etc) and aromaticity can also be distinguished using QIT.

Nevertheless, one should notice that the DMRG wave functions are usually considered to be not directly comparable with traditional single reference (SR) or MR wave functions based on CI electronic configurations. That is because the expansion items in DMRG wave function are the so-called matrix-product states (MPSs)^{54–57}, which are renormalized throughout the DMRG "sweep" procedure, rather than the distinguishable electronic configurations in forms of Slater determinants (SDs). In 2007, Moritz *et al.*⁵⁸ rationalized a method to decompose MPS into a SD basis, however the full CI expansion for a DMRG wavefunction in a large AS with more than 20 active orbitals would be prohibitive because the number of CI SDs would be greater than 10¹². Later they proposed a Monte-Carlo based sampling reconstructed CAS (SR-CAS) algorithm for⁵⁹ generating the determinants. The analysis of arduengo carbene in their work⁵⁹ suggests that only a comparatively small amount of SDs within the entire large AS has to be considered to construct an efficient CASCI-type wave function, and the small amount of SDs could already represent the main feature for a specific electronic state.

Within the SR-CAS framework, a predefined reference (usually the HF determinant) is used to generate the trial determinants in the AS. However, the SR determinant may not be adequate or very efficient as the reference for the molecule that owns strong multi-configuration character, such as excited states, transition metal/rare earth compounds. Herein, we propose a genetic algorithm, in which the multiple SDs can be used as the

reference and the "crossover" process is employed rather than randomly Monte-Carlo process for generating new SDs. Additionally, inspired from QIT, in which the orbital interactions are quantitatively evaluated, we also introduce QIT into the "mutation" process for the purpose of generating more important excitation SDs with the explicit consideration of orbital entanglements instead of random exciting the electrons in the original SR-CAS algorithm. It can be expected that the efficiency of determinants re-construction will benefit from using the "sampling/evolutionary direction" pointed out by QIT.

The paper is scheduled as following: In Sec. II, we present a brief description of 1) the MPS ansatz and the CI re-construction under such ansatz, 2) the theory of orbital entanglement in quantum chemistry and 3) details about our entanglement-driving genetic algorithm (EDGA) for efficient reconstruction of CASCI-type wave functions for a DMRG state. The test analysis for typical conjugated molecules (polyacetylene, polyacene) and transition metal compounds CuCl₂ and Eu-BTBP(NO₃)₃ is presented in Sec. III. Finally, we draw our conclusions in Sec. IV.

II. THEORY AND METHODOLOGY

A. MPS structure and determinant reconstruction

In a traditional CI language one can express an arbitrary electronic state $|\Psi\rangle$ spanned by *L* orbitals as a linear combination of occupation number vectors $|\sigma\rangle$, with the CI coefficients $c_{\sigma_1...\sigma_L}$ as expansion coefficients,

$$|\Psi\rangle = \sum_{\boldsymbol{\sigma}} c_{\boldsymbol{\sigma}} |\boldsymbol{\sigma}\rangle = \sum_{\sigma_1,\dots,\sigma_L} c_{\sigma_1\dots\sigma_L} |\sigma_1\dots\sigma_L\rangle .$$
(1)

The basis states $|\sigma_l\rangle$ has four possible occupation status as $|\uparrow\downarrow\rangle$, $|\uparrow\rangle$, $|\downarrow\rangle$, $|0\rangle$ for the *l*-th spatial orbital. Turning to the MPS $ansatz^{54-57}$, the CI coefficients $c_{\sigma_1...\sigma_L}$ can be encoded as a product of $m_{l-1} \times m_l$ -dimensional matrices $M^{\sigma_l} = \{M_{a_{l-1}a_l}^{\sigma_l}\}$

$$|\Psi\rangle = \sum_{\sigma_1,\dots,\sigma_L} \sum_{a_1,\dots,a_{L-1}} M_{1a_1}^{\sigma_1} M_{a_1a_2}^{\sigma_2} \cdots M_{a_{L-1}1}^{\sigma_L} |\sigma_1\dots\sigma_L\rangle = \sum_{\boldsymbol{\sigma}} M^{\sigma_1} M^{\sigma_2} \cdots M^{\sigma_L} |\boldsymbol{\sigma}\rangle , \quad (2)$$

where the first and the last matrices are $1 \times m_1$ -dimensional row and $m_{L-1} \times 1$ -dimensional column vectors, respectively. Collapsing the summation over the a_l indices as matrix-matrix multiplications result in the last equality.

Moritz *et al.*⁵⁸ presented a method for the determination of all determinants weights during DMRG sweeps in the MPS *ansatz*: all determinants weights are saved in the very first step and, during the actual calculating process, the determinants weight will be changed together with the basis states change in every DMRG micro-iteration step because of the renormalization. In this case, one can obtain the weight of a certain determinant basis state as

$$c_{\sigma_1\dots\sigma_L} = M^{\sigma_1}[\sigma_1]M^{\sigma_2}[\sigma_2]\dots M^{\sigma_L}[\sigma_L]$$
(3)

where M matrices for basis transformations are obtained and kept in DMRG sweeps.

For further details, we suggest the readers to refer their original paper⁵⁸.

B. Orbital Entanglement in QIT

The orbital interaction can then be quantitatively evaluated by employing concepts from QIT. The single-orbital entropy (or one-orbital entropy), which is the quantitative measure of entanglement provided by the von Neumann entropy, can be express as

$$S_i^{(1)} = -\sum_{\alpha=1}^4 \omega_{\alpha i} \ln \omega_{\alpha i}$$
(4)

where $\omega_{\alpha i}$ are the eigenvalues of the one-orbital RDM $\rho_{ii'}^{(1)}$ of a given orbital *i*,

$$\rho_{ii'}^{(1)} = \sum_{n} \langle n | \langle i | \Phi \rangle \langle \Phi | i' \rangle | n \rangle$$
(5)

Similarly we can obtain the two-orbital entropy

$$S_{ij}^{(2)} = -\sum_{\alpha=1}^{16} \omega_{\alpha i j} \ln \omega_{\alpha i j}$$
(6)

where ω_{ij} are eigenvalues of the two-orbital RDM, and the upper limit of summation indicates 16 different occupation states of two orbitals.

According to the subadditivity property of von Neumann entropy S, for two certain orbitals i and j we can obtain

$$S_{ij}^{(2)} \leqslant S_i^{(1)} + S_j^{(1)} \tag{7}$$

The equality in Eq.(7) holds only when *i* and *j* are not entangled. Rissler¹² pointed out that the difference between $S_i^{(1)} + S_j^{(1)}$ and $S_{ij}^{(2)}$ could indicate the entanglement between

a pair of orbitals, and the orbital-pair mutual information is given by

$$I_{ij} = \frac{1}{2} (S_i^{(1)} + S_j^{(1)} - S_{ij}^{(2)})(1 - \delta_{ij})$$
(8)

where δ_{ij} is the Kronecker delta function to ensure that there is none mutual information for a certain orbital and itself, and the factor 1/2 prevents interactions from being counted twice.

C. Combine QIT with genetic reconstruction of determinants

Our EDGA is introduced here as a sampling reconstruction process, aiming to find the determinants with large coefficients efficiently. The algorithm is presented as following (the flowchart is illustrated in Fig. 1):

1) Generate N SDs as the initial generation.

2) Compute CI coefficients (c_i) for the current generation.

3) If a certain SD has the CI coefficient larger than the predefined threshold η (e.g. 10^{-6}), put this SD into record.

4) If $1 - \sum_{i}^{record} c_i^2 < 10^{-k}$ with the value k as the pre-defined threshold is satisfied, go to Step 8; otherwise go to Step 5.

5) "Crossover" operation for generating the SDs for next generation. Randomly select two SDs with large coefficients, and generate a new SD as the combination of one's alpha spin-orbitals and the other's beta spin-orbitals. Using roulette selection method, a certain determinant *i* has the probability $\rho = \tilde{c}_i / \sum_i^N \tilde{c}_i$ to be chosen. The fitness parameter \tilde{c}_i should be carefully determined since it significantly affects the performance of the algorithm. In our implementation, we use CI coefficients c_i of determinants treated in different ways as the measurements of fitness in different stages of the genetic algorithm to avoid early maturity. Specifically, we use $\tilde{c}_i = sin(|c_i|)$ in the first 15% evolution steps to reduce the probabilities of those determinants with large coefficients to be selected and to increase the genetic diversity of the population; in the next 40% steps the fitness of a certain determinant is measured by $\tilde{c}_i = |c_i|$; and we use $\tilde{c}_i = c_i^2$ in the rest of steps to ensure that determinants with large coefficients have obvious advantages so that the algorithm tends to converge. It is clear that in all these stages determinants with larger coefficients always have greater chance to be chosen as seeds to produce new determinants. 6) "Mutation" operation for generating the next population. Randomly change the determinants obtained from Step-5, the "Crossover" step. The occupation status of orbital *i* and *j* would exchange according to the probability $\rho_{ij} = I_{ij}/\sum_i I_{ij}$ with I_{ij} as the mutual information. It must be noted that the mutation probability affects the randomness of the algorithm. A larger value of mutation probability makes the algorithm have a greater chance of jumping out of the local optimal solution, but also makes the genetic advantages obtained in the crossover process being undermined. Mutation probability values vary for different systems, but in general should not be too large. We can always run the algorithm for a small population size and few loops to determine a proper mutation rate.

7) Replace the current generation with the newly generated one, go back to Step 2.

8) Output the determinants in the collected record.

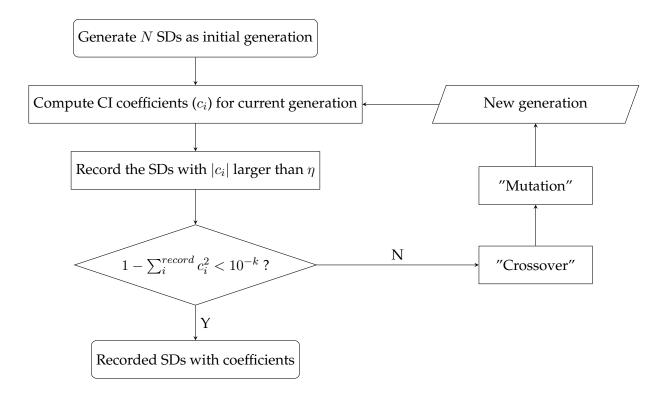


FIG. 1. The flowchart of the entanglement-driving genetic algorithm (EDGA) for CASCI-type wave function reconstruction.

The key steps are Step-5 and Step-6, as the so-called Genetic Operations, in which the quantum entanglements are precisely employed via the probability. Because mutual information of orbitals acts as the selection weights in the mutation process of changing the orbital occupation status, larger value of mutation probability means greater influence of

the orbital entanglements. The chosen determinants are varied by randomly choosing some pairs of spin orbitals of the same spin symmetry, and swapping the occupation status of them. The number of chosen pairs of spin orbitals are randomly determined in the searching process. This procedure could be an excitation or de-excitation process if one of the chosen spin orbitals in a pair is occupied while the other one is unoccupied, or bring no changes to the determinant if both of the two spin orbitals are occupied or unoccupied.

III. COMPUTATIONAL DETAILS

The CI expansion for the wavefunctions of the ground and excited states in polyacetylene ($C_{14}H_{16}$, Fig. 2(a)), heptacene ($C_{30}H_{18}$, Fig. 2(b)), CuCl₂ (linear, centrosymmetric geometry with the bond length $r(\text{Cu-Cl}) = 2.154\text{\AA}$, Fig. 2(c)) molecules as well as 6,6'bis([1,2,4]-triazin-3-yl)-2,2'-bipyridine complex (Eu-BTBP-(NO₃)₃, Fig. 2(d)) are tested in the paper. The geometries of polyacetylene and heptacene were both optimized for S_0 state by density functional theory (DFT) method at the level of uwb97xd/6-311++g(d,p)using GAUSSIAN0960 under their highest point group symmetry, and the geometry of Eu-BTBP-(NO₃)₃ is from Ref.⁶¹ with the two far-end ethyls removed and the symmetry constrained to C_2 group. The second-order Douglas-Kroll-Hess (DKH2) Hamiltonian^{62,63} in combination with ANO-RCC basis sets and a triple- ζ contraction scheme (ANO-RCC-VTZP)⁶⁴ was used for the CuCl₂. For Eu-BTBP-(NO₃)₃ complex, the same DKH2 Hamiltonian and ANO-RCC with double- ζ basis sets (ANO-RCC-VDZP) were used for Eu, N, and O elements; while the ANO-RCC-MB basis sets were used for C and H elements. All DMRG calculations were carried out with the QCMAQUIS DMRG software package^{65,66}, which is interfaced to a development version of the quantum chemistry software package MOLCAS⁶⁷. For the orbital basis used for DMRG calculation will be illustrated specifically for each calculation. The DMRG-SCF calculations were also implemented using this version of MOLCAS.

For the EDGA part, it is developed based on a local version of QCMAQUIS DMRG software package. In addition, there are some customized setups when employing this algorithm in the work: at the beginning of the routine we generate about N = 2000 determinants as initialized population, which obtained by a standard Monte Carlo process with

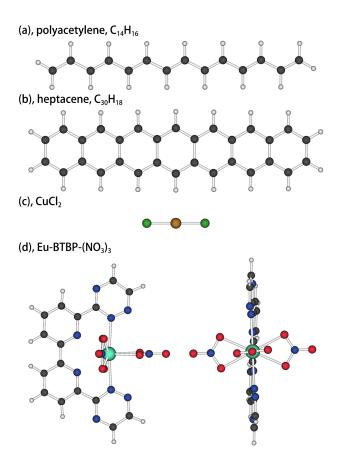


FIG. 2. Geometries of Polyacetylene ($C_{14}H_{16}$, a), heptacene ($C_{30}H_{18}$, b) and CuCl₂ (c) molecules, and Eu-BTBP(NO₃)₃ complex (d, with different orientations) that used in this paper.

the "most contributed determinant(s)" based on chemical intuition acting as the initial seeds. The most contributed determinant is that in which electrons occupy those orbitals with as lower energy as possible. For instance, it is always the Hartree-Fock determinant for the ground states of closed-shell systems, and for excited states or open-shell systems it is the determinant with the fewest single-occupied orbitals and all doubly-occupied orbitals of low energy. Based on the selected determinant(s) as initial guess, we perform a few Monte Carlo steps to generate the required number of determinants as the initialized population of EDGA process. Besides, there is another way to generate initial population without Monte Carlo process. Based on the "most contributed determinant", we chose a small number of orbitals which closed to the highest occupied molecular orbital (HOMO) and lowest unoccupied molecular orbital (LUMO) as well as few electrons, for example (6e, 6o), treat those orbitals and electrons as a small complete AS and find all the possible determinants in it. Besides, we chose another few orbitals and electrons outside

of the small core AS and randomly fill the electrons into those chosen orbitals in order to generate determinants. For example, we chose 3 doubly-occupied orbitals HOMO, HOMO - 1, HOMO - 2 and 3 unoccupied orbitals LUMO, LUMO + 1 and LUMO + 2, as the (6e, 6o) core AS, and another (6e, 6o) outside of the core AS as the random-filling space. Ignoring the restriction of electronic state symmetry, we get hundreds of different arrangements of orbitals and electrons after traversing the core AS, and get another tens by randomly picking arrangements in the random-filling space. After that we combine the two subspaces and obtain determinants as the initialized population of our routine. In some cases the second method has a better performance.

IV. RESULTS

A. Polyacetylene

The conjugated molecule of polyacetylene ($C_{14}H_{16}$) was chosen as the first test molecule to show the performance of our EDGA searching procedure. The chosen activate space consisting of 14 valence π orbitals and 14 valence electrons are practicable for the CASSCF calculation, so we can examine the reliability of our DMRG calculation and EDGA procedure by comparing with CASSCF results. The DMRG calculation was performed using the valence π electrons and orbitals with the number of renormalization states M, we denote it as DMRG(14,14)[M]-CI. Both canonical molecular orbitals (CMOs) and localized molecular orbitals (LMOs) were used as the base for DMRG calculations. The CMOs was obtained by CASSCF(14,14)/6-31G(d) calculation based on the Hartree-Fock CMOs, which was implemented by using MOLPRO⁶⁸. The localized molecular orbitals (LMOs) was also obtained by MOLPRO employing the Pipek-Mezey method⁶⁹ after HF-SCF calculation.

As the start, the number of renormalization states are assessed for the DMRG-CI calculation, in order to guarantee the weights of reconstructed SDs can exactly match these of CASSCF. The most significant SDs from the reference CASSCF(14,14) calculations and these from DMRG(14,14)[M]-CI (M = 500, 1500, 5000) are listed in Tab. IV A. It can be found that with increasing the number of M, both the coefficients of SDs and the total electronic energy become more and more close to the reference values, and the deviations can be the vanishingly small when M = 5000.

$Determinant^{[a]}$	CASSCF -	$\Delta_{\rm coeff} \times 10^{-6}$		
		M = 500	M = 1500	M = 5000
$ 22222220000000\rangle$	0.814347	2227	121	0
$ 2222220200000\rangle$	0.142935	-1458	-125	0
$ 22222$ duud $00000\rangle$	0.088890	-816	-66	0
$ 22222$ uddu $00000\rangle$	0.088890	-816	-66	0
$ 22222020200000\rangle$	0.074570	-965	-76	0
$ 22222u2d000000\rangle$	0.072698	356	45	0
$ 22222d2u000000\rangle$	0.072698	356	45	0
$ 222222u0d00000\rangle$	0.071458	339	47	0
$ 222222d0u00000\rangle$	0.071458	339	47	0
2222u2dd0u0000 angle	0.060828	-663	-60	0
2222d2uu0d0000 angle	0.060828	-663	-60	0

TABLE I. Selected CI coefficients of polyacetylene for the ground state, and the difference between DMRG-EDGA CI coefficients and these of CASSCF.

^[a]: Doubly occupied orbitals are denoted as "2", empty orbitals as "0",

and "u", "d" are used for singly occupied orbitals by a spin-up or spin-down electron, respectively.

Basing on the converged MPS obtained from DMRG(14,14)[5000]-CI calculation, the relationship between the completeness and the number of collected determinants for different sampling schemes is investigated. Both the original GA-based sampling scheme, our EDGA and the SRCAS are implemented. The results are illustrated in Fig. 3(a,c,e) for canonical molecular orbitals (CMOs) and Fig. 3(b,d,f) for localized molecular orbitals (LMOs), respectively. For the former case of ground state S_0 , the GA-based sampling algorithms can achieve the same completeness using around 2/3 amount of determinants comparing to the SRCAS scheme, while for excited states S_1 and S_2 the efficiency of GA almost corresponds with SRCAS. It proves the feasibility of using GA algorithms also

have good efficiency when dealing with the S_0 and S_1 states, and the EDGA routines have noteworthy efficiency than the ones without using entanglement information. It proves that the advantage of mutating strategy that used in GA algorithm. At the same time, one may notice that the entanglement doesn't have the same effect for different situations. It implies the remaining completeness (or we can define them as the "long tail") should caused by a super huge amount and well-distributed excitations. However, in the latter case, one can found that the GA-based sampling together with entanglements (denoted as entanglement-driving GA) show great efficiency when comparing the other algorithms. It implies that in localized orbital case, the "long tail" for the completeness can be characterized by the electronic correlation or entanglement, which explains the good efficiency for the EDGA algorithm.

As a short conclusion for this part, the improved GA-based searching procedure can reach the same completeness with considerable smaller amount of determinants comparing to SR-CAS algorithm in many cases. It shows a higher space-searching efficiency, especially for the EDGA sampling scheme.

B. Heptacene

The acene consisting of adjacent benzene rings with shared bonds, is one of the another types of widely studied conjugated systems because of the controversy over its polyradical feature for long oligomers^{20,70}. We choose the heptacene, a chain acene with 7 rings, as our research object and analyze the wave functions of singlet state S₀ with all valence orbitals and electrons. The DMRG(30,30)[2000]-CI calculations were implemented basing on the HF CMOs from MOLPRO using D_{2h} symmetry.

The relationship between the completeness and the number of collected determinants were shown in Fig. 4(a). It can be easily found that both the original GA and the EDGA schemes own good efficiency. The EDGA procedure reached 99.5% completeness $(\sum_i c_i^2 = 0.995)$ by collecting about 20,000 determinants, while the SRCAS scheme required more than 37,000 determinants to achieve the same completeness. Notice that the total number of determinants within this AS is about 10^{16} , it means we could explore only $1/10^{12}$ of the total configuration space but already achieve a very good approximation for the total wavefunction. After resorting all the determinants we collected in the

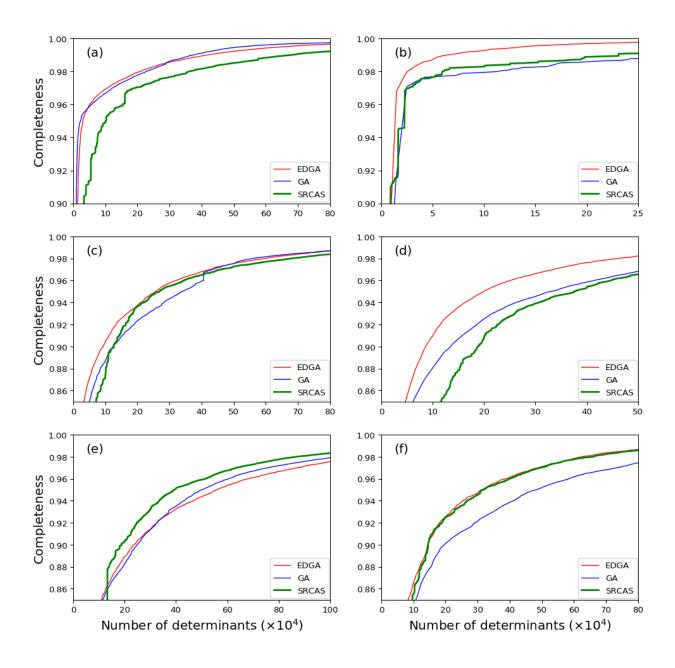


FIG. 3. Comparison of completeness of original GA, EDGA and SRCAS sampling schemes respecting to the number of determinants with coefficients larger than $1e^{-6}$ collected in the sampling routine. The EDGA scheme uses entanglement entropy data of canonical (left) and localized (right) orbitals from DMRG(14,14)[5000]-CI calculations on the ground state S_0 (a, b) and two excited states S_1 (c, d) and S_2 (e, f) of polyacetylene molecule.

EDGA searching procedure by the absolute values of the coefficients from large to small, Fig. 4(b) shows the percentage of various kinds of excitation patterns (number of excitations) related to different numbers of most contributed determinants. It can be clearly found that with more determinants being counted, the proportion of multi-excitations with small coefficients increases obviously. In detail, the percentage of quadruple excitation patterns grows from 0.2% of 2,500 counted determinants to 12.4% of 10,000 and 30.1% of 40,000, despite the fact that the square sum of coefficients of all these counted determinants increases slightly from 0.9979 to 0.9982 and 0.9984.

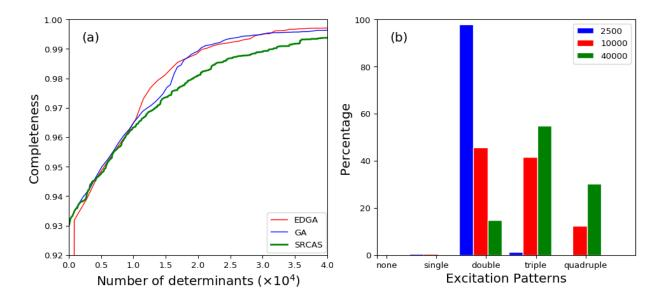


FIG. 4. (a) Comparison of completeness of original GA, EDGA and SRCAS schemes respecting to the number of determinants with coefficients larger than $1e^{-6}$ collected in the sampling routine. (b) The percentage of different excitation patterns among the M = 2500, 10000, 40000 most contributed determinants respecting to the Hartree-Fock determinant.

C. $CuCl_2$

Next example comes to the linear, centrosymmetric transition metal compound $CuCl_2$. Because of the significant multi-configurational character of this transition metal systems, incisive analysis for the electronic structure is highly appreciated. The active space for $CuCl_2$ comprises 21 electrons in 17 orbitals (Cu 3d4s3d', and two sets of Cl 3p orbitals). The added *d* shell, consisting of a linear combination of Cu 3d and 4d orbitals, is denoted as 3d' that added to the Cu valence orbital space. The double-*d* shell are important for a balanced description of the differential electron correlation effects in the $3d^{10}$ and $3d^9$ super-configurations of Cu for both ground and excited states⁷¹. The state-averaged DMRG(21,17)[1000]-SCF calculation was performed with targeted five 2a_g states of the D_{2h} symmetry with equal weights.

Natural orbital occupations numbers (NOONs) of the five states are shown in Fig. 5. It can be found that most states can be easily distinguished basing on the NOONs, except the $3^2\Sigma_g^+$ and $4^2\Sigma_g^+$ states. Both of the two states have 3 singly-occupied orbitals, and NOONs are very close to each other. Their orbital entropies and entanglements are listed in Fig. 6. However, one may notice that it still can't differentiate these two states. In this situation, the analysis of reconstructed determinants can be helpful to understand the results. Tab. II listed the important occupation determinants of these two states. It can be found that $3^2\Sigma_g^+$ and $4^2\Sigma_g^+$ states have the same occupation determinants with the absolute value of coefficients nearly equal. It implies that these two states are different linear combinations of the same CI SDs. Carefully distinguishing the entangled orbital pairs in Fig. 6 and referring to the determinants in Tab. II, we can find that electron excitations prefer to occur in these entangled orbital pairs rather than in unentangled ones, which proves the validity of our entanglement-driving approach. It's also clear that the MO-12,13 and MO-15,16 are bonding-antibonding pairs, respectively, since there are obvious orbital entanglement within each orbital pair as shown in Fig. 6.

TABLE II. Important determinants of states $3^2\Sigma_g^+$ (a) and $4^2\Sigma_g^+$ (b) of CuCl ₂ molecule, with c	orbitals
grouped by irreducible representations of D_{2h} symmetry.	

 $1 + 2 \Sigma^{\perp} + (1) + (1) = (1)$

 $2\Sigma^{\perp}$

Determinant	Coefficient $(3^2\Sigma_g^+)$	Coefficient $(4^2 \Sigma_g^+)$
$ 222\mathrm{d}00,2,2,20,2,220,200\rangle$	0.541808	0.534725
$ 222\mathrm{d}00,2,2,20,2,200,220\rangle$	-0.538178	0.538394
$ 222{\rm d}00,2,2,20,2,220,{\rm d}u0\rangle$	-0.230630	-0.222945
$ 222d00,2,2,20,2,du0,220\rangle$	0.229098	-0.224485
$ 222\mathrm{d}00,2,2,20,2,220,020\rangle$	-0.227210	-0.241580
$ 222\mathrm{d}00,2,2,20,2,020,220\rangle$	0.225559	-0.243068

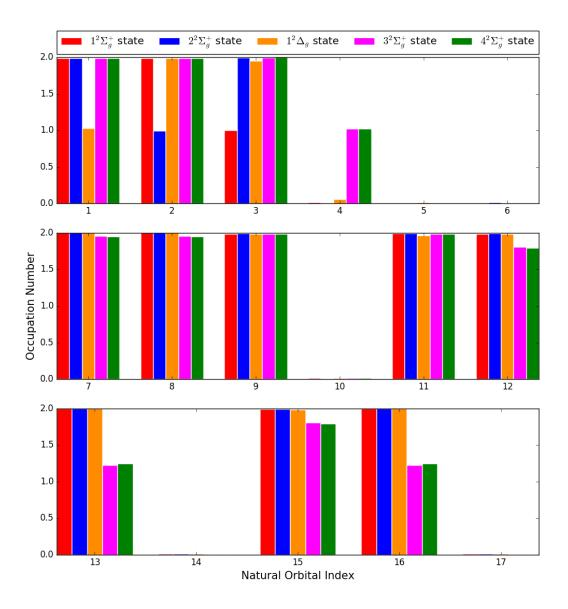


FIG. 5. Calculated NOONs for states $1^{2}\Sigma_{g}^{+}$, $2^{2}\Sigma_{g}^{+}$, $1^{2}\Delta_{g}$, $3^{2}\Sigma_{g}^{+}$, and $4^{2}\Sigma_{g}^{+}$, with orbitals ordered and grouped by irreducible representations of D_{2h} symmetry.

When reconstructing the determinants, we also kept an eye on the efficiency. The relationship between the completeness and the number of determinants collected in the searching process is displayed in Fig. 7 for $3^2\Sigma_g^+$ and $4^2\Sigma_g^+$ states. It can be found that the SRCAS procedure already shows a very good performance in reconstructing the determinants. For example, around 20,000 determinants can reached 99% completeness for

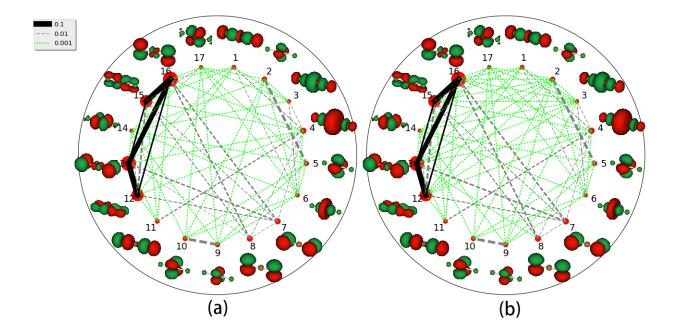


FIG. 6. The entanglements between canonical orbitals of states $3^{2}\Sigma_{g}^{+}$ (a) and $4^{2}\Sigma_{g}^{+}$ (b) of CuCl₂, and the related molecular orbitals. The size of the red circles indicates the magnitude of the values of single-orbital entropy $S_{i}^{(1)}$, and the color and thickness of the lines indicate mutual information I_{ij} .

the $3^{2}\Sigma_{g}^{+}$ state and 30,000 determinants for $4^{2}\Sigma_{g}^{+}$ state. Furthermore, our EDGA scheme can reach the same completeness by collecting about 10,000 determinants less than the SRCAS scheme. The EDGA scheme can easily reach 99.5% completeness by collecting about 30,000 determinants to obtain a very good approximation for the total wavefunction for both the two states.

D. Eu-BTBP(NO₃)₃ complex

In this section, we turn to the europium complex Eu-BTBP(NO₃)₃, in which the BTBP is one of the popular ligands for electively extract trivalent actinides (An) over lanthanide (Ln) fission products by solvent extraction via nitric acid solutions to organic solvents. Nowadays, BTBP has been considered as one of the most promising species for partitioning the minor actinides from radioactive waste^{72–74}. However, we are focus on its electronic structure rather than selectively in this work.

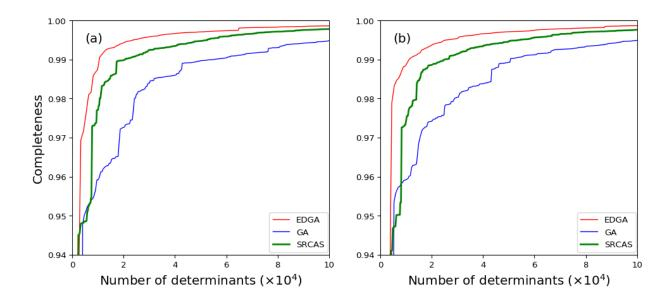


FIG. 7. Comparison of completeness of original GA, EDGA and SRCAS sampling schemes respecting to the number of determinants with coefficients larger than $1e^{-6}$ collected in the sampling routine. The EDGA scheme uses entanglement entropy data of canonical orbitals from DMRG(21,17)[1000]-SCF calculations on the states $3^2\Sigma_q^+$ (a) and $4^2\Sigma_q^+$ (b) of CuCl₂ molecule.

As the start, DMRG(38,36)[1000]-SCF calculations were employed with carefully selected orbitals in order to decide the ground state. The calculated electronic energies can be found in Tab. III. It can clearly find that the maximum spin multiplicity state 7B_1 is the lowest energy electronic state, as reported by Narbutt and Oziminski⁶¹. Using the EDGA to reconstruct the determinants, we can have a more detailed understanding of this electronic state. The 10 most contributed determinants are listed in Tab. IV, the optimized corresponding orbitals are illustrated in Fig. 8, and mutual information and single orbital entropies $S_i^{(1)}$ are illustrated in Fig. 9. It is clear that the wavefunction has obvious multireference character and these 10 determinants cover only 68.9% of the whole CI expansion space, while about 9000 determinants cover 90%. By distinguishing the entangled orbital pairs in Fig. 9 and referring to the determinants in Tab. IV, we can find that the electron excitations with large contribution do occur in entangled pairs. For example, the second determinant in Tab. IV implies two electrons in MO-21 transfer to MO-34, and both the two MOs belong to the NO₃ ligand.

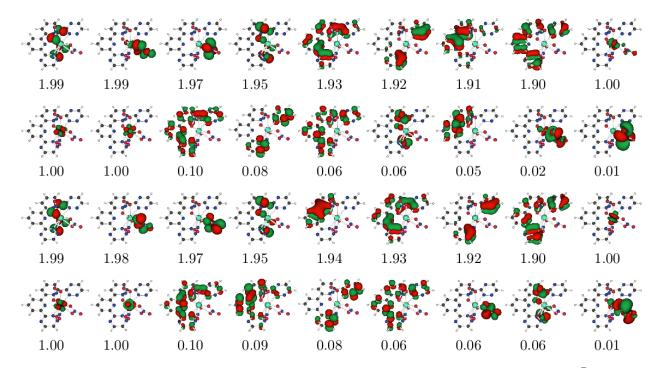


FIG. 8. The optimized NOs and NOONs from DMRG(38,36)[1000]-SCF calculation for 7B_1 state of Eu-BTBP(NO₃)₃. The first and second rows are irreps-*a* orbitals, the third and forth rows are irreps-*b* orbitals in C_2 symmetry. Similar optimized orbitals can be observed for other states.

V. CONCLUSION

In order to improve the sampling efficiency of reconstructing CI expansion for DMRG-MPS wave functions with a large active space, in this work we propose a new methodology of EDGA by virtue of combining the features of the "mutation" and "crossover" in gene algorithm and the concepts of entanglement in quantum information theory.

Our EDGA test calculations for the ground and excited states of various conjugated or

TABLE III. The calculated electronic energies (in Hartree) of Eu-BTBP(NO_3)₃ for different states with various spin multiplicities and irreducible representations by DMRG(38,36)[1000]-SCF calculation. All the energy results should be subtracted by 12710.00 Hartree.

State	${}^{1}A_{1}$	${}^{3}A_{1}$	${}^{5}A_{1}$	$^{7}A_{1}$
Energy	-9.968373	-10.0269954	-10.026785	-9.974740
State	${}^{1}B_{1}$	${}^{3}B_{1}$	${}^{5}B_{1}$	${}^{7}B_{1}$
Energy	-9.941314	-9.9411189	-10.023320	-10.113004

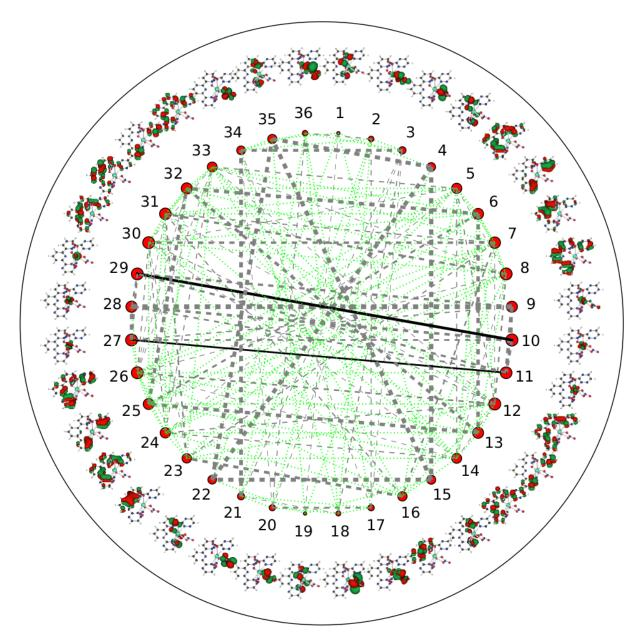


FIG. 9. The entanglement of ${}^{7}B_{1}$ state of Eu-BTBP(NO₃)₃ from DMRG(38,36)[1000]-SCF calculation. The 1-18 orbitals are irreps-*a* orbitals, 19-36 orbitals are irreps-*b* orbitals in C_{2} symmetry. The size of the red circles indicates the magnitude of the values of single-orbital entropy $S_{i}^{(1)}$, and the color and thickness of the lines indicate mutual information I_{ij} .

transition metal compounds (such as polyacetylene, heptacene and CuCl2) verifies that it is feasible for our EDGA to reach a very high completeness (99% or even higher) for CI expansion but only sampling a very small portion (e.g. $1/10^{12}$ for Heptacene) of the total TABLE IV. Important determinants of ${}^{7}B_{1}$ state of Eu-BTBP(NO₃)₃ complex from DMRG(38,36)[1000]-SCF calculation, with orbitals grouped by irreducible representations of C_{2} symmetry.

Determinant	Coefficient
22222222uuu0000000, 22222222uuu0000000)	-0.8057339
$ 22222222uuu0000000, 22022222uuu0000200\rangle$	0.0895062
$ 22202222uuu0000000, 22222222uuu0000020\rangle$	0.0641611
$ 222d2222uuu000u000, 222u222uuu00000d0\rangle$	-0.0640661
$ 222u222uuu000d000, 222d2222uuu00000u0\rangle$	-0.0640522
$ 222d2222uuu000d000, 222u222uuu00000u0\rangle$	0.0633802
$ 22022222uuu0000000, 22222222uuu0000200\rangle$	0.0629711
$ 22222222uuu0002000, 22202222uuu0000000\rangle$	0.0626438
$ 22222222uuu0000000, 22222202uuu0020000\rangle$	0.0600976
22222u22uuu0d00000,222222d2uuu00u0000	-0.0599740

Hilbert space. Comparison with traditional SRCAS also illustrated the remarkable improvements for efficiency and stability in our EDGA calculations for large active spaces.

Therefore, EDGA can be expected to be a useful analysis tool for DMRG wave functions with a very large number of active orbitals.

VI. ACKNOWLEDGEMENT

The work was supported by the National Natural Science Foundation of China (Grant Nos. 21373109 and 21673109).

REFERENCES

- ¹White, S. R. Density matrix formulation for quantum renormalization groups. *Phys. Rev. Lett.* **1992**. *69*, 2863.
- ²White, S. R.; Noack, R. Real-space quantum renormalization groups. *Phys. Rev. Lett.* **1992**. *68*, 3487.

- ³Mitrushenkov, A. O.; Fano, G.; Ortolani, F.; Linguerri, R.; Palmieri, P. Quantum chemistry using the density matrix renormalization group. *J. Chem. Phys.* **2001**. *115*, 6815– 6821.
- ⁴Chan, G. K.-L.; Head-Gordon, M. Highly correlated calculations with a polynomial cost algorithm: A study of the density matrix renormalization group. *J. Chem. Phys.* **2002**. *116*, 4462–4476.
- ⁵Legeza, Ö.; Röder, J.; Hess, B. Controlling the accuracy of the density-matrix renormalization-group method: The dynamical block state selection approach. *Phys. Rev. B* **2003**. *67*, 125114.
- ⁶Legeza, Ö.; Röder, J.; Hess, B. QC-DMRG study of the ionic-neutral curve crossing of LiF. *Mol. Phys.* **2003**. *101*, 2019–2028.
- ⁷Legeza, Ö.; Sólyom, J. Optimizing the density-matrix renormalization group method using quantum information entropy. *Phys. Rev. B* **2003**. *68*, 195116.
- ⁸Legeza, Ö.; Sólyom, J. Quantum data compression, quantum information generation, and the density-matrix renormalization-group method. *Phys. Rev. B* **2004**. *70*, 205118.
- ⁹Chan, G. K.-L. An algorithm for large scale density matrix renormalization group calculations. *J. Chem. Phys.* **2004**. *120*, 3172–3178.
- ¹⁰Moritz, G.; Hess, B. A.; Reiher, M. Convergence behavior of the density-matrix renormalization group algorithm for optimized orbital orderings. *J. Chem. Phys.* 2005. 122, 024107.
- ¹¹Moritz, G.; Wolf, A.; Reiher, M. Relativistic DMRG calculations on the curve crossing of cesium hydride. *J. Chem. Phys.* **2005**. *123*, 184105.
- ¹²Rissler, J.; Noack, R. M.; White, S. R. Measuring orbital interaction using quantum information theory. *Chem. Phys.* **2006**. *323*, 519–531.
- ¹³Legeza, Ö.; Noack, R.; Sólyom, J.; Tincani, L. Applications of quantum information in the density-matrix renormalization group. In *Computational Many-Particle Physics*, Springer, **2008**. 653–664.
- ¹⁴Chan, G. K.-L.; Zgid, D. The density matrix renormalization group in quantum chemistry. *Ann. Rep. Comp. Chem.* **2009**. *5*, 149–162.
- ¹⁵Marti, K. H.; Reiher, M. The density matrix renormalization group algorithm in quantum chemistry. *Z. Phys. Chem.* **2010**. 224, 583–599.

- ¹⁶Chan, G. K.-L.; Sharma, S. The density matrix renormalization group in quantum chemistry. *Annu. Rev. Phys. Chem.* **2011**. *62*, 465–481.
- ¹⁷Ma, Y.; Ma, H. Assessment of various natural orbitals as the basis of large active space density-matrix renormalization group calculations. *J. Chem. Phys.* **2013**. *138*, 224105.
- ¹⁸Legeza, Ö.; Veis, L.; Poves, A.; Dukelsky, J. Advanced density matrix renormalization group method for nuclear structure calculations. *Phys. Rev. C* 2015. *92*, 051303.
- ¹⁹Chan, G. K.-L.; Keselman, A.; Nakatani, N.; Li, Z.; White, S. R. Matrix product operators, matrix product states, and ab initio density matrix renormalization group algorithms. *J. Chem. Phys.* **2016**. *145*, 014102.
- ²⁰Hachmann, J.; Dorando, J. J.; Avilés, M.; Chan, G. K.-L. The radical character of the acenes: a density matrix renormalization group study. *J. Chem. Phys.* **2007**. *127*, 134309.
- ²¹Mizukami, W.; Kurashige, Y.; Yanai, T. More π electrons make a difference: Emergence of many radicals on graphene nanoribbons studied by ab initio DMRG theory. *J. Chem. Theory Comput.* **2012**. *9*, 401–407.
- ²²Zgid, D.; Nooijen, M. The density matrix renormalization group self-consistent field method: Orbital optimization with the density matrix renormalization group method in the active space. *J. Chem. Phys.* **2008**. *128*, 144116.
- ²³Ghosh, D.; Hachmann, J.; Yanai, T.; Chan, G. K.-L. Orbital optimization in the density matrix renormalization group, with applications to polyenes and β-carotene. *J. Chem. Phys.* **2008**. *128*, 144117.
- ²⁴Sun, Q.; Yang, J.; Chan, G. K.-L. A general second order complete active space selfconsistent-field solver for large-scale systems. *Chem. Phys. Lett.* **2017**.
- ²⁵Wouters, S.; Bogaerts, T.; Van Der Voort, P.; Van Speybroeck, V.; Van Neck, D. Communication: DMRG-SCF study of the singlet, triplet, and quintet states of oxo-Mn (Salen). *J. Chem. Phys.* **2014**. *140*, 241103.
- ²⁶Ma, Y.; Knecht, S.; Keller, S.; Reiher, M. Second-Order Self-Consistent-Field Density-Matrix Renormalization Group. *arXiv preprint arXiv:1611.05972* 2016.
- ²⁷Ma, Y.; Wen, J.; Ma, H. Density-matrix renormalization group algorithm with multilevel active space. *J. Chem. Phys.* **2015**. *143*, 034105.
- ²⁸Kurashige, Y.; Yanai, T. Second-order perturbation theory with a density matrix renormalization group self-consistent field reference function: Theory and application to the study of chromium dimer. *J. Chem. Phys.* **2011**. *135*, 094104.

- ²⁹Guo, S.; Watson, M.; Hu, W.; Sun, Q.; Chan, G. N-Electron Valence State Perturbation Theory Based on a Density Matrix Renormalization Group Reference Function, with Applications to the Chromium Dimer and a Trimer Model of Poly (p-Phenylenevinylene). *J. Chem. Theory Comput.* **2016**. *12*, 1583–1591.
- ³⁰Freitag, L.; Knecht, S.; Angeli, C.; Reiher, M. Multireference Perturbation Theory with Cholesky Decomposition for the Density Matrix Renormalization Group. *J. Chem. Theory Comput.* **2017**. *13*, 451.
- ³¹Phung, Q.; Wouters, S.; Pierloot, K. Cumulant Approximated Second-Order Perturbation Theory Based on the Density Matrix Renormalization Group for Transition Metal Complexes: A Benchmark Study. *J. Chem. Theory Comput.* **2016**. *12*, 4352–4361.
- ³²Yanai, T.; Kurashige, Y.; Neuscamman, E.; Chan, G. K.-L. Multireference quantum chemistry through a joint density matrix renormalization group and canonical transformation theory. *J. Chem. Phys.* **2010**. *132*, 024105.
- ³³Neuscamman, E.; Yanai, T.; Chan, G. K.-L. Strongly contracted canonical transformation theory. *J. Chem. Phys.* **2010**. *132*, 024106.
- ³⁴Saitow, M.; Kurashige, Y.; Yanai, T. Multireference configuration interaction theory using cumulant reconstruction with internal contraction of density matrix renormalization group wave function. *J. Chem. Phys.* **2013**. *139*, 044118.
- ³⁵Saitow, M.; Kurashige, Y.; Yanai, T. Fully internally contracted multireference configuration interaction theory using density matrix renormalization group: A reduced-scaling implementation derived by computer-aided tensor factorization. *J. Chem. Theory Comput.* **2015**. *11*, 5120–5131.
- ³⁶Dorando, J. J.; Hachmann, J.; Chan, G. K.-L. Analytic response theory for the density matrix renormalization group. *J. Chem. Phys.* **2009**. *130*, 184111.
- ³⁷Nakatani, N.; Wouters, S.; Van Neck, D.; Chan, G. K.-L. Linear response theory for the density matrix renormalization group: Efficient algorithms for strongly correlated excited states. *J. Chem. Phys.* **2014**. *140*, 024108.
- ³⁸Freitag, L.; Knecht, S.; Keller, S. F.; Delcey, M. G.; Aquilante, F.; Pedersen, T. B.; Lindh, R.; Reiher, M.; González, L. Orbital entanglement and CASSCF analysis of the Ru–NO bond in a Ruthenium nitrosyl complex. *Phys. Chem. Chem. Phys.* **2015**. *17*, 14383–14392.
- ³⁹Kurashige, Y.; Chan, G. K.-L.; Yanai, T. Entangled quantum electronic wavefunctions of the Mn4CaO5 cluster in photosystem II. *Nat. Chem.* **2013**. *5*, 660–666.

- ⁴⁰Shirai, S.; Kurashige, Y.; Yanai, T. Computational Evidence of Inversion of 1La and 1Lb-Derived Excited States in Naphthalene Excimer Formation from ab Initio Multireference Theory with Large Active Space: DMRG-CASPT2 Study. *J. Chem. Theory Comput.* **2016**. 12, 2366–2372.
- ⁴¹Ziesche, P. Pair Densities, Particle Number Fluctuations, and a Generalized Density Functional Theory. In *Electron Correlations and Materials Properties*, Springer, **1999**. 361– 379.
- ⁴²Huang, Z.; Kais, S. Entanglement as measure of electron–electron correlation in quantum chemistry calculations. *Chem. Phys. Lett.* **2005**. *413*, 1–5.
- ⁴³Pelzer, K.; Greenman, L.; Gidofalvi, G.; Mazziotti, D. A. Strong correlation in acene sheets from the active-space variational two-electron reduced density matrix method: effects of symmetry and size. *J. Phys. Chem. A* **2011**. *115*, 5632–5640.
- ⁴⁴Luzanov, A.; Prezhdo, O. Weyl representation of the permutation operators and exchange interaction. *Int. J. Quantum Chem.* **2004**. *96*, 474–482.
- ⁴⁵Boguslawski, K.; Tecmer, P.; Barcza, G.; Legeza, O.; Reiher, M. Orbital entanglement in bond-formation processes. *J. Chem. Theory Comput.* **2013**. *9*, 2959–2973.
- ⁴⁶Mottet, M.; Tecmer, P.; Boguslawski, K.; Legeza, Ö.; Reiher, M. Quantum entanglement in carbon–carbon, carbon–phosphorus and silicon–silicon bonds. *Phys. Chem. Chem. Phys.* **2014**. *16*, 8872–8880.
- ⁴⁷Boguslawski, K.; Tecmer, P.; Legeza, Ö.; Reiher, M. Entanglement Measures for Singleand Multireference Correlation Effects. *J. Phys. Chem. Lett.* **2012**. *3*, 3129–3135.
- ⁴⁸Stein, C.; von Burg, V.; Reiher, M. The Delicate Balance of Static and Dynamic Electron Correlation. J. Chem. Theory Comput. **2016**. 12, 3764–3773.
- ⁴⁹Stein, C.; Reiher, M. Automated Selection of Active Orbital Spaces. *J. Chem. Theory Comput.* **2016**. *12*, 1760–1771.
- ⁵⁰Stein, C. J.; Reiher, M. Automated Identification of Relevant Frontier Orbitals for Chemical Compounds and Processes. *arXiv preprint arXiv:1702.00450* **2017**.
- ⁵¹Duperrouzel, C.; Tecmer, P.; Boguslawski, K.; Barcza, G.; Legeza, Ö.; Ayers, P. W. A quantum informational approach for dissecting chemical reactions. *Chem. Phys. Lett.* **2015**. *621*, 160–164.
- ⁵²Stein, C. J.; Reiher, M. Measuring multi-configurational character by orbital entanglement. *Mol. Phys.* 2017. 1–10.

- ⁵³Szilvási, T.; Barcza, G.; Legeza. Concept of chemical bond and aromaticity based on quantum information theory. *Physics* **2015**.
- ⁵⁴McCulloch, I. P. From density-matrix renormalization group to matrix product states. *Journal of Statistical Mechanics: Theory and Experiment* **2007**. 2007, P10014.
- ⁵⁵Schollwöck, U. The density-matrix renormalization group in the age of matrix product states. *Ann. Phys.* **2011**. *326*, 96–192.
- ⁵⁶Nakatani, N.; Chan, G. K.-L. Efficient tree tensor network states (TTNS) for quantum chemistry: Generalizations of the density matrix renormalization group algorithm. *J. Chem. Phys.* **2013**. *138*, 134113.
- ⁵⁷Szalay, S.; Pfeffer, M.; Murg, V.; Barcza, G.; Verstraete, F.; Schneider, R.; Legeza, Ö. Tensor product methods and entanglement optimization for ab initio quantum chemistry. *Int. J. Quantum Chem.* **2015**. *115*, 1342–1391.
- ⁵⁸Moritz, G.; Reiher, M. Decomposition of density matrix renormalization group states into a Slater determinant basis. *J. Chem. Phys.* **2007**. *126*, 244109.
- ⁵⁹Boguslawski, K.; Marti, K. H.; Reiher, M. Construction of CASCI-type wave functions for very large active spaces. *J. Chem. Phys.* **2011**. *134*, 224101.
- ⁶⁰Frisch, M. J.; Trucks, G. W.; Schlegel, H. B.; Scuseria, G. E.; Robb, M. A.; Cheeseman, J. R.; Scalmani, G.; Barone, V.; Petersson, G. A.; Nakatsuji, H.; Li, X.; Caricato, M.; Marenich, A. V.; Bloino, J.; Janesko, B. G.; Gomperts, R.; Mennucci, B.; Hratchian, H. P.; Ortiz, J. V.; Izmaylov, A. F.; Sonnenberg, J. L.; Williams-Young, D.; Ding, F.; Lipparini, F.; Egidi, F.; Goings, J.; Peng, B.; Petrone, A.; Henderson, T.; Ranasinghe, D.; Zakrzewski, V. G.; Gao, J.; Rega, N.; Zheng, G.; Liang, W.; Hada, M.; Ehara, M.; Toyota, K.; Fukuda, R.; Hasegawa, J.; Ishida, M.; Nakajima, T.; Honda, Y.; Kitao, O.; Nakai, H.; Vreven, T.; Throssell, K.; Montgomery, J. A., Jr.; Peralta, J. E.; Ogliaro, F.; Bearpark, M. J.; Heyd, J. J.; Brothers, E. N.; Kudin, K. N.; Staroverov, V. N.; Keith, T. A.; Kobayashi, R.; Normand, J.; Raghavachari, K.; Rendell, A. P.; Burant, J. C.; Iyengar, S. S.; Tomasi, J.; Cossi, M.; Millam, J. M.; Klene, M.; Adamo, C.; Cammi, R.; Ochterski, J. W.; Martin, R. L.; Morokuma, K.; Farkas, O.; Foresman, J. B.; Fox, D. J. Gaussian 09 Revision B.03, **2010**. Gaussian Inc. Wallingford CT.
- ⁶¹Narbutt, J.; Oziminski, W. P. Selectivity of bis-triazinyl bipyridine ligands for americium (III) in Am/Eu separation by solvent extraction. Part 1. Quantum mechanical study on the structures of BTBP complexes and on the energy of the separation. *Dalton Trans.*

2012. *41*, 14416–14424.

- ⁶²Wolf, A.; Reiher, M.; Hess, B. A. Transgressing theory boundaries: the generalized Douglas–Kroll transformation. *J. Chem. Phys.* **2002**. 117, 9215–9226.
- ⁶³Reiher, M.; Wolf, A. Exact decoupling of the Dirac Hamiltonian. I. General theory. J. Chem. Phys. 2004. 121, 2037.
- ⁶⁴Widmark, P. O.; Malmqvist, P. A.; Roos, B. O. Density matrix averaged atomic natural orbital (ANO) basis sets for correlated molecular wave functions. *Theor. Chem. Acc.* **1990**. 90, 87–114.
- ⁶⁵Knecht, S.; Hedegård, E. D.; Keller, S.; Kovyrshin, A.; Ma, Y.; Muolo, A.; Stein, C. J.; Reiher, M. New Approaches for ab initio Calculations of Molecules with Strong Electron Correlation. *Chimia* **2016**. *70*, 244.
- ⁶⁶Keller, S.; Reiher, M. Spin-adapted matrix product states and operators. *J. Chem. Phys.* **2016**. *144*, 134101.
- ⁶⁷Aquilante, F.; Autschbach, J.; Carlson, R. K.; Chibotaru, L. F.; Delcey, M. G.; Vico, L. D.; Galván, I. F.; Ferré, N.; Frutos, L. M.; Gagliardi, L. Molcas 8: New capabilities for multiconfigurational quantum chemical calculations across the periodic table. *J. Comput. Chem.* **2015**. *37*, 506.
- ⁶⁸Werner, H.-J.; Knowles, P. J.; Knizia, G.; Manby, F. R.; Schütz, M.; et al. MOLPRO, version 2010.1, a package of ab initio programs, **2010**. See http://www.molpro.net.
- ⁶⁹Pipek, J.; Mezey, P. G. A fast intrinsic localization procedure applicable for abinitio and semiempirical linear combination of atomic orbital wave functions. *J. Chem. Phys.* **1989**. 90, 4916–4926.
- ⁷⁰Huzak, M.; Deleuze, M. Benchmark theoretical study of the electric polarizabilities of naphthalene, anthracene, and tetracene. *J. Chem. Phys.* **2013**. *138*, 024319.
- ⁷¹Fischer, C. F. Oscillator strengths for 2S-2P transitions in the copper sequence. *J. Phys. B* **1977**. *10*, 1241.
- ⁷²Hancock, R. D. The pyridyl group in ligand design for selective metal ion complexation and sensing. *Chem. Soc. Rev.* 2013. 42, 1500–1524.
- ⁷³Panak, P. J.; Geist, A. Complexation and extraction of trivalent actinides and lanthanides by triazinylpyridine N-donor ligands. *Chem. Rev.* **2013**. *113*, 1199–1236.
- ⁷⁴Jones, M. B.; Gaunt, A. J. Recent developments in synthesis and structural chemistry of nonaqueous actinide complexes. *Chem. Rev.* 2012. 113, 1137–1198.