A Coevolutionary Approach to Experience-based Optimization

Shengcai Liu^a, Ke Tang^{a,*}, Bernhard Sendhoff^b, Xin Yao^c

^a USTC-Birmingham Joint Research Institute in Intelligent Computation and Its Applications (UBRI), School of Computer Science and Technology, University of Science and Technology of China, Hefei, Anhui, China

^bHonda Research Institute Europe GmbH, Offenbach 63073, Germany
^cDepartment of Computer Science and Engineering, Southern University of Science and
Technology, Shenzhen, China

Abstract

Solvers for hard optimization problems are usually built to solve a set of problem instances (e.g., a problem class), rather than a single one. It would be desirable if the performance of a solver could be enhanced as it solves more problem instances, i.e., gains more experience. This paper studies how a solver could be enhanced based on its past problem-solving experiences. Specifically, we focus on offline methods which can be understood as a training process of solvers before deploying them. Previous research arising from different aspects are first reviewed in a unified context, termed experience-based optimization. The existing methods mainly deal with the two issues in training, i.e., training instance selection and adapting the solver to the training instances, in two independent phases, although these two issues are correlated since the performance of the solver is dependent on the instances on which it is trained. Hence, a new method, dubbed LiangYi, is proposed to address these two issues simultaneously. LiangYi maintains a set of solvers and a set of instances. In the training process, the two sets co-evolve and compete against each other, so that LiangYi can iteratively identify new training instances that are challenging for the current solver

^{*}Corresponding author

Email addresses: liuscyyf@mail.ustc.edu.cn (Shengcai Liu), ketang@ustc.edu.cn (Ke Tang), bernhard.sendhoff@honda-ri.de (Bernhard Sendhoff), xiny@sustc.edu.cn (Xin Yao)

population and improve the current solvers. An instantiation of LiangYi on the Travelling Salesman Problem is presented. Empirical results on a test set containing 10000 instances showed that LiangYi could evolve solvers that perform significantly better than the solvers trained by other state-of-the-art training methods. Empirical studies on the behaviours of LiangYi also confirmed that it was able to continuously improve the solver through coevolution.

Keywords: combinatorial optimization, parallel solvers, competitive coevolution

1. Introduction

Hard optimization problems (e.g., NP-hard problems) are ubiquitous in artificial intelligence (AI) research and real-world applications. To tackle them, numerous solvers have been proposed over the last few decades [1]. In general, a solver is designed for a certain problem domain rather than a single instance, because when used in practice, it usually needs to solve many different instances belonging to that domain. Many such solvers are heuristic methods, the performance (e.g., time complexity required to obtain the optimal solution) of which can hardly be rigorously proved. As a result, the development of these solvers typically involves repeatedly testing it against a number of problem instances and adjusting it based on the test results [2].

Given that both the design and the applications of a solver would involve many problem instances, a natural question is whether a solver could leverage on the experience acquired from solving previous problem instances to grow/enhance its capacity in solving new problem instances. This simple intuition motivated the term that is referred to as experience-based optimization (EBO) in our work. EBO concerns designing mechanisms that can improve the performance of a solver as it solves more and more problem instances.

The intuitions behind EBO are two-fold. First, any human expert in a specific domain starts as a novice and his/her path to an expert mainly relies on the gradual accumulation of problem-solving experience in this domain. Second,

exploiting past experience to facilitate the solving of new problems, from a more technical point of view, concerns the generalization of past experience, which lies in the heart of AI research, particularly in machine learning. The past few decades have witnessed great progresses in machine learning, where most successes were achieved in building a learner that can correctly map an input signal (e.g., an image) to a predefined output (e.g., a label). It is interesting to ask whether similar idea could be developed to encompass more complex problems such as NP-hard optimization problems, which may introduce new challenges as the desired output will no longer be a label (or other types of variables), but a solution to the optimization problem.

EBO could offer three advantages in practice. First, it enables an automated process analogous to life-long learning and thus alleviate the tedious step-by-step fine-tuning or upgrade work that is now mostly done by human experts. Second, as EBO methods improve the performance of the solver automatically, it would be able to better exploit high-performance computing facilities to generate and test much more problem instances than a domain expert can do manually, such that the risk of over-tuning the solver to a small set of problem instances can be reduced. Finally, the underlying properties of real-world hard optimization problem instances, even if they are from exactly the same problem class, may change over time. Since in EBO solvers are dynamically updated when solving more and more problem instances, they could better handle the changing world.

Similar to many machine learning techniques, EBO may run in two modes, i.e., the offline and online modes. For the offline mode, a set of problem instances is fed to an EBO method and the solver is updated after collecting the solutions it obtained on all the instances. For the online mode, problem instances are fed to an EBO method one at a time and the solver is updated immediately after solving an instance. In practice, the offline mode might be more important since a set of training instances are usually available when designing a solver. The online mode is more likely to occur after the solver is deployed in a real-world application. Even in this case, the offline mode could still be adopted since the solver could be updated until collecting more instances. In this paper, we focus

on the offline mode as the first step to investigate EBO. Specifically, our work consists of three main parts, as summarized below:

- (1) A systematic overview of the key issues in EBO: In the literature, there have been several attempts to design mechanisms that enhance a solver based on past experience. For examples, transfer methods [3, 4, 5], as the name implies, transfer the useful information extracted from solved instances to unsolved problem instances. Automatic algorithm configuration [2, 6], portfolio-based algorithm selection [7, 8, 9], and automatic portfolio construction [10, 11, 12, 13, 14, 15] seek to identify better parameter settings, algorithm selectors, and portfolios of algorithms, respectively, based on historical data. Although all these methods are within the scope of EBO and thus relevant to one another, they were developed through independent paths and have never been discussed in a unified context. We first bring together the existing literature on the offline scenario of EBO, and review them under the unified umbrella of EBO, so as to make the key issues in EBO clearer.
- (2) A new offline training approach for EBO. A (and probably the most fundamental) form of offline EBO methods is to train the solvers with many problem instances, so as to obtain well-developed solvers before deployment. This scenario involves at least two questions, i.e., where the training instances come from and how the solver is adapted (trained) to the training instances. These two issues were usually treated through two independent phases and seldom addressed simultaneously in the literature. We argue that they are inter-correlated and hence propose a coevolutionary framework, namely LiangYi, to address them as a whole.
- (3) A case study of LiangYi on the Travelling Salesman Problem (TSP). To assess the potential of LiangYi, a specific instantiation of it is implemented based on the Chained Lin-Kernighan (CLK) algorithm for the TSP. Empirical studies are conducted to compare LiangYi to other state-of-the-art methods, as well as to investigate the properties of LiangYi.

The rest of this paper is structured as follows. Section 2 first gives a definition of the offline training in EBO and presents the key issues for describing the offline training methods, and then review the existing methods. Section 3 presents the approach LiangYi. Section 4 instantiates LiangYi on the TSP and reports the empirical results. Section 5 concludes the paper and outlines directions for future research.

2. Offline Training Methods in EBO

Given an optimization task T and a performance metric m, the training in EBO is defined as improving a solver s on optimization task T with respect to performance metric m through experience E. This definition borrows some basic concepts (i.e., T, m, E) from the definition of machine learning by Mitchell [16], yet each of them has a concrete meaning here. Specifically, the optimization task T is conceptually an instance set containing all the target instances to which the solver is expected to be applied. The performance metric m is user-specified and it is often related to the computational resources consumed by the solver (such as runtime or memory) or the quality of the solution found. Conceptually, the experience E includes all possibly useful information which could be obtained from the solver's solving training instances, such as the state of s (e.g., the parameter values of s), the solved instances and the corresponding solutions obtained by s on them, the time needed by s to find these solutions, and the processes of s solving these instances (e.g., the search trajectory for a search based solver). Although all these information could be useful for improving s, different training methods may focus on using different information, which we will discuss more in the next few sections.

To improve the solver s on task T, a training method must consider two things: How to use s and the training instances to produce useful experience and how to exploit the experience so as to enhance s. Generally, a solver s is comprised of multiple different parts (for example, a search-based solver includes at least an initialization module and a search operator). It is conceivable that

if s is improved by training, some parts of s are necessarily changed during the training process. Based on these analyses, we consider that an offline training method consists of three essential parts:

- the form of the solver being trained;
- the settings of the training instances;
- the training algorithm that manipulates the solver and the training instances to produce experience, and exploits the experience to improve the solver.

With this framework, we can describe offline training methods in EBO in a unified way. In the combinatorial optimization field, there have been various attempts by different communities to obtain solvers through training. The next few sections review such research.

2.1. Automatic Algorithm Configuration Methods

The first class of methods are automatic algorithm configuration (AAC) methods [2, 6]. AAC methods improve the solver (a parameterized algorithm) on the optimization task by finding parameter values under which the solver achieves high performance on the target instances. Specifically, AAC methods adopt a two-stage strategy. They first build a training set containing the training instances that are representative of the target instances, and then run the training algorithms to find high-performance parameter values on the training set. Due to the assumed similarity between the training instances and the target instances, the found parameter configurations are expected to perform well on the target instances as well. A number of efficient methods have been developed in the field of AAC, such as CALIBRA [17], Paramills [6], GGA [18], SMAC [19] and irace [20]. Using our framework presented previously, AAC methods can be expressed as follows:

• The solver s being trained is a parameterized algorithm. ¹

 $^{^{1}}$ Although there may be some significant differences between the parameterized algorithms

- The efficacy of AAC methods depend greatly on the selection of the training instances, that is, the training instances should represent the target instances well so that the optimized performance on the training instances could be favourably transferred to the target instances. The usual practice in setting training instances for AAC methods [6, 18, 19, 20] is that the training instances are directly selected from some benchmarks, or are randomly generated through some instance generators. Such practice is based on the assumption that the selected benchmarks and generators could represent the target scenarios to which the solver will be applied to. This assumption however has sparked some controversy [21, 22], which we will discuss more in Section 3.
- Essentially, in the training process, AAC methods would test different parameter configurations with the training set; therefore the experience E produced is actually those tested parameter configurations and the corresponding test results. The way of exploiting E is simple reserving the best-performing one.

Different AAC methods mainly differ in how they deal with the specific issues when producing E. Among these issues the most important ones include: Which parameter configurations should be evaluated, which instances should be used to evaluate a parameter configuration, how to reasonably compare two configurations, and when to terminate the evaluation of those poorly performing configurations. A detailed review of these aspects in this area is beyond the scope of this paper and one may refer to [2, 6] for a more comprehensive treatment on the subject.

⁽in the aspects such as the types of the parameters, or the number of the parameters) that different AAC methods can handle, we choose to ignore these details because what we want to clarify here is which part of the solver is changed by the training, and the solver description, i.e., a parameterized algorithm, is enough for this purpose. Such a simplicity principle also applies in the reviews of other kinds of methods.

2.2. Portfolio-based Algorithm Selection Methods

The second class of methods are portfolio-based algorithm selection (PAS) methods [7, 8, 9]. Although there are different interpretations of this term "portfolio" in the literature, we use it here to denote a solver that contains several candidate algorithms and always selects one of them when solving a problem instance. To improve the solver (an algorithm portfolio), unlike AAC methods, PAS methods do not change the algorithms that constitute the solver, but build a selector that can accurately select the best from the candidate algorithms for each instance. PAS methods adopt the same two-stage strategy as AAC methods, except that the second-stage training algorithms in PAS methods are used to establish the selector. Using our framework presented previously, PAS methods can be expressed as follows:

- The solver s being trained is an algorithm portfolio.
- The training instance settings for *PAS* methods are the same as *AAS* methods.
- To build the algorithm selector, PAS methods first gather performance data by running each candidate algorithm on the training instances., and then build an algorithm selector based on the gathered data. The experience E produced in the training is the performance data, and the exploitation of E is carried out in this way: First suitable features that characterize problem instances are identified, and then the feature values of training instances are computed; Once each training instance is represented by a vector of feature values, the performance data (E) is transformed into a set of training data. Machine learning techniques are then used to learn from the training data a mapping from instance features to algorithms, which is exactly the algorithm selector.

Different PAS methods build different models to do the mapping (selection), such as regression models [23, 24, 25, 26, 27, 28] (so-called empirical performance models), classification models [29, 30, 31, 32, 27, 28] and

ranking models [33]. ² For additional information one may refer to the survey of many approaches to algorithm selection from cross-disciplinary perspectives [8] and the constantly updated survey [9] focusing on the contributions made in the area of combinatorial search problems.

2.3. Automatic Portfolio Construction Methods

The third class of methods are automatic portfolio construction (APC) methods, which seek to automatically build an algorithm portfolio from scratch. APC methods [10, 11, 12, 13] not only change the constituent algorithms in the portfolio, but also establishes an algorithm selector. Another class of portfolio construction methods, called automatic parallel portfolio construction (APPC) methods [34, 14] differ from APC methods in that they seek to construct a parallel algorithm portfolio that runs all candidate algorithms in parallel when solving an instance. In other words, APPC methods also change the constituent algorithms in the portfolio, but do not involve any algorithm selection. Like AAC methods and PAS methods, both APC methods and APPC methods also adopt a two-stage strategy. Using our framework presented previously, APC and APPC methods can be expressed as follows:

- The solver s being trained by APC methods is an algorithm portfolio, while the solver s being trained by APPC methods is a parallel algorithm portfolio.
- The training instance settings for APC methods and APPC methods are the same as AAC methods.
- Basically, APC methods and APPC methods seek to find algorithms that
 can cooperate with each other to form the portfolio, which implies these
 algorithms need to perform differently from each other. The representative method of APC methods, Hydra [10, 11], adopts a simple and greedy

²Although many of the methods cited here are not originally proposed for combinatorial optimization problems, the ideas behind them are very general and apply to the combinatorial optimization problems as well.

strategy to achieve the cooperation between the algorithms. Based on a parameterized algorithm, Hydra repeatedly finds an algorithm configuration (or multiple configurations in [11]) that complements the current portfolio to the greatest extent to add to the portfolio. Another representative method, ISAC [12, 13], implements the cooperation between the algorithms by explicitly clustering the training instances into different parts based on normalized instance features, and then assigning these clusters to different algorithm configurations (based on a parameterized algorithm). In general, any idea that promotes the difference between the behaviours of algorithms can be helpful in constructing portfolios. For instance, the idea of Negatively Correlated Search (NCS), which was proposed in our previous work [42], can be extended for constructing portfolios. NCS comprises multiple search processes (e.g., algorithms) that are run in parallel, and information is shared to explicitly encourage each search process to emphasize the regions that are not covered by others. In case of portfolio construction, NCS can be used to simultaneously find multiple algorithms whose coverages on the instances do not overlap each other. This construction (different from Hydra) is a one-step process, and (different from ISAC) it does not rely on the features of instances.

Both Hydra and ISAC call an AAC method (to find the algorithm to add to the portfolio) and a PAS method (to build an algorithm selector) as subroutines. Thus the experience collection and exploitation in them are done by their respective subroutines.

The representative APPC method ParHydra [34] is similar to Hydra except that ParHydra has no PAS method involved. Another APPC method EPM-PAP [14] select algorithms from a pool of candidates to form a parallel portfolio of which the constituent algorithms would interact with each other at run time. Since directly evaluating all possible portfolios is computationally prohibitive, EPM-PAP adopts a specially designed metric to evaluate a portfolio, based only on the individual performance of

each constituent algorithm of the portfolio. In the training the experience E produced by EPM-PAP is the performances of all candidate algorithms on the training instances, and the exploitation of E is using enumeration equipped with the metric to find the best portfolio.

2.4. Transfer Methods

The last class of methods are transfer methods, which explicitly extract useful information from solving processes of the training instances, and use it to improve the performance of the solver on the target instances. The biggest difference between transfer methods and the methods reviewed above is that the former collect experience based on every single instance, while the latter collect based on a set of instances. Recall that AAC methods run the candidate algorithms on a set of instances to evaluate them, and PAS methods run the member algorithms on all training instances to collect the training data. On comparison, transfer methods extract information from each individual training instance, and the extraction of different instances is independent of each other. Two specific transfer methods, dubbed XSTAGE [3] and MEMETrans [4], are reviewed here 3 . Both of them enhance search-based solvers by introducing high-quality solutions during the solving processes. Using our framework presented previously, they can be expressed as:

• The solver s being trained by XSTAGE is a multi-restart local search algorithm in which a value function is used to determine the starting point for each local search process. This value function is actually a regression model, and its coefficients are constantly refined through the whole algorithm run.

The solvers s being trained by MEMETrans are search-based meta-heuristics.

³In the paper [3] that proposed XSTAGE, the term XSTAGE is used to denote the composition of the training method and the solver. We use XSTAGE here only to denote the training method. The term MEMETrans is created by us to denote the transfer method proposed by [4] since the paper does not give a term for this method.

- XSTAGE collects training instances and target instances from the same benchmark, implicitly assuming these instances are similar enough to make the transfer useful. MEMETrans collects training instances and target instances from multiple heterogeneous benchmarks, and uses an instance similarity measure to determine given a target instance, which training instances will be used.
- Both XSTAGE and MEMETrans first run the solvers to solve the training instances. The experience E produced by XSTAGE is the final value functions of these runs, and the experience E produced by MEMETrans is the obtained solutions.

To exploit E, XSTAGE combines all the value functions in a majority voting manner into one value function which will be used in the output solver, and MEMETrans learns a mapping from each solved training instance to its corresponding solution, and then combines all the mappings to be an initialization module that helps generate high-quality initial solutions for the output solver.

3. LiangYi

The two main issues of offline training are selecting the training instances and training the solvers. The two-stage strategy, which is widely adopted by existing training methods such as AAC methods [17, 6, 18, 19, 20], PAS methods [23, 24, 25, 26, 27, 28, 29, 30, 31, 32, 27, 28, 33], APC methods [10, 11, 12, 13, 34] and transfer methods [3, 4], treat them in two independent phases. However, intrinsically, these two issues are correlated. From the perspective of developing solvers, the greatest chance of the solver getting improved is on those problem instances which the current solver cannot solve well ⁴. Thus those hard instances for the solver are best suited as the training instances. However, during the

⁴This is also the key idea behind Hydra [10, 11], in which the training always focuses on those hard instances to the current solver. However, such instance importance adaptation is still within a fixed training set.

training process, the solver is being adapted to the training instances; As the training proceeds, instances that are previously appropriate for the solver may not be appropriate later on. Using fixed training instances (as two-stage strategy methods do) is actually not very helpful for improving the solver, especially after the solver has been adapted to the training instances, and may result in the waste of computing resources. A better strategy is to dynamically change the training instances during the training process to keep them always appropriate (hard) for the solver, so that the solver can be continuously improved.

Currently, the training instances for two-stage methods are directly selected from some benchmarks [3, 4], or are randomly generated through some instance generators [6, 18, 19, 23, 28, 29, 31, 10, 12, 34], based on an assumption that the benchmarks and generators could represent the target scenarios to which the solver is expected to be applied. However, such assumption is not always true. The commonly studied benchmark instances and randomly generated instances may lack diversity, be too simple, and rarely resemble real-world instances [21, 22]. Such risks could be avoided by dynamically changing the training instances. First, this strategy selects training instances that are never easy for the solver. Second, this strategy keeps changing the training instances, which naturally introduces the diversity.

Based on the above considerations, we propose a new training method, dubbed LiangYi ⁵. Basically, LiangYi is a competitive co-evolutionary [35] framework that alternately trains the solver and searches for new training instances. It maintains a set of algorithms and a set of instances, and each set strives to improve itself against the other during the evolutionary process. The details of this framework are elaborated below.

3.1. General Framework

For the sake of brevity, henceforth we will use notations for the frequently used terms. All the used notations are summarized in Table 1.

 $^{^5}$ The name "LiangYi" comes from the Taoism of Chinese philosophy. Generally, it means two opposite elements of the world that interact and co-evolve with each other.

Table 1: Summary of the main notations

\mathcal{A}	Parameterized algorithm used by LiangYi
Θ	Parameter configuration space of A
Γ	Target instance space
AP	Algorithm population
IP	Instance population
AP_k	AP at the initial stage of the k-th cycle of LiangYi
IP_k	IP at the initial stage of the k -th cycle of LiangYi
N_{AP}	Number of algorithms in AP
N_{IP}	Number of instances in IP
alg	An algorithm belonging to AP
ins	An instance belonging to IP
P(solver, instance set)	Performance of the solver on the instance set
Aggr()	Aggregate function
C(AP, IP, alg)	Contribution of alg to the performance of AP on IP
$f_{AP}(alg)$	Fitness of alg
$f_{IP}(ins)$	Fitness of ins

The form of the solver being trained by LiangYi is a portfolio that runs all candidate algorithms in parallel when solving an instance ⁶. In the coevolutionary framework, the parallel portfolio is called an algorithm population (AP). The reason for choosing an AP rather than a single algorithm as the solver is simple: It is often the case [23, 11, 12, 28, 14, 36] that for a problem domain there is no single best algorithm for all possible instances. Instead, different algorithms perform well on different problem instances. Thus an APcontaining multiple complementary algorithms has the potential to achieve better overall performance than a single algorithm. Similar with APC methods (see Section 2.3), LiangYi builds the solver (AP) based on a parameterized algorithm. Let A and Θ denote the parameterized algorithm used by LiangYi and the corresponding parameter configuration space of A, respectively. Any algorithm alg in AP satisfies that $alg \in \Theta$. Let Γ denote the instance space containing all the target instances of the solver trained by LiangYi. The training instance set maintained by LiangYi is called an instance population (IP), and any instance ins in IP satisfies that $ins \in \Gamma$.

⁶Employing algorithms in parallel to problem instances is an emerging area in training solvers [14, 34]. Note that running all algorithms in parallel is different from an algorithm portfolio [8, 9, 14], which typically involves some mechanism (e.g., selection [8, 9]) to allocate computational resource to different algorithms.

LiangYi adopts an alternating strategy to evolve AP and IP. More specifically, LiangYi first fixes IP while it uses a training module to evolve AP for some generations, and then it fixes AP and uses an instance searching module to evolve IP for some generations. This process is called a cycle of LiangYi and it will be repeated until some stopping criterion is met. Let AP_k and IP_k denote the AP and the IP at the initial stage of the k-th cycle of LiangYi. The pseudo code of LiangYi is outlined in Algorithm Framework 1. LiangYi first randomly initializes AP as AP_1 and IP as IP_1 (Lines 1-2). During the k-th cycle, LiangYi first evolves AP from AP_k to AP_{k+1} , and then evolves IP from IP_k to IP_{k+1} . After the k-th cycle, LiangYi enters the (k+1)-th cycle with AP as AP_{k+1} and IP as IP_{k+1} (Lines 4-8). Finally, when LiangYi is terminated, the current AP is returned as the output solver (Line 9).

Algorithm Framework 1: LiangYi(N_{AP} , N_{IP} , $params_{AP}$, $params_{IP}$)

Input: Number of algorithms in AP, N_{AP} , number of instances in IP, N_{IP} , set of the parameters which control EvolveAlg, $params_{AP}$, set of the parameters which control EvolveIns, $params_{IP}$

Output: current AP when LiangYi is terminated

- 1. $AP_1 \leftarrow \text{Randomly generate } N_{AP} \text{ algorithms } \in \Theta$
- 2. $IP_1 \leftarrow \text{Randomly generate } N_{IP} \text{ instances } \in \Gamma$
- 3. $k \leftarrow 1$
- 4. while not LiangYiTermination() do
- 5. $AP_{k+1} \leftarrow EvolveAlg(AP_k, IP_k, params_{AP})$
- 6. $IP_{k+1} \leftarrow EvolveIns(AP_{k+1}, IP_k, params_{IP})$
- 7. $k \leftarrow k + 1$
- 8. end while
- 9. return AP_k

At each cycle of LiangYi, the evolution of AP is to improve the performance of AP on IP while keeping the good performances obtained by AP in previous cycles, and the evolution of IP is to discover those instances that cannot be solved well by AP currently. Intuitively, if we consider an instance in Γ (the target instance space) "covered" by a solver as it can be solved well by the solver, the essence of LiangYi is to enlarge the solver's coverage on the target instance space by a) making the solver cover the area that has not been covered yet and b) keeping the solver covering the area that has already been covered.

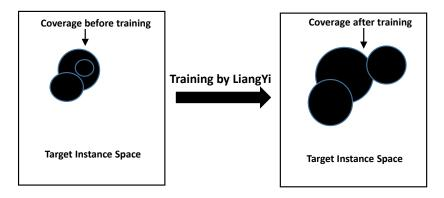


Figure 1: An intuitive example of LiangYi enlarging the coverage of the algorithm population on the target instance space. The whole target instance space is the area inside the rectangle. The AP contains 3 member algorithms. The coverage of each algorithm on the target instance space is indicated by a black circle.

Figure 1 gives an intuitive visual example in which the AP manages to cover a much larger area through training.

3.2. Implementation Details

The training module and the instance searching module in LiangYi are implemented as two evolutionary procedures EvolveAlg and EvolveIns, respectively. In general, any search method can be used in these two procedures. In our work, evolutionary algorithms (EAs) [37] are employed as the off-the-shelf tools, because EAs are suitable for handling populations (of either algorithms or instances) and are less restricted by the properties of objective functions (in comparison to other search methods such as gradient descent that requires differentiable objective functions). The behaviors of EvolveAlg and EvolveIns are controlled by parameter sets $params_{AP}$ and $params_{IP}$, respectively.

When applying EAs to evolve AP and IP, the basic aspects that need to be considered are the representation, the variation (search operators such as crossover and mutation), the evaluation and the selection of the individuals in both populations. Generally, the representation and the variation of the individuals greatly determine the search space for EA. In our work the expected search spaces for EAs are the parameter configuration space Θ and the target instance

space Γ , which are actually strongly correlated to the used parameterized algorithm and the target problem class, respectively. Thus in the framework of LiangYi, we do not specify the individual representation and variation. When applying LiangYi, the design issues in these two aspects should be addressed according to the target problem class and the chosen parameterized algorithm.

Before going into the details of EvolveAlg and EvolveIns, we explain here how to measure the performance of a population-based solver, which is the basis of the individual evaluation in both populations. Let P(solver, instance set) denote the performance of a solver on an instance set according to a given performance metric m, in which the solver could be a single algorithm or an AP and the instance set could be a single instance or an IP. Since a population-based solver runs all member algorithms in parallel when solving an instance, the performance of AP on an instance ins is the best performance achieved by its member algorithms on ins (we assume a larger value is better for m without loss of generality), i.e,

$$P(AP, ins) = \max_{alg \in AP} P(alg, ins). \tag{1}$$

The performance of AP on IP is an aggregated value of the performance of AP on each instance of IP, i.e.,

$$P(AP, IP) = \underset{ins \in IP}{Aggr}(P(AP, ins))$$
 (2)

where Aggr() is an aggregate function. The performance metric m and the aggregate function Aggr() are user-specified.

3.2.1. Evolution of the Algorithm Population

The pseudo code of EvolveAlg is shown in Procedure 2. First of all, AP_k is tested on IP_k and the result is represented by a $N_{AP} \times N_{IP}$ matrix M (N_{AP} and N_{IP} are the number of the algorithms in AP and the number of the instances in IP, respectively), in which each row corresponds to an algorithm in AP_k and each column corresponds to an instance in IP_k , so each entry in M

Procedure 2: $EvolveAlg(AP_k, IP_k, params_{AP})$

Memory is a global cache storing the final AP and the final performance matrix M of EvolveAlq in each cycle of LiangYi

Input: Algorithm population AP_k , instance population IP_k , parameter set $params_{AP}$ containing: set of parameters which control VariationAlg, $params_{VarA}$, and set of parameters which control RemoveWorst, $params_R$

Output: current AP when EvolveAlg is terminated

- 1. $M \leftarrow \text{Test } AP_k \text{ on } IP_k$
- 2. while not EvolveAlgTermination() do
- 3. $a_1, a_2 \leftarrow \text{Randomly select two individuals from } AP_k$
- 4. $a_{new} \leftarrow VariationAlg(a_1, a_2, params_{VarA})$
- 5. $M_{new} \leftarrow \text{Test } a_{new} \text{ on } IP_k$
- 6. $AP'_k \leftarrow AP_k \cup \{a_{new}\}$
- 7. $M' \leftarrow \text{Vertically concatenate } M \text{ and } M_{new}$
- 8. $AP_k, M \leftarrow RemoveWorst(AP'_k, M', params_R)$
- 9. end while
- 10. Add AP_k and M to Memory
- 11. return AP_k

is the performance of the corresponding algorithm in AP_k on the corresponding instance in IP_k (Line 1). Then at each generation, two individuals are randomly selected from AP_k and an offspring is generated by variation (Lines 3-4). The generated algorithm a_{new} is then tested on IP_k and the result is represented by a $1 \times N_{IP}$ matrix M_{new} (Line 5). The last step is to decide the survivors of this generation (Lines 6-8). Together with all the algorithms in AP_k , a_{new} is put into a temporary algorithm population AP'. The corresponding performance matrix M' to AP', of which the size is $(N_{AP} + 1) \times N_{IP}$, is constructed by concatenating M and M_{new} vertically. Then the procedure RemoveWorst is run to decide which algorithm in AP' will be removed.

Basically, RemoveWorst first calculates the fitness of each algorithm in AP' and then selects the algorithm with the lowest fitness to be removed. The core of RemoveWorst is its fitness evaluation. The idea is that an algorithm will be preferred only if it contributes to AP, and the more it contributes, the more it is preferred. The contribution of a member algorithm is actually the performance improvement it brings to the population, which can be calculated as the population's performance loss caused by removing the algorithm. Formally, let C(AP, IP, alg) denote the contribution of algorithm alg to the performance

of AP on IP. If |AP| > 1, which means AP contains other algorithms besides alg, C(AP, IP, alg) is calculated via Equation (3):

$$C(AP, IP, alg) = |P(AP, IP) - P(AP - \{alg\}, IP)|, \tag{3}$$

where P(AP, IP) and $P(AP - \{alg\}, IP)$ are calculated via Equation (2). If |AP| = 1, which means AP only contains one algorithm (i.e., alg), and then removing alg from AP will cause complete performance loss on IP. In this case, C(AP, IP, alg) is calculated via Equation (4):

$$C(AP, IP, alg) = \alpha |P(AP, IP)|, \tag{4}$$

where the parameter $\alpha > 0$.

Based on Equation (4), for each member algorithm alg in the temporary algorithm population AP'_k , its performance contribution on IP_k is $C(AP'_k, IP_k, alg)$. A high contribution indicates that the corresponding algorithm should be reserved to next generation. However, directly using $C(AP'_k, IP_k, alg)$ as the fitness of alg is not appropriate. As aforementioned (see Section 3.1), the evolution of AP_k should not only improve the performance of AP_k on IP_k , but also keep the good performances obtained in previous cycles (on $IP_1, ..., IP_{k-1}$). Using $C(AP'_k, IP_k, alg)$ to evaluate alg only considers the first target. Hence the fitness of alg is calculated based on two types of contributions: The first one is the current performance contribution, i.e., $C(AP'_k, IP_k, alg)$, and the second one is the historical performance contribution of alg on $IP_1, ..., IP_{k-1}$ (if there exist).

To calculate the historical performance contribution, the concept age is introduced to describe how long an algorithm has been in AP. Suppose an algorithm alg in AP'_k was added to AP in the j-th cycle of LiangYi (and now is in the k-th cycle), the age of alg is k-j. The performance of alg on $IP_j,...,IP_k$ are known because alg has been tested on them in corresponding

cycles of LiangYi ⁷. To calculate the historical performance contribution of alg on $IP_r(j \le r \le k-1)$, the algorithms that are in AP'_k and satisfy the condition $age \ge (k-r)$ are selected (our target algorithm alg is also selected, since its age is k-j, which satisfies the condition) to form a virtual algorithm population $virtualAP_r$. The condition $age \ge (k-r)$ indicates that these selected algorithms were added to AP during or before the r-th cycle of LiangYi, so they have been tested on IP_r . The performances of these algorithms on IP_r are represented by a $|virtualAP_r| \times N_{IP}$ matrix $virtualM_r$. If $|virtualAP_r| > 1$, which means $virtualAP_r$ contains other algorithms besides alg, the performance contribution of alg on IP_r is calculated via Equation (3):

$$C(virtualAP_r, IP_r, alg) = |P(virtualAP_r, IP_r) - P(virtualAP_r - \{alg\}, IP_r)|.$$

If $|virtualAP_r| = 1$, which means $virtualAP_r$ only contains alg, and thus removing alg from $virtualAP_r$ will cause complete loss of performance on IP_r . In this case, $C(virtualAP_r, IP_r, alg)$ is calculated via Equation (4):

$$C(virtualAP_r, IP_r, alg) = \alpha |P(virtualAP_r, IP_r)|.$$

Now we have all the performance contributions of alg on $IP_j,...,IP_k$. The fitness of alg, denoted as $f_{AP}(alg)$, is calculated via Equation (5)

$$f_{AP}(alg) = \frac{\beta \sum_{j \le r \le k-1} C(virtualAP_r, IP_r, alg) + C(AP'_k, IP_k, alg)}{k-j+1}$$
 (5)

where k is the index of the current cycle of LiangYi, j is the age of alg, and β is a nonnegative parameter. The terms $C(virtualAP_r, IP_r, alg)(j \le r \le k-1)$ are historical performance contributions on $IP_j,...,IP_{k-1}$, while $C(AP'_k, IP_k, alg)$ is the current performance contribution on IP_k . Thereby the numerator in the

⁷Note that the performance contributions of alg on $IP_1,...,IP_{j-1}$ are not considered in this paper because the performances of alg on them are unknown. To obtain these performances, we can store $IP_1,...,IP_{j-1}$ and test alg on them. However, this would make the computational cost and the storage cost increase fast over time.

fraction is actually a weighted sum of (k - j + 1) performance contributions, in which the parameter β is used to balance between historical performance contributions(on $IP_1, ..., IP_{k-1}$) and current performance contribution (on IP_k).

The pseudo code of RemoveWorst is demonstrated in Procedure 3. First the fitness of each algorithm in AP'_k is calculated (Lines 1-15). Specifically, for an algorithm alg which was added to AP in the j-th cycle of LiangYi, k-j virtual algorithm populations, i.e., $virtualAP_j$, ..., $virtualAP_{k-1}$, are constructed (according to the global cache Memory) to calculate its historical performance contributions on IP_j , ..., IP_{k-1} , via Equation (3) or Equation (4) (Lines 2-12). Together with the current performance contribution calculated via Equation (3) (Line 13), the historical contributions are used to calculate the fitness of alg via Equation (5) (Line 14). After the fitness of each algorithm in AP'_k has been calculated, the algorithm with the lowest fitness will be removed (Line 16).

3.2.2. Evolution of the Instance Population

As aforementioned (see Section 3.1) the evolution of IP aims at discovering those instances that cannot be solved well by AP; thus the fitness of an instance in IP is measured by how AP performs on it — the worse the performance, the higher the fitness.

The pseudo code of EvolveIns is demonstrated in Procedure 4. First of all, AP_{k+1} is tested on the IP_k and the result is represented by a $N_{AP} \times N_{IP}$ matrix M (Line 1), and the fitness of each instance is calculated (Lines 2-4). The fitness of an instance ins, denoted as $f_{IP}(ins)$, is calculated via Equation (6):

$$f_{IP}(ins) = -P(AP_{k+1}, ins), \tag{6}$$

where $P(AP_{k+1}, ins)$ is the performance of AP_{k+1} on instance ins, calculated via Equation (1). At each generation, $N_{IP} * re$ new instances are generated by repeatedly selecting two instances from IP_k (using tournament selection [37]) and creating two offsprings by variation (Lines 6-11). These offsprings are then tested against the algorithm population AP_{k+1} and the fitness of each offspring

Procedure 3: $RemoveWorst(AP'_k, M', params_R)$

Input: Temporary algorithm population AP'_k , temporary performance matrix M', parameter set $params_R$ containing α (used in Equation (4)) and β (used in Equation (5))

Output: AP_k , performance matrix M

- 1. for each algorithm alg in AP'_k do
- 2. $age \leftarrow Query\ Memory\ for\ how\ many\ cycles\ alg\ has\ been\ staying$
- 3. $j \leftarrow k age$
- 4. **for** $r \leftarrow j$ to k-1 **do**
- 5. $VirtualAP_r \leftarrow \text{Select algorithms}$ which satisfy the condition $age \geq (k-r)$ (according to Memory) from AP'_k
- 6. $M_r \leftarrow \text{Construct corresponding performance matrix to } VirtualAP_r \text{ (according to } Memory\text{)}$
- 7. **if** $|virtualAP_r| > 1$ **then**
- 8. $C(virtualAP_r, IP_r, alg) \leftarrow \text{Calculate the algorithm contribution of } alg \text{ on } IP_r \text{ via Equation (3)}$
- 9. else
- 10. $C(virtualAP_r, IP_r, alg) \leftarrow \text{Calculate the algorithm contribution of } alg \text{ on } IP_r \text{ via Equation (4)}$
- 11. end if
- 12. end for
- 13. $C(AP'_k, IP_k, alg) \leftarrow \text{Calculate the algorithm contribution of } alg \text{ on } IP_k \text{ via } \text{Equation (3)}$
- 14. $f_{AP}(alg) \leftarrow \text{Calculate the fitness of } alg \text{ via Equation (5)}$
- 15. end for
- 16. $AP_k, M \leftarrow$ Remove the algorithm with the lowest fitness from AP'_k and the corresponding row from M'
- 17. return AP_k , M

is calculated (Lines 12-15). At the end of this generation, all instances in IP_k and the offsprings are put into a candidate pool and the worst $N_{IP}*re$ instances are removed (Lines 16-19).

Procedure 4: $EvolveIns(AP_{k+1}, IP_k, params_{IP})$

Input: Algorithm population AP_{k+1} , instance population IP_k , parameter set $params_{IP}$ containing: set of parameters which control VariationIns, $params_{VarI}$, and replacement ratio res**Output:** current IP when EvolveIns is terminated 1. $M \leftarrow \text{Test } AP_{k+1} \text{ on } IP_k$ 2. for each instance ins in IP_k do $f_{IP}(ins) \leftarrow \text{Calculate the fitness of } ins \text{ via Equation (6)}$ 4. end for 5. while not EvolveInsTermination() do 6. $offsprings \leftarrow \varnothing$ for $i \leftarrow 1$ to $\frac{N_{IP}*res}{2}$ do 7. $ins_1, ins_2 \leftarrow$ Select two parents from IP_k with tournament selection 8. 9. $ins_{new1}, ins_{new2} \leftarrow VariationIns(ins_1, ins_2, params_{VarI})$ 10. $offsprings \leftarrow offsprings \cup \{ins_{new1}, ins_{new2}\}$ 11. $M_{offsprings} \leftarrow \text{Test } AP_{k+1} \text{ on } offsprings$ 12. 13. for each instance ins in offsprings do 14. $f_{IP}(ins) \leftarrow \text{Calculate the fitness of } ins \text{ via Equation (6)}$ 15. end for 16. $candidates \leftarrow IP_k \cup offsprings$ 17. $M_{candidates} \leftarrow \text{Horizontally concatenate } M \text{ and } M_{offspring}$ $IP_k, M \leftarrow \text{Remove the worst } N_{IP} * re \text{ instances from } candidates \text{ and the cor-}$ 18. responding columns from $M_{candidates}$ 19. end while 20. return IP_k

4. Case Study: the Travelling Salesman Problem

The main purpose of this section is to empirically verify whether LiangYi is an effective method for improving solvers. We evaluated LiangYi on the Travelling Salesman Problem (TSP) [38], one of the most well-known computationally hard optimization problem. Specifically, the symmetric TSP, i.e., the distance between two cities is the same in each opposite direction, with Euclidean distances in a two-dimensional space is considered here. In the remainder of this section, we first give the target scenario (including the target instances and the performance metric) where LiangYi is applied, and then instantiates LiangYi

for the scenario. After that, we first compare LiangYi to other existing training methods, and then we investigate the properties of LiangYi to see whether it is able to perform as expected.

All of our experiments were carried out on a workstation of two Xeon CPU with 24 cores and 48 threads at 2.50GHz, running Ubuntu Linux 16.04.

4.1. Target Scenario

The target instances considered here are all TSP instances with problem size equal to 500, i.e., the number of cities equals to 500. This work focuses on optimizing the solver's applicability on the target instances, i.e., the performance metric is applicability. A solver is said to be applicable to an instance if it can find a good enough solution to this instance within a given time. For TSP, the goodness of a solution sol is measured by the percentage by which the tour length of sol exceeds the tour length of the optimum sol^{*} 8, abbreviated as PEO(percentage excess optimum):

$$PEO = \frac{lengh(sol) - lengh(sol^{\star})}{lengh(sol^{\star})} * 100\%.$$

With the definition of PEO, given a cut-off time t, a solver is said to be applicable to an instance ins if the PEO of the best solution found by the solver in time t is below a threshold θ . With the definition of the applicability of a solver to a single instance, the applicability of a solver to an instance set is defined as the fraction of the instances to which the solver is applicable.

In this paper very radical values for the cut-off time t and the PEO threshold θ are adopted (t=0.1s and $\theta=0.05\%$) to see whether LiangYi is able to evolve solvers that can work well under such harsh conditions.

 $^{^8{\}rm The~optimum~}sol^\star$ is obtained using Concorde [39], a branch-and-cut based exact TSP solver.

Table 2: The parameters of the CLK used

Parameters	Parameter Type	# of Candidate Values
Initialization Strategy	Categorical	4
Perturbation Strategy	Categorical	4
Search Depth	Numerical	6
Search Width	Numerical	8
Backtrack Strategy	Categorical	14

4.2. Instantiation of LiangYi and Its Computational Cost

In order to instantiate LiangYi for the above scenario, there are several issues to be addressed. The first issue is to specify the performance function P(solver, instance set) used by LiangYi (see Section 3.2) so that LiangYi can optimize the applicability appropriately. The performance of an algorithm alg on an instance ins, i.e., P(alg, ins) in Equation (1), is specified as follow:

$$P(alg, ins) = \begin{cases} 1, & \text{if } alg \text{ is applicable to } ins \\ 0, & otherwise. \end{cases}$$

Intuitively, an AP is said to be applicable to an instance ins if any algorithm of AP is applicable to ins. With P(alg,ins) specified as above, this definition is equivalent to the definition given by Equation (1), namely, AP is applicable to ins if the best algorithm of AP is applicable to ins. The aggregate function aggr() in Equation (2) is specified as returning the mean value of the aggregated terms:

$$P(AP, IP) = \frac{\sum_{ins \in IP} P(AP, ins)}{|IP|},$$

which essentially calculates the proportion of the instances to which AP is applicable.

The second issue is to choose a parameterized algorithm for LiangYi to build an AP based on it. The choice of the parameterized algorithm in this work is Chained Lin-Kernighan (CLK) [40]. It is a variant of the Lin-Kernighan heuristic [41], one of the best heuristics for solving symmetric TSP. CLK chains multiple runs of the Lin-Kernighan algorithm to introduce more robustness in

the resulting tour. Each run starts with a perturbed version of the final tour of the previous run. We extended the original implementation of CLK to allow a more comprehensive control of its components. The parameters of the resulting algorithm are summarized in Table 2. To handle the randomness of CLK, we adopt a simple way - fixing the random seed of CLK and turning it into a deterministic algorithm. To use CLK in the target scenario (see Section 4.1), in our experiments we always set the runtime of CLK to 0.1s, and after it was terminated we checked whether PEO of the solution found was below 0.05%.

The third issue is to specify the representation and the variation of individuals in both populations (see Section 3.2). Each algorithm in AP is represented by a list containing 5 integers, each of which indicates its value for the corresponding parameter. Each instance in IP is represented by a list of 500 (x, y)coordinates on a $10^6 \times 10^6$ grids. The random initialization for AP and IP works by uniformly randomly selecting a value (i.e., a parameter value for the algorithm, or two coordinates for the instance) from candidate values for each entry of the individual (the algorithm or the instance). Both the variation for the individuals in AP and the variation for the individuals in IP are implemented as a uniform crossover and a uniform mutation [37]. The uniform crossover operates with a probability, by choosing for each entry of the offspring with equal probability either the value of the entry from the first or the second parent. The probability of the uniform crossover being operated, i.e., crossover probability, is controlled by parameters cro_{alg} (in AP) and cro_{ins} (in IP). The mutation consists of replacing the value of each entry of the offspring, with a probability (mutation rate), with uniformly randomly chosen one from the candidate values. The mutation rate is controlled by parameters mu_{alg} (in AP) and mu_{ins} (in IP).

The last issue is to set the termination conditions and the parameters of LiangYi. The termination condition for LiangYi is the number of cycles reaching 3. In each cycle, procedure EvolveAlg will be run for 500 generations and EvolveIns will be run for 10 generations. The number of algorithms in AP, i.e., N_{AP} , is set to 6, and the number of instances in IP, i.e., N_{IP} , is set to 150.

Table 3: The parameter settings of the instantiation of LiangYi for TSP

EvolveAlg	EvolveIns
$N_{AP} = 6$	$N_{IP} = 150$
# of Gens = 500	# of Gens = 10
$cro_{alg} = 0.6$	$cro_{ins} = 1$
$mu_{alg} = 0.6$	$mu_{ins} = 0.8$
$\alpha = 2$	res = 0.3
$\beta = 2$	

The parameter settings of LiangYi are listed in Table 3. In order to maintain a high level of diversity within AP, the mutation rate in *evolvealg* is set to a high value (0.4). For *evolveins*, it is important to keep the instance population exploring the target instance space instead of stagnating in some local areas, and therefore the mutation rate in *evolveins* is also set to a high value (0.7).

We applied the instantiation of LiangYi described above to the considered scenario. The training process in which AP and IP are evolved alternatively is depicted in Figure 2. The computational cost of LiangYi is mainly composed of two parts: The first part is the overhead for the algorithm runs used to evaluate algorithms (in EvolveAlg) or instances (in EvolveIns); The second part is the overhead for solving exactly the instances to obtain their optima (in EvolveIns). For each cycle of LiangYi, in EvolveAlg there are $(N_{AP} + AP_G) * N_{IP}$ algorithm runs, and in EvolveIns there are $(N_{IP} + IP_G * N_{IP} * res) * N_{AP}$ algorithm runs (AP_G) and AP_G are the number of generations of AP_G and AP_G and meanwhile there are AP_G and meanwhile there are the solved exactly. In our experiments, the time for each algorithm run was set to 0.1s (see Section 4.1), and the average time for exactly solving an instance was 32 seconds (specific time varied from 1 second to 15 minutes). Thus the estimated CPU time for one run of the instantiation of LiangYi was 81450 seconds (i.e., 22.6 hours).

4.3. Comparative Study

In this section we compare LiangYi with other existing training methods in the considered scenario. Since the AP built by LiangYi is actually a par-

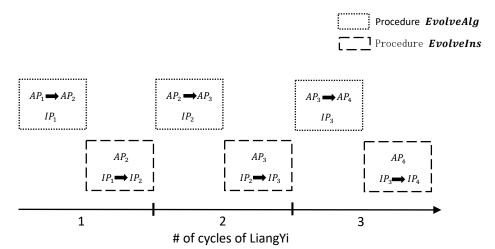


Figure 2: The training process of LiangYi in which AP and IP are evolved alternatively. Dotted rectangle and dashed rectangle represent procedure EvolveAlg and procedure EvolveIns, respectively.

allel portfolio, we chose ParHydra [34] (see Section 2.3) , the state-of-the-art automatic parallel portfolio construction method, as the method to compare with.

4.3.1. Settings of ParHydra

ParHydra accepts a parameterized algorithm, a set of training instances, and a performance metric to be optimized. For the target scenario considered, the performance metric is applicability. The parameterized algorithm fed to ParHydra is CLK, same as LiangYi. We used two different ways to construct the training sets for ParHydra. The first training set IP_{random} was built according to the usual practice for two-stage methods — randomly generating a set of instances. Specifically, each instance in IP_{random} was generated by randomly choosing two coordinates for each city on a $10^6 \times 10^6$ grids. The second training set $IP_{training}$ was built by collecting the instance populations which were produced by LiangYi and once served as the training instances during the training process, i.e., $IP_{training} = IP_1 \cup IP_2 \cup IP_3$. Since LiangYi produces instance populations as by-products, it is interesting to see how good these instance populations are as training instances for existing methods like ParHydra. Both

sets contain 450 instances. The solvers output by ParHydra based on IP_{random} and $IP_{training}$ are denoted as PH_{random} and $PH_{LiangYi}$, respectively.

ParHydra is an iterative method, which builds the portfolio from scratch and adds an algorithm to it in each iteration (See Section 2.3). Thus we set the iteration number of ParHydra to 6 to keep in line with LiangYi in terms of algorithm number. ParHydra iteratively calls an algorithm configurator as a subroutine. In our experiments we used ParamILS [6] (version 2.3.8 with its default instantiation of FocusedILS with adaptive capping). Since the implementation of ParamILS does not provide an option to directly optimize applicability, we set the metric used in ParamILS to penalized average runtime, PAR1000 ⁹, in our setting which is equivalent to optimizing applicability. At each iteration of ParHydra, 15 copies of ParamILS [6] were run with different random seeds in parallel to obtain 15 candidate algorithms, and the one achieving the best performance on the training set was added to the portfolio. The termination condition for each ParamILS run was the total run time for configured algorithm (CLK) reaching 5 hours. Thus the estimated total computation cost for a run of ParHydra was 450 CPU hours (32.14 days).

4.3.2. Experimental Protocol

Since LiangYi and ParHydra are both stochastic methods, we ran each comparative method 20 times and compare their test results. Specifically, first we ran LiangYi 20 times, and therefore we obtained 20 $IP_{training}$ from these runs. Then we randomly generated 20 different IP_{random} , and based on each of these 40 training set (including IP_{random} and $IP_{training}$), we ran ParHydra to obtain a solver. The random seeds used in the training processes of PH_{random} are the same as the ones used in the training processes of PH_{random} . Finally in total we obtained 20 AP_4 (the AP output by LiangYi), 20 PH_{random} and 20 $PH_{LiangYi}$. In order to adequately assess the performances of these output

 $^{^9\}mathrm{PAR}1000$ penalizes each unsuccessful run (meaning not satisfying the PEO constraint in our experiments, see Section 4.1) with 1000 times the given cut-off time (0.1s). For each successful run, the run time is the given cut-off time (0.1s).

solvers in the target scenario, we generated a huge test set, denoted as IP_{test} , containing 10000 TSP instances with the number of cities equal to 500. Specifically, each instance was generated by randomly choosing two coordinates for each city from the interval $[0, 10^6)$. To our knowledge, this is the first time that a test set of such a large size (10000) is used to test TSP solvers.

The runtime requirements in CPU days were as follows: 18.9 days for LiangYi training (including 20 runs); 642.8 days for ParHydra training (including 20 runs); 7.80 days for testing (including the time for obtaining the optima of the test instances).

4.3.3. Experiment Results

The average test results of these three types of solvers (with each type containing 20 solvers) are presented in Table 4. Since for each AP_4 there is a $PH_{LiangYi}$ that shares the training instances with it, we performed a two-sided Wilcoxon signed-rank test to check whether the difference between the results obtained by AP_4 and $PH_{LiangYi}$ are statistically significant. We also performed a two-sided Wilcoxon signed-rank test for PH_{random} and $PH_{LiangYi}$, since they share the common random seeds. For AP_4 and PH_{random} , we performed a two-sided Wilcoxon rank-sum test. All the tests were carried out with a 0.05significance level. The statistical test results are also presented in Table 4. $PH_{LiangYi}$ obtained better results than PH_{random} , indicating the training instances produced by LiangYi are more representative of the target scenario than the randomly generated ones. It is a little surprising to see AP_4 obtained better results than $PH_{LiangYi}$ at the first sight. Different from AP_4 , $PH_{LiangYi}$ was directly trained with the whole $IP_{training}$, which was produced by LiangYi cycle by cycle; thus it is conceivable that $PH_{LiangYi}$ would obtain better results on $IP_{training}$ than AP_4 (actually their performances on $IP_{training}$, i.e., $P(AP_4, IP_{training})$ and $P(PH_{LiangYi}, IP_{training})$, are 0.6063 and 0.6644). The reason why AP_4 obtained better results than $PH_{LiangYi}$ on IP_{test} is as follow: The adaptive instance updating strategy used by LiangYi can be seen as a filter that only reserves those hard instances for AP to make the training focus on them, which makes the actual coverage of AP on the target instances far greater than its coverage on $IP_{training}$ (0.7001 > 0.6063), because those easy target instances which are sampled by EvolveIns and are actually covered by AP are all filtered out. Compared to LiangYi, ParHydra accepts all the training instances and only focuses on the training set. The lack of the instance adaptability makes the performance of the output solver greatly depend on how much the training set can represent the target scenario.

In Table 5, we also give the average PEO (see Section 4.1) obtained by the three types of solvers on IP_{test} . AP_4 is still significantly better than $PH_{LiangYi}$ and PH_{random} . Although in the target scenario we actually did not directly optimize the solution quality, LiangYi managed to evolve solvers that on average satisfy the PEO requirements in the scenario (0.05%).

Table 4: Test result comparisons of AP_4 , PH_{random} and $PH_{LiangYi}$. The test results are presented in terms of applicability, i.e., the proportion of the instances to which the solver is applicable. We performed statistical tests to compare their results, considering p-values below 0.05 to be statistically significant. The last two columns provide the results of the test, where 'W', 'D', and 'L' indicate the corresponding solver is superior to, not significantly different from or inferior to the competitor, respectively.

-	Average test results (applicability)	Statistical test results	
	Average test results (applicability)	vs. $PH_{LiangYi}$	vs. PH_{random}
AP_4	0.6822 ± 0.0082	W	W
$PH_{LiangYi}$	0.6383 ± 0.0138	_	W
PH_{random}	0.6290 ± 0.0133	L	_

Table 5: Average PEO (see Section 4.1) comparisons of AP_4 , PH_{random} , $PH_{LiangYi}$ on IP_{test} . We performed statistical tests here similar to the ones in the comparisons of average test results (applicability).

	Average PEO	Statistical test results	
		$vs.PH_{LiangYi}$	vs. PH_{random}
AP_4	$0.0497\% \pm 0.0010\%$	W	W
$PH_{LiangYi}$	$0.0532\% \pm 0.0018\%$	_	D
PH_{random}	$0.0539\% \pm 0.0015\%$	D	_

4.4. Investigating the Properties of Liang Yi

As aforementioned, the idea behind LiangYi is to optimize the performance of AP on target instances by a) improving its performance on those instances on which it performs badly and b) keeping its good performance on those instances

on which it performs well. The main purpose of this section is to investigate whether LiangYi is able to accomplish the two objectives listed above. Specifically, the verification is divided into two parts — the training part and the test part. In the training part we investigate that, in the training process, whether LiangYi gives satisfactory answers to the following three questions:

- (1) Is procedure evolvealg able to improve the performance of AP on current IP?
- (2) Is procedure evolveins able to degrade the performance of AP on current IP?
- (3) Is procedure evolvealg able to keep the performance of AP on previous IPs?

The second question indicates whether the evolution of IP is able to discover and include hard-to-solve instances to AP, and the first question indicates whether the evolution of AP is able to improve the performance of AP on the hard instances included in the current IP. The combination of these two checks the whether LiangYi is able to accomplish the first objective. The third question checks whether LiangYi is able to accomplish the second objective. In addition to focusing on the three specific aspects, we also directly check if LiangYi is able to continuously improve AP in the training part. Specifically, we check whether the performance of AP on $IP_{training}$ that are produced in the training are improved by LiangYi. Similarly, in the test part we also directly check whether the performance of AP at the optimization task is being improved by LiangYi.

4.4.1. Training Part

To answer the first question and the second question, the performance of AP on IP during the training process averaged over 20 runs are plotted in Figure 3. The results depicted in Figure 3 clearly show that, at each cycle of LiangYi, EvolveAlg improves the performance of AP_k on IP_k , and evolveins degrades

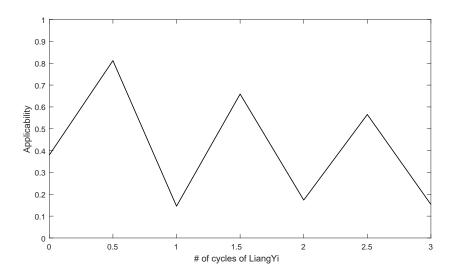


Figure 3: The performance of AP on IP at the beginning (EvolveAlg begins), the middle (EvolveAlg ends) and the end (EvolveIns ends) of each cycle of LiangYi. The performances are represented in terms of applicability, i.e., the proportion of the instances to which AP is applicable, and are averaged over 20 runs.

the performance of AP_{k+1} on IP_k , which gives positive answers to the first two questions, thus confirming the first aspect of the idea behind LiangYi.

The third question is answered in this way: Since procedure evolvealg evolved AP_k to AP_{k+1} to improve the performance on IP_k , we checked whether the improvement from $P(AP_k, IP_k)$ to $P(AP_{k+1}, IP_k)$, i.e., $|P(AP_k, IP_k)| - P(AP_{k+1}, IP_k)|$, was kept in subsequent cycles of LiangYi. Specifically, we tested $AP_{k+2}, ..., AP_4$ on IP_k to obtain their performances on IP_k , i.e., $P(AP_{k+2}, IP_k), ..., P(A_4, IP_k)$, and calculated the performance drops from $P(AP_{k+1}, IP_k)$ to these performances, i.e., $|P(AP_{k+1}, IP_k) - P(AP_{k+2}, IP_k)|, ..., |P(AP_{k+1}, IP_k) - P(A_4, IP_k)|$, then these performance drops were compared to the performance improvement. The averaged performances (over 20 runs) of $AP_k, ..., AP_4$ on IP_k are presented in Table 6. The average performance improvement on IP_1 is $P(AP_2, IP_1) - P(AP_1, IP_1) = 0.4321$, and the two average performance drops on IP_1 are $P(AP_3, IP_1) - P(AP_2, IP_1) = 0.0700$ and $P(AP_4, IP_1) - P(AP_2, IP_1) = 0.1254$, so the ratios between the performance drops and the performance improvements on IP_1 are IP_1 are IP_2 and IP_3 are IP_4 are IP_4 and IP_4 are ratio on IP_4 are IP_4 and IP_4 are ratio on IP_4 are IP_4 and IP_4 are IP_4 and IP_4 are ratio on IP_4 are IP_4 and IP_4 are ratio on IP_4 are IP_4 and IP_4 are IP_4 and IP_4 are ratio on IP_4 are IP_4 and IP_4 are ratio on IP_4 are ratio on

Table 6: Performances of $AP_k,...AP_4$ on IP_k . All the results are presented in terms of applicability, i.e., the proportion of the instances to which AP is applicable, and are averaged over 20 runs.

	IP_1	IP_2	IP_3
AP_1	0.3800		
AP_2	0.8121	0.1456	
AP_3	0.7421	0.6590	0.1735
AP_4	0.6867	0.5667	0.5654

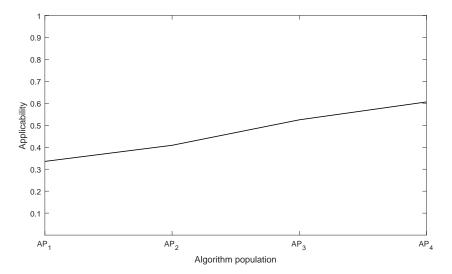


Figure 4: The performances of AP_1 , AP_2 , AP_3 , AP_4 on $IP_{training}$. The performances are represented in terms of applicability, i.e., the proportion of the instances to which AP is applicable, and are averaged over 20 runs.

is 17.98%. All the ratios between the performance drops and the corresponding performance improvements are below 30%.

In order to check whether the performances of AP on $IP_{training}$ are improved by LiangYi, the algorithm populations obtained from each cycle of LiangYi, i.e., AP_1, AP_2, AP_3, AP_4 , were tested on $IP_{training}$. The test results averaged over 20 runs are depicted in Figure 4. A constant improvement of the performances of AP_k on $IP_{training}$, according to the increase of k, is shown.

4.4.2. Test Part

The algorithm population obtained from each cycle of LiangYi, i.e., $AP_1, ..., AP_4$ was tested on IP_{test} . The test results averaged over 20 runs are depicted in Fig-

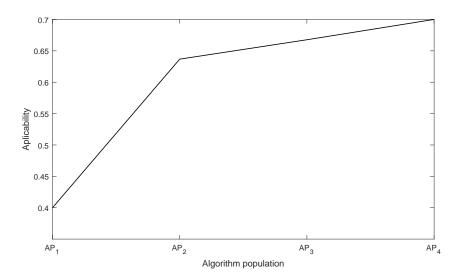


Figure 5: The performances of AP_1 , AP_2 , AP_3 , AP_4 on IP_{test} . The performances are represented in terms of applicability, i.e., the proportion of the instances to which AP is applicable, and are averaged over 20 runs.

ure 5. Once again, a constant improvement of the performances of AP_k on IP_{test} according to the increase of k is shown.

5. Conclusion and Future Directions

This paper first put forward the concept of experience-based optimization (EBO) which concerns improving solvers based on their past solving experience, and summarized several previous research in a unified context, i.e., of-fline training of EBO. A new coevolutionary training method, dubbed LiangYi, was proposed. The most novel feature of LiangYi is that, different from existing methods, it addresses selecting training instances and training solvers simultaneously. A specific instantiation of LiangYi on TSPs was also proposed. Empirical results showed the advantages of LiangYi in comparison to ParHydra, the state-of-the-art APC method, on a huge test set containing 10000 instances. Moreover, through empirically investigating behaviours of LiangYi, we confirmed that LiangYi is able to continuously improve the solver through training.

As discussed in the introduction, EBO is a far more broad direction than merely offline training of problem solvers. Further investigations may include:

- (1) Further improvements to LiangYi. Diversity preservation scheme, such as speciation [42] or negatively correlated search [15] can be introduced into LiangYi to explicitly promote cooperation between different algorithms in AP. Another tack is to use machine learning techniques to accelerate LiangYi. Specifically, regression models and classification models can be used to predict the performance of algorithms in AP or instances in IP, without actually evaluating them, which is very time-consuming.
- (2) Online mode of EBO. Situations in which a solver faces a series of different problem instances coming sequentially pose new challenges. For example, the objective in online mode is to maximize the cumulative performance on all the instances. Thus methods designed for this scenario must consider making solvers perform well on current instances and improving solvers for future instances simultaneously. Besides, in a dynamic environment, the underlying properties of instances may change overtime; therefore the solvers need to keep detecting the changes of environment and adapt to new instances.
- (3) Deeper understanding of the fundamental issues of EBO is also worthy of exploration. For example, LiangYi actually maintains two adversary sets competing against one another, which is a typical scenario where the game theory can be applied. Besides, other more general issues in EBO include the similarity measure between instances, a unified approach to information extraction from solved instances, and theoretical proofs of the usefulness of transmitting information between similar instances.

6. Acknowledgements

This work was supported in part by the National Natural Science Foundation of China under Grant 61329302 and Grant 61672478; EPSRC under Grant

EP/K001523/1 and EP/J017515/1, the Royal Society Newton Advanced Fellowship under Grant NA150123, and SUSTech. Xin Yao was also supported by a Royal Society Wolfson Research Merit Award.

References

References

- [1] C. H. Papadimitriou, K. Steiglitz, Combinatorial optimization: algorithms and complexity, Courier Corporation, 1982.
- [2] H. H. Hoos, Automated algorithm configuration and parameter tuning, in: Autonomous search, Springer, 2011, pp. 37–71.
- [3] J. A. Boyan, A. W. Moore, Learning evaluation functions to improve optimization by local search, Journal of Machine Learning Research 1 (2000) 77–112.
- [4] L. Feng, Y.-S. Ong, M.-H. Lim, I. W. Tsang, Memetic search with interdomain learning: a realization between cvrp and carp, IEEE Transactions on Evolutionary Computation 19 (5) (2015) 644–658.
- [5] R. Santana, A. Mendiburu, J. A. Lozano, Structural transfer using edas: An application to multi-marker tagging snp selection, in: 2012 IEEE Congress on Evolutionary Computation, IEEE, 2012, pp. 1–8.
- [6] F. Hutter, H. H. Hoos, K. Leyton-Brown, T. Stützle, Paramils: an automatic algorithm configuration framework, Journal of Artificial Intelligence Research 36 (1) (2009) 267–306.
- [7] J. R. Rice, The algorithm selection problem, Advances in computers 15 (1976) 65–118.
- [8] K. A. Smith-Miles, Cross-disciplinary perspectives on meta-learning for algorithm selection, ACM Computing Surveys (CSUR) 41 (1) (2009) 6.

- [9] L. Kotthoff, Algorithm selection for combinatorial search problems: A survey, AI Magazine 35 (3) (2014) 48–60.
- [10] L. Xu, H. Hoos, K. Leyton-Brown, Hydra: Automatically configuring algorithms for portfolio-based selection., in: AAAI, Vol. 10, 2010, pp. 210–216.
- [11] L. Xu, F. Hutter, H. H. Hoos, K. Leyton-Brown, Hydra-mip: Automated algorithm configuration and selection for mixed integer programming, in: RCRA workshop on experimental evaluation of algorithms for solving problems with combinatorial explosion at the international joint conference on artificial intelligence (IJCAI), 2011, pp. 16–30.
- [12] S. Kadioglu, Y. Malitsky, M. Sellmann, K. Tierney, Isac-instance-specific algorithm configuration., in: ECAI, Vol. 215, 2010, pp. 751–756.
- [13] Y. Malitsky, M. Sellmann, Instance-specific algorithm configuration as a method for non-model-based portfolio generation, in: International Conference on Integration of Artificial Intelligence (AI) and Operations Research (OR) Techniques in Constraint Programming, Springer, 2012, pp. 244–259.
- [14] K. Tang, F. Peng, G. Chen, X. Yao, Population-based algorithm portfolios with automated constituent algorithms selection, Information Sciences 279 (2014) 94–104.
- [15] K. Tang, P. Yang, X. Yao, Negatively correlated search, IEEE Journal on Selected Areas in Communications 34 (3) (2016) 542–550.
- [16] T. M. Mitchell, Machine learning. 1997, Burr Ridge, IL: McGraw Hill 45 (1997) 37.
- [17] B. Adenso-Diaz, M. Laguna, Fine-tuning of algorithms using fractional experimental designs and local search, Operations Research 54 (1) (2006) 99–114.
- [18] C. Ansótegui, M. Sellmann, K. Tierney, A gender-based genetic algorithm for the automatic configuration of algorithms, in: International Conference

- on Principles and Practice of Constraint Programming, Springer, 2009, pp. 142-157.
- [19] F. Hutter, H. H. Hoos, K. Leyton-Brown, Sequential model-based optimization for general algorithm configuration, in: International Conference on Learning and Intelligent Optimization, Springer, 2011, pp. 507–523.
- [20] M. López-Ibánez, J. Dubois-Lacoste, T. Stützle, M. Birattari, The irace package, iterated race for automatic algorithm configuration, Tech. rep., Citeseer (2011).
- [21] J. N. Hooker, Testing heuristics: We have it all wrong, Journal of heuristics 1 (1) (1995) 33–42.
- [22] K. Smith-Miles, S. Bowly, Generating new test instances by evolving in instance space, Computers & Operations Research 63 (2015) 102–113.
- [23] L. Xu, F. Hutter, H. H. Hoos, K. Leyton-Brown, Satzilla: portfolio-based algorithm selection for sat, Journal of Artificial Intelligence Research 32 (2008) 565–606.
- [24] M. Gebser, R. Kaminski, B. Kaufmann, T. Schaub, M. T. Schneider, S. Ziller, A portfolio solver for answer set programming: Preliminary report, in: International Conference on Logic Programming and Nonmonotonic Reasoning, Springer, 2011, pp. 352–357.
- [25] K. Leyton-Brown, E. Nudelman, Y. Shoham, Empirical hardness models: Methodology and a case study on combinatorial auctions, Journal of the ACM (JACM) 56 (4) (2009) 22.
- [26] F. Hutter, L. Xu, H. H. Hoos, K. Leyton-Brown, Algorithm runtime prediction: Methods & evaluation, Artificial Intelligence 206 (2014) 79–111.
- [27] H. Hoos, M. Lindauer, T. Schaub, claspfolio 2: Advances in algorithm selection for answer set programming, Theory and Practice of Logic Programming 14 (4-5) (2014) 569–585.

- [28] M. Lindauer, H. H. Hoos, F. Hutter, T. Schaub, Autofolio: an automatically configured algorithm selector, Journal of Artificial Intelligence Research 53 (2015) 745–778.
- [29] L. Xu, F. Hutter, J. Shen, H. H. Hoos, K. Leyton-Brown, Satzilla2012: Improved algorithm selection based on cost-sensitive classification models, Proceedings of SAT Challenge (2012) 57–58.
- [30] S. Kadioglu, Y. Malitsky, A. Sabharwal, H. Samulowitz, M. Sellmann, Algorithm selection and scheduling, in: International Conference on Principles and Practice of Constraint Programming, Springer, 2011, pp. 454–469.
- [31] Y. Malitsky, A. Sabharwal, H. Samulowitz, M. Sellmann, Boosting sequential solver portfolios: Knowledge sharing and accuracy prediction, in: International Conference on Learning and Intelligent Optimization, Springer, 2013, pp. 153–167.
- [32] Y. Malitsky, A. Sabharwal, H. Samulowitz, M. Sellmann, Algorithm portfolios based on cost-sensitive hierarchical clustering., in: IJCAI, 2013.
- [33] L. Kotthoff, I. P. Gent, I. Miguel, An evaluation of machine learning in algorithm selection for search problems, AI Communications 25 (3) (2012) 257–270.
- [34] M. Lindauer, H. Hoos, K. Leyton-Brown, T. Schaub, Automatic construction of parallel portfolios via algorithm configuration, Artificial Intelligence.
- [35] W. D. Hillis, Co-evolving parasites improve simulated evolution as an optimization procedure, Physica D: Nonlinear Phenomena 42 (1-3) (1990) 228–234.
- [36] F. Peng, K. Tang, G. Chen, X. Yao, Population-based algorithm portfolios for numerical optimization, IEEE Transactions on Evolutionary Computation 14 (5) (2010) 782–800.

- [37] T. Back, Evolutionary algorithms in theory and practice: evolution strategies, evolutionary programming, genetic algorithms, Oxford university press, 1996.
- [38] E. L. Lawler, J. K. Lenstra, A.-G. Rinnooy-Kan, D. B. Shmoys, traveling salesman problem.[the].
- [39] D. Applegate, R. Bixby, V. Chvatal, W. Cook, Concorde tsp solver (2006).
- [40] D. Applegate, W. Cook, A. Rohe, Chained lin-kernighan for large traveling salesman problems, INFORMS Journal on Computing 15 (1) (2003) 82–92.
- [41] S. Lin, B. W. Kernighan, An effective heuristic algorithm for the traveling-salesman problem, Operations research 21 (2) (1973) 498–516.
- [42] M. Črepinšek, S.-H. Liu, M. Mernik, Exploration and exploitation in evolutionary algorithms: A survey, ACM Computing Surveys (CSUR) 45 (3) (2013) 35.