Temporal Information Extraction for Question Answering Using Syntactic Dependencies in an LSTM-based Architecture

Yuanliang Meng, Anna Rumshisky, Alexey Romanov

{ymeng, arum, aromanov}@cs.uml.edu Department of Computer Science University of Massachusetts Lowell Lowell, MA 01854

Abstract

In this paper, we propose to use a set of simple, uniform in architecture LSTMbased models to recover different kinds of temporal relations from text. Using the shortest dependency path between entities as input, the same architecture is used to extract intra-sentence, crosssentence, and document creation time relations. A "double-checking" technique reverses entity pairs in classification, boosting the recall of positive cases and reducing misclassifications between opposite classes. An efficient pruning algorithm resolves conflicts globally. Evaluated on QA-TempEval (SemEval2015 Task 5), our proposed technique outperforms state-ofthe-art methods by a large margin.

1 Introduction

Recovering temporal information from text is essential to many text processing tasks that require deep language understanding, such as answering questions about the timeline of events or automatically producing text summaries. This work presents intermediate results of an effort to build a temporal reasoning framework with contemporary deep learning techniques.

Until recently, there has been remarkably few attempts to evaluate temporal information extraction (TemporalIE) methods in context of downstream applications that require reasoning over the temporal representation. One recent effort to conduct such evaluation was SemEval2015 Task 5, a.k.a. QA-TempEval (Llorens et al., 2015a), which used question answering (QA) as the target application. QA-TempEval evaluated systems producing TimeML (Pustejovsky et al., 2003) annotation based on how well their output could be used in QA. We believe that application-based evaluation of TemporalIE should eventually completely replace the intrinsic evaluation if we are to make progress, and therefore we evaluated our techniques using QA-TempEval setup.

Despite the recent advances produced by multilayer neural network architectures in a variety of areas, the research community is still struggling to make neural architectures work for linguistic tasks that require long-distance dependencies (such as discourse parsing or coreference resolution). Our goal was to see if a relatively simple architecture with minimal capacity for retaining information was able to incorporate the information required to identify temporal relations in text.

Specifically, we use several simple LSTMbased components to recover ordering relations between temporally relevant entities (events and temporal expressions). These components are fairly uniform in their architecture, they rely on dependency relations recovered with a very small number of mature, widely available processing tools, and require minimal engineering otherwise. To our knowledge, this is the first attempt to apply such simplified techniques to the TemporalIE task, and we demonstrate this streamlined architecture is able to outperform state-of-the-art results on a temporal QA task with a large margin.

2 Related Work

A multitude of TemporalIE systems have been developed over the past decade both in response to the series of shared tasks organized by the community (Verhagen et al., 2007, 2010; UzZaman et al., 2012; Sun et al., 2013; Bethard et al., 2015; Llorens et al., 2015b; Minard et al., 2015) and in standalone efforts (Chambers et al., 2014b; Mirza, 2016). The best methods used by TemporalIE systems to date tend to rely on highly engineered taskspecific models using traditional statistical learning, typically used in succession (Sun et al., 2013; Chambers et al., 2014a). For example, in a recent QA-TempEval shared task, the participants routinely used a series of classifiers (such as support vector machine (SVM) or hidden Markov chain SVM) or hybrid methods combining hand crafted rules and SVM, as was used by the top system in that challenge (Mirza and Minard, 2015). While our method also relies on decomposing the temporal relation extraction task into subtasks, we use essentially the same simple LSTM-based architecture for different components, that consume a highly simplified representation of the input.

While there has not been much work applying deep learning techniques to TemporalIE, some relevant work has been done on a similar (but typically more local) task of relation extraction. Convolutional neural networks (Zeng et al., 2014) and recurrent neural networks both have been used for argument relation classification and similar tasks (Zhang and Wang, 2015; Xu et al., 2015; Vu et al., 2016). We take inspiration from some of this work, including specifically the approach proposed proposed by Xu et al. (2015).

3 Dataset

We used QA-TempEval (SemEval 2015 Task 5)¹ data and evaluation methods in our experiments. The training set contains 276 annotated TimeML files, mostly containing news articles from major agencies or Wikinews from late 1990s to early 2000s. The test set contains unannotated files in three genres: 10 news articles composed in 2014, 10 Wikipedia articles about world history, and 8 blogs entries from early 2000s.

In QA-TempEval, evaluation is done with a QA toolkit which has yes/no questions about two events, or an event and a TIMEX. Since the test set contains unannotated files, QA is the only way to measure the performance. Some statistics of test data and its QA set can be found in Table 5. QA toolkit is also provided for 25 files from training data which we used as our validation set.

4 Timex and Event Extraction

The first task in our TemporalIE pipeline (TEA) is to identify time expressions (TIMEX) and events in text. We utilized the HeidelTime package (Strötgen and Gertz, 2013) to identify TIMEXes.

We trained a neural network model to identify event mentions. Contrary to common practice in TemporalIE, our TLINK models do not rely on event attributes, and therefore we did not attempt to identify them.

Feature	Explanation
is_main_verb	whether the token is the main verb of a sentence
is_predicate	whether the token is the predicate of a phrase
is_verb	whether the token is a verb
is_noun	whether the token is a noun

Table 1: Token features for event extraction

Our preprocessing includes tokenization, part of speech tagging, and dependency tree parsing, which is done with NewsReader (Agerri et al., 2014) for preprocessing. Every token is represented with a set of features. The features used to identify events are listed in Table 1. Event extractor does not use syntactic dependencies, but they are used later in TLINK classification.

The extraction model uses long short term memory (LSTM) (Hochreiter and Schmidhuber, 1997) which is a popular RNN architecture to process time series. It has gating mechanisms to control forgetting, remembering and outputting values in memory, and has achieved the best results in many tasks. The extraction model has two components, as shown in Figure 2 (right). One component is an LSTM layer which takes word embeddings as input. The other component takes 4 token-level features as input. These components produce hidden representations which are concatenated, and jointly connected to an output layer which performs binary classification. For each token, we use the preceding 4 tokens and successive 4 tokens as its surrounding context. Then the word embeddings of the whole context are used as input to an LSTM layer. If a word is near the edge of a sentence, zero padding is applied. We only use the token-level features of the target token, and ignore those from the context words. The 4 features are all binary, as shown in Table 1. Since the vast majority of event mentions in the training data are single words, we only mark single words as event mentions.

5 TLINK Classification

Our TLINK classifier consists of four components: an LSTM-based model for intra-sentence entity relations, an LSTM-based model for cross-

¹http://alt.qcri.org/semeval2015/ task5/

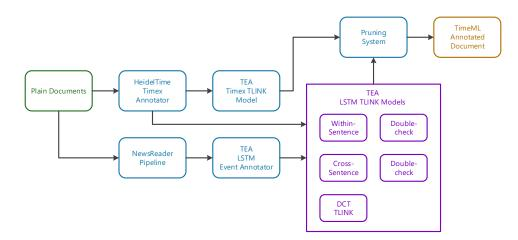


Figure 1: System overview for our temporal extraction annotator (TEA) system

sentence relations, another LSTM-based model for relations with document creation time, and a rule-based component for time expression pairs. The four models perform TLINK classifications independently, and the combined results are fed into a pruning module to remove the conflicting TLINKs.

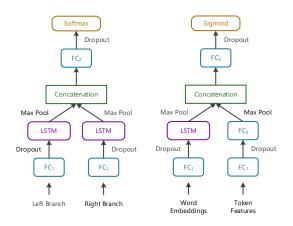


Figure 2: Model architecture. Left: intra-sentence and cross-sentence model. Right: Event extraction model.

5.1 Intra-Sentence Model

A TLINK extraction model should be able learn the patterns that indicate temporal relations, such as phrases with temporal prepositions or clauses with specific conjunctions. This suggests such models may benefit from encoding syntactic relations, rather than a linear sequences of lexical items.

Following an idea used by Xu et al. (2015) in relation extraction, we use the shortest path between entities in a dependency tree to capture the essential context. Using the NewsReader pipeline, we identify the shortest path, and use the word embeddings for all tokens in the path as input to a neural network. Similar to Xu et al. (2015), we use two branches, where the left branch processes the path from the source entity to the least common ancestor (LCA), and the right branch processes the path from the target entity to the LCA. However, we use a much simpler model that uses only word embeddings, and not POS tags, grammatical relations themselves, or WordNet hypernyms.

For example, for the sentence "Their marriage ended before the war", given an event pair (*marriage*, *war*), the left branch of the model will receive the sequence (*marriage*, *ended*), while the right branch will receive (*war*, *before*, *ended*). The LSTM layer then processes the appropriate sequence of word embeddings in the respective branches. This is followed by a max pooling layer is on top of each branch. Finally, the results from the max pooling layers of both branches are concatenated as a hidden layer and followed by softmax to yield class labels and scores. The model architecture is shown in Figure 2 (left).

We also augment the training data by flipping every pair, i.e. if $(e_1, e_2) \rightarrow \text{BEFORE}$, it is guaranteed that $(e_2, e_1) \rightarrow \text{AFTER}$ is also present.

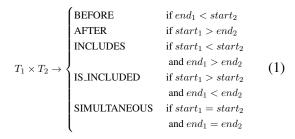
5.2 Cross-Sentence Model

TLINKs between the entities in consecutive sentences can often also be identified without any external context or prior knowledge. For example, the ordering relations may be indicated by discourse connectives, such as *then* or *meanwhile*, or the events may follow natural orders, potentially encoded in their word embeddings. To recover such relations, we use a model similar to the one used for intra-sentence relations, as described in section 5.1. Since there is no common root between entities in different sentences, we use the path between an entity and the sentence root to construct input data. A sentence root is often the main verb, or a conjunction.

5.3 Time Expressions Model

Time expressions explicitly signify a time point or an interval of time. Once labeled, the temporal relations between timex pairs can be identified using rule-based techniques. Without the timex entities serving as "hubs", many events would be isolated from each other.

In this component, we focus on the DATE class of timex tags. The TIME class tags which contain more information are converted to DATE. Every DATE value is mapped to a tuple of real values (START, END). The "value" attribute of timex tags follows the ISO-8601 standard so the mapping is straightforward. We set the minimum time interval to be a day. Practically, such a treatment suffices for our data. After mapping DATE values to tuples of real numbers, we can define 5 relations between timex entities $T_1 = (start_1, end_1)$ and $T_2 = (start_2, end_2)$ as follows:



The TLINKs from training data contain more types of relations than the five described in Equation 1. But relations such as IBEFORE ("immediately before"), IAFTER("immediately after") and IDENTITY are generally used on event pairs, not timex pairs. The QA system also should not target questions on timex pairs. The purpose here is to use the timex relations to link the otherwise isolated events.

5.4 Relations to DCT

In a written document, the document creation time (DCT) naturally serves as the "current time". Identifying DCT and linking it with events and time expressions in the text is a major step of understanding the content, and for our purpose, it is also a component of TLINK classification. The relation between DCT and other time expressions is just a special case of timex TLINK classification, which has been discussed in section 5.3. In this section we discuss how to identify temporal relation between an event and DCT.

The assumption here is an event and its local context can often show its relation to DCT. From a linguistics point of view, this is largely true. English requires verbs to be inflected for tense in a finite clause, and uses auxiliaries to express different aspects.

The model we used is similar to the one in section 5.2, but only one branch should be enough because only one entity is mentionedd in text. However we still use two branches in our implementation. The extra branch processes the top-down sequence of words embeddings, from the sentence root to the entity.

Again, we found the training files usually do not contain many TLINKS between events and DCT, even if the temporal relations are clear. In spite of that, we hope the patterns are relatively easy to learn even if training data does not appear to be abundant.

5.5 Pruning TLINKs

The four models deal with TLINKs in different conditions. They only produce pairwise relations and do not overlap, and thus will not produce conflicts if we only look at the output TLINK labels alone. Nevertheless some temporal relations are transitive in nature, so the deduced relations from given TLINKs can be in conflict.

Most conflicts are potentially from two types of relations. One is the BEFORE/AFTER relation, and the other is the INCLUDES/IS_INCLUDED relation. Naturally, we can convert TLINKs of opposite relations and put them all together. If we use a directed graph to represent the BEFORE relations between all entities, it should be acyclic.Sun (Sun, 2014) proposed a strategy that "prefers the edges that can be inferred by other edges in the graph and remove the ones that are least so". Another strategy (Chambers et al., 2014a), based on results from separate classifiers ("sieves" in their term), is to rank results according to their precisions. High-ranking results overwrite low-ranking ones.

We follow the same idea of purging the weak TLINKs and retaining the strong ones. Given a directed graph, our approach is to remove the edges to break cycles, so that the sum of weights from the removed edges is minimal. This problem is formulated as follows: given a directed weighted graph, find the maximum acyclic subgraph. This problem is actually an extension of the minimum feedback arc set problem and is NP-hard (Karp, 1972). We therefore adopt a heuristic-based approach instead, which we apply separately to the graphs induced by BEFORE/AFTER and IN-CLUDE/IS_INCLUDED relations.² The softmax layer provides a probability score for each relation class, which we use to represent the strength of a link. Since TLINKs between TIMEX pairs are generated by rules, we assume them to be reliable and assign them a score of 1.

For a given relation (e.g., BEFORE), we incrementally build a directed graph with all edges representing that relation. We add event vertices to this graph in a random order. Then for each event, we add all edges associated with it. If this creates a cycle, we remove the edges one by one until there is no cycle, keeping track of the sum of scores associated with the removed edges. We choose the order in which the edges are removed to minimize that value.³ The algorithm is shown below.

$$\begin{split} X \leftarrow \text{EVENTS}; \\ V \leftarrow \text{TIMEXes}; \\ E \leftarrow \text{TIMEX pairs}; \\ \text{Initialize } G \leftarrow < V, E >; \\ \text{for } x \in X \text{ do} \\ \\ & V' \leftarrow V + \{x\}; \\ C \leftarrow \{(x, v) \cup (v, x) | v \in V\}; \\ E' \leftarrow E \cup C; \\ G' \leftarrow < V', E' >; \\ \text{ if } cycle_exists(G') \text{ then} \\ & | \text{ for } C_i \in \pi(C) \text{ do} \\ & | score_i = 0; \\ \text{ while } C_i \neq \phi \& cycle_exists(G \cup C_i) \\ & \text{ do} \\ & | c \leftarrow C_i.pop(); \\ score_i + = weight(c); \\ \text{ end} \\ & \text{ end} \\ G \leftarrow G \cup C_i \text{ s.t. } i = argmin(score_i); \\ end \end{split}$$

Algorithm 1: Algorithm to prune edges. $\pi(C)$ denotes permutations of C, where C is a list of weighted edges.

Annotation	Prec	Rec	F1
Timex	0.838	0.850	0.844
Event	0.729	0.963	0.830

Table 2: Evaluation of timex and event annota-tions on validation set.

Note that in many cases the greedy approach which would first attempt to drop the edges with the smallest weights suffices, however, in our experiments, we found that attempting all edge permutations produces better overall performance. Practically, we found the vertices do not have high degrees, so permuting the candidates does not slow down the program. We add the events to the graph in a random order, except that we initialize the graph with all TIMEX relations (each with weight 1.0). In preliminary experiments, we found no evidence that adding events in the narrative order or adding the events associated with the most TLINKs first produces an improvement over the random-order strategy.

6 Experiments

Each model involves a number of hyperparameters. It is impossible to perform a full grid search, but we refer to previous research as starting points, and vary the hyperparameters to see the effects.

We use the word2vec-GoogleNews-vectors⁴ for all models requiring word embeddings. It was pretrained on Google News corpus (3 billion running words), with the word2vec model. It contains 3 million English words and each word vector has a dimensionality of 300. Our neural network models are written in Keras on top of Theano. Training and testing run on a GPU-enabled work station.

6.1 Timex and Event Annotation

Table 2 shows the performance of HeidelTime. We only tag positions, and partial overlap is considered wrong.

The LSTM layer of the event extraction model contains 128 LSTM units. The hidden layer on top of that has 30 neurons. The input layer corresponding to the 4 token features is connected with a hidden layer with 3 neurons. The combined hidden layer is then connected with a single-neuron output layer. We set a dropout rate 0.5 on input layer, and another drop out rate 0.5 on the hidden layer before output.

²We found that ENDS and BEGINS TLINKs are too infrequent to warrant a separate treatment.

 $^{^{3}}$ By "removing" an edge we mean resetting the relation to NO-LINK. Another possibility may be to set the relation associated with the edge to the one with the second highest probability score, however this may create additional cycles.

⁴https://github.com/mmihaltz/ word2vec-GoogleNews-vectors

The evaluation rate is also shown in Table 2. We intentionally boost the recall even if the precision has to sacrifice. In order to answer questions about temporal relations, it is not particularly harmful to have redundant events, but missing an event makes it impossible to answer any question related to it.

6.2 Intra-Sentence Model

We identify 12 classes of temporal relations, plus a NO-LINK class. Since we have not addressed event coreference, we combined SIMULTANE-OUS and IDENTITY. For training, we downsampled NO-LINK class to 50% of the number of positive instances. In addition to the usual class imbalance issues, downsampling also addresses the fact that TimeML-style annotation is de-facto sparse, with only a tiny fraction of positive instances annotated.

The LSTM layer of the intra-sentence model contains 256 LSTM units on each branch. The hidden layer on top of that has 100 neurons. We set a dropout rate 0.6 on input layer, and another drop out rate 0.5 on the hidden layer before output.

6.2.1 Double-checking

We introduce a technique to boost the recall of positive classes and reducing misclassifications among opposite classes. Since entity pairs are always classified in both orders, if both results are positive (not NO-LINK), we adopt the label with a higher probability score, as assigned by the softmax classifier. We call this technique "double-checking". One effect of this is to reduce the errors that are fundamentally harmful e.g. BEFORE misclassified as AFTER, and vice versa. In addition to that, we also allow a positive class to have the "veto power" against NO-LINK class. For instance, if our model predicts $(e_1, e_2) \rightarrow NO - LINK$ but $(e_2, e_1) \rightarrow AFTER$, then we adopt the result $(e_2, e_1) \rightarrow AFTER$.

Config.	Recall	Recall	BEFORE	AFTER	
	BEFORE	AFTER	as AFTER	as BEFORE	
0.5 NO-LINK ratio	0.451	0.445	0.075	0.092	
0.1 NO-LINK ratio	0.643	0.666	0.145	0.159	
0.1 NO-LINK ratio					
+ double-check	0.721	0.721	0.125	0.125	

Table 3: Examples of intra-sentence results on validation data. 0.5 NO-LINK ratio means NO-LINK instances are half the number of positive instances.

As illustrated in Table 3, downsampling the NO-LINK cases can largely boost the recall of

positive classes. Using the double-check technique not only further boost recalls, but also reduce the misclassifications between opposite classes. This is not the final checkpoint for conflicting classifications. As described in section 5.5, we have a pruning algorithm to resolve conflicts at the end. Results these configurations produce in the QA-based evaluation will be shown in the next section.

6.3 Cross-Sentence Model

The LSTM layer of the cross-sentence model contains 256 LSTM units on each branch. The hidden layer on top of that has 100 neurons. We set a dropout rate 0.6 on input layer, and another drop out rate 0.5 on the hidden layer before output.

The training and evaluation procedures are very similar to what we did for intra-sentence models. Now the vast majority of entity pairs have no TLINKs explicitly marked in training data. Unlike the intra-sentence scenario, however, a NO-LINK label is truly adequate in most cases. From the two sentences alone, it is often true that a reader cannot interpret the temporal relations between to the entities across sentence boundary. That being said, there are still many false negs and it is not feasible to evaluate the systems in any straightforward way. We found that downsampling NO-LINK instances to match the number of all positive instances (ratio=1) yields desirable results. Since positive instances are very sparse in the training data and validation data, the ratio should not be too low otherwise overfitting would be a concern.

6.4 DCT Model

The hyperparameters for the DCT model are the same the ones we use for intra-sentence and crosssentence models. Again, the training files do not sufficiently annotate TLINKs with DCT even if the relations are clear, so there are many false negatives. We downsample the NO-LINK instances so that they are 4 times more than positive instances.

7 Results and Discussion

This section presents the QA-based evaluation results. We will first present the results from validation data, with different model configurations. We will then show the results on test data.

system	coverage	prec	rec	f1
human-fold1-original	0.43	0.91	0.38	0.54
human-fold1-timlinks	0.52	0.93	0.47	0.62
TIPSem-fold1-original	0.35	0.57	0.22	0.32
TIPSem-fold1-timex	0.53	0.69	0.38	0.50
orig. validation data	0.37	0.93	0.34	0.50
orig. tags TEA tlinks	0.81	0.58	0.47	0.52
TEA-initial	0.78	0.6	0.47	0.52
TEA-double-check	0.89	0.6	0.53	0.56
TEA-prune	0.82	0.58	0.48	0.53
TEA-final	0.84	0.64	0.53	0.58

Table 4: QA results on validation data. There are **79** questions in total. The systems above the horizontal line are provided with the toolkit. The systems starting with "human-" are annotated by human experts. TEA-final is our final mode, which utilizes both double-check and pruning.

7.1 Evaluation on Validation data

The objective of the evaluation here is model selection. It is impossible to show all the intermediate results, so we will selectively highlight the ones of interest.

The QA toolkit contains 79 yes-no questions about temporal relations of entities in the validation data. Originally only 6 questions have "no" as the correct answer, and 1 question has "unknown". After investigating the questions and answers, however, we found some errors and typos. After fixing the errors, there are 7 no-questions and 72 yes-questions in total. All evaluations are performed after fixing the bugs. We report results in two decimal digits because the previous publication (Llorens et al., 2015a) did so.

The evaluation tool draws answers from the annotations only. If an entity (event or timex) involved in a question is not annotated, or the TLINK cannot be found, then the answer will be "unknown". The question will then be counted as not answered. There is no way for participants to give any answer directly, other than delivering the annotations. The program generates Timegraphs to infer relations from the annotated TLINKs. As a result, relations without explicit TLINK labels can still be counted in, if they can be inferred from the annotations. The measures are defined in below:

coverage = $\frac{\#answered}{\#questions}$, precision = $\frac{\#correct}{\#answered}$ recall = $\frac{\#correct}{\#questions}$, f1 = $\frac{2 \times precision \times recall}{precision + recall}$

In Table 4, the four systems above the horizontal line are given by the task organizer. Among them,

The top two are systems annotated by human experts. As we can see, the precisions are very high, both above 0.9. Our automated systems cannot reach that precision. In spite of the lower precisions, automated systems can have much higher coverages i.e. answer a lot more questions.

As a starting point, we evaluated the validation files in their original form. The precision is good, but the coverage is very low. This supports our claim that the TLINKs provided by the training/validation files are not complete. We also tried using the event and timex tags from the validation data, but performing TLINK classification with our system. Now the coverage raises to 64, and the overall F1 score reaches 0.52. The TEA-initial system uses our own annotators. The performance is similar, with a slight improvement in precision. This result shows our event and timex tags work well, not inferior to the ones provided by training data. The double-check technique boosts the coverage a lot, probably because we allow positive results to veto NO-LINKs. Combining doublecheck with the pruning technique yields the best results, with F1 score 0.58. Now 42 out of 79 questions can be answered correctly.

	doc	words	quest	yes	no	dist-	dist+
news	10	6920	99	93	6	40	59
wiki	10	14842	130	117	13	58	72
blogs	8	2053	65	65	0	30	35
total	28	23815	294	275	19	128	166

Table 5: Test data statistics.Adapted from(Llorens et al., 2015a) Table 1.

7.2 Evaluation on Test Data

The method to evaluate results on test data is basically the same as on validation data. Table 5 shows the the statistics of test data. As we can see, the vast majority of the questions should be answered with *yes*. Generally speaking, it is much more difficult to validate a specific relation (answer *yes*) than to reject it (answer *no*) when we have as many as 12 types of relations in addition to the vague NO-LINK class. **dist-** means questions involving entities that are in the same sentence or in consecutive sentences. **dist+** means the entities are farther away.

The organizer had two ways to evaluate systems. The first one is exactly the same as we did on validation data. The second one used a so-called Time Expression Reasoner (TREFL) to add relations between timexes, and evaluate the augmented results. The goal of such an extra run is to "analyze how a general time expression reasoner could improve results". Our model already includes a component to handle timex relations, so we will compare our results with other systems' in both methods.

News Genre (99 questions) % answd system prec rec f1 # correct hlt-fbk-ev1-trel1 0.59 0.17 0.27 29 17 hlt-fbk-ev1-trel2 0.43 0.23 0.30 55 23 hlt-fbk-ev2-trel1 0.56 0.20 0.30 36 20 hlt-fbk-ev2-trel2 0.29 29 0.43 0.35 69 10 ClearTK 0.60 0.06 0.11 6 CAEVO 0.59 0.17 0.27 29 17 TIPSemB 0.50 0.16 0.24 32 16 TIPSem 0.52 0.11 0.18 21 11 TEA 0.61 0.44 0.51 73 44 Wikipedia Genre (130 questions) system prec rec f1 % answd # correct hlt-fbk-ev1-trel1 0.55 0.16 0.25 29 21 hlt-fbk-ev1-trel2 0.52 0.22 0.35 50 34 hlt-fbk-ev2-trel1 0.58 0.17 0.26 29 22 hlt-fbk-ev2-trel2 0.36 58 47 0.62 0.46 ClearTK 0.05 0.09 8 6 0.60 CAEVO 0.59 0.17 0.26 28 22 TIPSemB 0.52 25 17 0.13 0.21 TIPSem 0.74 0.19 0.30 26 25 TEA 0.62 0.44 0.51 71 57 Blog Genre (65 questions)

system	prec	rec	f1	% answd	# correct
hlt-fbk-ev1-trel1	0.57	0.18	0.28	32	12
hlt-fbk-ev1-trel2	0.43	0.18	0.26	43	12
hlt-fbk-ev2-trel1	0.47	0.14	0.21	29	9
hlt-fbk-ev2-trel2	0.34	0.20	0.25	58	13
ClearTK	0.56	0.08	0.14	14	5
CAEVO	0.48	0.18	0.27	38	12
TIPSemB	0.31	0.08	0.12	25	5
TIPSem	0.45	0.14	0.21	31	9
TEA	0.43	0.20	0.27	46	13

Table 6: QA evaluation on test data withoutTREFL

The results are shown in Table 6. The hlt-fbk systems were participants with top performances. Among them, hlt-fbk-ev2-trel2 was the overall winner of TempEval task in 2015. ClearTK, CAEVO, TIPSEMB and TIPSem were some off-the-shelf systems provided by the organizer for reference. These systems were not optimized for the task (Llorens et al., 2015a).

For news and Wikipedia genres, our system outperforms all other systems by a large margin. For blogs genre, however, the advantage of our system is unclear. Remember our training set contains news articles only. While the trained model works well on Wikipedia dataset too, blog dataset is fundamentally different in a couple of ways: (1) Each blog article is very short. (2) The style of writing in blogs is much more informal, with non-

All	Genres	(294	questions)
-----	--------	------	------------

system	prec	rec	f1	% awd	# corr
hlt-fbk-ev2-trel2	0.49	0.30	0.37	62	89
hlt-fbk-ev2-trel2-TREFL	0.51	0.34	0.40	67	99
TEA	0.59	0.39	0.47	66	114
TEA-TREFL	0.58	0.38	0.46	66	111

Table 7: Test results over all genres. The suffix -TREFL means the Time Expression Reasoner is implemented to augment annotations.

standard spellings and punctuations. (3) Blogs are written in first person, and the content is usually personal stories and feelings.

The hlt-fbk-ev2-trel2 system implements event coreference, which seems to contribute to their relatively good performance. Our model has not integrated event coreference yet, yet performs better. It is possible that the deep learning mechanisms capture elements of co-references.

The extra evaluation with TREFL has a postprocessing to add TLINKs between timex entities. Our model already employs such a strategy, so this post-processing does not help. In fact, it drags down the scores a little.

Table 7 summarizes the results over all genres before and after applying TREFL. To save space, the table only includes the top participant hlt-fbk-ev2-trel2, which had the best scores in 2015. As we can see, TEA generally has significantly higher scores than others. As mentioned before, the performance is largely dragged down by the blog dataset. If we only consider news and Wikipedia datasets, which are more appropriate for the trained models, TEA actually answered 101 out of 229 questions correctly, which is 44% in percentage.

8 Conclusion

We have proposed a method that takes a relatively simple LSTM-based architecture which uses shortest dependency paths as input and redeploys it in a set of subtasks needed for extraction of temporal relations from text. We also introduce (1) a "double-checking" technique which reverses pairs in classification, thus boosting the recall of positives and reducing misclassifications among opposite classes and (2) an efficient pruning algorithm for resolving conflicting TLINKs. In a QA-based evaluation, our proposed method which does not address event coreference explicitly outperforms state-of-the-art methods which do address it by a large margin.

References

- Rodrigo Agerri, Josu Bermudez, and German Rigau. 2014. Ixa pipeline: Efficient and ready to use multilingual nlp tools. In *Proceedings of the 9th Language Resources and Evaluation Conference* (*LREC2014*). pages 26–31. http://ixa2.si.ehu.es/ixapipes/papers/ixa-pipes-lrec2014.pdf.
- Steven Bethard, Leon Derczynski, James Pustejovsky, and Marc Verhagen. 2015. Semeval-2015 task 6: Clinical tempeval. In Proceedings of the 9th International Workshop on Semantic Evaluation (SemEval 2015). Association for Computational Linguistics.
- Nathanael Chambers, Taylor Cassidy, and Steven Bethard. 2014a. Dense event ordering with a multipass architecture. *Transactions of the Association for Computational Linguistics* 2:273–284.
- Nathanael Chambers, Taylor Cassidy, Bill McDowell, and Steven Bethard. 2014b. Dense event ordering with a multi-pass architecture. *Transactions of the Association for Computational Linguistics* 2:273– 284.
- Sepp Hochreiter and Jürgen Schmidhuber. 1997. Long short-term memory. *Neural Computation* 9(8):1735–1780.
- Richard Karp. 1972. Reducibility among combinatorial problems. In Complexity of Computer Computations, Proc. Sympos., pages 85–103.
- Hector Llorens, Nathanael Chambers, Naushad UzZaman, Nasrin Mostafazadeh, James Allen, and James Pustejovsky. 2015a. Semeval-2015 task 5: Qa tempeval - evaluating temporal information understanding with question answering. In *Proceedings of the 9th International Workshop on Semantic Evaluation*. Association for Computational Linguistics, pages 46–54.
- Hector Llorens, Nathanael Chambers, Naushad Uz-Zaman, Nasrin Mostafazadeh, James Allen, and James Pustejovsky. 2015b. Semeval-2015 task 5: Qa tempeval-evaluating temporal information understanding with question answering. In *Proceedings of the International Workshop on Semantic Evaluation (SemEval-2015).*
- Anne-Lyse Minard, Manuela Speranza, Eneko Agirre, Itziar Aldabe, Marieke van Erp, Bernardo Magnini, German Rigau, Rubén Urizar, and Fondazione Bruno Kessler. 2015. Semeval-2015 task 4: Timeline: Cross-document event ordering. In *Proceedings of the International Workshop on Semantic Evaluation (SemEval-2015).*
- Paramita Mirza. 2016. Extracting temporal and causal relations between events. *CoRR* abs/1604.08120. http://arxiv.org/abs/1604.08120.

- Paramita Mirza and Anne-Lyse Minard. 2015. Hlt-fbk: a complete temporal processing system for qa tempeval. In *Proceedings of the 9th International Workshop on Semantic Evaluation (SemEval 2015)*. Association for Computational Linguistics, pages 801– 805.
- James Pustejovsky, José Castaño, Robert Ingria, Roser Saurì, Robert Gaizauskas, Andrea Setzer, and Graham Katz. 2003. Timeml: Robust specification of event and temporal expressions in text. In *in Fifth International Workshop on Computational Semantics (IWCS-5)*.
- Jannik Strötgen and Michael Gertz. 2013. Multilingual and cross-domain temporal tagging. *Language Resources and Evaluation* 47(2):269–298. https://doi.org/10.1007/s10579-012-9179-y.
- Weiyi Sun. 2014. Time Well Tell: Temporal Reasoning in Clinical Narratives. PhD dissertation. Department of Informatics, University at Albany, SUNY.
- Weiyi Sun, Anna Rumshisky, and Ozlem Uzuner. 2013. Evaluating temporal relations in clinical text: 2012 i2b2 challenge. *Journal of the American Medical Informatics Association* 20(5):806–813.
- Naushad UzZaman, Hector Llorens, James Allen, Leon Derczynski, Marc Verhagen, and James Pustejovsky. 2012. Tempeval-3: Evaluating events, time expressions, and temporal relations. *arXiv preprint arXiv:1206.5333*.
- Marc Verhagen, Robert Gaizauskas, Frank Schilder, Mark Hepple, Graham Katz, and James Pustejovsky. 2007. Semeval-2007 task 15: Tempeval temporal relation identification. In *Proceedings of the 4th International Workshop on Semantic Evaluations*. Association for Computational Linguistics, pages 75– 80.
- Marc Verhagen, Roser Sauri, Tommaso Caselli, and James Pustejovsky. 2010. Semeval-2010 task 13: Tempeval-2. In *Proceedings of the 5th international workshop on semantic evaluation*. Association for Computational Linguistics, pages 57–62.
- Ngoc Thang Vu, Heike Adel, Pankaj Gupta, and Hinrich Schütze. 2016. Combining recurrent and convolutional neural networks for relation classification. *CoRR* abs/1605.07333. http://arxiv.org/abs/1605.07333.
- Yan Xu, Lili Mou, Ge Li, Yunchuan Chen, Hao Peng, and Zhi Jin. 2015. Classifying relations via long short term memory networks along shortest dependency paths. In Proceedings of the 2015 Conference on Empirical Methods in Natural Language Processing. Association for Computational Linguistics, pages 1785–1794.
- Daojian Zeng, Kang Liu, Siwei Lai, Guangyou Zhou, and Jun Zhao. 2014. Relation classification via convolutional deep neural network. In *Proceedings of COLING 2014, the 25th International Conference*

on Computational Linguistics: Technical Papers. pages 2335–2344.

Dongxu Zhang and Dong Wang. 2015. Relation classification via recurrent neural network. *CoRR* abs/1508.01006. http://arxiv.org/abs/1508.01006.