# In Search of a Dataset for Handwritten Optical Music Recognition: Introducing MUSCIMA++

Jan Hajič jr.
Institute of Formal and Applied Linguistics
Faculty of Mathematics and Physics
Charles University
Email: hajicj@ufal.mff.cuni.cz

Pavel Pecina
Institute of Formal and Applied Linguistics
Faculty of Mathematics and Physics
Charles University
Email: pecina@ufal.mff.cuni.cz

Abstract—Optical Music Recognition (OMR) has long been without an adequate dataset and ground truth for evaluating OMR systems, which has been a major problem for establishing a state of the art in the field. Furthermore, machine learning methods require training data. We analyze how the OMR processing pipeline can be expressed in terms of gradually more complex ground truth, and based on this analysis we present the MUSCIMA++ dataset of handwritten music notation that addresses musical symbol recognition and notation reconstruction. The MUSCIMA++ dataset v.0.9 consists of 140 pages of handwritten music, with 91255 manually annotated notation symbols and 82261 explicitly marked relationships between symbol pairs. The dataset allows training and evaluating models for symbol classification, symbol localization, and notation graph assembly, both in isolation and jointly. Open-source tools are provided for manipulating the dataset, visualizing the data and annotating further, and the dataset itself is made available under an open license.

# I. Introduction: what dataset?

Optical Music Recognition (OMR) is a field of document analysis that aims to automatically read musical scores. Music notation encodes the musical information in a graphical form; OMR backtracks through this process to extract the musical information from this graphical representation.

OMR can perhaps be likened to OCR for the music notation writing system; however, it is more difficult [1], and remains an open problem [2], [3]. Common western music notation (CWMN¹) is an intricate writing system, where both the vertical and horizontal dimensions are salient and used to resolve symbol ambiguity. In terms of graphical complexity, the biggest issues are caused by overlapping symbols (including stafflines) [5] and composite symbol constructions. In handwritten music, the variability of handwriting leads to a lack of reliable topological properties overall. And in polyphonic music, there are multiple sequences written, in a sense, "over" each other – as opposed to OCR, where the ordering of the symbols is linear.

<sup>1</sup>We assume the reader is familiar with this style of music notation and its terminology. In case a refresher is needed, we recommend the excellent chapter 2 of "Music Notation by Computer" [4], by Donald Byrd.

Moreover, the objective of OMR is more ambitious than OCR: recovering not just the locations and classification of musical symbols, but also "the music": pitch and duration information of individual notes. This introduces long-distance relationships: the interpretation of one "letter" of music notation may change based on notation events some distance away. These intricacies of music notation has been thoroughly discussed since early attempts at OMR, notably by Byrd [4], [6]

One of the most persistent problems that have hindered OMR progress is the **lack of datasets**. These are necessary to provide ground truth for evaluating OMR systems [1], [6]–[12]. This is frustrating, because the many proposed recognition systems cannot be compared. Furthermore, especially for handwritten notation, statistical machine learning methods have often been used that require training data for parameter estimation [13]–[17].

For printed music notation, the lack of datasets can be bypassed by rendering sheet music images from synthesized representations such as LilyPond<sup>2</sup> or MEI,<sup>3</sup> capturing intermediate steps, and using data augmentation techniques to simulate desired deformations and lighting conditions.<sup>4</sup> However, for handwritten music, no satisfactory synthetic data generator exists so far, and an extensive (and expensive) annotation effort cannot be avoided. Even if a synthesis system were to be implemented, it needs to be evaluated against actual handwritten data – so, at least some manual annotation is needed. Therefore, in order to best utilize the resources available for creating a dataset, we decided to create a dataset of handwritten notation.

We use the term *dataset* in the following sense:  $\mathcal{D} = \langle (x_i, y_i) | \forall i = 1 \dots n \rangle$ . Given a set of inputs  $x_i$  (in our case, images of sheet music), the dataset records the desired outputs  $y_i$  – ground truth. The quality of OMR systems can then be measured by how closely they approximate the ground


<sup>&</sup>lt;sup>2</sup>http://www.lilypond.org

<sup>&</sup>lt;sup>3</sup>http://www.music-encoding.org

<sup>&</sup>lt;sup>4</sup>We are aware of one such ongoing effort for the LilyPond format: http://lilypond.1069038.n5.nabble.com/Extracting-symbol-location-td194857.html



(a) Input: manuscript image.



(b) Replayable output: pitches, durations, onsets. Time is the horizontal axis, pitch is the vertical axis. This visualization is called a *piano roll*.



(c) Reprintable output: re-typesetting.



(d) Reprintable output: same music expressed differently

Fig. 1: OMR for replayability and reprintability. The input (a) encodes the sequence of pitches, durations, and onsets (b), which can be expressed in different ways (c, d).

truth, although defining this approximation for the variety of representations of music is very much an open problem [2], [6], [7], [11], [18], [19].

In order to build a dataset of handwritten music, we need to decide on two issues:

- What sheet music do we choose as data points?
- What should the desired output  $y_i$  be for an image  $x_i$ ?

The music scores in the dataset should **cover the known** "dimensions of difficulty", to allow for assessing OMR systems with respect to increasingly complex inputs. There are two main categories of challenges that make OMR less or more difficult: image-related difficulty, and complexity of the music that we are trying to recognize [6]. While image-related difficulties such as uneven lighting or deformations can be simulated, the complexity of notation is not a "knob to turn" and needs to be explicitly relfected by the choice of included music. The dataset needs to at least include music of all the four basic levels of difficulty according to Byrd & Simonsen [6]: single-staff single-voice, single-staff multi-voice, multi-staff single-voice, and "pianoform" music.

The ground truth must **reflect what OMR** *does*. Miyao and Haralick [20] suggest grouping OMR applications into two broad groups: those that require replayability, and those that need reprintability. **Replayability** is understood to consist of recovering pitches and durations of individual notes and organizing them as a time series by note onset. (For the purposes of this article, "musical sequence" will refer to this minimum replayable data.) **Reprintability** means the ability to take OMR results as the input to music typesetting software and obtain a result that is equivalent to the input. Reprintability implies replayability, but not vice versa, as one

musical sequence can be encoded by different musical scores (see fig. 1).

OMR systems are usually pipelines with four major stages [1], [2], [21]:

- Image preprocessing: enhancement, binarization, scale normalization;
- Music symbol recognition: staffline identification and removal, localization and classification of remaining symbols:
- Musical notation reconstruction: recovering the logical structure of the score;
- Final representation construction: depending on the output requirements, usually inferring pitch and duration (MusicXML, MEI, MIDI, LilyPond, etc.).

While end-to-end OMR that bypasses some sections of this pipeline is clearly an option (see [10]), and might yet make this pipeline obsolete, there is still a need in the field to compare new systems against more orthodox solutions. Therefore, to design a dataset broadly useful to the OMR community, we first need to examine how the stages of OMR pipelines can be expressed in terms of inputs and outputs. Then, we can identify what ground truth is needed.

After the fundamental design decisions are made, we also need to consider additional factors:

- Economy, which reduces to: what is the smallest subset of the ground truth that absolutely has to be annotated manually per item x<sub>i</sub>?
- Compatibility: can existing results on related datasets be compared directly with results on the new dataset?
- Intellectual property rights: can the data be released under an open license, such as the Creative Commons family?
- Ease of use: how difficult is it to take the dataset and run an experiment?

Once the dataset is designed, we can proceed to build an annotation interface and annotate the data.

It should also be understood that while the dataset records its ground truth in some representation, it is not trying to enforce it as *the* representation that should be used for specific experiments. Rather, experiment-specific output representations (such as pitch sequences for end-to-end experiments by Shi et al. in [10], or indeed a MIDI file) should be *unambiguously derivable* from the dataset. When defining the ground truth, we are concerned with *what information to record*, not necessarily *how* to record it. However, we want to be sure that we record enough about the sheet music in question, so that the dataset is useful for a wide range of purposes. The choice of dataset representation is made to give some theoretical guarantees on this "information content".

# A. Contributions and outline

The main contributions of this work are:

 MUSCIMA++<sup>5</sup> – an extensive dataset of handwritten musical symbols,<sup>6</sup>

<sup>&</sup>lt;sup>5</sup>Standing for MUsic SCore IMAges, credit for abbreviation to [22]

<sup>&</sup>lt;sup>6</sup>Available from: https://ufal.mff.cuni.cz/muscima

- A principled ground truth definition that bridges the gap between the graphical expression of music and musical semantics, enabling evaluation of multiple OMR subtasks up to inferring pitch and duration both in isolation and jointly;
- Open-source tools for processing the data, visualizing it and annotating more.

The rest of this article is organized into five sections. In section II, we describe the OMR pipeline through input-output interfaces, in order to design a good ground truth for the dataset.

In section III, we discuss what kinds of data should be represented by the dataset – how to choose images to annotate (on a budget) in order to maximize impact for OMR?

In section IV, we describe existing datasets for musical symbol recognition, especially those that are publicly available, with respect to the requirements formulated in II and III. While there are no datasets that would satisfy both, we have concluded that the CVC-MUSCIMA dataset of Fornés et al. [22] forms a sound basis.

In section V, we then describe the current MUSCIMA++ version 0.9 in practical terms: what images we chose to annotate, the data acquisition process, tools associated with the dataset, and we discuss its strengths and limitations.

Finally, in section VI, we briefly summarize the work, discuss baselines and evaluation procedures for using the dataset in experiments, and sketch a roadmap for future versions of the dataset.

#### II. GROUND TRUTH OF MUSICAL SYMBOLS

The ground truth over a dataset is the desired output of a perfect<sup>7</sup> system solving a task. In order to design the ground truth for the dataset, we need to understand which task is it designed to simulate. How can the OMR sub-tasks be expressed terms of inputs and outputs?

## A. Interfaces in the OMR pipeline

The **image preprocessing** stage is mostly practical: by making the image conform to some assumptions (such as: stems are straight, attempted by de-skewing), the OMR system has less complexity to deal with down the road, while very little to no information is lost. The problems that this stage needs to handle are mostly related to document quality (degradation, stains, especially bleedthrough) and imperfections in the imaging process (e.g., uneven lighting, deformations of the paper; with mobile phone cameras, limited depth-of-field may lead to out-of-focus segments of the image) [6]. The most important problem for OMR in this stage is binarization [2]: sorting out which pixels belong to the background, and which actually make up the notation. There is evidence that sheet music has some specifics in this respect [23], and there have been attempts to tackle binarization for OMR specifically [24]–[26]. On the other hand, other authors have attempted to



(a) original



(b) binarized



(c) staves removed

Fig. 2: OMR pipeline from the original image through image processing, binarization, and staff removal. While staff removal is technically part of symbol recognition, as stafflines are symbols as well, it is considered practical to think of the image after staff removal as the input for recognition of other symbols.

bypass binarization, especially before staffline detection [27], [28].

The input of **music symbol recognition** is a "cleaned" and usually binarized image. The output of this stage is a list of musical symbols recording their locations on the page, and their types (e.g., c-clef, beam, sharp). Usually, there are three sub-tasks: staffline identification and removal, symbol localization (in binary images, synonymous with foreground segmentation), and symbol classification [2].

Stafflines are usually handled first. Removing them then greatly simplifies the foreground, and in turn the remainder of the task, as it will make connected components a useful (if imperfect) heuristic for pruning the search space of possible segmentations [29], [30]. Staffline detection and removal is a large topic in OMR since its inception [31]–[33], and it is the only one where a competition was successfully organized, by Fornés et al. [34]. Because errors during staff removal make further recognition complicated, especially by breaking symbols into multiple connected components with over-eager removal algorithms, some authors skip this stage: Sheridan and George instead add extra stafflines to annul differences between notes on stafflines and between stafflines [35], Pugin interprets the stafflines in a symbol's bounding box to be part of that symbol for the purposes of recognition [36].

Next, the page is segmented into musical symbols, and the segments are classified by symbol class. While classification of musical symbols has produced near-perfect scores for

 $<sup>^7\</sup>mathrm{More}$  accurately, as perfect as possible, given how the ground truth was acquired. See V-D.

both printed and handwritten musical symbols [30], [37], segmentation of handwritten scores remains elusive, as most segmentation approaches such as projections [29], [33], [38] rely on topological constraints that do not necessarily hold in handwritten music. Morphological skeletons have been proposed instead [39], [40] as a basis for handwritten OMR.

This stage is where the first non-trivial ground truth design decisions need to be taken: the "alphabet" of elementary music notation symbols must be defined. Some OMR researchers decompose notation into individual primitives (notehead, stem, flag) [38], [41]–[44], while others retain the "note" as an elementary visual object. Beamed groups are decomposed into the beam(s) and the remaining notehead+stem "quarter-like notes" [30], [45], [46], or not included [9], [16].

There are some datasets available for symbol recognition, although except for staff removal, they do not yet respond to the needs of the OMR community, especially since most machine learning efforts have been directed to this stage; see section IV.

In turn, the list of locations and classes of symbols on the page is the input to the **music notation reconstruction** stage. The outputs are more complex: at this stage, it is necessary to recover the relationships among the individual musical symbols, so that from the resulting representation, the "musical content" (most importantly, pitch and duration information – what to play, and when) can be unambiguously inferred.

There are two important observations to make at stage 3.

First, with respect to pitch and duration, the rules of music notation finally give us something straightforward: there is a 1:1 relationship between a notehead notation primitive and a note musical object, of which pitch and duration are properties. The other symbols that relate to a notehead, such as stems, stafflines, beams, accidentals (be they attached to a note, or part of a key signature), or clefs, inform the reader's decision to assign the pitch and duration.

Second, a notable property of this stage is that once intersymbol relationships are fully recovered (including precedence, simultaneity and high-level relationships between staves), *symbol positions cease to be informative:* they serve primarily as features that help music readers infer these relationships. If we wanted to, we could forget the input image after stage 3.

However, it is unclear how these relationships should be defined. For instance: should there be relationships of multiple types? Is the relationship between a notehead and a stem different in principle than between a notehead and an associated accidental? Or the notehead and the key signature? If the note is written as an f, and the key is D major (two sharps, on c and on f): does the note relate to the entire key signature, or just to the accidental that directly modifies it? What about the relationship between barlines and staves?

Instead of a notation reconstruction stage, other authors define two levels of symbols: *low-level* primitives that cannot by

themselves express musical semantics, and *high-level* symbols that already do have some semantic interpretation [6], [18]. For instance, the letter p is just a letter from the low-level point of view, but a dynamics sign from the high-level perspective. This is a distinction made when discussing evaluation, in an attempt to tie errors in semantics to units that can be counted.

We view this approach as complementary: the high-level symbols can also belong to the symbol set of stage 2, and the two levels of description can be explicitly linked. The fact that correctly interpreting whether the p is a dynamics sign, or part of a text (e.g., presto) requires knowing the positions and classes of other symbols, simply hints that it may be a good idea to solve stages 2 and 3 jointly.

Naturally, the set of relationships over a list of elementary music notation graphical elements (symbols) can be represented by a graph, possibly directed and requiring labeled edges. The list of symbols from the previous step can be repurposed as a list of vertices of the graph, with the symbol classes and locations being the vertex attributes. We are not aware of a publicly available dataset that addresses this level, although at least for handwritten music, this is also a non-trivial step. Graph-based assembly of music notation primitives has been used explicitly e.g. by [47], [48], and grammar-based approaches (e.g., [33], [41], [43], [49]) lend themselves to a graph representation as well, by recording the parse tree(s).

Finally, the chosen output representation of the music notation reconstruction step must be a good input for the next stage: **encoding the information in the desired output format.** There is a plethora of music encoding formats: from the text-based formats such as DARMS, \*\*kern, 10 LilyPond, ABC, 11 over NIFF, 12 MIDI, 13 to XML-based formats MusicXML and MEI. The individual formats are each suitable for a different purpose: for instance, MIDI is most useful for interfacing different electronic audio devices, MEI is great for editorial work, LilyPond allows for excellent control of music engraving. Many of these have associated software tools that enable rendering the encoded music as a standard musical score, although some – notably MIDI – do not allow for a lossless round-trip. Furthermore, evaluating against the more complex formats is notoriously problematic [11], [19].

Text-based formats are also ripe targets for end-to-end OMR, as they reduce the output to a single sequence, which enables the application of OCR, text-spotting, or even image-captioning models. This has been attempted specifically for OMR by Shi et al. [10] using a recurrent-convolutional neural network – although with only modest success on a greatly simplified task. However, even systems that only use stage 4 output and do not use stage 2 and 3 output in an intermediate

<sup>&</sup>lt;sup>8</sup>Ornaments, such as trills or glissandos, do not really count as notes in common-practice music understanding. They are understood as "complications" of a note or a note pair.

<sup>&</sup>lt;sup>9</sup>http://www.ccarh.org/publications/books/beyondmidi/online/darms/ – under the name Ford-Columbia music representation, used as output already in the DO-RE-MI system of Prerau, 1971 [32].)


<sup>10</sup>http://www.music-cog.ohio-state.edu/Humdrum/representations/kern. html

<sup>&</sup>lt;sup>11</sup>http://abcnotation.com/

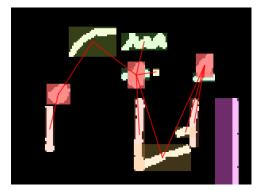
<sup>12</sup>http://www.music-notation.info/en/formats/NIFF.html

<sup>13</sup>https://www.midi.org/

<sup>14</sup>http://www.musicxml.com/



(a) Notation symbols: noteheads, stems, beams, ledger lines, a duration dot, slur, and ornament sign; part of a barline on the lower right. Vertices of the notation graph.



(b) Notation graph, highlighting noteheads as "roots" of subtrees. Noteheads share the beam and slur symbols.

Fig. 3: Visualizing the list of symbols and the notation graph over staff removal output. The notation graph in (b) allows unambiguously inferring pitch and duration.

TABLE I: OMR Pipeline: Inputs and Outputs

Sub-task	Input	Output	
Image Processing	Score image	"Cleaned" image	
Binarization	"Cleaned" image	Binary image	
Staff ID & removal	Binary image	Stafflines list	
Symbol localization	(Staff-less) image	Symbol regions	
Symbol classification	Symbol regions	Symbol labels	
Notation assembly	Symbol regs. & labels	Notation graph	
Infer pitch/duration	Notation graph	Pitch/duration attrs.	
Output conversion	Notation graph + attrs.	MusicXML, MIDI,	

step have to consider stage 2 and 3 information implicitly: that is simply how music notation conveys meaning.

That being said, stage 4 is – or, with a good stage 3 output, could be – mostly a technical step. The output of the notation reconstruction stage should leave as little ambiguity as possible for this last step to handle. In effect, the combination of outputs of the previous stages should give a potential user enough information to construct the desired representation for *any* task that may come up and does not require more input than the original image: after all, the musical score contains a finite amount of information, and it can be explicitly represented.<sup>15</sup>

Table I summarizes the steps of OMR and their inputs and outputs.

It is appealing to approach some of these tasks jointly. For instance, classification and notation primitive assembly inform each other: a vertical line in the vicinity of an elliptical blob is probably a stem with its notehead, rather than a barline.<sup>16</sup>

Certain output formats allow leaving outputs of previous stages underspecified: if our application requires only ABC notation, then we might not really need to recover regions and labels for slurs or articulation marks. However, the "holy grail" of handwritten OMR, transcribing manuscripts to a more readable (reprintable) and shareable form, requires retaining as much information from the original score as possible, and so there is a need for a benchmark that does *not* underspecify.

## B. So - what should the ground truth be?

We believe that there is a strong case for having an OMR dataset with ground truth at stage 3.

The key problems that OMR needs to solve reside in stages 2 and 3. We argue that we can define stage 3 output as the point where *all ambiguity in the written score is resolved*. <sup>17</sup> That implies that at the end of stage 3, all it takes to create the desired representation in stage 4 is to write a deterministic format conversion from whatever the stage 3 output representation is to the desired output format (which can nevertheless still be a very complex piece of software). Once ambiguity is resolved in stage 3, the case can be made that OMR as a field of research has (mostly) done its job.

At the same time, we cannot call the science finished earlier than that. The notation graph of stage 3 is the first point where we have mined all the information from the input image, and therefore we are properly "free" to forget about it, if we need to. In a sense, the notation graph is at the same time a maximal compression of the musical score, and agnostic with respect to software used for rendering the score (or analyzing it further).

Of course, because OMR solutions will not be perfect anytime soon, there is still the need to address stage 4, in order to optimize the tradeoffs in stages 2 and 3 for the specific purpose that drives the adoption of a stage 4 output. For

<sup>&</sup>lt;sup>15</sup>This does not mean, however, that the score contains by itself enough information to *perform* the music. That skill requires years of training, experience, familiarity with tradition, and scholarly expertise, and is not a goal of OMR systems.

<sup>&</sup>lt;sup>16</sup>This is also a good reason for not decomposing notes into stem and notehead primitives in stage 2, as done by Rebelo et al. [45]: instead of dealing with graphically ambiguous symbols, define symbols so that they are graphically more distinct.

<sup>&</sup>lt;sup>17</sup>There is also ambiguity that cannot be resolved using solely the written score: for instance, how fast is *Adagio*? This may not seem too relevant, until we attempt searching audio databases using sheet music queries, or vice versa.

instance, a query-by-humming system for sheet music search might opt for an OMR component that is not very good at recognizing barlines or even durations, but has very good pitch extraction performance. However, even such partial OMR will still need to be evaluated with respect to the individual subtasks of stages 2 and 3, even though individual components of overall performance may be weighed differently. Moreover, even on the way from sheet music to just pitches, we need a large subset of stage 3 output anyway. Again, one can hardly err on the side of explicitness when designing the ground truth.

It seems that at least as long as OMR is decomposed into the stages described in the previous section, there is need for a dataset providing ground truth for the various subtasks all the way to stage 3. We have discussed how to express these subtasks in terms of inputs and outputs. At the end, our analysis shows that a good ground truth for OMR should contain:

- The positions and classes of music notation symbols,
- The relationships between these symbols.

Stafflines and staves are counted among music notation symbols. The following design decisions need to be made:

- Defining a vocabulary of music notation symbols,
- Defining the attributes associated with a symbol,
- Defining what relationships the symbols can form.

There are still multiple ways of defining the stage 3 output graph in a way that satisfies the disambiguation requirement. Consider an isolated 8th note. Should edges expressing attachment lead from the notehead to the stem and from the stem to the flag, or from the notehead to the flag directly? Should we perhaps express notation as a constituency tree and instead have an overlay "8th note" high-level symbol that has edges leading to its component notation primitives? However, as much as possible, these should be technical choices: whichever option is selected, it should be possible to write an unambiguous script to convert it to any of these possible representations. This space of options equivalent in their information content is the space in which we apply the secondary criteria of costefficient annotation, user-friendliness, etc.

We now have a good understanding of what the ground truth should entail. The second major question is the choice of data.

# III. CHOICE OF DATA

What musical scores should be part of an OMR dataset?

The dataset should enable evaluating handwritten OMR with respect to the "axes of difficulty" of OMR. It should be possible, based on the dataset, to judge – at least to some extent – how systems perform in the face of the various challenges within OMR. However, annotating musical scores at the level required by OMR, as analyzed in section II, is expensive, and the pages need to be chosen with care to maximize impact for the OMR community. We are therefore keen to focus our efforts on representing in the dataset only those variations on the spectrum of OMR challenges that have to be provided through human labor and cannot be synthesized.

What is this "challenge space" of OMR? In their state-ofthe-art analysis of the difficulties of OMR, Byrd and Simonsen [6] identify three axes along which musical score images become less or more challenging inputs for an OMR system:

- Notation complexity
- Image quality
- Tightness of spacing

Not discussed in [6] is the variability of handwriting styles, but we argue below it is in fact a generalization of the Tightness of spacing axis.

The dataset should also contain a wide variety of musical *symbols*, including less frequent items such as tremolos or glissandi, to enable differentiating systems also according to the breath of their vocabulary.

## A. Notation complexity

The axis of notation complexity is structured by [6] into four levels:

- 1) Single-staff, monophonic music (one note at a time),
- Single-staff, multi-voice music (chords or multiple simultaneous voices),
- 3) Multiple staves, monophonic music on each
- 4) Multiple staves, "pianoform" music.

The category of pianoform music is defined as multi-staff, polyphonic, with interaction between staves, and with no restrictions on how voices appear, disappear, and interact throughout.

We should also add another level between multi-staff monophonic and pianoform music: multi-staff music with multi-voice staves, but without notation complexities specific to the piano, as described in [6] appendix C. Many orchestral scores with *divisi* parts<sup>18</sup> would fall into this category, as well as a significant portion of pre-19th century music for keyboard instruments.

Each of these levels brings a new challenge. Level 1 tests an "OMR minimum": the recognition of individual symbols for a single sequence of notes. Level 2 tests the ability to deal with multiple sequences of notes in parallel, so e.g. rhythmical constraints based on time signatures [8], [50] are harder to use (but still applicable [51]). Level 3 tests high-level segmentation into systems and staffs; this is arguably easier than dealing with the polyphony of level 2 [52], as the voices on the staves are not allowed to interact. Our added level 3.5, multi-staff multi-voice, is just a technical insertion that combines these two difficulties - system segmentation and polyphony. Level 4, pianoform music, then presents the greatest challenge, as piano music has perused the rules of CWMN to their fullest [6] and sometimes beyond. 19

Can we automatically simulate moving along the axis of notation complexity? The answer is: no. While it might be possible with printed music, to some extent, there is currently no viable system for synthesis of handwritten musical scores.

<sup>&</sup>lt;sup>18</sup>The instruction *divisi* is used when the composer intends the players within one orchestral group to split into two or more groups, each with their own voice.

<sup>&</sup>lt;sup>19</sup>The first author, Donald Byrd, has been maintaining a list of interesting music notation events. See: http://homes.soic.indiana.edu/donbyrd/InterestingMusicNotation.html

Therefore, this is an axis of variability that has to be handled through data selection.

## B. Image quality

The axis of image quality is discretized in [6] into five grades, with the assumption of obtaining the image using a scanner. We believe that these degradations can be simulated. Their descriptions essentially provide a how-to: increasing salt-and-pepper noise, random pertrubations of object borders, and distortions such as kanungo noise or localized thickening/thinning operations. While implementing such a simulation is not quite straightforward, many morphological distortions have already been introduced for staff removal data [22], [53].

Because [6] focus is on scanned images, as found e.g. in the IMSLP database, <sup>20</sup> the article does not discuss images taken by a camera, especially a mobile phone, even though this mode of obtaining images is widespread and convenient. The difficulties involved in musical score photos are mostly uneven lighting and page deformation.

Uneven lighting is a problem for binarization, and given sufficient training data, it can quite certainly be defeated by using convolutional neural networks [28]. Anecdotal evidence from ongoing experiments suggest that there is little difference between handwritten and printed notation in this respect, so the problem of uneven document lighting should be solvable separately, with synthesized notation and equally synthesized lighting for training data, and therefore is not an important concern in designing our dataset.

Page deformation, including 3-D displacement, can be synthesized as well, by mapping the flat surface on a generated "landscape" and simulating perspective. Therefore, again, our dataset does not necessarily need to include images of scores with deformations.

A separate concern for historical documents is also background paper degradation and bleedthrough. While paper textures can be successfully simulated, realistic models of bleedthrough are, to the best of our knowledge, not available.

Also bearing in mind that the dataset is supposed to address stages 2 and 3 of the OMR pipeline, and the extent to which difficulties primarily tackled at the first stage of the OMR pipeline (image processing) can be simulated, leads us to believe that it is a reasonable choice to annotate binary images.

# C. Topological consistency

The tightness of spacing in [6] refers to default horizontal and vertical distances between musical symbols. In printed music, this is a parameter of typesetting that may also change dynamically in order to place line and page breaks for musician comfort. The problem with tight spacing is that symbols start encroaching into each others' bounding boxes, and horizontal distances change while vertical distances don't, thus perhaps breaking assumptions about relative notation spacing. Byrd and Simonsen give an example where the augmentation

dot of a preceding note is in a position where it can be easily confused with a staccato dot of its following note ([6], fig. 21). This leads to increasingly ambiguous inputs to the primitive assembly stage.

However, in handwritten music, variability in spacing is superseded by the variability of handwriting itself, which itself introduces severe problems with respect to spatial relationships of symbols. Most importantly, handwritten music gives no topological constraints: by definition straight lines, such as stems, become curved, noteheads and stems do not touch, accidentals and noteheads *do* touch, etc. However, some writers are more disciplined than others in this respect. The various styles of handwriting, and the ensuing challenges, also have to be represented in the dataset, as broadly as possible. As there is currently no model available to synthesize handwritten music scores, we need to cover this spectrum directly through choice of data.

We find **adherence to topological standards** to be a more general term that describes this particular class of difficulties. Tightness of spacing is a factor that globally influences topological standardization in printed music; in handwritten music, the variability in handwriting styles is the primary source of inconsistencies with respect to the rules of CWMN topology. This variability includes the difference between contemporary and historical music handwriting styles.

To summarize, it is essential to include the following challenges into the dataset directly through choice of the musical score images:

- Notation complexity,
- Handwriting styles,
- Realistic historical document degradation.

## IV. EXISTING DATASETS

There are already some OMR datasets for handwritten music. What tasks are they for? Can we save ourselves some work by building on top of them? Is there a dataset that perhaps already satisfies the requirements of sections II and III?

Reviewing subsec. II-A, the subtasks at stages 2 and 3 of the OMR pipeline are:

- Staffline removal
- Symbol localization
- Symbol classification
- Symbol assembly

(See table I for input and output definitions.) How are these tasks served by datasets of handwritten music scores?

## A. Staff removal

For staff removal in handwritten music, the best-known and largest dataset is CVC-MUSCIMA [22], consisting of 1000 handwritten scores (20 pages of music, each copied by hand by 50 musicians). The dataset is distributed with further 11 pre-computed distortions for each of these scores according to Dalitz et al. [53] for a total of 12000 images. The state-of-theart for staff removal has been established with a competition using CVC-MUSCIMA. [34]

<sup>&</sup>lt;sup>20</sup>http://www.imslp.org

For each input image, CVC-MUSCIMA has three binary images: a "full image" mask,<sup>21</sup> which contains all foreground pixels, a "ground truth" mask of all pixels that belong to a staffline and at the same time to no other symbol, and a "symbols" mask that complementarily contains only pixels that belong to some *other* symbol than a staffline. The dataset was collected by giving a set of 20 pages of sheet music to 50 musicians. Each was asked to rewrite the same 20 pages by hand, using their natural handwriting style. A standardized paper and pen was provided for all the writers, so that binarization and staff removal was done automatically with very high accuracy, and the results were manually checked and corrected. In vocal pieces, lyrics were not transcribed.

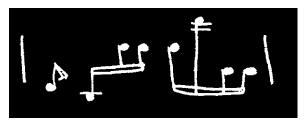
Then, the 1000 images were run through the 11 distortions defined by Dalitz et al. [53], to produce a final set of 12 000 images that are since then used to evaluate staff removal algorithms, including a competition at ICDAR [34].

Which of our requirements does the dataset fulfill? With respect to ground truth, it provides staff removal, which has proven to be quite time-intensive to annotate manually, but no symbol annotations (it has been mentioned in [22] as future work). The dataset also fulfills the requirements for a good choice of data, as described in III. With respect to notation complexity, the 20 pages of CVC-MUSCIMA include scores of all 4 levels, as summarized in table II (some scores are very nearly single-voice per staff; these are marked with a (?) sign to indicate their higher category is mostly undeserved). There is also a wide array of music notation symbols across the 20 pages, including tremolos, glissandi, an abundance of grace notes, ornaments, trills; clef changes, time and key signature changes, and even voltas and less common tuples are found among the music. Handwriting style varies greatly among the 50 writers, including topological inconsistencies: some writers write in a way that is hardly distinguishable from printed music, some write rather extremely disjoint notation and short diagonal lines instead of round noteheads, as illustrated in fig. 4.

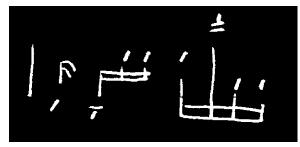
The images are provided as binary, so there is no variability on the image quality axis of difficulty, However, in III-B, we have determined this to be acceptable. Another limitation is that all the handwriting is contemporary. Finally, and importantly, it is freely available for download under a Creative Commons NonCommercial Share-Alike 4.0 license.<sup>22</sup>

#### B. Symbol classification and localization

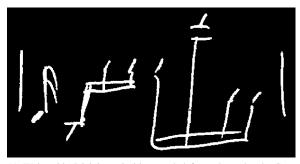
Handwritten symbol classification systems can be trained and evaluated on the HOMUS dataset of Calvo-Zaragoza and Oncina [16], which provides 15200 handwritten musical



(a) Writer 9: nice handwriting.



(b) Writer 49: Disjoint notation primitives



(c) Writer 22: Disjoint primitives and deformed noteheads. Some noteheads will be very hard to distinguish from the stem

Fig. 4: Variety of handwriting styles iv the CVC-MUSCIMA dataset.

TABLE II: CVC-MUSCIMA notation complexity

Complexity level	CVC-MUSCIMA pages	
Single-staff, single-voice	1, 2, 4, 6, 13, 15,	
Single-staff, multi-voice	7, 9 (?), 11 (?), 19	
Multi-staff, single-voice	3, 5, 12, 16,	
Multi-staff, multi-voice	14 (?), 17, 18, 20	
Pianoform	8, 10	

symbols (100 writers, 32 symbol classes, and 4 versions of a symbol per writer per class, with 8 for note-type symbols). HOMUS is also interesting in that the data is captured from a touchscreen: it is availabe in *online* form, with x,y coordinates for the pen at each time slice of 16 ms, and for offline recognition (ie. from a scan), images of music symbols can be generated from the pen trajectory. Together with potential data from a recent multimodal recognition (offline + online) experiment [54], these datasets might enable trajectory reconstruction from offline inputs. Since online recognition has been shown to perform better than offline on the dataset [16], such a component – if performing well – could lead to better OMR

 $<sup>^{21}</sup>$ Throughout this work, we use the term *mask* of some graphical element s to denote a binary matrix that is applied by elementwise multiplication (Hadamard product): a value of 0 means "this pixel does not belong to s", a value of 1 means "this pixel belongs to s". A mask of all non-staff symbols therefore has a 1 for each pixel such that it is in the foreground, and belongs to one or more symbols that are not stafflines, and a 0 in all other cells, and if opened in an image viewer, it looks like white-on-black results of staffline removal.

<sup>&</sup>lt;sup>22</sup>http://www.cvc.uab.es/cvcmuscima/index\_database.html

accuracy.

Other databases of isolated musical symbols have been collected, but they have not been made available. Silva [55] collects a dataset from 50 writers with 84 different symbols, each drawn 3 times, for a total of 12600 symbols.

However, these datasets only contains isolated symbols, not their positions on a page. While it might be possible to synthesize handwritten music pages from the HOMUS symbols, such a synthetic dataset will be rather limited, as HOMUS does not contain beamed groups and chords.<sup>23</sup>

For symbol localization (as well as classification), we are only aware of a dataset of 3222 handwritten symbols by the group of Rebelo et al. [30], [45]. This dataset is furthermore only available upon request, not publicly.

## C. Notation reconstruction and final representation

We are not aware of a dataset that explicitly marks the relationships among handwritten musical symbols.

Musical content reconstruction is usually understood to entail deriving pitch and relative duration of the written notes. It is possible to mine early music manuscripts in the IMSLP database<sup>24</sup> and pair them against their open-source editions, which are sometimes provided on the website as well, or look for matching encoded data in large repostories such as Mutopia<sup>25</sup> or KernScores<sup>26</sup>; however, we are not aware of such a paired collection for OMR, or any other available dataset for pitch and duration reconstruction. While Bellini et al. [18] do perform evaluation of OMR systems with respect to pitch and duration on a limited dataset of 7 pages, the evaluation was done manually, without creating a ground truth for this data.

## V. THE MUSCIMA++ DATASET

We finally describe the data that MUSCIMA++ 0.9 makes available.

Our main source of musical score images is the CVC-MUSCIMA dataset described in subsection IV-A. The goal for the first round of MUSCIMA++ annotation was for each of our annotators to mark one of the 50 versions for each of the 20 pages. With 7 available annotators, this amounted to 140 annotated pages of music. Furthermore, we assigned the 140 out of 1000 pages of CVC-MUSCIMA so that all of the 50 writers are represented as equally as possible: 2 or 3 pages are annotated from each writer.<sup>27</sup>

There is a total of 91255 symbols marked in the 140 annotated pages of music, of 107 distinct symbol classes. There are 82261 relationships between pairs of symbols. The total number of *notes* encoded in the dataset is 23352. The set

TABLE III: Symbol frequencies in MUSCIMA++

Symbol	Count	Symbol (cont.)	Count
stem	21416	16th_flag	495
notehead-full	21356	16th_rest	436
ledger_line	6847	g-clef	401
beam	6587	grace-notehead-full	348
thin_barline	3332	f-clef	285
measure_separator	2854	other_text	271
slur	2601	hairpin-decr.	268
8th_flag	2198	repeat-dot	263
duration-dot	2074	tuple	244
sharp	2071	hairpin-cresc.	233
notehead-empty	1648	half_rest	216
staccato-dot	1388	accent	201
8th_rest	1134	other-dot	197
flat	1112	time_signature	192
natural	1089	staff_grouping	191
quarter_rest	804	c-clef	190
tie	704	trill	179
key_signature	695	All letters	4072
dynamics_text	681	All numerals	594

of symbol classes consists of both notation primitives, such as noteheads or beams, and higher-level notation objects, such as key signatures or time signatures. The specific choices of symbols and ground truth policies is described in subsec. V-B.

The frequencies of the most significant symbols are described in table III. We can draw two lessons immediately from the table. First, even when lyrics are stripped away [22], texts make up a significant portion of music notation – nearly 5 % of symbols are letters. Some utilization of handwritten OCR, or at least identifying and removing texts, therefore seems reasonably necessary. Second, at least among 18th to 20th century music, some 90 % of notes occur as part of a beamed group, so works that do not tackle beamed groups are in general greatly restricted (possibly with the exception of choral music such as hymnals, where isolated notes are still the standard).

How does MUSCIMA++ compare to existing datasets? Given that individual notes are split into primitives and other ground truth policies, to obtain a fair comparison, we should subtract the stem count, letters and texts, and the measure\_separator symbols. Some sharps and flats are also part of key signatures, and numerals are part of time signatures, which again leads to two symbols where other datasets may only annotate one. These subtractions bring us to a more directly comparable symbol count of about 57000.

A note on naming conventions: CVC-MUSCIMA refers to the set of binary images described in IV-A. MUS-CIMA++ 0.9 refers to the symbol-level ground truth of the selected 140 pages. (Future versions of MUSCIMA++ may contain more types of data, such as MEI-encoded musical information, or other representations of the encoded musical semantics.) The term "MUSCIMA++ images" refers to those 140 undistorted images from CVC-MUSCIMA that have been

<sup>&</sup>lt;sup>23</sup>It should also be noted that HOMUS is not available under an open license, so copyright restrictions apply. Not even every EU country has the appropriate "fair use"-like exception for academic research, even though it is mandated by the EU Directive 2001/29/EC, Article 5(3) (http://eur-lex.europa.eu/legal-content/EN/ALL/?uri=CELEX:32001L0029).

<sup>&</sup>lt;sup>24</sup>https://www.imslp.org

<sup>&</sup>lt;sup>25</sup>http://www.mutopiaproject.org

<sup>&</sup>lt;sup>26</sup>http://humdrum.ccarh.org

<sup>&</sup>lt;sup>27</sup>With the exception of writer 49, who is represented in 4 images due to a mistake in the distribution workflow that was only discovered after the image was already annotated.

annotated so far.

### A. Designated test sets

To give some basic guidelines on comparing trainable systems over the dataset, we designate some images to serve as a test set. One can always use a different train-test split; however, we believe our choice is balanced well. Similar to [16], we provide a *user-independent* test set, and a *user-dependent* one. Each of these contains 20 images, one for each CVC-MUSCIMA page. However, they differ in how each of these 20 is chosen from the 7 available versions, with respect to the individual writers.

The **user-independent** test set evaluates how the system handles data form previously unseen writers. The images are split so that the 2 or 3 MUSCIMA++ images from any particular writer are either all in the training portion, or all in the test portion of the data.

The **user-dependent** test set, to the contrary, contains at most one image from each writer in its set of the 20 CVC-MUSCIMA pages. For each writer in the user-dependent test set, there is also at least one image in the training data. This allows experimenting with at least some amount of user adaptation.

Furthermore, both test sets are chosen so that the annotators are represented as uniformly as possible, so that the evaluation is not biased towards the idiosyncracies of a particular annotator.<sup>28</sup>

# B. MUSCIMA++ ground truth

How does MUSCIMA++ implement the requirements described in II?

Our ground truth is a graph. We define a fine-grained vocabulary of musical symbols as its vertices, and we define relationships between symbols to be expressed as unlabeled directed edges. We then define how ordered pairs participate in relationships (noteheads connect to accidentals, numerals combine to form time signatures, etc.)<sup>29</sup>

Each vertex (symbol) furthermore has a set of attributes. These are a superset of the primitive attributes in [20]. For each symbol, we encode:

- its label (notehead, sharp, g-clef, etc.),
- its bounding box with respect to the page,
- its **mask:** exactly which pixels in the bounding box belong to this symbol?

The mask is especially important for beams, as they are often slanted and so their bounding box overlaps with other symbols (esp. stems and parallel beams). Slurs also often have this problem. Annotating the mask enables us to build an accurate model of actual symbol shapes.

The symbol set includes what [7], [18] and [6] would describe as a mix of low-level symbols as well as high-level symbols, but without explicitly labeling the symbols as

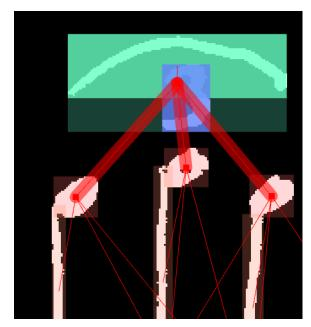


Fig. 5: Two-layer annotation of a triplet. Highlighted symbols are numeral\_3, tuple\_bracket/line, and the three noteheads that form the triplet. The tuple symbol itself, to which the noteheads are connected, is the darker rectangle encompassing its two components; it has relationships leading to both of them (not highlighted).

either. Instead of trying to categorize symbols according to whether they carry semantics or not, we chose to express the high- vs. low-level dichotomy through the rules for forming relationships. This leads to "layered" annotation. For instance, a 3/4 time signature is annotated using three symbols: a numeral\_3, numeral\_4, and a time\_signature symbol that has outgoing relationships to both of the numerals involved. In MUSCIMA++ 0.9 we do *not* annotate invisible symbols (e.g. implicit tuplets). Each symbol has to have at least one foreground pixel.

The policy for making decisions that are arbitrary with respect to the information content, as discussed at the end of subsec. II-B, was set to stay as close as possible to the *written page*, rather than the semantics. If this principle was in conflict with the requirement for both reprintability and replayability introduced in I, a symbol class was added to the vocabulary to capture the requisite meaning. Examples are the key\_signature, time\_signature, tuple, or measure\_separator. These second-layer symbols are often composite, but not necessarily so: for instance, a single sharp can also form a key\_signature, or a measure\_separator is expressed by a single thin\_barline. An example of this structure for is given in figure 5.

While we take care to define relationships so that the result is a Directed Acyclic Graph (DAG), there is no hard limit on the maximum oriented path length. However, in practice, it very rarely goes deeper than 3, as the path in the tuple

<sup>&</sup>lt;sup>28</sup>The choice of test set images is provided as supplementary data, together with the dataset itself.

<sup>&</sup>lt;sup>29</sup>The most complete annotation guidelines detailing what the symbol set is and how to deal with individual notations are available online: http://muscimarker.readthedocs.io/en/develop/instructions.html

example leading from a notehead to the tuple and then to its constitutent numeral\_3 or tuple\_bracket/line, and in most cases, this depth is at most 2.

On the other hand, we do not break down symbols that consist of multiple connected components, unless it is possible that these components can be seen in valid music notation in various configurations. An empty notehead may show up with a stem, without one, with multiple stems when two voices share pitch,<sup>30</sup> or it may share stem with others, so we define these as separate symbols. An f-clef dot cannot exist without the rest of the clef, and vice versa, so we define the f-clef as a single symbol; on the other hand, a single repeat spanning multiple staves may have a variable number of repeat dots, so we define a repeat-dot separately. This is a different policy from Miyao & Haralick [20], who split e.g. the repeat\_measure "percent sign" into three primitives.

We do not define a note symbol. Notes are hard to pin down on the written page: in the traditional understanding of what is a "note" symbol [30] [16] [7], they consist of multiple primitives (notehead and stem and beams or flags), but at the same time, multiple notes can *share* these primitives, including noteheads – the relationship between high- and low-level symbols has in general an m:n cardinality. Another high-level symbol may be a key signature, which can consist of multiple sharps or flats. It is not clear how to annotate notes. If we follow the "semantics" criterion for distinguishing between the low- and high-level symbol description of the written page, should e.g. an accidental be considered a part of the note, because it directly influences its pitch?<sup>31</sup>

The policy for defining how relationships should be formed was to make noteheads independent of each other. That is: as much as possible of the semantics of a note corresponding to a notehead can be inferred based on the explicit relationships that pertain to this particular notehead. However, this ideal is not fully implemented in MUSCIMA++ 0.9, and possibly cannot be reasonably reached, given the rules of music notation. While it is possible to infer duration from the current annotation (with the exception of implicit tuples), not so much pitch. First of all, one would need to add staffline and staff objects and link the noteheads to the staff. This is not explicitly done in MUSCIMA++ 0.9, but given the staff removal ground truth included with the annotated CVC-MUSCIMA images, it should be merely a technical step that does not require much manual annotation. The other missing piece of the pitch puzzle are assignment of notes to measures, and precedence relationships. Precedence relationships need to include (a) notes, to capture effects of accidentals at the measure scope; (b) clefs and key signatures, which can change within one measure,<sup>32</sup> so it is not sufficient to attach them to measures.



Fig. 6: MUSCIMarker 1.1 interface. Tool selection on the left; file controls on the right. Highlighted relationships have been selected. (Last bar of from MUSCIMA++ image  $W-35\_N-08$ .)

Finally, in cases where these policy considerations did not provide clear guidance, we made choices in the ground truth definition based on aesthetics of the annotation interface, so that annotators could work faster and more accurately.

#### C. Available tools

In order to make using the dataset easier, we provide two software tools under an open license.

First, the musicma Python 3 package<sup>33</sup> implements the MUSCIMA++ data model, which can parse the dataset and enables manipulating the data further (such as assembling the related primitives into notes, to provide a comparison to the existing datasets with different symbol sets).

Second, we provide the MUSCIMarker application.<sup>34</sup> This is the annotation interface used for creating the dataset, and it can visualize the data.

#### D. Annotation process

Annotations were done using custom-made MUSCIMarker open-source software, version 1.1.<sup>35</sup> The annotators worked on symbols-only CVC-MUSCIMA images, which allowed for more efficient annotation. The interface used to add symbols consisted of two tools: a background-ignoring lasso selection, and connected component selection.<sup>36</sup> A screenshot of the annotation interface is in fig. 6.

As annotation was under way, due to the prevalence of firsttry inaccuracies, we added editing tools that enabled annotators to "fine-tune" the symbol shape by adding or removing arbitrary foreground regions to the symbol's mask. Adding symbol relationships was done by another lasso selection tool. An important speedup was also achieved by providing a rich

<sup>&</sup>lt;sup>30</sup>As seen in page 20 of CVC-MUSCIMA.

<sup>&</sup>lt;sup>31</sup> We would go as far as to say that it is inadequate to try marking "note" graphical objects in the musical score. A note is a basic unit of *music*, but it is not a unit of music *notation*. Music notation *encodes* notes, it does not *contain* them.

<sup>&</sup>lt;sup>32</sup>Even though this does not occur in CVC-MUSCIMA, it does happen, as illustrated e.g. by Fig. 8 in [6].

<sup>&</sup>lt;sup>33</sup>https://github.com/hajicj/muscima

<sup>&</sup>lt;sup>34</sup>https://github.com/hajicj/MUSCIMarker

<sup>&</sup>lt;sup>35</sup>https://lindat.mff.cuni.cz/repository/xmlui/handle/11234/1-1850, ongoing development at https://github.com/hajicj/MUSCIMarker

<sup>&</sup>lt;sup>36</sup>Basic usage is described in the MUSCIMarker tutorial: http://muscimarker.readthedocs.io/en/develop/tutorial.html

set of keyboard shortcuts. The effect was most acutely felt in the keyboard interface for assigning labels to symbols, as the vocabulary of available labels is rather extensive (158, of which 107 are actually present in the data).

There were seven annotators working on MUSCIMA++. Four of these are professional musicians, three are experienced amateur musicians. The annotators were asked to complete three progressively more complex training examples. There were no IT skills required (we walked them through MUSCIMarker installation and usage, the odd troubleshooting was done through the TeamViewer<sup>37</sup> remote interface). Two of the training examples were single measures, for basic familiarization with the user interface; the third was a full page, to ensure understanding of the majority of notation situations. Based on this "training round", we have also further refined the ground truth definitions.

As noted above, each annotator completed one image of each of the 20 CVC-MUSCIMA pages. The work was dispatched to annotators in four packages of 5 images each, one package at a time. After each package submission by an annotator, we checked for correctness. Automated validation was implemented in MUSCIMarker to check for "impossible" or missing relationships (e.g.: a stem and a beam should not be connected; a grace notehead has to be connected to a "normal" notehead). However, there was still need for manual checks and manually correcting mistakes found in auto-validation, as the validation itself was an advisory voice to highlight questionably annotated symbols, not an authoritative response.

Manually checking each submitted file also allowed for continuous annotator training and filling in "blind spots" in the annotation guidelines (such as specifying how to deal with *volta* signs, or tuples). Some notation events were simply not anticipated (e.g., mistakes that CVC-MUSCIMA writers made in transcription or non-standard symbols). Feedback was provided individually after each package was submitted and checked. This feedback was the main mechanism for continuous training. Requests for clarifications of guidelines for situations that proved problematic were also disseminated to the whole group.

At first, the quality of annotations was inconsistent: some annotators performed well, some poorly. Some required extensive feedback. Thanks to the continuous communication and training, the annotators improved, and the third and fourth packages required relatively minor corrections. Overall, however, only one annotator submitted work at a quality that required practically no further changes during quality control. Differences in annotator speed did not equalize as much as annotation correctness.

Finally, after collecting annotations for all 140 images, we performed a second quality control round, this time with further automated checks. We checked for disconnected symbols, and for symbols with suspiciously sparse masks (a symbol was deemed suspicious if more than 0.07 of the foreground pixels in its bounding box were not marked as part of any symbol at

all). This second round of quality control uncovered yet more inaccuracies, and we also fixed other clearly wrong markings (e.g., if a significant amount of stem-only pixels was marked as part of a beam).

On average throughout the annotations, the fastest annotator managed to mark about 6 symbols per minute, or one per 10 seconds; the next fastest came at 4.6 symbols per minute. Two slowest annotators clocked in around 3.4 symbols per minute. The average speed overall was 4.3 symbols per minute, or one per 14 seconds. The "upper bound" on annotation speed was established by the first author (who is intimately familiar with the most efficient ways of using the MUSCIMarker annotation tool) to be 8.9 objects per minute (one in 6.75 seconds). These numbers are computed over the whole time spent annotating, so they include the periods during which annotators were marking relationships and checking their work: in other words, if you plan to extend the dataset with a comparable annotator workforce, you can expect an average page of about 650 symbols to take about  $2\frac{3}{4}$  hours.

Annotating the dataset using the process detailed above took roughly 400 hours of work; the "quality control" correctness checks took an additional 100 - 150. The second, more complete round of quality control took roughly 60 - 80 hours, or some 0.5 hours per image.<sup>38</sup>

## E. Inter-annotator agreement

In order to assess (a) whether the annotation guidelines are well-defined, and (b) the extent to which we can trust annotators, we conducted a test: all seven annotators were given the same image to annotate, and we measured interannotator agreement. Inter-annotator agreement does explicitly not decouple the factors (a) and (b). However, given that the overall expected level of ambiguity is relatively low, and given the learning curve along which the annotators were moving throughout their work, which would as be hard to decouple from genuine (a)-type disagreement, we opted to not expend resources on annotators re-annotating something which they had already done, and therefore cannot provide exact intra-annotator agreement data.

Another use of inter-annotator agreement is to provide an upper bound on system performance. If a system performs better than average inter-annotator agreement, it may be overfitting the validation set. (On the other hand, it may have merely learned to compensate for annotator mistakes – more analysis is needed before concluding that the system overfits. But it is a useful warning: one should investigate unexpectedly high performance numbers.)

- 1) Computing agreement: In order to evaluate the extent to which two annotators agree on how a given image should be annotated, we perform two steps:
  - Align the annotated object sets against each other,
  - Compute the macro-averaged f-score over the aligned object pairs.

<sup>&</sup>lt;sup>37</sup>https://www.teamviewer.com

<sup>&</sup>lt;sup>38</sup>For the sake of completeness, implementing MUSCIMarker took about 600 hours, including the learning curve for the GUI framework.

TABLE IV: Inter-annotator agreement

Setting	macro-avg. f-score	
noQC-noQC (inter-annot.)	0.89	
noQC-withQC (self)	0.93	
withQC-withQC (inter-annot.)	0.97	

Objects that have no counterpart contribute 0 to both precision and recall.

Alignment was done in a greedy fashion. For symbol sets S,T, we first align each  $t\in T$  to the  $s\in S$  with the highest pairwise f-score F(s,t), then vice versa align each  $s\in S$  to the  $t\in T$  with the highest pairwise f-score. Taking the intersection, we then get symbol pairs s,t such that they are each other's "best friends" in terms of f-score. The symbols that do not have such a clear counterpart are left out of the alignment. Furthermore, symbol pairs that are not labeled with the same symbol class are removed from the alignment as well.

When breaking ties in the pairwise matchings (from both directions), symbol classes c(s), c(t) are used. If  $F(s,t_1) = F(s,t_2)$ , but  $c(s) = c(t_1)$  while  $c(s) \neq c(t_2)$ , then  $(s,t_1)$  is taken as an alignment candidate instead of  $(s,t_2)$ . (If both  $t_1$  and  $t_2$  have the same class as s, then then the tie is broken randomly. In practice, this would be extremely rare and would not influence agreement scores very much.)

2) Agreement results: The resulting f-scores are summarized in table IV. We measured inter-annotator agreement both before and after quality control (noQC-noQC and withQC-withQC), and we also measured the extent to which quality control changed the originally submitted annotations (noQC-withQC). Tentatively, the post-QC measurements reflect the level of genuine disagreement among the annotators about how to lead the boundaries of objects in intersections and the inconsistency of QC, while the pre-QC measurements also measures the extent of actual mistakes that were fixed in QC.

Ideally, the task of annotating music notation symbols is relatively unambiguous. Legitimate sources of disagreement lie in two factors: unclear symbol boundaries in intersections, and illegible handwriting. For relationships, ambiguity is mainly in polyphonic scores, where annotators had to decide how to attach noteheads from multiple voices to crescendo and decrescendo hairpin symbols. However, after quality control, there were 689 – 691 objects in the image and 613 – 637 relationships, depending on which annotator we asked. This highlights the limits of both the annotation guidelines and QC: the ground truth is probably not entirely unambiguous, so various configurations passed QC, and additionally the QC process itself allows for human error. (If we could really automate infallible QC, we would also have solved OMR!)

At the same time, as seen in table IV, the two-round quality control process apparently removed nearly four fifths of all disagreements, bringing the withQC inter-annotator f-score of 0.97 from a noQC f-score of 0.89. On average, quality control introduced *less* change than was originally between individual annotators. This statistic seems to suggest that the withQC results are somewhere in the "center" of the space of submitted

annotations, and therefore the quality control process really leads to more accurate annotation instead of merely distorting the results in its own way.

We can conclude that the annotations, using the quality control process, is quite reliable, even though slight mistakes may remain. Overfitting the test set will likely not be an issue.

#### F. Known limitations

The MUSCIMA++ 1.0 dataset is far from perfect, as is always the case with extensive human-annotated datasets. In the interest of full disclosure and managing expectations, we list the known issues.

Annotators also might have made mistakes that slipped both through automated validation and manual quality control. In automated validation, there is a tradeoff between catching errors and false alarms: events like multiple stems per notehead happen even in the limited set of 20 pages of MUSCIMA++. In the same vein, although we did implement automated checks for highly inaccurate annotations, they only catch some of the problems as well, and our manual quality control procedure also relies on inherently imperfect human judgment. All in all, the data is not perfect. With limited man-hours, there is always a tradeoff between quality and scale.

The CVC-MUSCIMA dataset has had staff lines removed automatically with very high accuracy, based on a precise writing and scanning setup (using a standard notation paper and a specific pen across all 50 writers). However, there are still some errors in staff removal: sometimes, the staff removal algorithm took with it some pixels that were also legitimate part of a symbol. This manifests itself most frequently with stems.

The relationship model is rather basic. Precedence and simultaneity relationships are not annotated, and stafflines and staves are not among the annotated symbols, so notehead-to-staff assignment is not explicit. Similarly, notehead-to-measure assignment is also not explicitly marked. This is a limitation that so far does not enable inferring pitch from the ground truth. However, much of this should be obtainable automatically, from the annotation that is available and the CVC-MUSCIMA staff removal ground truth.

There are also some outstanding technical issues in the details of how the bridge from graphical expression to interpretation ground truth is designed. For example, there is no good way to encode a 12/8 time signature. The "1" and "2" would currently be annotated as separate numerals, and the fact that they belong together to encode the number 12 is not represented explicitly: one would have to infer that from knowledge of time signatures. A potential fix is to introduce a "numeric\_text" symbol as an intermediary between "time\_signature" and "numeral\_X" symbols, similarly to various "(some)\_text" symbols that group "letter\_X" symbols. Another technical problem is that the mask of empty noteheads that lie on a ledger line includes the part of the ledger line that lies within the notehead.

Finally, there is no good policy on symbols broken into two at line breaks. They are currently handled as two separate symbols.

#### VI. CONCLUSION

In MUSCIMA++ v.0.9, we provide an OMR dataset of handwritten music that allows training and benchmarking OMR systems tackling the symbol recognition and notation reconstruction stages of the OMR pipeline. Building on the CVC-MUSCIMA staff removal ground truth, we provide ground truth for symbol localization, classification, and symbol graph recovery, which is the step that resolves ambiguities necessary for inferring pitch and duration. Although the dataset does not explicitly record precedence, simultaneity, and attachment to stafflines and staves, this information can be inferred automatically from the staff removal ground truth from CVC-MUSCIMA and the existing MUSCIMA++ symbol annotations.

#### A. What can we do with MUSCIMA++?

MUSCIMA++ allows evaluating OMR performance on various sub-tasks in isolation.

- **Symbol classification:** use the bounding boxes and symbol masks as inputs, symbol labels as outputs. Use primitive relationships to generate a ground truth of composite symbols, for compatibility with datasets of [16] or [45].
- **Symbol localization:** use the pages (or sub-regions) as inputs; the corresponding list of bounding boxes (and optionally, masks) is the output.w
- Primitives assembly: use the bounding boxes/masks and labels as inputs, adjacency matrix as output. (For MUSCIMA++ version 0.9, be aware of the limitations discussed in V-F.)

At the same time, these inputs and outputs can be chained, to evaluate systems tackling these sub-tasks jointly.

What about inferring pitch and duration?

First of all, we can exploit the 1:1 correspondence between notes and noteheads. Pitch and duration can therefore be thought of as extra attributes of notehead-class symbols. Duration of notes (at least, relative – half, quarter, etc.) can then already be extracted from the annotated relationships of MUSCIMA++ 0.9. Tuplet symbols are also linked explicitly to the notes (noteheads) they affect. To reconstruct pitch, though, one needs to go beyond what MUSCIMA++ 0.9 makes explicitly available. The missing elements of ground truth are relationships that attach key signatures and noteheads to stafflines, and secondarily to measures (the scope of "inline" accidentals is until the next bar). However, these relationships should be relatively straightforward to add automatically, using the CVC-MUSICMA staffline ground truth.

## B. Future work

MUSCIMA++ in its curent version 0.9 does not entirely live up to the requirements discussed in II and III – several areas need improvement.

First of all, the relationship model is so far rather basic. While it should be possible to automatically infer precedence and simultaneity, stafflines, staves, and the relationships of noteheads to the staff symbols, it is not entirely clear how accurately it can be done. This is the major obstacle to automatically inferring pitch from the currently available data.

Second, the source of the data is relatively limited, to the collection effort of CVC-MUSCIMA. While the variety of handwriting collected by Fornés et al. [22] is impressive, it is all *contemporary* – whereas the application domain of handwritten OMR is also in early music, where different handwriting styles have been used. The dataset should be enriched by early music sources.

Third, the current *ad hoc* data format is not a good long-term solution. While it encodes the ground truth information well, and we do provide tools for parsing, visualization and implement a data model, it would be beneficial to re-encode the data using MEI. This does *not* mean only using the graphics-independent MEI XML format for recording the musical content – MEI also has the capacity to encode the graphical elements, their locations, the input pages, etc. For relationships, MEI allows user-defined elements. Re-encoding the dataset in MEI would also lift the burden of maintaining an independent data model implementation.

Finally, now that MUSCIMA++ is available, there is sufficient data to train models for automating annotation. This could significantly speed up future work and enable us to cover a greater variety of scores, including those from the existing dataset of Rebelo et al. [30]. The resources freed up through automation could also be used to annotate staff removal ground truth in other scores, which by itself takes anecdotally about as much time as annotating all the remaining symbols.

# C. Final remarks

In spite of its imperfections, the MUSCIMA++ dataset still offers the most complete and extensive publicly available ground truth annotation for OMR to date. Together with the provided software, it should enable the OMR field to establish a robust basis for comparing systems and measuring progress. Organizing a competition, as called for in [6], would be a logical next step towards this end. Although specific evaluation procedures will need to be developed for this data, we believe the fine-grained annotation will enable evaluating at least the stage 2 and stage 3 tasks in isolation and jointly, with a methodology analogous to those suggested in [6], [7], or [18]. Finally, it can also serve as the training data for extending the machine learning paradigm of OMR described by Calvo-Zaragoza et al. [56] to symbol recognition and notation assembly tasks.

Our hope is that the MUSCIMA++ dataset will be useful to the broad OMR community.

#### ACKNOWLEDGMENT

First of all, we thank our annotators, who did much of the tedious work. The authors would also like to express their grat-

itude to Alicia Fornés of CVC UAB<sup>39</sup> who generously decided to share the CVC-MUSICMA dataset under the CC-BY-NC-SA 4.0 license, thus enabling us to share the MUSCIMA++ dataset in the same open manner as well.

This work is supported by the Czech Science Foundation, grant number P103/12/G084.

#### REFERENCES

- [1] D. Bainbridge and T. Bell, "The challenge of optical music recognition," *Computers and the Humanities*, vol. 35, pp. 95–121, 2001.
- [2] Ana Rebelo, Ichiro Fujinaga, Filipe Paszkiewicz, Andre R. S. Marcal, Carlos Guedes, and Jaime S. Cardoso, "Optical Music Recognition: State-of-the-Art and Open Issues," *Int J Multimed Info Retr*, vol. 1, no. 3, pp. 173–190, Mar 2012. [Online]. Available: http://dx.doi.org/10.1007/s13735-012-0004-6
- [3] Jiří Novotný and Jaroslav Pokorný, "Introduction to Optical Music Recognition: Overview and Practical Challenges," DATESO 2015 Proceedings of the 15th annual international workshop, 2015.
- [4] D. Byrd, "Music Notation by Computer," Ph.D. dissertation, 1984.
- [5] D. Bainbridge and T. Bell, "Dealing with superimposed objects in optical music recognition," *Proceedings of 6th International Conference on Image Processing and its Applications*, no. 443, pp. 756–760, 1997. [Online]. Available: http://link.aip.org/link/IEECPS/v1997/iCP443/p756/s1{&}Agg=doi
- [6] Donald Byrd and Jakob Grue Simonsen, "Towards a Standard Testbed for Optical Music Recognition: Definitions, Metrics, and Page Images," *Journal of New Music Research*, vol. 44, no. 3, pp. 169–195, 2015. [Online]. Available: http://dx.doi.org/10.1080/09298215.2015.1045424
- [7] Michael Droettboom and Ichiro Fujinaga, "Symbol-level groundtruthing environment for OMR," Proceedings of the 5th International Conference on Music Information Retrieval (ISMIR 2004), pp. 497–500, 2004.
- [8] Victor Padilla, Alan Marsden, Alex McLean, and Kia Ng, "Improving OMR for Digital Music Libraries with Multiple Recognisers and Multiple Sources," *Proceedings of the 1st International Workshop on Digital Libraries for Musicology - DLfM '14*, pp. 1–8, 2014. [Online]. Available: http://dx.doi.org/10.1145/2660168.2660175
- [9] S. Chanda, D. Das, U. Pal, and F. Kimura, "Offline Hand-Written Musical Symbol Recognition," 2014 14th International Conference on Frontiers in Handwriting Recognition, pp. 405–410, sep 2014. [Online]. Available: http://ieeexplore.ieee.org/lpdocs/epic03/wrapper.htm?arnumber=6981053
- [10] Baoguang Shi, Xiang Bai, and Cong Yao, "An End-to-End Trainable Neural Network for Image-based Sequence Recognition and Its Application to Scene Text Recognition," CoRR, vol. abs/1507.05717, 2015. [Online]. Available: http://arxiv.org/abs/1507.05717
- [11] J. Hajič jr., J. Novotný, P. Pecina, and J. Pokorný, "Further Steps towards a Standard Testbed for Optical Music Recognition," in Proceedings of the 17th International Society for Music Information Retrieval Conference, M. Mandel, J. Devaney, D. Turnbull, and G. Tzanetakis, Eds., New York University. New York, USA: New York University, 2016, pp. 157–163. [Online]. Available: https://18798-presscdn-pagely.netdna-ssl.com/ismir2016/wp-content/uploads/sites/2294/2016/07/289\_Paper.pdf
- [12] Arnau Baro, Pau Riba, and Alicia Fornés, "Towards the Recognition of Compound Music Notes in Handwritten Music Scores," in 15th International Conference on Frontiers in Handwriting Recognition, ICFHR 2016, Shenzhen, China, October 23-26, 2016. IEEE Computer Society, 2016, pp. 465–470. [Online]. Available: http: //dx.doi.org/10.1109/ICFHR.2016.0092
- [13] M. V. Stuckelberg and D. Doermann, "On musical score recognition using probabilistic reasoning," Proceedings of the Fifth International Conference on Document Analysis and Recognition. ICDAR '99 (Cat. No.PR00318), no. Did, pp. 115–118, 1999. [Online]. Available: http://ieeexplore.ieee.org/xpls/abs{\_}all.jsp?arnumber=791738
- [14] A. Rebelo, J. Tkaczuk, R. Sousa, and J. S. Cardoso, "Metric learning for music symbol recognition," *Proceedings - 10th International Conference* on Machine Learning and Applications, ICMLA 2011, vol. 2, pp. 106– 111, 2011.
  - 39 http://www.cvc.uab.es/people/afornes/

- [15] A. Rebelo, F. Paszkiewicz, C. Guedes, A. R. S. Marcal, and J. S. Cardoso, "A Method for Music Symbols Extraction based on Musical Rules," *Proceedings of BRIDGES*, no. 1, pp. 81–88, 2011. [Online]. Available: http://www.inescporto.pt/{~}jsc/publications/ conferences/2011ARebeloBRIDGES.pdf
- [16] Jorge Calvo-Zaragoza and Jose Oncina, "Recognition of Pen-Based Music Notation: The HOMUS Dataset," 22nd International Conference on Pattern Recognition, Aug 2014. [Online]. Available: http://dx.doi.org/10.1109/ICPR.2014.524
- [17] Cuihong Wen, Ana Rebelo, Jing Zhang, and Jaime Cardoso, "A new optical music recognition system based on combined neural network," *Pattern Recognition Letters*, vol. 58, pp. 1 – 7, 2015. [Online]. Available: http://www.sciencedirect.com/science/article/pii/S0167865515000392
- [18] Pierfrancesco Bellini, Ivan Bruno, and Paolo Nesi, "Assessing Optical Music Recognition Tools," *Computer Music Journal*, vol. 31, no. 1, pp. 68–93, Mar 2007. [Online]. Available: http://dx.doi.org/10.1162/comj. 2007.31.1.68
- [19] M. Szwoch, "Using MusicXML to Evaluate Accuracy of OMR Systems," Proceedings of the 5th International Conference on Diagrammatic Representation and Inference, pp. 419–422, 2008. [Online]. Available: http://dx.doi.org/10.1007/978-3-540-87730-1\_53
- [20] H. Miyao and R. M. Haralick, "Format of Ground Truth Data Used in the Evaluation of the Results of an Optical Music Recognition System," 2000, p. 497506.
- [21] Andrew Hankinson, "Optical music recognition infrastructure for large-scale music document analysis," Ph.D. dissertation, 2015. [Online]. Available: http://digitool.library.mcgill.ca/webclient/DeliveryManager? pid=130291&custom\_att\_2=direct
- [22] A. Fornés, A. Dutta, A. Gordo, and J. Llads, "CVC-MUSCIMA: a ground truth of handwritten music score images for writer identification and staff removal," *International Journal on Document Analysis and Recognition (IJDAR)*, vol. 15, no. 3, pp. 243–251, 2012. [Online]. Available: http://dx.doi.org/10.1007/s10032-011-0168-2
- [23] John Ashley, Burgoyne Laurent, Pugin Greg, and Eustace Ichiro Fujinaga, "A Comparative Survey of Image Binarisation Algorithms for Optical Recognition on Degraded Musical Sources," ACM SIGSOFT Software Engineering Notes, vol. 24, no. 1985, pp. 1994–1997, 2008.
- [24] JaeMyeong Yoo, Nguyen Dinh Toan, DeokJai Choi, HyukRo Park, and Gueesang Lee, "Advanced Binarization Method for Music Score Recognition Using Local Thresholds," 2008 IEEE 8th International Conference on Computer and Information Technology Workshops, pp. 417–420, 2008. [Online]. Available: http://ieeexplore.ieee.org/lpdocs/epic03/wrapper.htm?arnumber=4568540
- [25] T. Pinto, A. Rebelo, G. Giraldi, and J. S. Cardoso, "Content Aware Music Score Binarization," Tech. Rep., 2010.
- [26] —, "Music Score Binarization Based on Domain Knowledge," in Iberian Conference on Pattern Recognition and Image Analysis, vol. 6669. Berlin Heidelberg: Springer Verlag, 2011, pp. 700–708.
- [27] A. Rebelo and J. S. Cardoso, "Staff line detection and removal in the grayscale domain," *Proceedings of the International Conference on Document Analysis and Recognition, ICDAR*, pp. 57–61, 2013.
- [28] J. Calvo Zaragoza, G. Vigliensoni, and I. Fujinaga, "Document Analysis for Music Scores via Machine Learning," in *Proceedings of the 3rd International Workshop on Digital Libraries for Musicology*, ser. DLfM 2016. New York, NY, USA: ACM, 2016, pp. 37–40. [Online]. Available: http://doi.acm.org/10.1145/2970044.2970047
- [29] I. Fujinaga, "Adaptive Optical Music Recognition," Ph.D. dissertation, 1996.
- [30] Ana Rebelo, "Robust Optical Recognition of Handwritten Musical Scores based on Domain Knowledge," Ph.D. dissertation, 2012. [Online]. Available: http://www.inescporto.pt/%7Earebelo/arebelo/Thesis.pdf
- [31] Denis Pruslin, "Automatic recognition of sheet music," Ph.D. dissertation, Cambridge, Massachusetts, USA, 1966.
- [32] D. S. Prerau, "Computer pattern recognition of printed music," AFIP Conference proceedings, Vol.39 1971 fall joint computer conference, pp. 153–162, 1971.
- [33] I. Fujinaga, "Optical Music Recognition using Projections," Master's thesis, 1988.
- [34] A. Fornes, A. Dutta, A. Gordo, and J. Llados, "The ICDAR 2011 music scores competition: Staff removal and writer identification," in *Document Analysis and Recognition (ICDAR)*, 2011 International Conference on. IEEE, 2011, pp. 1511–1515.
- [35] S. Sheridan and S. E. George, "Defacing Music Scores for Improved Recognition," Proceedings of the Second Australian Undergraduate

- Students Computing Conference, no. i, pp. 1–7, 2004. [Online]. Available: http://citeseerx.ist.psu.edu/viewdoc/summary?doi=10.1.1. 72.2460;\$\delimiter"026E30F\$nhttp://www.cs.berkeley.edu/{~}benr/publications/auscc04/papers/sheridan-auscc04.pdf
- [36] Laurent Pugin, "Optical Music Recognition of Early Typographic Prints using Hidden Markov Models," in ISMIR 2006, 7th International Conference on Music Information Retrieval, Victoria, Canada, 8-12 October 2006, Proceedings, 2006, pp. 53–56. [Online]. Available: http://ismir2006.ismir.net/PAPERS/ISMIR06152\_Paper.pdf
- [37] Cuihong Wen, Jing Zhang, Ana Rebelo, and Fanyong Cheng, "A Directed Acyclic Graph-Large Margin Distribution Machine Model for Music Symbol Classification," PLOS ONE, vol. 11, no. 3, p. e0149688, mar 2016. [Online]. Available: http://dx.doi.org/10.1371/journal.pone. 0149688
- [38] P. Bellini, I. Bruno, and P. Nesi, "Optical music sheet segmentation," in *Proceedings First International Conference on WEB Delivering of Music. WEDELMUSIC 2001*. Institute of Electrical & Electronics Engineers (IEEE), 2001, pp. 183–190. [Online]. Available: papers2: //publication/uuid/FEF468FA-2244-48DF-94C6-64246D675F15
- [39] K. Ng, D. Cooper, E. Stefani, R. Boyle, and N. Bailey, "Embracing the Composer: Optical Recognition of Handwritten Manuscripts," 1999.
- [40] N. Luth, "Automatic Identification of Music Notations," in Proceedings of the Second International Conference on WEB Delivering of Music (WDELMUSIC'02), 2002.
- [41] B. Coüasnon and J. Camillerapp, "Using Grammars To Segment and Recognize Music Scores," *Pattern Recognition*, pp. 15–27, October 1994.
- [42] D. Bainbridge and T. Bell, "An extensible Optical Music Recognition system," in *Proceedings of the nineteenth Australasian computer* science conference, 1997, p. 308317. [Online]. Available: http://www.cs.waikato.ac.nz/~davidb/publications/acsc96/
- [43] —, "A music notation construction engine for optical music recognition," Software - Practice and Experience, vol. 33, no. 2, pp. 173–200, 2003
- [44] A. Fornés, "Analysis of Old Handwritten Musical Scores," Ph.D. dissertation, 2005.
- [45] A. Rebelo, G. Capela, and J. S. Cardoso, "Optical recognition of music symbols," *International Journal on Document Analysis and Recognition*, vol. 13, pp. 19–31, 2010.
- [46] V. K. Pham and G. Lee, "Music Score Recognition Based on a Collaborative Model," *International Journal of Multimedia and Ubiquitous Engineering*, vol. 10, no. 8, pp. 379–390, 2015.
- [47] K. T. Reed and J. R. Parker, "Automatic computer recognition of printed music," *Proceedings - International Conference on Pattern Recognition*, vol. 3, pp. 803–807, 1996.
- [48] Liang Chen, Rong Jin, and Christopher Raphael, "Renotation from Optical Music Recognition," in *Mathematics and Computation in Music*. Springer Science + Business Media, 2015, pp. 16–26. [Online]. Available: http://dx.doi.org/10.1007/978-3-319-20603-5\_2
- [49] M. Szwoch, "Guido: A musical score recognition system," Proceedings of the International Conference on Document Analysis and Recognition, ICDAR, vol. 2, no. 3, pp. 809–813, 2007.
- [50] Ana Rebelo, Andre Marcal, and Jaime S. Cardoso, "Global constraints for syntactic consistency in OMR: an ongoing approach," in Proceedings of the International Conference on Image Analysis and Recognition (ICIAR), 2013. [Online]. Available: http://www.inescporto. pt/~jsc/publications/conferences/2013ARebeloICIAR.pdf
- [51] Rong Jin and Christopher Raphael, "Interpreting Rhythm in Optical Music Recognition," in Proceedings of the 13th International Society for Music Information Retrieval Conference, ISMIR 2012, Mosteiro S.Bento Da Vitória, Porto, Portugal, October 8-12, 2012, F. Gouyon, P. Herrera, L. G. Martins, and M. Müller, Eds. FEUP Edições, 2012, pp. 151–156. [Online]. Available: http: //ismir2012.ismir.net/event/papers/151-ismir-2012.pdf
- [52] Pau Riba, Alicia Fornés, and Josep Lladós, "Towards the Alignment of Handwritten Music Scores," in *Graphic Recognition. Current Trends* and Challenges - 11th International Workshop, GREC 2015, Nancy, France, August 22-23, 2015, Revised Selected Papers, ser. Lecture Notes in Computer Science, B. Lamiroy and R. D. Lins, Eds., vol. 9657. Springer, 2015, pp. 103–116. [Online]. Available: http://link.springer.com/chapter/10.1007/978-3-319-52159-6 8/fulltext.html
- [53] Christoph Dalitz, Michael Droettboom, Bastian Pranzas, and Ichiro Fujinaga, "A Comparative Study of Staff Removal Algorithms," IEEE Transactions on Pattern Analysis and Machine Intelligence,

- vol. 30, no. 5, pp. 753–766, May 2008. [Online]. Available: http://dx.doi.org/10.1109/TPAMI.2007.70749
- [54] Jorge Calvo-Zaragoza, David Rizo, and José Manuel Iñesta Quereda, "Two (Note) Heads Are Better Than One: Pen-Based Multimodal Interaction with Music Scores," in Proceedings of the 17th International Society for Music Information Retrieval Conference, ISMIR 2016, New York City, United States, August 7-11, 2016, M. I. Mandel, J. Devaney, D. Turnbull, and G. Tzanetakis, Eds., 2016, pp. 509–514. [Online]. Available: https://wp.nyu.edu/ismir2016/wp-content/uploads/sites/2294/ 2016/07/006\_Paper.pdf
- [55] Rui Miguel Filipe da Silva, "Mobile framework for recognition of musical characters," Master's thesis, 2013. [Online]. Available: https://repositorio-aberto.up.pt/bitstream/10216/68500/2/26777.pdf
- [56] J. Calvo Zaragoza, G. Vigliensoni, and I. Fujinaga, "A machine learning framework for the categorization of elements in images of musical documents," in *Third International Conference on Technologies* for Music Notation and Representation. A Coruña: University of A Coruña, 2017. [Online]. Available: http://grfia.dlsi.ua.es/repositori/grfia/ pubs/360/tenor-unified-categorization.pdf