Observability of surface currents in p-wave superconductors

S. V. Bakurskiy,^{1,2} N. V. Klenov,^{2,3,4} I. I. Soloviev,^{1,2} M. Yu. Kupriyanov,^{1,2} and A. A. Golubov^{2,5}

¹Skobeltsyn Institute of Nuclear Physics, Lomonosov Moscow State University, Moscow 119991, Russian Federation

²Moscow Institute of Physics and Technology, Dolgoprudny, Moscow Region, 141700, Russian Federation

³Faculty of Physics, Lomonosov Moscow State University, Moscow 119992, Russian Federation

⁴All-Russian Research Institute of Automatics n.a. N.L. Dukhov (VNIIA), 127055, Moscow, Russia

⁵Faculty of Science and Technology and MESA+ Institute for Nanotechnology,

University of Twente, 7500 AE Enschede, The Netherlands

(Dated: October 4, 2018)

A general approach is formulated to describe spontaneous surface current distribution in a chiral pwave superconductor. We use the quasiclassical Eilenberger formalism in the Ricatti parametrization to describe various types of the superconductor surface, including arbitrary roughness and metallic behaviour of the surface layer. We calculate angle resolved distributions of the spontaneous surface currents and formulate the conditions of their observability. We argue that local measurements of these currents by muSR technique may provide an information on the underlying pairing symmetry in the bulk superconductor.

PACS numbers: 74.45.+c, 74.50.+r, 74.78.Fk, 85.25.Cp

I. INTRODUCTION

There is currently growing interest in theoretical and experimental studies of topologial superconductors [1]-[4]. One of the well-known examples is Sr_2RuO_4 , which is thought to be a chiral triplet p-wave superconductor [5]-[14]. There are several features of triplet p-wave superconductivity, among them the key signature is appearence of the odd-frequency states in the vicinity of surface, leading to formation undergap bound states [15]-[20]. The chiral superconductivity is highlighted by existence of the spontaneous surface currents being one of most interesting among the predicted features. Unfortunately, these currents have never been experimentally detected yet [21], [22].

One of possible reasons for the absence of the surface currents could be the presence of non-superconducting layers on the surface of the samples, which may be formed due to sample degradation. Such layers can be characterized by various degrees of diffusivity and by range of thickness, d, measured in superconducting decay length units, ξ_0 . It was demonstrated recently within the quasiclassical Eilenberger formalism [23] that the edge currents in a chiral p -wave superconductor are robust with respect to surface roughness [24] in the regime of small thickness d. On the other hand, calculations done for the case of specular surface within the tight-binding model [25]-[28] have shown that the spontaneous currents could be suppressed if d is of the same order or greater than the decay length ξ_0 .

In order to establish general conditions for the existence of surface currents in chiral p-wave superconductors, in this work we formulate the general approach in the framework of the Eilenberger formalism [23] for various experimental realizations of surface layers in these materials. We investigate thin $(d \ll \xi_0)$ and thick $(d \gg \xi_0)$ clean and diffusive films in proximity with bulk p-wave chiral superconductor. We show that, in accordance with the results of [24], spontaneous currents are not sensitive to surface roughness in the limit of thin surface layer, while in the opposite case $(d \gg \xi_0)$ these currents are strongly suppressed. We also discuss the peculiarities of current distributions inside the sample for different types of surface layers and the possibility of their experimental observation.

II. MODEL

The description of the surface properties of chiral pwave superconductor has been done within the framework of the quasiclassical Eilenberger equations [23]. To solve the problem, we will assume that the conditions of the clean limit (scattering time $\tau \to \infty$) are valid in the bulk superconductor region $-\infty < x \leq 0$ and the equations have the form

$$2\omega f(x,\theta) + v\cos(\theta)\frac{d}{dx}f(x,\theta) = 2\Delta g(x,\theta), \quad (1)$$

$$2\omega f^+(x,\theta) - v\cos(\theta)\frac{d}{dx}f^+(x,\theta) = 2\Delta^*g(x,\theta), \quad (2)$$

$$2v\cos(\theta)\frac{d}{dx}g_{\omega}(x,\theta) = 2\left(\Delta^* f_{\omega} - \Delta f_{\omega}^+\right).$$
(3)

Here $g(x, \theta)$, $f(x, \theta)$ and $f^+(x, \theta)$ are normal and anomalous Eilenberger functions, θ is angle between the vector normal to the interface and the direction of the electron Fermi velocity v; $\omega = \pi T(2n + 1)$ are Matsubara frequencies and T is temperature, x is coordinate along the axis normal to the boundary. Pair potential $\Delta(x, \theta)$ in a chiral p-wave superconductor is separated into two terms $\Delta = \Delta_x \cos(\theta) + i \Delta_y \sin(\theta)$.

Equations (1)-(3) should be supplemented with the self-consistency equation, which can be written in the

form [29]

$$\Delta_x \ln \frac{T}{T_c} + 2\pi T \sum_{\omega} \frac{\Delta_x}{\omega} - \langle 2\cos(\theta')Ref(x,\theta')\rangle = 0(4)$$

$$\Delta_y \ln \frac{T}{T_c} + 2\pi T \sum_{\omega} \frac{\Delta_y}{\omega} - \langle 2\sin(\theta')Imf(x,\theta') \rangle = 0(5)$$

Here $\langle ... \rangle = (1/2\pi) \int_0^{2\pi} (...) d\theta$ and T_c is the critical temperature.

Previously, the properties of the superconductor surface have been described [30]-[32] in the frame of Ovchinnikov model [33]. Within this model it is assumed that the surface is covered by a thin diffusive normal metal layer. In the present study we go beyond this approximation and consider the situation when a clean p-wave superconductor is covered by a normal metal of finite thickness with respect to the coherence length $\xi_0 = v/2\pi T_c$ and electron mean free path l_e and having mirror-reflecting surface. Inside this layer, located in the area $0 \le x \le d$, Eilenberger equations [23] transform to

$$v\cos(\theta)\frac{d}{dx}f(x,\theta) = \frac{1}{\tau}\left(g\left\langle f\right\rangle - f\left\langle g\right\rangle\right) - 2\omega f(x,\theta),\quad(6)$$

$$v\cos(\theta)\frac{d}{dx}f^{+}(x,\theta) = \frac{1}{\tau}\left(g\left\langle f^{+}\right\rangle - f^{+}\left\langle g\right\rangle\right) + 2\omega f^{+}(x,\theta),$$
(7)

$$2v\cos(\theta)\frac{d}{dx}g(x,\theta) = \frac{1}{\tau}\left(f\left\langle f^{+}\right\rangle - f^{+}\left\langle f\right\rangle\right).$$
 (8)

Following the procedure developed in [30]-[32] we will consider (6)-(8) as the system of linear equations in which $\langle f \rangle$, $\langle f^+ \rangle$ and $\langle g \rangle$ should be determined self-consistently in the process of finding a solution to the equations (1)-(8). To simplify the problem further we introduce pairing functions of the incident $f_+(\theta) = f(\theta)$ and reflected $f_-(\theta) = f(\pi + \theta)$ particles, which are defined in the segment of angles $-\pi/2 \leq \theta \leq \pi/2$. The functions f^+_{\pm} and g_{\pm} are defined below in a similar manner.

For the development of numerical algorithms for solution of the Eilenberger equations it is convenient to rewrite them using the Ricatti parametrization [34, 35].

$$f_{\pm} = \frac{2a_{\pm}}{1 + a_{\pm}b_{\pm}}, \ f_{\pm}^{+} = \frac{2b_{\pm}}{1 + a_{\pm}b_{\pm}}, \ g_{\pm} = \frac{1 - a_{\pm}b_{\pm}}{1 + a_{\pm}b_{\pm}}.$$
 (9)

For the Ricatti functions a_{\pm} and b_{\pm} from (1)-(8) we have

$$v\cos(\theta)\frac{d}{dx}a_{\pm} = \Delta - \Delta^* a_{\pm}^2 \mp 2\omega a_{\pm}, \qquad (10)$$

$$v\cos(\theta)\frac{d}{dx}b_{\pm} = -\Delta^* + \Delta b_{\pm}^2 \pm 2\omega b_{\pm}, \qquad (11)$$

in the clean superconducting region and

$$\frac{da_{\pm}}{dx} = \mp \frac{\langle f \rangle - a_{\pm}^2 \langle f^+ \rangle - 2a_{\pm} \langle g \rangle}{2\tau v \cos(\theta)} \mp \frac{2\omega a_{\pm}}{v \cos(\theta)},$$
(12)

$$\frac{db_{\pm}}{dx} = \mp \frac{\langle f^+ \rangle - b_{\pm}^2 \langle f \rangle - 2b_{\pm} \langle g \rangle}{2\tau v \cos(\theta)} \pm \frac{2\omega b_{\pm}}{v \cos(\theta)}, \quad (13)$$

in the diffusive layer. The subscript + in (9)-(13) indicates that functions are calculated along trajectories in the direction towards the SN boundary, while the subscript – denotes the functions calculated on trajectories in the direction away from the SN interface towards the bulk superconductor. Far from the SN interface (at $x \to -\infty$) the values of a_{\pm} and b_{\pm} equal to their magnitudes in a homogeneous superconductor

$$a_{\pm} = \pm \frac{\Delta}{\omega + \sqrt{\omega^2 + |\Delta|^2}},\tag{14}$$

$$b_{\pm} = \pm \frac{\Delta^*}{\omega + \sqrt{\omega^2 + |\Delta|^2}},\tag{15}$$

where Δ is the bulk value of the pair potential.

Finally, the problem must be supplemented by the boundary conditions [36] at the free surface of the diffusion layer (x = d)

$$b_+(d, -\theta) = b_-(d, \theta), \tag{16}$$

$$a_{-}(d, -\theta) = a_{+}(d, \theta), \qquad (17)$$

and by the requirement of continuity of the a_{\pm} and b_{\pm} functions on the SN interface.

The boundary problem (10)-(17) has been solved numerically. To solve it, we start with some trial functions for order parameter, $\left< f \right>$, $\left< f^+ \right>$, $\left< g \right>$ and intergrade numerically equations (10) - (13) for $a_+(x,\theta)$ and $b_-(x,-\theta)$ moving along the trajectory from the bulk values of these functions (14) at infinity $(x = -\infty)$ towards the free N layer surface (x = d) making use of the requirement of continuity of the a_{+} and b_{-} functions on the SN interface (x=0). Thus obtained solutions $a_{+}(0,\theta)$ and $b_{-}(0,-\theta)$ and boundary conditions (16), (17) determine the magnitudes of $a_{-}(0,\theta)$ and $b_{+}(0,\theta)$. Starting from these solutions, the functions $a_{-}(x,\theta)$ and $b_{+}(x,\theta)$ are obtained by integration along the trajectories going across the diffusive N layer into the bulk superconductor. The averaged functions $\langle f \rangle$, $\langle f^+ \rangle$, $\langle g \rangle$ and the spatial dependence of the order parameter $\Delta(x)$ are determined in an iterative self-consistent way using the definitions (9) and selfconsistency equations ((4)-(5)).

The calculated Ricatti functions $a_{\pm}(x,\theta)$ and $b_{\pm}(x,\theta)$ permit one to restore the angular distribution of the Eilenberger functions in any cross-sectional plane inside SN bilayer and calculate the spatial distribution of the density of spontaneous edge current j(x)

$$j(x) = 2ev N_0 T \sum_{\omega>0} j_{\omega}(x), \ j_{\omega}(x) = \int_0^{2\pi} j_{\omega}(x,\theta) \sin \theta d\theta,$$
(18)

where N_0 is the density of states and angular resolved supercurrent density $j_{\omega}(x,\theta) = Im(g_{\omega}(x,\theta)) =$ $Im(\sqrt{1-f_{\omega}(\theta)f_{\omega}(\pi-\theta)})$. When writing the last equality we used the normalization condition for triplet functions

$$g_{\omega}^{2}(\theta) - f_{\omega}(\theta)f_{\omega}^{+}(\theta) = 1, \qquad (19)$$

and the symmetry relation

$$f_{\omega}(\theta) = -f_{\omega}^{+}(\pi - \theta).$$
⁽²⁰⁾

For simplicity we will suppose further that the amplitudes $f_{\omega}(x,\theta)$ are small, and making use of (19), (20) we rewrite (18) in the form

$$j_{\omega}(x) = \int_{-\pi/2}^{\pi/2} (Re(f_{\omega}(x,\theta))Im(f_{\omega}(x,\pi-\theta)) + Re(f_{\omega}(x,\pi-\theta))Im(f_{\omega}(x,\theta)))\sin\theta d\theta,$$
(21)

It is seen from Eq.(21) that the appearance of the spontaneous surface current is a result of superposition of anomalous Eilenberger functions of incident $f_{\omega}(x,\theta)$ and reflected $f_{\omega}(x, \pi - \theta)$ from the free interface trajectories. In the geometry considered in this work, when the p_x principal axis is parallel to the interface normal, there is general relation $f_{\omega}(\theta) = f_{\omega}^*(-\theta)$ providing the odd symmetry of imaginary part of pair amplitude. Far from the SN interface inside the bulk p-wave superconductor there is the odd symmetry of real part of pairing function $Re(f_{\omega}(\theta)) = -Re(f_{\omega}(\pi - \theta))$ and the terms under integration in (21) have the same magnitude, but different sign and cancel each other during integration resulting in the absence of a supercurrent. However, in the vicinity of the surface of p-wave superconductor or SN interface the symmetry of $Re(f_{\omega}(\theta))$ on ingoing and outgoing trajectories is broken resulting in generation of a spontaneous supercurrent.

III. SPONTANEOUS CURRENT

In this Section we present the results of calculations of spatial distributions of the pair potential $\Delta(x)$,, the spontaneous supercurrent j(x), as well as the angular resolved pair amplitude $f_1(x,\theta)$ and the density of the first spectral component $j_1(x)$ in (18) together with its angular resolved distribution $j_1(x,\theta)$ at $\omega = \pi T$ for four different situations. They are specular p-wave surface $(d \ll \ell_e, d \ll \xi_0)$; rough surface $(d \gg \ell_e, d \ll \xi_0)$; clean metallic surface $(d \ge \xi_0, \ell_e \gg \xi_0)$ and diffusive metallic surface $(d \ge \xi_0, \ell_e \ll \xi_0)$.

All calculations have been performed at temperature $T = 0.5T_C$ and the results are shown in Fig.1-Fig.4. Numerical analysis shows that at $T = 0.5T_C$ the calculated value of $j_1(x)$ provides the contribution to the full current with accuracy of the order of 10 percent, therefore all the features discussed below reflect the behavior of total spontaneous current.

The figures consist of several panels. Panel (a) shows the coordinate dependencies of the pair potential for a chiral $p_x + ip_y$ superconductor. Panels (b) and (c) demonstrate the density of the first spectral component $j_1(x)$ in (18) and its angular resolved distribution $j_1(x,\theta)$, respectively. Panels (d) show real (solid lines) and imaginary (dashed lines) parts of $f_1(x,\theta)$ calculated at different distances x/ξ_0 from the SN interface. Color in panels d) specifies the information on the sign of $f_1(x,\theta)$ functions: the red color corresponds to the positive values of $f_1(x,\theta)$, while the blue one represents their negative magnitudes.

Specular p-wave surface $(d \ll \ell_e, d \ll \xi_0)$.

Figure 1 summarize the results obtained for specular p-wave surface under absence of any clean or diffusive N layer on the surface.

In full agreement with the previously obtained results [36] in this case bulk pair potential (see Fig1a) has BCS amplitude (at our temperature $\Delta_x = \Delta_y \approx 1.67T_C$) due to spherical symmetry. The Δ_y component increases as we approach the surface and grows up to bulk value for p_y symmetry since after reflection electrons propagate into the band with the same sign of pair potential. The corresponding part of angular resolved distribution of pair amplitude $f_1(x, \theta)$ (see dashed lines in Fig. 1d) demonstrate a similar behavior. The magnitudes of this imaginary parts of $f_1(x, \theta)$ only slightly increase with x decrease in the full accordance with Δ_y growth.

Contrary to that, in the vicinity of interface Δ_x is suppressed up to zero due to reflection of electrons from the band having positive sign of pair potential into the band with negative one. The transformations of real part of angular resolved distribution of pair amplitude $f_1(x,\theta)$ (see solid lines in Fig. 1d) is more complex. Starting from the bulk (red curve in Fig. 1d(0)) we first exhibit the suppression of this component with x decrease, as shown in Fig. 1d(1) - Fig. 1d(3). This is a direct consequence of the suppression of the Δ_x component of the order parameter. At the surface the boundary conditions (16), (17) dictate for the outgoing functions $f_1(0,\theta)$ a sign opposite to that existing in the depth of the superconductor. This perturbation relaxes on characteristic scale $\xi = \xi_0 \cos(\theta) (\pi T_C / \sqrt{\omega^2 + |\Delta|^2})$ of the equation (10), (11), which is θ dependent. It is for this reason the sign of $f_1(0,\theta)$ functions recovers the faster the smaller is $\cos(\theta)$, that is the larger is deviation of outgoing trajectory from the normal to the superconductor surface direction. This is clearly seen in Fig. 1d(3). It demonstrates that at $x = -0.2\xi_0$ the sign of functions $f_1(-0.2\xi_0, \theta)$ is different for different θ . At $x = -0.4\xi_0$ the pairing functions are negative in all angle domain. Further decrease of x results in increase of magnitude of $f_1(x,\theta)$ and to the full relaxation to the balk values at $x = -2\xi_0$.

This lack of symmetry on the trajectories incoming and outgoing from the surface leads to generation of spontaneous supercurrent. The angular resolved density of its first spectral component $j_1(x,\theta)$ is shown in Fig. 1c. In accordance with (18) its integration over θ results in nonzero $j_1(x)$, which attains a maximum at the surface and monotonically decays into superconductor. Exactly at the surface plane (x = 0) the incomig and reflecting electrons make equal contributions to $j_1(0)$. The component of $j_1(x)$ from the outgoing electrons decreases monotonically to zero with the decrease of x and becomes negative in the bulk area resulting in full compensation of the positive part of $j_1(x)$ generated by incoming particles. The maximum of $j_1(x, \theta)$ dependencies is achieved at $\theta \approx \pi/4$ resulting in decay scale of $j_1(x)$ of the order of $\xi_0/\sqrt{2}$.

Rough surface $(d \gg \ell_e \text{ and } d \ll \xi_0.)$

The situation described above changes dramatically when there is strong diffuse scattering of electrons at the free surface of the superconductor (see Fig. 2). Below we model the diffuse scattering of electrons by a normal layer placed on the superconductor surface. This layer has thickness d equal to electronic mean free path ℓ_e , decay length $\xi_0 = 3\ell_e$ and $\Delta = 0$.

Figure 2a shows that in the considered situation in the vicinity of SN interface there is suppression of both components of the order parameter. The panels Fig.2d(0)- Fig.2d(5) demonstrate that amplitudes of angular resolved distributions of real (solid red curves) and imaginary (dashed curves) parts of functions $f_1(x, \theta)$ for ingoing trajectories $(-\pi/2 \le \theta \le \pi/2)$ decrease slowly then x goes to SN interface located at x = 0. In the diffusive layer, the imaginary part of $f_1(x,\theta)$ decays rapidly due to averaging of its alternating parts. At x = d(see Fig.2d(8)) the imaginary part of $f_1(d,\theta)$ practically disappear and boundary conditions (16), (17) provide nearly isotropic angular distribution of $f_1(d,\theta)$. The propogation on outlet trajectories from free surface back to SN interface across the diffusive layer results in further isotropisation of $f_1(x,\theta)$, as it follows from Fig.2d(5).

During the propagation into the S film (in the angular domain $\pi/2 \leq x \leq 3\pi/2$) the isotropic function $f_1(0,\theta)$ distribution rapidly vanished due to strong nucleation of the imaginary component of $f_1(x,\theta)$. As it follows from Fig.2d(4) - Fig.2d(2) it recovers its bulk distribution practically at $x = -0.5\xi_0$. Evolution of real part of $f_1(x,\theta)$ is nearly the same as discussed in the previous paragraph. First it goes to zero with x decrease, then it changes its sign and tends monotonically to its bulk behavior.

Figures 2b and Fig. 2c show the spatial variation of the first spectral component $j_1(x)$ and its angular resolved spectral component $j_1(x,\theta)$ in the considered regime. It is seen that spontaneous supercurrent is pushed out from the N layer towards the SN interface. It reaches its maximum at the SN boundary and then decreases with the distance deep into the superconductor. Note, that there are two characteristic scales in this decay. In order to understand these phenomena it is enough to look at Fig. 2c and use the expression (21). Expression (21) reads that in the N layer and in a vicinity of SN interface the main contribution to $j_1(x)$ provided by the product of isotropic real part of of f_1 (p_x component) on outgoing trajectories and imaginary part of f_1 (p_y component) on ingoing trajectories. The latter is strongly suppressed in the N film (see Fig. 2d(6) - Fig. 2d(8)) resulting in the current suppression. At the SN interface, the p_y component of f_1 on ingoing trajectories still exists. It achieves maximum values at $\theta \approx 70^{\circ}$ thus providing the maximum in the angular resolved spectral component $i_1(x,\theta)$ at $\theta \approx 75^{\circ}$. Thus, in the vicinity of the SN boundary main contribution to the spontaneous current comes from trajectories nearly parallel to interface. The characteristic decay length of the anomalous functions on these trajectories is $\xi_0 \cos(75^\circ)$, that is much smaller than ξ_0 . Further deviation from the SN boundary is accompanied by deformations in the $f_1(x,\theta)$, which will eventually lead to recovery of $f_1(x,\theta)$ to the bulk one. These modifications are accompanied by reconstruction of $j_1(x,\theta)$ and by displacement of the position of its maximum to angles close to $\pi/4$. As a result, for smaller x the decay length of $j_1(x)$ goes to the same value $\xi_0 \cos(\pi/4)$ that has been found for the specular superconductor interface.

In the case where the thickness of the N layer becomes comparable with the decay length ξ_0 there is significant attenuation of superconducting correlations in this layer resulting in strong suppression of superconductivity at outgoing from SN interface trajectories. This, in turn, leads to further displacement of spontaneous supercurrents into the bulk region. We will demonstrate this effect below by considering two examples; "clean metallic surface" and "diffusive metallic surface". In both cases we will assume that there is no intrinsic superconductivity in the N metal and that its thickness and electronic mean free path are $d = \xi_0$, $l_e = \infty$ in the clean case and $d = l_e$ and $\xi_0 = 0.3l_e$ in the diffusive case.

Clean metallic surface $(d \ge \xi_0, \ell_e \gg \xi_0)$.

Figure 3 summarizes the results obtained for the clean metallic surface. The panels Fig.3d(0) - Fig.3d(5) demonstrate that amplitudes of angular resolved distributions of real (solid red curves) and imaginary (dashed curves) parts of functions $f_1(x,\theta)$ for inlet trajectories $(-\pi/2 \leq$ $\theta < \pi/2$ behaves nearly in the same manner as in the cases considered previously. They decrease slowly then x goes to SN interface located at x = 0. Propagation into the N layer leads to full suppression of anomalous functions and they are zero in outlet trajectories at SN interface (see Fig.3d(5)). It is for this reason the spontaneous supercurrent is zero in the area $0 \le x \le d$. From Fig.3d(0) - Fig.3d(4.5) it is seen that imaginary part of anomalous functions recover faster compare to real one. This imbalance provides nucleation of spontaneous currents. Their density increases (see Fig.3b) and achieves its maximum at $x \approx -0.5\xi_0$. At this point (see Fig.3d(2)) the imaginary part of anomalous functions saturates at the bulk value. With further decrease of x the magnitude of the real part of f_1 increases and defines the supercurrent component, which compensates the one from inlet

electrons. As a result, the density of spontaneous current starts to decrease for $x < -0.5\xi_0$ and goes to zero in the bulk. Figure 3c shows that maximum in spectral component $j_1(x,\theta)$ is achieved at $\theta \approx \pi/4$. It means that characteristic scale of $j_1(x)$ variation is $\xi_0 \cos(\pi/4)$), similar to the case of specular p-wave superconductor interface.

Diffusive metallic surface $(d \ge \xi_0, \ell_e \ll \xi_0)$.

The difference between the diffusive metallic interface from the clean one lies in the fact that due to the presence of electron scattering centers near the border, some of electrons can be reflected back at small distances from the SN interface. This means that in contrast to the clean limit considered previously, there is a probability for nucleation of small isotropic diffuse component in $f_1(0,\theta)$ distribution. Its presence would lead to the appearance of a diffuse current peak at x = 0 (see Fig. 4b). The angular resolved density of spontaneous supercurrent $j_1(x,\theta)$ (see Fig. 4c) clearly demonstrates the existence of two characteristic angles. It has one maximum at $\theta \approx 75^{\circ}$ originated by diffusive processes and the second one at $\theta \approx \pi/4$. This leads to the existence of two characteristic scales in $j_1(x)$ dependence. They are the "diffusion scale" $\xi_d = \xi_0 \cos(75^\circ)$ and "clean scale" $\xi_c = \xi_0 \cos(\pi/4)$. It is seen from Fig. 4b) that associated with this scales maximums in $j_1(x)$ dependence can be resolved due to large difference between ξ_d and ξ_c and the shift of order of $0.5\xi_0$ between the space positions of this peculiarities.

IV. DISCUSSION

Our studies provide the detailed analysis of the mechanisms leading to the formation of spontaneous currents at the surface of a chiral p-wave superconductor in terms of the Ricatti functions. From the structure of the expressions (18)-(21), which determine the magnitude and direction of spontaneous currents it follows that these currents depend on the products of the real and imaginary parts of the anomalous Green's functions on the incoming and outgoing trajectories from the border. These parts strongly depends on the requirements of the symmetry of the Green's functions, which, in turn, dictate the form of the boundary conditions on the open surface. For $d_{x^2-u^2}$ -wave superconductors, $b_{\pm}(x,\theta) = a_{\mp}(x,\theta)$, holds and the conditions (16), (17) are reduced to the relation $b_+(d, -\theta) = a_+(d, \theta)$, which under the circumstances that lead to suppression of the order parameter down to zero at the free interface simultaneously ensures the vanishing of anomalous functions on that surface [32].

Contrary to that, in the considered situation vanishing of Δ_x order parameter component is not accompanied by vanishing of anomalous functions at a specular surface, see the plot Fig. 1d(5). Moreover, due to the conditions (16), (17) the sign of the $f_1(\theta)$ functions on outgoing directories is opposite to that in the bulk. It is exactly the mechanism that results in nucleation of spontaneous current at free mirror surface. Figure 1 gives that normalized amplitude of the first item in the expression for the supercurrent is slightly larger that 0.4.

At the rough surface, the redistribution of current density takes place: it is pushed towards the border between the clean and the dirty regions (see Fig. 2). It is also seen from Fig. 2a that Δ_x component at this interface is larger than that at specular surface (see Fig. 1a), while Δ_y is smaller. Due to these competing processes the peak value of the j_1 component to the current at x = 0 is only slightly reduced compared to $j_1(0)$ calculated in the previous case.

The situation changes drastically when the thickness of the normal layer on the top of p-wave superconductor exceeds ξ_0 irrespective of the degree of purity of the normal metal. As follows from Fig. 1b and Fig. 4b, in both considered cases there is nearly one order of magnitude suppression of maximum value of j_1 compare to $j_1(0)$ at specular interface. This result is correlated with that obtained in [26] in the tight-binding model for the clean N metal. It is also seen from Fig. 1b and Fig. 4b that spatial distribution of the density of spontaneous current for the clean and dirty cases are completely different.

The difference in the current distributions considered above can be accessed experimentally by muon spin rotation technique [37]. According to the results of our study, such measurements of surface currents may provide important information on the underlying pairing symmetry in the bulk.

Acknowledgements. The authors acknowledge fruitful discussions with Y. Asano and Y. Tanaka. This work was partially supported by RFBR-JSPS grants 15-52-50054, 17-52-50080, RFBR grant 16-29-09515-ofi-m, by Russian Science Foundation, Project No. 15-12-30030, and by Ministry of Education and Science of the Russian Federation, grants MK-5813.2016.2 and 14Y26.31.0007.

- Kallin C and Berlinsky J 2016 Rep. Prog. Phys. 79 054502
- [2] Liu Y, Mao Z 2015 Physica C, 514 339

- [3] Maeno Y, Kittaka S., Nomura T, Yonezawa S, Ishida K 2012 J. Phys. Soc. Japan, 81, 011009
- [4] Sigrist M 2005 Progress Theor. Phys, Supplement, 160,

- [5] Maeno Y, Hashimoto H, Yoshida K, Nishizaki S, Fujita T, Bednorz J G and Lichtenberg F, 1994 Nature (London) **372**, 532
- [6] Ishida K, Mukuda H, Kitaoka Y, Asayama K, QMao Z, Mori Y, and Maeno Y, 1998 Nature London 396, 658
- [7] Luke G M , Fudamoto Y, Kojima K M, Larkin M I , Merrin J, Nachumi B, Uemura Y J, Maeno Y, Mao Z Q, Mori Y, Nakamura H, and Sigrist M, 1998 Nature London 394, 558
- [8] Mackenzie A P and Maeno Y 2003 Rev Mod Phys
 $\mathbf{75},$ 657
- [9] Nelson K D, Mao Z Q, Maeno Y and Liu Y, 2004 Science 306, 1151
- [10] Asano Y, Tanaka Y, Sigrist M and Kashiwaya S 2003
 Phys Rev B 67, 184505; 2005 Phys Rev B 71, 214501
- [11] Kikugawa N, Deguchi K, and Maeno Y 2003 Physica C 388, 483
- [12] Deguchi K, Mao Z Q, Yaguchi H, and Maeno Y 2004 Phys Rev Lett 92, 047002
- [13] Kashiwaya S, Kashiwaya H, Kambara H , Furuta T, Yaguchi H, Tanaka Y, and Maeno Y, 2011 Phys. Rev. Lett. 107 077003.
- [14] Anwar MS and Lee SR and Ishiguro R and Sugimoto Y and Tano Y and Kang SJ and Shin YJ and Yonezawa S and Manske D and Takayanagi H and Noh TW, Maeno Y, 2016, arXiv preprint arXiv:1603.00971.
- [15] Zhang W. 1988, Phys. Lett. A, **130**, 4, 314.
- [16] Matsumoto M and Sigrist M 1999 J. Phys. Soc. Jpn. ${\bf 68},$ 994 .
- [17] Tanaka Y and Golubov AA 2007 Phys. Rev. Lett. $\mathbf{98}$ 037003
- [18] Tanaka Y, Sato M and Nagaosa N 2011, J. Phys. Soc. Jpn., 81(1), 011013
- [19] Higashitani, Matsuo S, Nagato Y, and Nagai K, Murakawa S, Nomura R, and Okuda Y, 2012 Phys. Rev.

B **85**, 024524

- [20] Lu B, Burset P Tanuma Y Golubov AA and Asano Y and Tanaka Y 2016, Phys. Rev. B 94, 014504
- [21] Björnsson P G, Maeno Y, Huber M E, and Moler K A 2005 Phys Rev B 72, 012504
- [22] Kirtley J R, Kallin C, Hicks C W, Kim E-A, Liu Y, Moler K A, Maeno Y, and Nelson K D 2007 Phys Rev B 76, 014526
- [23] Eilenberger G, 1968, Z Phys 214, 195
- [24] Suzuki S and Asano Y 2016 Phys Rev B, 94, 155302
- [25] Ashby P, Kallin C, 2009 Phys Rev B 79, 224509
- [26] Lederer S, Huang W, Taylor E, Raghu S, and Kallin C 2014 Phys Rev B, 90, 134521
- [27] Bouhon A, and Sigrist M 2014 Phys Rev B, 90, 220511R
- [28] Huang W, Lederer S, Taylor E, and Kallin C, 2015 Phys Rev B, 91 094507
- [29] Bruder C, 1990 Phys Rev B 41, 4017
- [30] Golubov A A and Kupriyanov M Yu 1998 Pis'ma Zh Eksp Teor Fiz 67, 478 [1998 JETP Lett 67, 501]
- [31] Golubov A A and Kupriyanov M Yu 1999 Superlattices and Microstructures, 25, 949
- [32] Golubov A A and Kupriyanov M Yu 1999 Pis'ma Zh Eksp Teor Fiz 69, 242 [1999 JETP Lett 69, 262]
- [33] Ovchinnikov Yu N 1969 Zh Eksp Teor Fiz 56, 1590 [1969 Sov Phys JETP 29, 853]
- [34] Tanaka Y, Tanuma Y and Golubov A A 2007 Phys Rev B 76, 054522
- [35] Schopohl N and Maki K 1995 Phys Rev B 52, 490
- [36] Bakurskiy S V, Golubov A A, Kupriyanov M Yu, Yada K, and Tanaka Y, 2014 Phys Rev B, 90, 064513
- [37] Di Bernardo A., Salman Z., Wang X. L., Amado M., Egilmez M., Flokstra M. G., Suter A., Lee SL, Zhao JH, Prokscha T, Morenzoni E, Blamire MG, Linder J, and Robinson JWA 2015 Phys. Rev. X, 5(4), 041021.

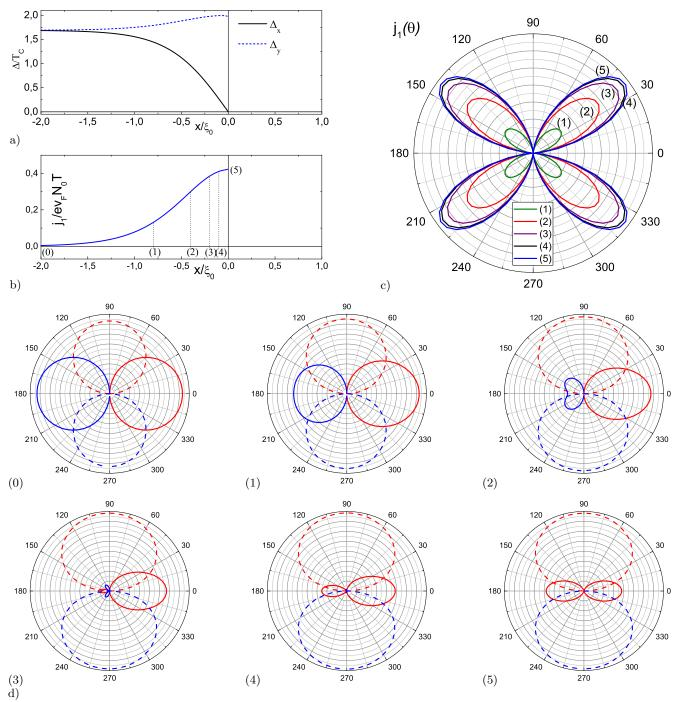
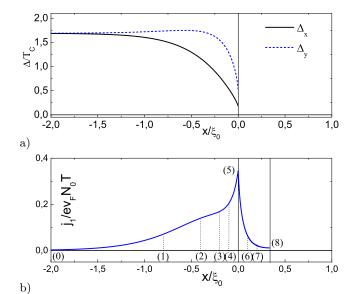
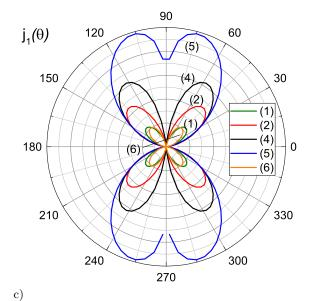
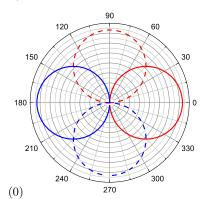
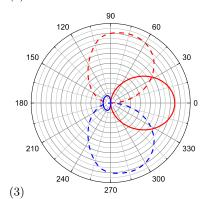


FIG. 1: (Color Online) Spatial distribution of set a) - d) of parameters in p-wave superconductor with specular surface: a) the pair potentials Δ_x and Δ_y and b) the surface current density j_1 , c) contribution of particles with angle θ in the formation of surface current j_1 at the different points of the structure, d) angle dependent pair amplitude $f_1(\theta)$ at the different points (0)-(5) of the structure. At the panel d) solid lines correspond to the real part of f and dashed lines correspond to the imaginary part of f; red color means positive value and blue color means negative one. Set of the points is following: (0) $x = -2\xi_0$, (1) $x = -0.8\xi_0$, (2) $-0.4\xi_0$, (3) $-0.2\xi_0$, (4) $-0.1\xi_0$, (5) - $x = 0\xi_0$. All calculations were performed at $T = 0.5T_C$ and d = 0.

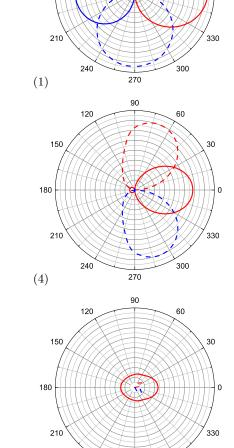


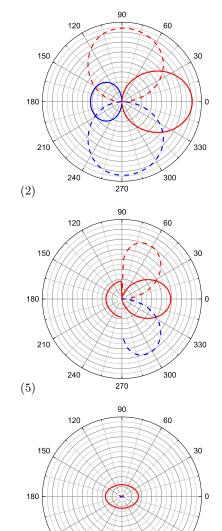




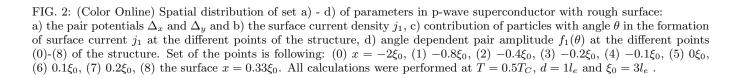


(6) d)



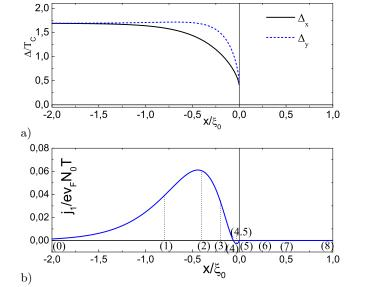


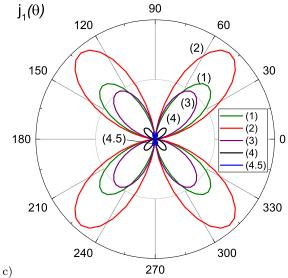
(8)

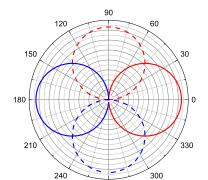


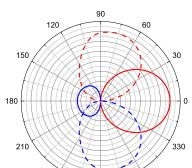
(7)











(0)

(3)

150

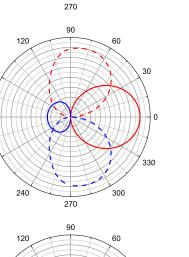
210

240

270

180

(5) d)



30

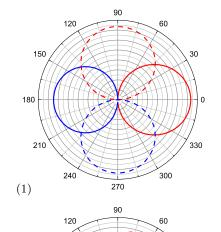
330

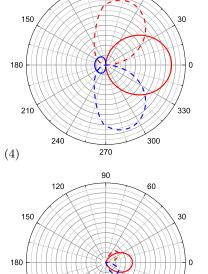
300

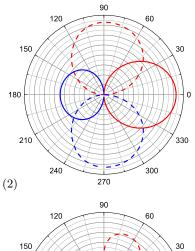
210

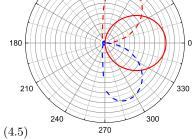
(6)

240









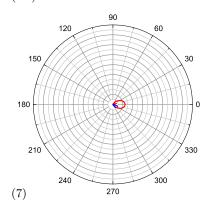


FIG. 3: (Color Online) Spatial distribution of set a) - d) of parameters in p-wave superconductor with clean metallic surface: a) the pair potentials Δ_x and Δ_y and b) the surface current density j_1 , c) contribution of particles with angle θ in the formation of surface current j_1 at the different points of the structure, d) angle dependent pair amplitude $f_1(\theta)$ at the different points (0)-(7) of the structure. Set of the points is following: (0) $x = -2\xi_0$, (1) $-0.8\xi_0$, (2) $-0.4\xi_0$, (3) $-0.2\xi_0$, (4) $-0.1\xi_0$, (4.5) $-0.03\xi_0$, (5) $0\xi_0$, (6) $0.25\xi_0$, (7) $0.5\xi_0$. All calculations were performed at $T = 0.5T_C$, $d = \xi_0$ and $l_e = \infty$.

270

, 330

300

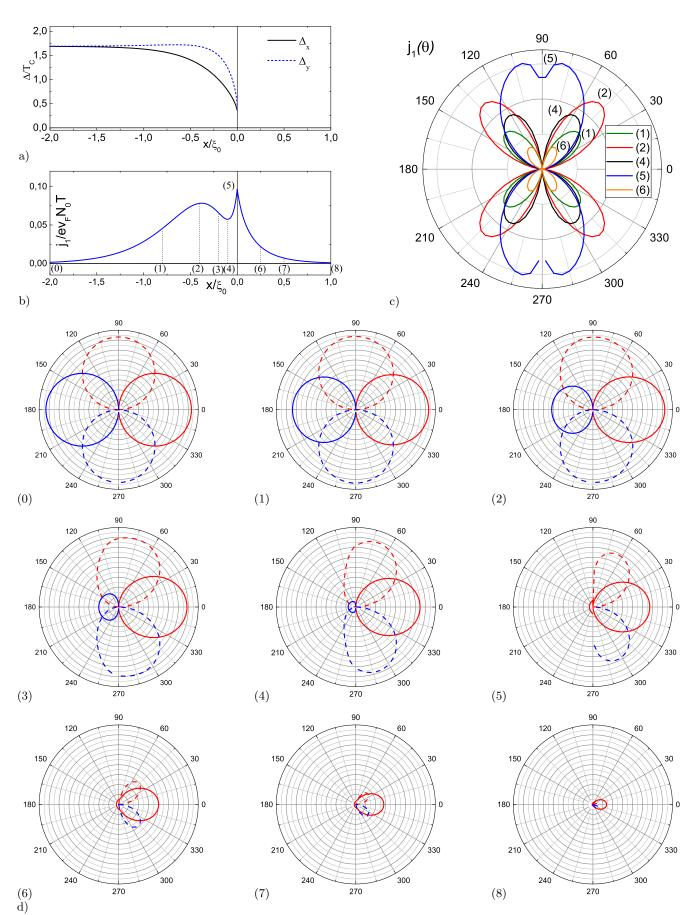


FIG. 4: (Color Online) Spatial distribution of set a) - d) of parameters in p-wave superconductor with diffusive metallic surface: a) the pair potentials Δ_x and δ_y and b) the surface current density j_1 , c) contribution of particles with angle θ in the formation of surface current j_1 at the different points of the structure, d) angle dependent pair amplitude $f_1(\theta)$ at the different points (0)-(8) of the structure. Set of the points is following: (0) $x = -2\xi_0$, (1) $-0.8\xi_0$, (2) $-0.4\xi_0$, (3) $-0.2\xi_0$, (4) $-0.1\xi_0$, (5) $0\xi_0$, (6) $0.25\xi_0$, (7) $0.5\xi_0$, (8) $x = 1\xi_0$. All calculations were performed at $T = 0.5T_C$, $d = l_e$ and $\xi_0 = 0.3l_e$.